

The CORDIC Method for Faster *sin* and *cos* Calculations

Michael Bertrand

CORDIC stands for Coordinate Rotation Digital Computer, an early device implementing fast integer sine and cosine calculations (Volder, 1959). Whenever trigonometry functions must be evaluated repeatedly, as in computer graphics, integer methods, such as CORDIC, should be considered. While integer methods are less accurate than the C Library functions *sin* and *cos*, the improved speed makes the tradeoff quite acceptable in some applications.

CORDIC Units

The key to the CORDIC method is the representation of both angles and trigonometric ratios as integers. In this implementation a 16-bit unsigned integer represents the angles around the circle as shown in Table 1.

With CORDIC angle units, or CAUs, the circle divides into 64K parts instead of 360 parts using degrees. Each degree measures about 182 CAU.

Sine and cosine values are represented as signed integers, with an implicit denominator of 16384 (*CordicBase* in the accompanying program). Calculated sines and cosines lie in the range -16384 to +16384, corresponding to a trigonometric ratio between -1 and +1. Table 2 contains sample correspondents in this fixed point scheme.

Suppose your application receives a value of 100 and must multiply it by *sin*(54°) to produce the nearest integer (a realistic example from computer graphics where input and out-

put are pixel locations). The standard approach, using the C Standard Library *sin* call, amounts to:

$$100 \times \sin(54^\circ) = 100 \times 0.8090 = 80.90 \rightarrow 81$$

Both the floating-point multiplication and the *sin* are expensive.

The CORDIC version of this calculation substitutes a fast *sin* and long integer multiplication (where 54° = 9830 CAU and *sin*(9830 CAU) = 13255 CORDIC fixed-point units):

$$100 \times \sin(9830) = (100 \times 13255 + 8192) / 16384 = 81.40 \rightarrow 81$$


The 8192 is added for integer rounding (8192/16384 = 0.5). The division by 16384 is done with an inexpensive right shift. CORDIC's speed is due to the fast sine calculation and the complete avoidance of floating-point calculations.

CORDIC Special Angles

The CORDIC algorithm depends on representing a given angle by a set of special angles, $\{\arctan(2^{-i})\} = \{\arctan(1), \arctan(1/2), \arctan(1/4), \dots\}$:

$$\arctan(1) = 45.00^\circ = 8192 \text{ CAU}$$

$$\arctan(1/2) = 26.57^\circ = 4836 \text{ CAU}$$



Mike teaches Mathematics and programming at Madison Area Technical College, Madison, WI 53704.

$\arctan(1/4) = 14.04^\circ = 2555 \text{ CAU}$
 $\arctan(1/8) = 7.13^\circ = 1297 \text{ CAU}$
 $\arctan(1/16) = 3.58^\circ = 651 \text{ CAU}$

.
 .
 .

Using these special angles, 54° is represented to a finer and finer precision as follows:

$54^\circ = 45.00 = 45.00$
 $54^\circ = 45.00 + 26.57 = 71.57$
 $54^\circ = 45.00 + 26.57 - 14.04 = 57.53$

Table 1 16-bit unsigned integers representing the angles around the circle

degrees	CORDIC angle units (CAU)
0	0
45	8192
90	16384
180	32768
270	49152

$54^\circ = 45.00 + 26.57 - 14.04 - 7.13 = 50.40$
 $54^\circ = 45.00 + 26.57 - 14.04 - 7.13 + 3.58 = 53.98$

This approximation has a physical interpretation. Think in terms of a vector 16384 units long and emanating from the origin in a standard x-y coordinate system. Starting at 0° along the positive x axis, the vector rotates through each of the special angles one step at a time. Rotation at each step may be clockwise or counter-clockwise, whichever is needed to bring the vector closer to 54° . The special angles represent rotations by smaller and smaller amounts, with positive signifying

Table 2 Sample correspondents in a fixed-point scheme where calculated sines and cosines lie in the range -16384 to +16384, corresponding to a trigonometric ratio between -1 and +1

decimal	CORDIC fixed point units
-0.8	-13107
-0.5	-8192
0.0	0
0.25	+4096
+0.5	+8192

Listing 1 CORDIC.C

```

/* CORDIC.C : Demonstrates the integer-based CORDIC
 * system for calculating sines and cosines. The
 * vertices of a regular hexagon are calculated using
 * CORDIC trig and the hexagon itself is rotated.
 * Make in Borland C++'s internal environment.
 * (c) 1991 Michael Bertrand.
 */

#include <stdio.h> /* printf */
#include <math.h> /* sqrt, atan */
#include <conio.h> /* getch */
#include <graphics.h> /* BGI */

typedef struct
{
    int x;
    int y;
} POINT;

typedef unsigned int WORD;

void CalcHexPtsCORDIC(POINT center, POINT vertex);
void DrawHexagon(POINT center, POINT vertex);
void DrawCross(POINT pt, int color);
void SinCosSetup(void);
void SinCos(WORD theta, int *sin, int *cos);

#define ESC 0x1B

/* Quadrants for angles. */
#define QUAD1 1
#define QUAD2 2
#define QUAD3 3
#define QUAD4 4
  
```



"Without a doubt, OPUS Make is the hottest make utility on the market"

Tom Swan, PCWorld

For professional programmers, OPUS Make is the superior choice in a make utility. It is the fastest most full-featured make utility there is. Features include:

- DOS version uses only 3K memory!
- Multiple directory support.
- Supports: Polytron PVCS™, Burton Systems TLIB™, Microsoft LIB™, SLR Systems OPTLIB™
- Generates automatic response files of unlimited length for LINK and LIB.
- OPUS MKMF included: An automatic dependency generator that fully understands C preprocessor directives.

Both DOS and OS/2 executables for only:

\$129 MC, Visa, COD, or P.O. 60 day MBG!

Call 1-800-248-OPUS

International: 415-664-7901

1032 Irving Street, Suite 439, San Francisco, CA 94122

Trademarks owned by their respective companies

Opus Make

◆ Request 159 on Reader Service Card ◆

counter-clockwise rotation and negative signifying clockwise rotation.

Starting at 0° along the positive x axis, $+45.00^\circ$ is a counter-clockwise rotation into the middle of the first quadrant. The next step again rotates counter-clockwise by another 26.57° , but this results in 71.57° , which overshoots the mark. The third rotation is therefore clockwise, signified by the minus 14.04° , bringing the result back to 57.53° . This continues as many times as there are bits in 16384—14 times.

The x and y coordinates of the rotating vector are the cosine and sine of the vector's angle at each step, assuming that the vector's length, 16384, doesn't change during rotation. As the vector's angle approaches 54° more closely, its x and y coordinates provide better approximations of $\cos(54^\circ)$ and $\sin(54^\circ)$.

CORDIC Equations

Figure 1 illustrates the geometry of a counter-clockwise rotation at the i^{th} step. Rotate vector p through an angle of $\arctan(2^{-i})$ to new vector $p1$ such that the indicated angle at p is a right angle. The task is to express the new (cosine, sine) approximations ($x1, y1$) in terms of the old ones (x, y). The two shaded triangles are similar because they are right triangles with acute angles that are equal. In the right triangle connecting p and $p1$ to the origin, the two legs R^* and R are in the proportion $1 : 2^i$ by the definition of $\arctan(2^{-i})$:

$$2^{-i} = \tan(\arctan(2^{-i})) = (R^*)/R$$

R and R^* are the hypotenuses of the two similar triangles, so these triangles are in the proportion $1 : 2^i$. This implies that the shorter horizontal leg of the small triangle is $y/(2^i)$ and the longer, vertical leg is $x/(2^i)$, leading to the counter-clockwise equations:

$$\begin{aligned} \text{ccw rotation} \quad x1 &= x - y/(2^i) \\ y1 &= y + x/(2^i) \end{aligned}$$

Rotating $p1$ clockwise leads to the clockwise equations, identical except for a sign reversal:

$$\begin{aligned} \text{cw rotation} \quad x1 &= x + y/(2^i) \\ y1 &= y - x/(2^i) \end{aligned}$$

These are fast operations involving integer addition, subtraction and shifting.

Expansion Factor

A problem arises with $p1$, which is further from the origin than p was at each step, so the vector does not simply rotate around a circle of radius 16384, but also expands. The expansion can be exactly measured by applying the Pythagorean theorem to the right triangle containing p and $p1$:

$$\begin{aligned} p1^2 &= R^2 + (R/2^i)^2 = R^2 + R^2/2^{2i} \\ &= R^2 * (1 + 1/2^{2i}) \\ &= R^2 * (2^{2i} + 1) / 2^{2i} \end{aligned}$$

Turn your C/C++ compiler into a powerful scientific programming tool...

C/Math Toolchest

Now you can develop sophisticated scientific and engineering applications using your favorite C or C++ compiler. With a broad range of mathematical functions, the C/Math Toolchest™ gives C as much number crunching power as FORTRAN. More than 135 functions provide support for:

- Numerical Analysis and Digital Signal Processing:** including integration, differentiation, interpolation, root finding, convolution, FFTs, power spectrum analysis, and filter design.
- Probability and Statistics:** including uniform, normal, binomial, Poisson, and hypergeometric distributions, and least-squares regression.
- Complex Arithmetic and Linear Algebra:** including a comprehensive set of vector and matrix operations, and solutions to simultaneous linear equations.

To graphically view the results of your number crunching, we've also included GRAFIX™, a graphical data analysis program. The GRAFIX™ program makes it easy to edit, plot, interpolate, or perform regression analysis of your data.

You may also purchase the C source code for the library and GRAFIX™ program. The C/Math Library Source works with any ANSI standard C or C++ compiler. The C/Math GRAFIX Source works with the C and C++ compilers from Mix®, Borland®, and Microsoft®. Prebuilt libraries for the DOS versions of these compilers are included with the C/Math Toolchest.

Now Only \$29.95!
Includes 430 page manual

Order Coupon

Name _____

Street _____

City _____

State _____ Zip _____

Telephone _____

☐ Send me free brochures for all Mix products

Paying By: ☐ Money Order ☐ Check ☐ Visa ☐ MC ☐ AmX ☐ Disc.

Card# _____

Exp. Date _____

Disk Size ☐ 5 1/4" ☐ 3 1/2"

Qty	Product	Price	Subtotal
_____	C/Math Toolchest	\$29.95	_____
_____	C/Math Library Source	\$10.00	_____
_____	C/Math GRAFIX Source	\$10.00	_____
Add Shipping (\$5 USA, \$10 Canada, \$20 Foreign)			_____
Texas Residents Add 8.25% Sales Tax			_____
Total Amount of Your Order			_____

Order now by calling our toll free number or mail the coupon to:

Mix Software
1132 Commerce Drive
Richardson, TX 75081

1-800-333-0330
60 Day Money Back Guarantee

Not Copy Protected ■ No Royalties

For technical support, please call:
1-214-783-6001
FAX: 1-214-783-1404

C/Math Toolchest and GRAFIX are trademarks of Mix Software, Inc. Mix, Borland, and Microsoft are trademarks of the respective companies.

or:

$$p1 = R * \sqrt{2^{2i} + \frac{1}{2^{2i}}}$$

The first rotation (45°) expands the vector by a factor of $\sqrt{2} = 1.414$; the second rotation (26.57°) expands it further by a factor of $\sqrt{\frac{5}{4}} = 1.118$; the third rotation (14.04°) expands by $\sqrt{\frac{17}{16}} = 1.031$, and so on. Each of the 14 rotations entails such an expansion, although the later ones are negligible.

The net effect is an expansion by a factor of $1.414 \times 1.118 \times 1.031 \times \dots = 1.646760$. The original vector will expand to $1.646760 \times 16384 = 26981$ in the course of rotating. To offset this expansion, the original vector is contracted before starting the process to bring its final length, after the rotation/expansions, back to 16384. Instead of initializing the vector to 16384, it is initialized to $xInit = 16384 / 1.646760 = 9949$, which expands to 16384 after 14 steps. At the last step the vector's x and y coordinates will be the cosine and sine in CORDIC fixed-point units (based on 16384).

Implementation Notes

The central routine is *SinCos* (See Listing 1), which calculates the sine and cosine of an incoming angle. Both incoming

Listing 1 continued

```
/* NBITS is number of bits for CORDIC units. */
#define NBITS 14

/* NUM_PTS is number of vertices in polygon. */
#define NUM_PTS 6

int ArcTan[NBITS]; /* angles for rotation */
int xInit; /* initial x projection */
WORD CordicBase; /* base for CORDIC units */
WORD HalfBase; /* CordicBase / 2 */
WORD Quad2Boundary; /* 2 * CordicBase */
WORD Quad3Boundary; /* 3 * CordicBase */
POINT HexPts[NUM_PTS+1]; /* calculated poly points */

void main(void)
{
    int driver; /* for initgraph() */
    int mode; /* for initgraph() */
    WORD theta; /* CORDIC angle */
    int sine; /* sine of CORDIC angle */
    int cosine; /* cosine of CORDIC angle */
    POINT center; /* center of hexagon */
    POINT vertex; /* hexagon's original base vertex */
    POINT vertex1; /* hexagon's changing base vertex */
    POINT del; /* vertex - center (radial spoke) */
    int radius; /* radius of circumscribing circle */

    driver = VGA; /* for initgraph() */
    mode = VGAHI; /* mode 0x12 : 640x480 16 color */

    if (registerbgidriver(EGAVGA_driver) < 0)
    {
        printf("couldn't find VGA driver"); return;
    }
    initgraph(&driver, &mode, NULL);

    printf("Press ENTER to rotate, ESC to quit.");

    center.x = 320; center.y = 240;
    vertex.x = 470; vertex.y = 240;
    radius = vertex.x - center.x;
    /* Calculate the radial spoke : vertex - center. */
    del.x = vertex.x - center.x;
    del.y = vertex.y - center.y;

    setwritemode(XOR_PUT);

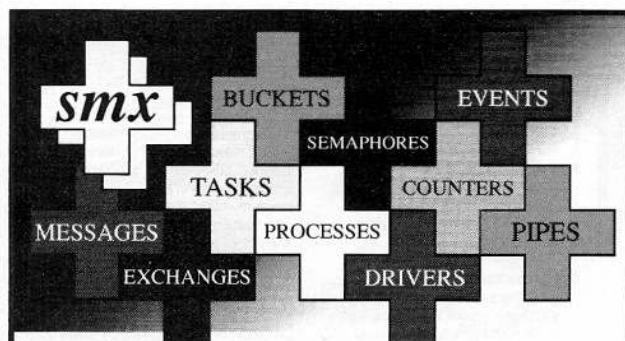
    /* Draw circumscribing circle. */
    setcolor(RED);
    circle(center.x, center.y, radius);

    /* Draw small cross at center. */
    DrawCross(center, YELLOW);
    setcolor(WHITE);

    /* Setup CORDIC system, initialize theta = 0. */
    SinCosSetup();
    theta = 0;

    /* Draw initial hexagon. */
    DrawHexagon(center, vertex1 = vertex);

    /* Rotate hexagon. vertex is fixed; vertex1 rotates
     * clockwise around vertex in increments of 650
     * CORDIC units (3.57 deg). CORDIC sines/cosines are
     * used to find vertex1. DrawHexagon() also uses
     * CORDIC sines/cosines to calculate the remaining
     * vertices for each hexagon so they can be drawn.
     */
}
```



ADD MULTITASKING POWER TO C++ CLASSES!

smx++ is a C++ class library built upon an enhanced (v3.0) *smx* base. It is designed to present a simple, yet powerful, API to the C++ programmer. *smx* calls are also directly accessible, if needed. Hence, C++ and C application code can coexist. Features:

- ✚ 16 classes ✚ BC++ & MC++ compatible
- ✚ fully dynamic ✚ process class
- ✚ software i/o bus (SIOBus) for device drivers

Call or fax for free demo

smx MICRO DIGITAL 1-800-366-2491
 6402 Tulagi St., Cypress, CA 90630
 VOICE 714-373-6862 FAX 714-891-2363

◆ Request 202 on Reader Service Card ◆

Figure 1 Illustrates the geometry of a counter-clockwise rotation at the i^{th} step

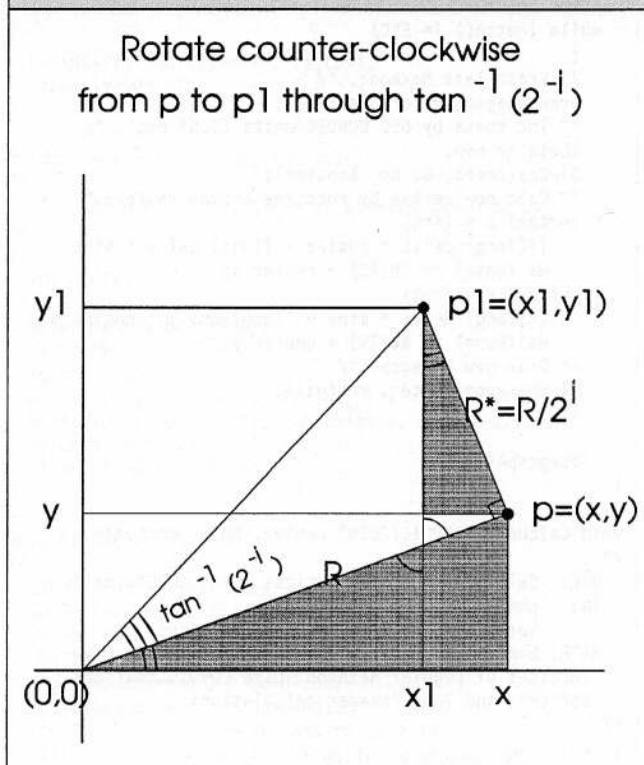
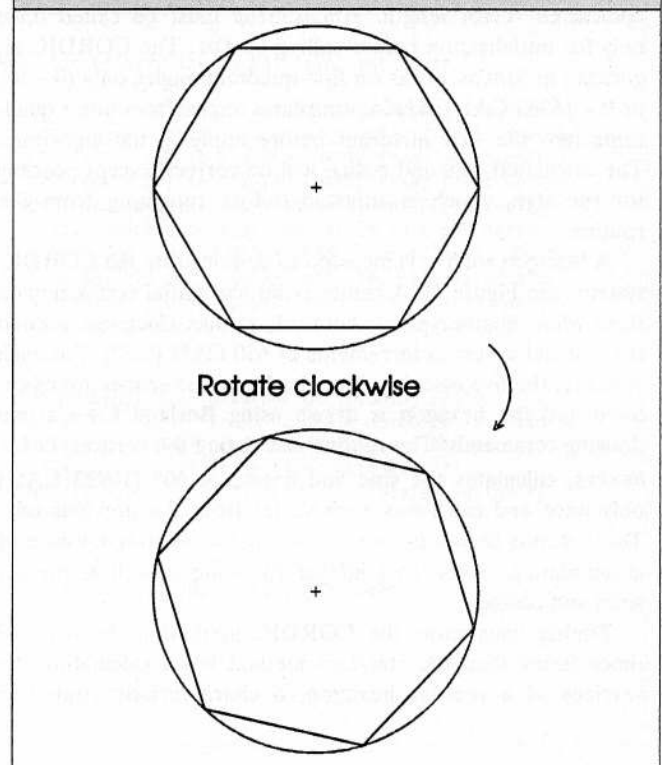


Figure 2 Hexagon rotator



UNLEASH THE POWER OF C++ ARRAYS

New!!! M++ Version 4.0

M++ libraries provide a complete, multidimensional array language extension to C++.

M++ supports cross-platform application development on Borland, Microsoft, Symantec and many UNIX based C++ compilers.

M++'s high performance C++ classes and functions dramatically simplify array manipulation, slash development time, reduce maintenance costs, and improve reliability.

M++

- Allows arrays or sub-sets of arrays
- Reduces code size
- Allows up to 4 dimensional arrays
- Includes LINPACK and EISPACK
- Includes matrix, vector, symmetric matrix, and triangular matrix classes

New Version 4.0 features:

- Multi-dimensional FFTs and convolutions
- Huge memory pointer for Borland and Microsoft C++ compilers
- BitArray and PointerArray classes

OPTIONAL M++ MODULES

- **SUM**—Statistical Utilities Module
- **LSM**—Least Squares Module
- **OPTIM**—Optimization Module
- **TEST**—Test Module
- **QUAD**—Numerical Integration Module
- **ODE**—Ordinary Differential Equations Module

dyad
software

515 116th Avenue NE
Suite 120
Bellevue, WA 98004
(800) 366-1573
(206) 637-9428 FAX

◆ Request 459 on Reader Service Card ◆

angle and calculated sine and cosine are assumed to be in CORDIC units. *SinCosSetup* initializes needed global variables, including the special arctan angles and *xInit*, the initial contracted vector length. *SinCosSetup* must be called once only for initialization before calling *SinCos*. The CORDIC algorithm in *SinCos* works on first quadrant angles only (0 – 90, or 0 – 16383 CAU). *SinCos* translates angles from other quadrants into the first quadrant before applying the algorithm. The calculated sine and cosine will be correct, except possibly for the sign, which is adjusted before returning from the routine.

A hexagon rotator is included to demonstrate the CORDIC system (see Figure 2). A center point and initial vertex remain fixed while another point, *vertex1*, rotates clockwise around the original vertex in increments of 650 CAU (3.57). For each *vertex1*, the five associated regular hexagon vertices are calculated and the hexagon is drawn using Borland C++'s line drawing commands. The routine calculating the vertices, *CalcHexPts*, calculates the sine and cosine of 60° (10923 CAU) only once and calculates each vertex from the previous one. This practice cannot be used for continual rotating because of accumulating errors from integer rounding as well as inexact sines and cosines.

Timing tests show the CORDIC method to be over 20 times faster than the standard method when calculating the vertices of a regular hexagon, a characteristic computer



◆ Request 175 on Reader Service Card ◆

Listing 1 continued

```
while (getch() != ESC)
{
    /* Erase last hexagon. */
    DrawHexagon(center, vertex1);
    /* Inc theta by 650 CORDIC units (3.57 deg). */
    theta += 650;
    SinCos(theta, &sine, &cosine);
    /* Calc new vertex by rotating around center. */
    vertex1.x = (int)
        (((long) del.x * cosine - (long) del.y * sine +
         HalfBase) >> NBITS) + center.x;
    vertex1.y = (int)
        (((long) del.x * sine + (long) del.y * cosine +
         HalfBase) >> NBITS) + center.y;
    /* Draw new hexagon. */
    DrawHexagon(center, vertex1);
}

closegraph();
}

void CalcHexPtsCORDIC(POINT center, POINT vertex)
/*
    USE: Calc array of hex vertices using CORDIC calcs.
    IN:  center = center of hexagon.
        vertex = one of the hexagon vertices
    NOTE: Loads global array HexPts[] with other 5
          vertices of regular hexagon. Uses CORDIC routines
          for trig and long integer calculations.
*/
{
    int  sine;      /* sine of central angle */
    int  cosine;    /* cosine of central angle */
    int  corner;    /* index for vertices of polygon */
    POINT del;      /* vertex - center (radial spoke) */

    /* 60 deg = 10923 CORDIC units. */
    SinCos(10923, &sine, &cosine);

    /* Set initial and final point to incoming vertex. */
    HexPts[0].x = HexPts[NUM_PTS].x = vertex.x;
    HexPts[0].y = HexPts[NUM_PTS].y = vertex.y;

    /* Go clockwise around circle to calc hex points. */
    for (corner = 1; corner < NUM_PTS; corner++)
    {
        /* Calculate the radial spoke : vertex - center. */
        del.x = vertex.x - center.x;
        del.y = vertex.y - center.y;
        /* calc new vertex by rotating around center. */
        vertex.x = (int)
            (((long) del.x * cosine - (long) del.y * sine +
             HalfBase) >> NBITS) + center.x;
        vertex.y = (int)
            (((long) del.x * sine + (long) del.y * cosine +
             HalfBase) >> NBITS) + center.y;
        /* Store new vertex in array. */
        HexPts[corner].x = vertex.x;
        HexPts[corner].y = vertex.y;
    }
}

void DrawHexagon(POINT center, POINT vertex)
/*
    USE: Draw Hexagon given center and one vertex.
    IN:  center = center of hexagon.
        vertex = one of the hexagon vertices
    NOTE: Call CalcHexPtsCORDIC() to load global array
          HexPts[] with hexagon vertices.
*/
```


Listing 1 *continued*

```

{
    CalcHexPtsCORDIC(center, vertex);
    drawpoly(NUM_PTS+1, (int far *)HexPts);
}

void DrawCross(POINT pt, int colr)
/*
    USE: Draw cross on screen at pt with given color.
*/
{
    int oldColor;

    setwritemode(COPY_PUT);
    oldColor = getcolor();
    setcolor(colr);
    moveto(pt.x - 2, pt.y); lineto(pt.x + 2, pt.y);
    moveto(pt.x, pt.y - 2); lineto(pt.x, pt.y + 2);
    setcolor(oldColor);
    setwritemode(XOR_PUT);
}

void SinCosSetup(void)
/*
    USE: Load globals used by SinCos().
    OUT: Loads globals used in SinCos():
        CordicBase = base for CORDIC units
        HalfBase = CordicBase / 2
        Quad2Boundary = 2 * CordicBase
        Quad3Boundary = 3 * CordicBase
        ArcTan[] = the arctans of 1/(2^i)
        xInit = initial value for x projection
    NOTE: Must be called once only to initialize before
    calling SinCos(). xInit is sufficiently less than
    CordicBase to exactly compensate for the expansion
    in each rotation.
*/
{
    int i; /* to index ArcTan[] */
    double f; /* to calc initial x projection */
    long powr; /* powers of 2 up to 2^(2*(NBITS-1)) */

    CordicBase = 1 << NBITS;
    HalfBase = CordicBase >> 1;
    Quad2Boundary = CordicBase << 1;
    Quad3Boundary = CordicBase + Quad2Boundary;

    /* ArcTan's are diminishingly small angles. */
    powr = 1;
    for (i = 0; i < NBITS; i++)
    {
        ArcTan[i] = (int)
            (atan(1.0/powr)/(M_PI/2)*CordicBase + 0.5);
        powr <<= 1;
    }

    /* xInit is initial value of x projection to comp-
    * ensate for expansions. f = 1/sqrt(2/1 * 5/4 * ...
    * Normalize as an NBITS binary fraction (multiply by
    * CordicBase) and store in xInit. Get f = 0.607253
    * and xInit = 9949 = 0x26DD for NBITS = 14.
    */
    f = 1.0;
    powr = 1;
    for (i = 0; i < NBITS; i++)
    {
        f = (f * (powr + 1)) / powr;
        powr <<= 2;
    }
    f = 1.0/sqrt(f);
    xInit = (int) (CordicBase * f + 0.5);
}

```

```

void SinCos(WORD theta, int *sin, int *cos)
/*
    USE: Calc sin and cos with integer CORDIC routine.
    IN: theta = incoming angle (in CORDIC angle units)
    OUT: sin = ptr to sin (in CORDIC fixed point units)
        cos = ptr to cos (in CORDIC fixed point units)
    NOTE: The incoming angle theta is in CORDIC angle
    units, which subdivide the circle into 64K parts,
    with 0 deg = 0, 90 deg = 16384 (CordicBase), 180 deg
    = 32768, 270 deg = 49152, etc. The calculated sine
    and cosine are in CORDIC fixed point units: an int
    considered as a fraction of 16384 (CordicBase).
*/
{
    int quadrant; /* quadrant of incoming angle */
    int z; /* incoming angle moved to 1st quad */
    int i; /* to index rotations: one per bit */
    int x, y; /* projections onto axes */
    int x1, y1; /* projections of rotated vector */

    /* Determine quadrant of incoming angle, translate to
    * 1st quadrant. Note use of previously calculated
    * values CordicBase, etc. for speed.
    */
}

```

Complex Data Structures Library CDSL

Windbase Software's CDSL is the most effective way to set up and manage your data structure needs. It is both powerful and affordable, with over 60 functions that allow you to easily handle such complex data structures as:

Stacks
Queues
Dequeues
Hash Tables
Binary Trees
Linked lists
Circular Lists
Balanced Trees
Dynamic Arrays
And More!

Available for MS-DOS and UNIX operating systems.
Save hours of coding and debugging time. Order the CDSL today!

MS-DOS Library \$139.99. UNIX \$189.99.
SPECIAL OFFER - Source Code Included Thru 12/31/92

For more information or to order by Visa or MC please call:

Windbase Software Inc.

(602) 561-8788

FAX-(602) 561-8106

Or write: P.O. Box 10115 Glendale, AZ 85318-0115
 Please specify C- Compiler and Operating system when ordering.
 All trademarks are the property of their respective owners.

graphics task. The savings are due to the elimination of floating-point calculations as well as fast sine and cosine evaluation.

An exhaustive test of all 16384 CAUs shows that the worst error in a sine or cosine is 0.00064 and the average error is 0.00011. This is over 13 bits of accuracy on average, or better than one part in 8000, quite adequate for many screen-related computer graphics applications.

The original papers on this topic read very well, and are accessible through an excellent reprint by IEEE (*Computer Arithmetic*). Also helpful are articles cited below in *Graphics Gems*. Both volumes are essential for computer graphics workers. □

References

Linhardt, R. J., and H. S. Miller 1969. "Digit-by-Digit Transcendental Function Computation". *RCA Rev.* 30:209-247. (Reprinted in E. Swartzlander (ed.) 1990. *Computer Arithmetic*. IEEE Computer Society Press, 233-271.)

Ritter, Jack. "Fast 2D-3D Rotation". In A. S. Glassner 1990. *Graphics Gems*. Academic Press, 440-441.

Turkowski, Ken. "Fixed-Point Trigonometry with CORDIC Iterations". In A. S. Glassner 1990. *Graphics Gems*. Academic Press, 494-497.

Volder, Jack E. 1959. "The CORDIC Trigonometric Computing Technique". *IRE Trans. Electron. Comput.* EC-8:330-334. (Reprinted in E. Swartzlander (ed.) 1990. *Computer Arithmetic*. IEEE Computer Society Press, 226-230.)

THREE NEW C/C++ TOOLS TO CUT YOUR DEVELOPMENT TIME!

C*DRIVE version 1.1

US\$ 140.00

S&H 5.00 US

15.00 INTL

- Low level video, keyboard, mouse.
- Printer control, crit. error handler, string handling.
- Pull down and pop up menu modules.
- Data entry module with error checking.
- Pop up calculator and calendar.
- Many additional features, all with source code.

C*DRIVE++ version 1.0

US\$ 140.00

S&H 5.00 US

15.00 INTL

- Low level video, keyboard, mouse classes.
- Printer, crit error handler, string handling classes.
- Pull down and pop up menu classes.
- Directory, color selector classes.
- Windows class with movable/overlapping windows.
- Form/data entry class with error checking.
- Many additional features, all with source code.

FASTVIEW version 1.0

US\$ 199.00

S&H 5.00 US

15.00 INTL

Hyper text help engine which includes:
Makeview help compiler and Fastview help engine (TSR).
Use with C*DRIVE++ or as standalone. Source code for Fastview engine included. Distribution kit.

Please call (703)765-0654 for more information.
VISA/MC/C.O.D. All libraries are royalty free!



The Friendly Solutions

6309 Chimney Woods Court
Alexandria, Virginia 22306 - U.S.A.

◆ Request 350 on Reader Service Card ◆

Listing 1 continued

```

if (theta < CordicBase)
{
    quadrant = QUAD1;
    z = (int) theta;
}
else if (theta < Quad2Boundary)
{
    quadrant = QUAD2;
    z = (int) (Quad2Boundary - theta);
}
else if (theta < Quad3Boundary)
{
    quadrant = QUAD3;
    z = (int) (theta - Quad2Boundary);
}
else
{
    quadrant = QUAD4;
    z = - ((int) theta);
}

/* Initialize projections. */
x = xInit;
y = 0;

/* Negate z, so same rotations taking angle z to 0
 * will take (x, y) = (xInit, 0) to (*cos, *sin).
 */
z = -z;

/* Rotate NBITS times. */
for (i = 0; i < NBITS; i++)
{
    if (z < 0)
    {
        /* Counter-clockwise rotation. */
        z += ArcTan[i];
        y1 = y + (x >> i);
        x1 = x - (y >> i);
    }
    else
    {
        /* Clockwise rotation. */
        z -= ArcTan[i];
        y1 = y - (x >> i);
        x1 = x + (y >> i);
    }

    /* Put new projections into (x,y) for next go. */
    x = x1;
    y = y1;
} /* for i */

/* Attach signs depending on quadrant. */
*cos = (quadrant==QUAD1 || quadrant==QUAD4) ? x : -x;
*sin = (quadrant==QUAD1 || quadrant==QUAD2) ? y : -y;
}
/* End of File */

```