

**PERIYAR  
MANIAMMAI**  
**INSTITUTE OF SCIENCE & TECHNOLOGY**  
(Deemed to be University)  
Established Under Sec. 3 of UGC Act, 1956 • NAAC Accredited

---

think • innovate • transform

### **PROTOCOLS ASSIGNMENT**

NAME : S AKSHAYA SARAVANAN

REG.NO: 121010102719

COURSE NAME : INTERNET OF THINGS (IoT)

## MQTT Protocol

MQTT (Message Queuing Telemetry Transport) is a lightweight messaging protocol designed for efficient communication between devices, particularly in environments with limited resources. It operates on a publish-subscribe messaging pattern, allowing devices to publish messages to topics and other devices to subscribe to those topics to receive messages.

### What is it used for?

MQTT is primarily used for enabling communication between IoT (Internet of Things) devices and backend systems. It facilitates the transmission of sensor data, commands, and status updates in real-time, making it valuable for various IoT applications such as smart homes, industrial automation, healthcare monitoring, transportation systems, and more.

### Where is it used?

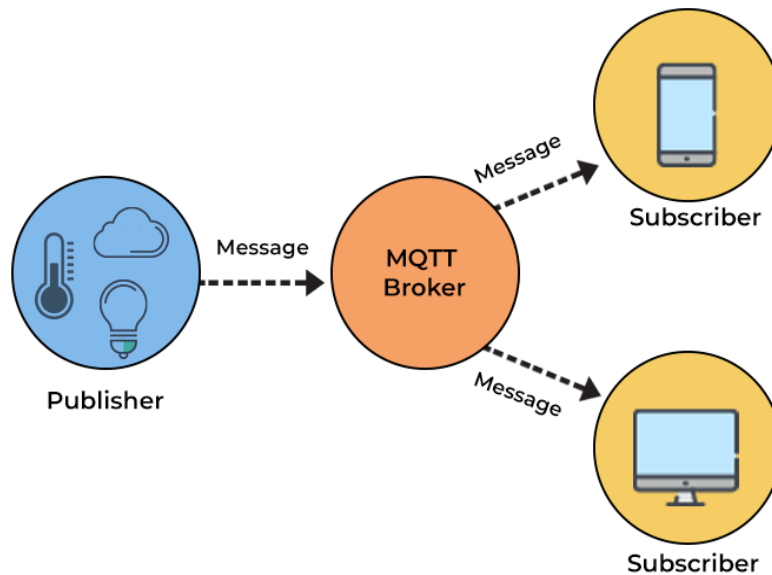
MQTT finds applications in a wide range of industries and scenarios, including:

1. Smart Home Automation: Controlling and monitoring smart devices such as thermostats, lights, and security cameras.
2. Industrial IoT (IIoT): Collecting data from sensors in manufacturing plants for process monitoring and optimization.
3. Telemetry and Remote Monitoring: Gathering information from remote assets like weather stations, vehicles, and utility meters.
4. Healthcare: Transmitting patient health data, monitoring medical equipment, and managing healthcare facilities.
5. Transportation: Tracking vehicles, managing logistics, and facilitating communication in connected transportation systems.

### Working of MQTT Protocol

MQTT (Message Queuing Telemetry Transport) operates on a publish-subscribe messaging model where clients connect to an MQTT broker, publish messages to specific topics, and subscribe to topics to receive messages. Clients provide unique identifiers when connecting to the broker, and messages are routed efficiently based on subscriptions. MQTT supports three Quality of Service levels for message delivery reliability, and acknowledgments are exchanged accordingly. The broker buffers messages for offline clients and delivers them upon reconnection, supporting session persistence. In case of unexpected disconnections, clients can specify "last will" messages to notify others. Retained messages ensure that new subscribers receive the most recent information. MQTT's lightweight design, efficient routing, and reliability make it ideal for IoT, telemetry, and messaging applications.

## MQTT PROCESS



### Advantages:

- Lightweight:  
MQTT is designed to have minimal overhead, making it suitable for devices with limited processing power and bandwidth.
- Efficiency:  
It optimizes network bandwidth and power consumption, ensuring efficient communication in resource-constrained environments.
- Scalability:  
The publish-subscribe model allows for easy scalability, enabling seamless integration of new devices into existing systems.

### Disadvantages:

- Security Concerns:  
MQTT lacks built-in security features, requiring additional measures such as TLS/SSL encryption and authentication mechanisms to ensure data privacy and integrity.
- Complexity in Implementation:  
While MQTT itself is lightweight, implementing robust MQTT systems may require expertise in handling topics like message persistence, QoS levels, and connection management.

- Message Ordering:  
Since MQTT is a pub-sub protocol, there's no inherent guarantee of message ordering, which might be necessary for certain applications.

## **Additional Features:**

### Session Persistence:

MQTT brokers can support session persistence, allowing clients to resume their sessions and receive missed messages upon reconnection. This ensures continuity of communication even in the event of network disruptions.

### Wildcard Subscriptions:

MQTT supports wildcard subscriptions, allowing clients to subscribe to multiple topics using wildcard characters ('+' for single-level wildcard, '#' for multi-level wildcard). This feature enhances flexibility in subscribing to related topics without specifying each one individually.

### Last Will and Testament (LWT) Retained Messages:

In addition to retaining the last message published on a topic, MQTT allows clients to specify a "last will" message to be published on a predefined topic in case of unexpected disconnections. This ensures that subscribers are informed of client failures and can take appropriate actions.

### Bridge Functionality:

MQTT brokers can be configured to bridge connections between different MQTT broker instances or with other messaging protocols, enabling interoperability between MQTT networks and facilitating data exchange across disparate systems.

## **MQTT Versions:**

### MQTT v3.1.1:

This is the most widely used version of the MQTT protocol. It introduced several improvements and clarifications over its predecessor, MQTT v3.1, including enhanced error handling and support for session persistence.

### MQTT v5.0:

Released in 2019, MQTT v5.0 introduced additional features such as extended error codes, enhanced authentication mechanisms, user properties, and shared subscriptions. It offers more flexibility and control over message transmission compared to MQTT v3.1.1.

## **Security Considerations:**

Transport Layer Security (TLS/SSL): To ensure secure communication between MQTT clients and brokers, TLS/SSL encryption can be employed to encrypt data in transit, preventing eavesdropping and tampering.

Authentication and Authorization: MQTT brokers can implement authentication mechanisms such as username/password authentication or client certificate-based authentication to verify the identity of clients. Authorization mechanisms can also be used to control access to specific topics based on client credentials.

Message Encryption: In addition to TLS/SSL encryption, end-to-end encryption mechanisms such as message-level encryption can be implemented to encrypt message payloads, providing an extra layer of security.

## **Industry Standards and Implementations:**

OASIS MQTT Technical Committee: The Organization for the Advancement of Structured Information Standards (OASIS) oversees the MQTT standardization process, ensuring interoperability and consistency across implementations.

Open Source Implementations: Several open-source MQTT broker implementations are available, including Eclipse Mosquitto, EMQ X, and VerneMQ, providing flexibility and customization options for deploying MQTT infrastructure.

Commercial Offerings: Various commercial MQTT broker solutions are available, offering enterprise-grade features such as high availability, scalability, and advanced security capabilities tailored for industrial and mission-critical deployments.

## CoAP Protocol

CoAP (Constrained Application Protocol) is a specialized web transfer protocol designed for constrained devices and low-power networks in IoT (Internet of Things) applications. It provides a lightweight and efficient means of communication between devices, focusing on resource-constrained environments where devices may have limited processing power, memory, and energy resources.

### What is CoAP Used For?

CoAP is primarily used for machine-to-machine (M2M) communication in IoT deployments. It enables devices to interact with each other and with web services using a RESTful architecture. CoAP is particularly well-suited for scenarios where HTTP is too heavy or impractical due to the constraints of the devices or networks involved. Common use cases for CoAP include home automation, smart cities, industrial automation, and environmental monitoring.

### Where is CoAP Used?

CoAP finds application in various domains, including:

1.Smart Home Systems: CoAP enables communication between smart home devices such as thermostats, lights, sensors, and actuators, allowing for seamless automation and control.

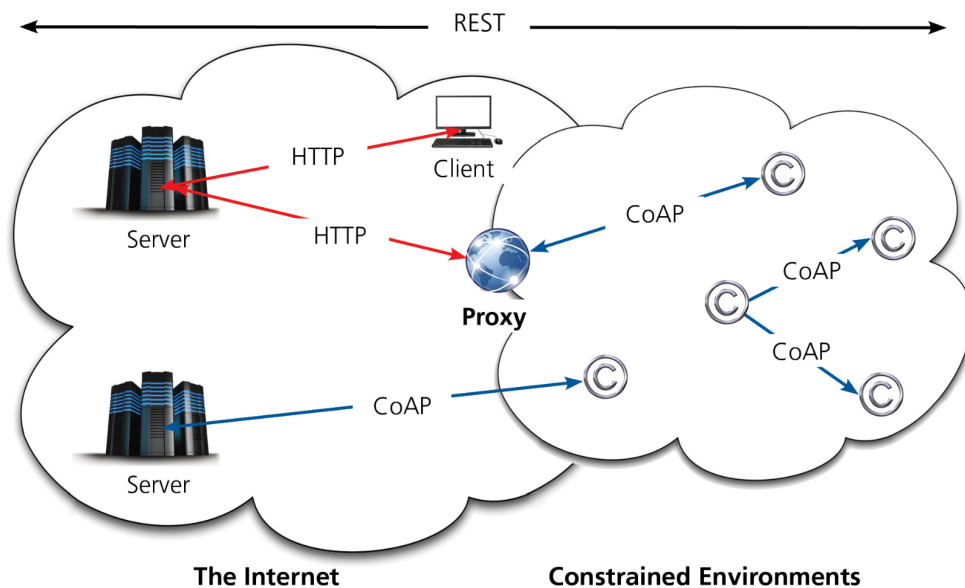
2.Industrial IoT (IIoT): In industrial settings, CoAP facilitates real-time monitoring and control of machinery, equipment, and processes across distributed environments.

3.Healthcare Monitoring: CoAP is utilized for remote monitoring of patient health parameters, medical equipment status, and healthcare facility operations.

4.Smart Cities: CoAP plays a crucial role in smart city initiatives by enabling communication between sensors, infrastructure, and services for applications such as traffic management, environmental monitoring, and waste management.

## Working of CoAP Protocol:

The Constrained Application Protocol (CoAP) operates on a request-response model similar to HTTP but tailored specifically for constrained environments, notably in IoT deployments. It communicates over UDP, offering lightweight and connectionless transmission suitable for resource-constrained devices. CoAP messages comprise a concise binary format containing essential information such as message type, method or response code, and message ID. CoAP facilitates resource discovery, allowing clients to query servers for available resources and their metadata. It supports observing resources, enabling clients to subscribe and receive notifications upon resource state changes. Block-wise transfers efficiently handle large payloads by dividing them into smaller blocks, enhancing reliability over unreliable networks. CoAP also integrates proxying and caching mechanisms for scalability and efficient communication. Security is ensured through Datagram Transport Layer Security (DTLS), safeguarding message data from interception and tampering. Overall, CoAP offers a lightweight, efficient, and secure protocol for seamless interaction between devices and services in IoT ecosystems.



## Advantages of CoAP:

- Efficiency: CoAP is designed to be lightweight and efficient, minimizing overhead and resource consumption, which is essential for constrained devices and networks.
- RESTful Design: CoAP follows a RESTful architecture similar to HTTP, making it easy to integrate with existing web services and APIs.
- UDP-Based: CoAP operates over UDP (User Datagram Protocol), which reduces the overhead compared to TCP (Transmission Control Protocol), especially in scenarios where low-latency communication is critical.
- Built-in Support for Observing Resources: CoAP includes native support for observing resources, allowing clients to receive notifications when the state of a resource changes, without the need for continuous polling.

## Disadvantages of CoAP:

- Limited Adoption: While CoAP has gained traction in certain IoT applications, its adoption is not as widespread as HTTP, particularly in more traditional web-based environments.
- Security Considerations: CoAP lacks the built-in security features of HTTPS, which may require additional mechanisms such as DTLS (Datagram Transport Layer Security) for secure communication.
- Reliability: CoAP's reliance on UDP means that it does not guarantee reliable delivery of messages, which may be a drawback in applications requiring strict reliability guarantees.

## Additional Features :

### Observing Resources:

CoAP supports the observation of resources, allowing clients to subscribe to resources and receive notifications when their state changes. This feature enables real-time monitoring and event-driven communication between clients and servers.

### Block-wise Transfers:

CoAP includes support for block-wise transfers, allowing large payloads to be fragmented into smaller blocks and transferred efficiently over unreliable networks. This feature improves reliability and efficiency, particularly for resource-constrained devices and low-bandwidth networks.



### Proxying and Caching:

CoAP supports proxying and caching mechanisms, enabling scalability and efficient communication between clients and servers. Proxies can cache frequently accessed resources and serve subsequent requests locally, reducing latency and bandwidth usage.

### Content Negotiation:

CoAP allows clients to specify their preferred content format (e.g., JSON, XML) using content negotiation mechanisms. Servers can then provide responses in the requested format, improving interoperability and flexibility in data exchange.

### URI Templates:

CoAP supports URI templates, allowing clients to perform wildcard-based resource discovery and interaction. URI templates enable dynamic resource addressing and simplify interaction with resources that follow a common pattern.

### Content-Format Registry:

CoAP defines a content-format registry that specifies standardized media types for representing different types of data (e.g., text/plain, application/json). This registry promotes interoperability by ensuring consistent handling of content formats across different implementations.

### Group Communication:

CoAP supports group communication through multicast messaging, allowing messages to be broadcasted to multiple recipients simultaneously. This feature enables efficient communication in scenarios where multiple devices need to receive the same message.

### Security Features:

CoAP provides built-in security features such as Datagram Transport Layer Security (DTLS) for encryption and authentication. DTLS ensures secure communication between clients and servers, protecting message data from eavesdropping and tampering.

### Resource Discovery:

CoAP supports resource discovery mechanisms, allowing clients to discover available resources on a server dynamically. Clients can use resource discovery to query servers for information about supported resources, their capabilities, and their attributes.

## **CoAP Versions :**

### **CoAP Version 1 (RFC 7252)**

This is the original version of CoAP, standardized in RFC 7252 in June 2014.

It defines the basic features of CoAP, including message format, request/response model, URI handling, methods (GET, POST, PUT, DELETE), and reliability options (CON, ACK, RST).

CoAP version 1 focuses on providing lightweight, efficient communication for constrained devices and constrained networks, such as those in IoT deployments.

### **CoAP Version 1.1**

CoAP version 1.1 is an extension of the original CoAP specification with additional features and optimizations.

It introduces new features such as Block-wise transfers, Observing resources, Proxying and caching, and URI templates.

CoAP version 1.1 addresses some limitations of the original specification and enhances the protocol's capabilities for scalable and interoperable IoT deployments.

### **CoAP Version 2 (Under Development)**

CoAP version 2 is currently under development, with ongoing efforts to define the next generation of the protocol.

The goal of CoAP version 2 is to further improve efficiency, reliability, and security while addressing emerging requirements and use cases in the IoT ecosystem.

Some proposed features for CoAP version 2 include improved congestion control, better support for multicast communication, enhanced security mechanisms, and optimizations for resource discovery and interaction.

## Security Considerations:

Datagram Transport Layer Security (DTLS): CoAP can be secured using DTLS, which provides encryption, authentication, and integrity protection for communication between clients and servers. DTLS mitigates the risk of eavesdropping, tampering, and unauthorized access to CoAP messages.

Authentication and Authorization: CoAP supports various authentication mechanisms such as pre-shared keys, raw public keys, and certificates. Servers can authenticate clients before granting access to resources, ensuring that only authorized users can interact with sensitive data.

Access Control: CoAP servers can enforce access control policies to restrict access to resources based on client identities, roles, or permissions. Access control mechanisms help prevent unauthorized access and protect against malicious activities.

Message Integrity: DTLS ensures the integrity of CoAP messages by providing message authentication codes (MACs) that detect any tampering or modification during transmission. This protects against data manipulation attacks and ensures the integrity of message payloads.

## Industry Standards:

RFC 7252: The core CoAP specification is defined in RFC 7252, which outlines the protocol's message format, request-response model, methods, options, and reliability mechanisms. RFC 7252 serves as the primary reference for implementing CoAP-compliant devices and servers.

Constrained RESTful Environments (CoRE): The CoRE Working Group within the Internet Engineering Task Force (IETF) develops standards and protocols related to constrained environments, including CoAP. CoRE specifications complement CoAP by defining additional protocols, data formats, and best practices for building IoT systems.

RFC 7641 (Observing Resources in CoAP): RFC 7641 introduces the concept of observing resources in CoAP, allowing clients to subscribe to resource state changes and receive notifications from servers. Observing resources enhances the real-time interaction capabilities of CoAP and is widely used in IoT applications.

CoAP Implementations: Several open-source and commercial implementations of CoAP are available, including Californium, libcoap, Eclipse Californium, and MicroEJ CoAP. These implementations provide libraries, frameworks, and tools for developing CoAP-compliant devices, servers, and applications.

## **Implementations of CoAP Protocol:**

Californium (Cf): Californium is an open-source CoAP implementation in Java developed by the Eclipse IoT community. It provides a lightweight and efficient CoAP stack for building CoAP-compliant servers and clients. Californium supports features such as resource observation, block-wise transfers, and DTLS security.

libcoap: libcoap is a C library for implementing CoAP clients and servers. It is lightweight, portable, and designed for resource-constrained devices and embedded systems. libcoap supports CoAP features such as message parsing, resource handling, and block-wise transfers.

Eclipse Californium: Eclipse Californium is a CoAP framework for Java and Android platforms. It provides high-level abstractions and APIs for building CoAP-based applications and services. Eclipse Californium supports features such as resource discovery, observation, and secure communication using DTLS.

MicroEJ CoAP: MicroEJ CoAP is a CoAP implementation optimized for resource-constrained devices and microcontrollers. It is part of the MicroEJ platform, which provides a lightweight and modular runtime environment for IoT devices. MicroEJ CoAP supports CoAP features such as message handling, observation, and security.

# HTTPS Protocol

HTTPS (Hypertext Transfer Protocol Secure) is an extension of HTTP, the protocol used for transmitting data over the World Wide Web. Unlike HTTP, which operates over unencrypted connections, HTTPS employs encryption mechanisms to secure the communication between clients (such as web browsers) and servers. This encryption is typically provided by Transport Layer Security (TLS) or its predecessor, Secure Sockets Layer (SSL). Here's an overview of HTTPS, its usage, advantages, and disadvantages:

## What is HTTPS and How Does it Work?

HTTPS encrypts the data transmitted between a client (such as a web browser) and a server, ensuring that sensitive information remains private and protected from eavesdropping or tampering. When a user accesses a website via HTTPS, their browser initiates a secure connection with the server by performing a series of cryptographic handshakes. Once the secure connection is established, data exchanged between the client and server is encrypted, making it unreadable to unauthorized parties.

## Purpose and Usage of HTTPS:

### Secure Data Transmission:

The primary purpose of HTTPS is to provide a secure channel for transmitting sensitive information over the internet, such as login credentials, financial transactions, personal data, and confidential communications.

### Authentication:

HTTPS helps verify the identity of the server to the client, ensuring that users are communicating with the intended website and not a malicious impostor.

### Data Integrity:

HTTPS ensures that data exchanged between the client and server remains intact and unaltered during transit, protecting against data tampering or modification by attackers.

## **Places Where HTTPS is Used:**

E-commerce Websites: Online retailers and payment gateways use HTTPS to secure transactions and protect customers' financial information.

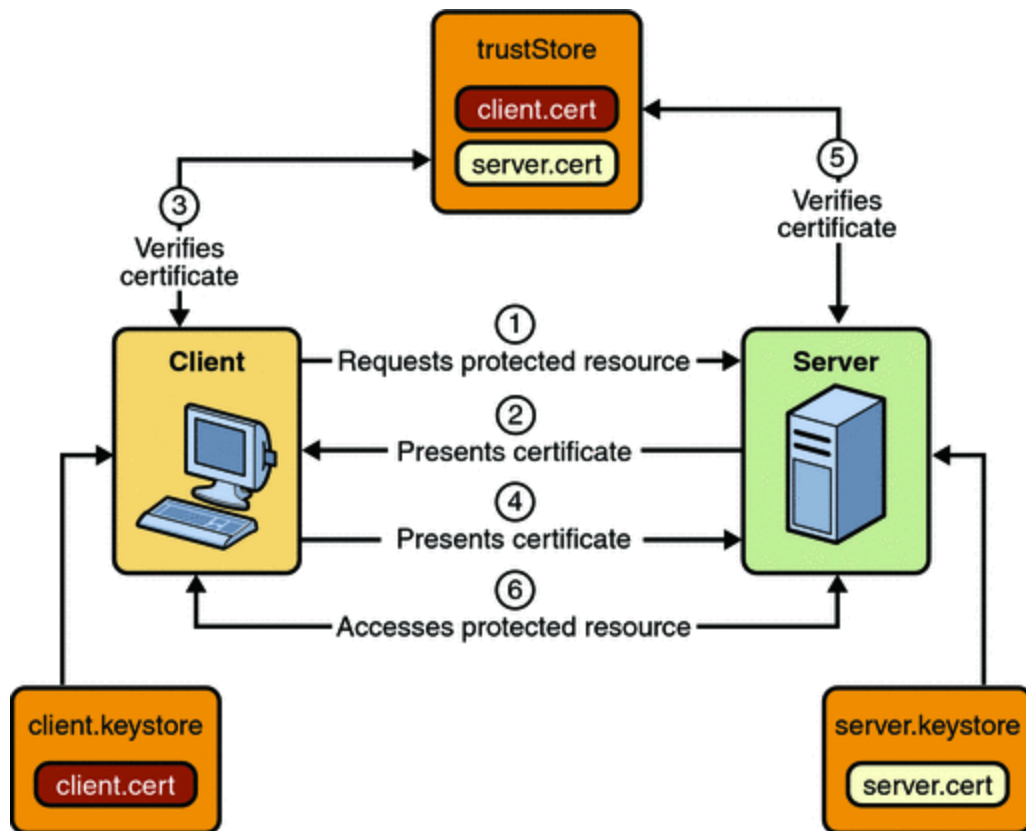
Social Media Platforms: Social networking sites employ HTTPS to safeguard users' login credentials, personal messages, and other sensitive data.

Banking and Financial Institutions: Banks and financial institutions use HTTPS to secure online banking services, ensuring the confidentiality and integrity of customers' financial transactions.

Email Services: Many email providers offer HTTPS connections for accessing email accounts securely and protecting the privacy of email communications.

## **Working of HTTPS Protocol**

HTTPS (Hypertext Transfer Protocol Secure) operates as a secure communication protocol, enhancing the traditional HTTP (Hypertext Transfer Protocol) used for data transmission over the web. It ensures secure interactions between clients, such as web browsers, and servers by encrypting the data exchanged between them. The process begins with a handshake, where the client requests a secure connection and the server presents its digital certificate, containing its public key and verified by a trusted Certificate Authority (CA). Upon validation, the client generates a session key, encrypts it with the server's public key, and sends it back. This session key establishes an encrypted channel for data transmission, utilizing symmetric encryption algorithms like AES. Consequently, all subsequent communication, including HTTP requests and responses, occurs over this secure connection. HTTPS guarantees the confidentiality, integrity, and authenticity of exchanged data, shielding sensitive information like login credentials or financial transactions from interception or alteration by unauthorized entities. By encrypting data in transit, HTTPS ensures a secure and trustworthy online experience, protecting users' privacy and security on the internet.



## Advantages of HTTPS:

Data Security: HTTPS encrypts data in transit, preventing unauthorized interception or eavesdropping by malicious actors.

User Privacy: HTTPS protects users' sensitive information, such as login credentials and personal data, from being intercepted or compromised.

Trust and Credibility: Websites using HTTPS provide users with assurance that their connections are secure, enhancing trust and credibility.

SEO Benefits: Search engines like Google prioritize HTTPS websites in search results, providing a slight ranking boost as part of their efforts to promote a more secure web.

## **Disadvantages of HTTPS:**

Performance Overhead: Encrypting and decrypting data incurs computational overhead, which can slightly increase the latency and processing requirements for both clients and servers.

Certificate Management: Implementing HTTPS requires obtaining and managing SSL/TLS certificates, which can be complex and costly for website operators, especially for large-scale deployments.

Compatibility Issues: Older web browsers or devices may not fully support the latest TLS encryption standards, potentially leading to compatibility issues or degraded security.

## **Additional Features :**

### Authentication:

HTTPS provides a mechanism for server authentication through digital certificates issued by trusted Certificate Authorities (CAs). This enables clients to verify the identity of the server they are communicating with, mitigating the risk of man-in-the-middle attacks and ensuring that users are connecting to legitimate websites.

### Data Integrity:

HTTPS ensures the integrity of data transmitted between clients and servers by employing cryptographic hash functions. These functions generate unique fingerprints, or hashes, of data packets, allowing recipients to verify that the data has not been tampered with during transit.

### Forward Secrecy:

HTTPS supports forward secrecy, a feature that ensures that past communications remain secure even if the server's private key is compromised in the future. This is achieved by using ephemeral key exchange mechanisms, such as Diffie-Hellman key exchange, to generate unique session keys for each communication session.

### HTTP/2 Support:

HTTPS is fully compatible with the HTTP/2 protocol, which offers improved performance and efficiency compared to its predecessor, HTTP/1.1. HTTP/2 features multiplexing, header compression, and server push capabilities, allowing for faster page load times and reduced latency.



### Mixed Content Blocking:

Modern web browsers enforce strict security policies to prevent mixed content issues, where insecure HTTP resources are loaded on a secure HTTPS webpage. HTTPS helps mitigate these risks by blocking the loading of mixed content, thereby enhancing the overall security posture of websites.

### SEO Benefits:

Search engines like Google prioritize HTTPS websites in search rankings, giving them a slight boost over non-secure HTTP sites. This incentivizes website owners to adopt HTTPS to improve their visibility and credibility on the web.

### Compliance with Data Protection Regulations:

HTTPS adoption is often required for compliance with data protection regulations such as the General Data Protection Regulation (GDPR) in the European Union and the Health Insurance Portability and Accountability Act (HIPAA) in the United States. These regulations mandate the use of encryption to protect sensitive data and ensure user privacy.

### Trust Indicators:

HTTPS provides visual indicators, such as a padlock icon or a green address bar, to signal to users that their connection to a website is secure. These trust indicators help build confidence and trust among users, encouraging them to engage with websites and share sensitive information securely.

## **HTTPS Versions:**

SSL (Secure Sockets Layer): SSL was the original protocol developed by Netscape in the 1990s to secure HTTP connections. However, due to vulnerabilities and security flaws, SSL has been deprecated and should no longer be used.

TLS (Transport Layer Security): TLS is the successor to SSL and is the current standard for securing communication over the internet. Multiple versions of TLS have been developed, including TLS 1.0, TLS 1.1, TLS 1.2, and the latest version, TLS 1.3. TLS 1.3 offers significant improvements in security and performance and is increasingly being adopted by websites and browsers.

## **Security Considerations:**

Certificate Validation: Proper validation of digital certificates is essential to ensure that the server is authenticated and that the certificate has been issued by a trusted Certificate Authority (CA). Failure to validate certificates can expose users to man-in-the-middle attacks.

Encryption Strength: The strength of encryption algorithms used in HTTPS connections is crucial for protecting data confidentiality. Strong encryption algorithms, such as AES (Advanced Encryption Standard) with key sizes of 128 bits or higher, are recommended to mitigate the risk of brute force attacks.

Forward Secrecy: Forward secrecy ensures that past communications remain secure even if the server's private key is compromised in the future. Implementing ephemeral key exchange mechanisms, such as Diffie-Hellman key exchange, enables forward secrecy in HTTPS connections.

Certificate Management: Proper management of SSL/TLS certificates is essential to prevent security incidents and ensure uninterrupted service. This includes timely renewal of certificates, adherence to best practices for certificate issuance and storage, and monitoring for certificate-related vulnerabilities.

## **Industry Standards:**

RFC Standards: The Internet Engineering Task Force (IETF) publishes Request for Comments (RFC) documents that define the specifications for SSL/TLS protocols and related technologies. These RFC standards, such as RFC 5246 for TLS 1.2 and RFC 8446 for TLS 1.3, serve as the basis for implementing HTTPS in web servers and browsers.

Certificate Authorities/Browser Forum: The Certificate Authorities/Browser (CA/B) Forum is an industry group that develops guidelines and best practices for certificate issuance, validation, and management. These guidelines, known as the Baseline Requirements and Extended Validation (EV) Guidelines, help ensure the trustworthiness and integrity of digital certificates used in HTTPS connections.

## **Implementations:**

Web Servers: Popular web server software such as Apache HTTP Server, Nginx, and Microsoft Internet Information Services (IIS) support HTTPS out of the box. Administrators can configure these servers to enable SSL/TLS encryption and serve websites over HTTPS.

Browsers: Modern web browsers, including Google Chrome, Mozilla Firefox, Apple Safari, and Microsoft Edge, support HTTPS by default and display visual indicators to users to signify secure connections. Browsers implement various security features, such as certificate validation, mixed content blocking, and secure cookie handling, to enhance the security of HTTPS connections.

Programming Libraries: Developers can implement HTTPS support in their applications using programming libraries and frameworks that provide SSL/TLS functionality. Common libraries include OpenSSL, Java Secure Socket Extension (JSSE), and Microsoft Secure Channel (Schannel), which offer APIs for SSL/TLS communication in various programming languages.

## **AMQP (Advanced Message Queuing Protocol)**

AMQP (Advanced Message Queuing Protocol) is an open-standard messaging protocol designed for efficiently and reliably exchanging messages between applications or systems. It enables seamless communication between different software components, regardless of the underlying infrastructure or programming languages used.

### **What is it Used For?**

AMQP is primarily used for asynchronous messaging, enabling applications to communicate in a loosely coupled manner. It facilitates the exchange of messages between producers (senders) and consumers (receivers) through intermediaries known as message brokers. AMQP is commonly employed in distributed systems, cloud computing environments, and enterprise messaging solutions where scalability, reliability, and interoperability are paramount.

### **Where is it Used?**

Enterprise Messaging: AMQP is widely used in enterprise messaging systems for interconnecting diverse applications, services, and components within an organization's IT infrastructure.

Financial Services: In the financial sector, AMQP facilitates real-time data processing, trade execution, and risk management across distributed trading platforms and banking systems.

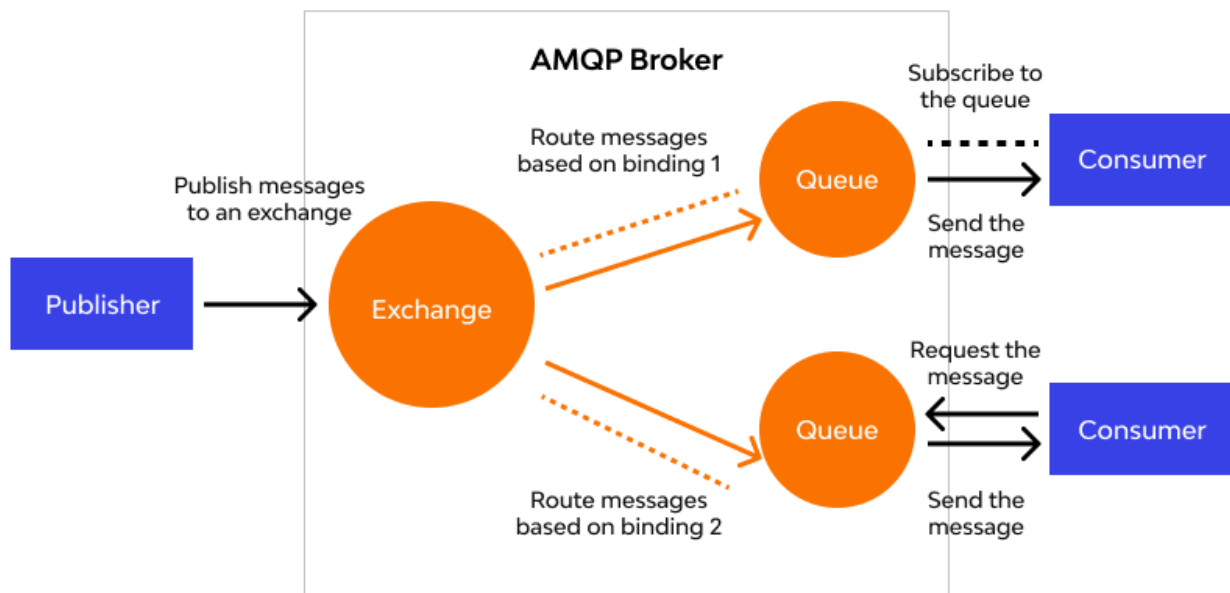
Telecommunications: AMQP is utilized in telecom networks for delivering messages related to call control, subscriber services, and network management.

IoT (Internet of Things): AMQP provides a reliable messaging backbone for IoT platforms, enabling efficient communication between IoT devices, gateways, and cloud-based applications.

Cloud Computing: Many cloud service providers offer AMQP-based messaging services as part of their platform offerings, allowing developers to build scalable and resilient cloud applications.

## Working of AMQP Protocol:

AMQP (Advanced Message Queuing Protocol) operates as a sophisticated framework facilitating seamless communication between producers and consumers within distributed systems. At its core, AMQP involves three primary actors: producers, consumers, and message brokers. Producers generate messages, which are then routed through the message broker to the appropriate consumers. This routing is orchestrated based on predefined rules and mechanisms such as queues, exchanges, routing keys, and bindings. Messages may be persisted for reliability, and consumers acknowledge successful processing back to the broker. Throughout this process, error handling mechanisms and monitoring tools ensure the robustness and reliability of message delivery. In essence, AMQP streamlines asynchronous messaging, enabling scalable, interoperable, and resilient communication across diverse applications and environments.



## **Advantages of AMQP:**

**Interoperability:** AMQP promotes interoperability between different messaging systems and programming languages, enabling seamless integration across heterogeneous environments.

**Reliability:** AMQP supports advanced message delivery semantics, including acknowledgments, transactions, and message persistence, ensuring reliable message processing and fault tolerance.

**Scalability:** AMQP is designed for scalability, allowing message brokers to handle large volumes of messages efficiently and distribute workload across multiple nodes.

**Flexibility:** AMQP's flexible message routing capabilities enable dynamic routing of messages based on content, headers, or routing rules, accommodating complex messaging scenarios.

**Security:** AMQP provides robust security features, including message encryption, authentication, and access control mechanisms, ensuring data privacy and integrity in transit.

## **Disadvantages of AMQP:**

**Complexity:** Implementing and managing AMQP-based messaging systems can be complex, especially in large-scale deployments, requiring careful design and configuration.

**Performance Overhead:** While AMQP provides reliability and advanced features, it may introduce additional overhead compared to simpler messaging protocols, impacting performance in latency-sensitive applications.

**Learning Curve:** Developers and administrators may require time to familiarize themselves with AMQP concepts and APIs, particularly if they are new to message queuing and distributed systems.

**Vendor Lock-in:** Depending on the choice of AMQP implementation or message broker, there could be vendor-specific extensions or limitations, potentially leading to vendor lock-in.

**Resource Consumption:** AMQP brokers consume system resources such as CPU, memory, and disk space, especially when handling large message volumes or persistent messages.

## **Versions of AMQP:**

AMQP 0-9-1: This version of AMQP, initially released in 2008, is the most widely adopted version. It provides a comprehensive set of features for reliable messaging, including queues, exchanges, bindings, and transactions.

AMQP 1.0: This version, finalized in 2011, introduced significant improvements in protocol design and interoperability. It features a simplified protocol model, better support for different messaging patterns, and enhanced security mechanisms.

## **Security Considerations:**

Authentication and Authorization: AMQP supports various authentication mechanisms, including PLAIN, SASL, and Kerberos, to authenticate clients and servers. Authorization mechanisms allow fine-grained control over access to resources based on user roles and permissions.

Encryption: AMQP can be secured using Transport Layer Security (TLS) or Datagram Transport Layer Security (DTLS) to encrypt communication between clients and servers, protecting message data from eavesdropping and tampering.

Message Integrity: AMQP ensures message integrity by providing mechanisms for message authentication and validation, preventing unauthorized modification of message content during transit.

Access Control Lists (ACLs): AMQP implementations often support ACLs to define access control policies for queues, exchanges, and other resources, allowing administrators to restrict access to sensitive data and operations.

Secure Deployment Best Practices: Deploying AMQP in a secure manner involves following best practices such as using strong authentication credentials, keeping software up to date with security patches, and regularly auditing system configurations for vulnerabilities.

## **Industry Standards:**

AMQP is an open standard messaging protocol developed by the Organization for the Advancement of Structured Information Standards (OASIS) and has gained widespread adoption across various industries. It is recognized as a key standard for messaging middleware and interoperability in enterprise and cloud computing environments.

## **Implementations of AMQP:**

RabbitMQ: RabbitMQ is one of the most popular implementations of AMQP, developed by Pivotal Software. It is a feature-rich message broker that supports AMQP 0-9-1 and AMQP 1.0, along with other messaging protocols such as MQTT and STOMP.

Apache Qpid: Apache Qpid is an open-source messaging system that implements various versions of AMQP, including AMQP 0-9-1 and AMQP 1.0. It provides message queuing and routing capabilities for building distributed applications.

ActiveMQ: Apache ActiveMQ is another open-source messaging system that supports AMQP along with other messaging protocols. It offers features such as message persistence, clustering, and high availability for reliable messaging.

Microsoft Azure Service Bus: Azure Service Bus is a fully managed messaging service provided by Microsoft Azure cloud platform. It supports AMQP 1.0 alongside other messaging protocols, offering scalable and reliable messaging for cloud-based applications.

IBM MQ: IBM MQ is a messaging middleware product that supports AMQP in addition to other messaging protocols. It provides enterprise-grade messaging capabilities for connecting applications, systems, and services across diverse environments.