

Banking Dashboard



Load Analysis

Deposit Analysis

Summary

Gender

2013

2018

2019

2020

2021

Year

Female

Male

Total Clients

3000

Total Loan

4.38bn

Total Deposit

3.77bn

Checking
Accounts

963.28M

Saving
Accounts

698.73M


Business
Lending

2.60bn

[Home](#)[Loan Analysis](#)[Deposit Analysis](#)[Summary](#)[2013](#)[2018](#)[2019](#)[2020](#)[2021](#)

 Gender

[Female](#)[Male](#)

 Banking Relationship

[Commercial](#)[Instituional](#)[Private Bank](#)[Retail](#)

 Investment Advisor

[All](#)

Total Loan
4.38bn

Bank Loan
1.77bn

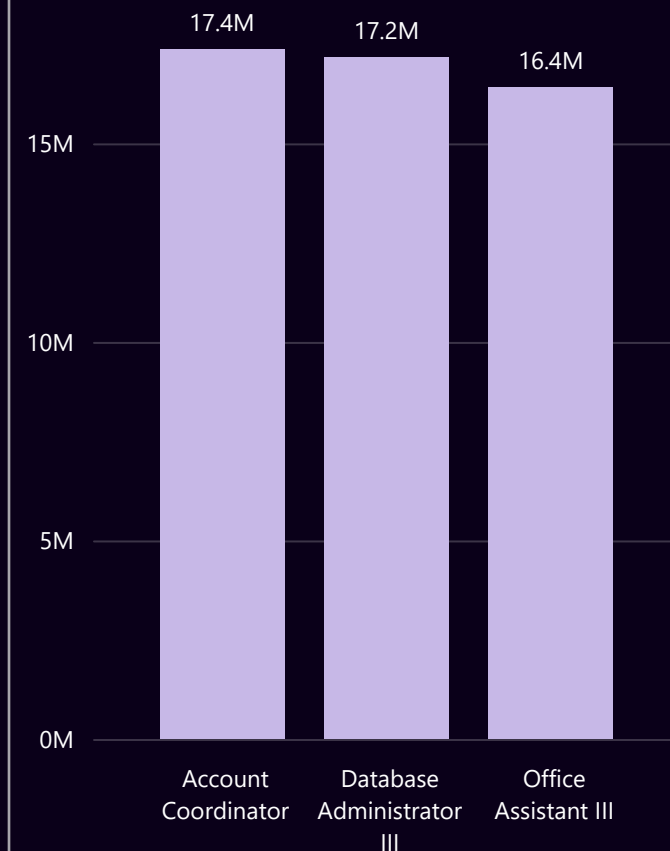
Business Lending
2.60bn

CC Balance
9.53M

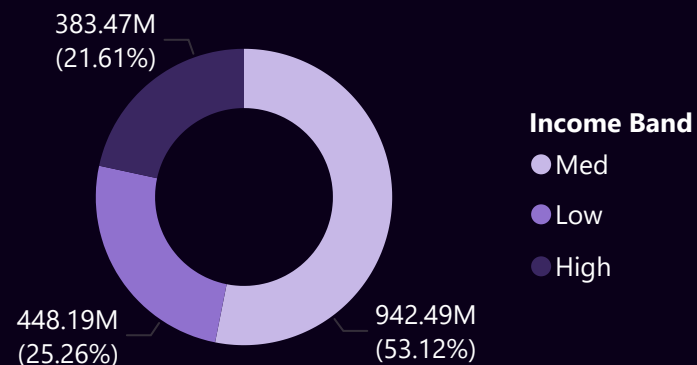
Bank Loan by BR



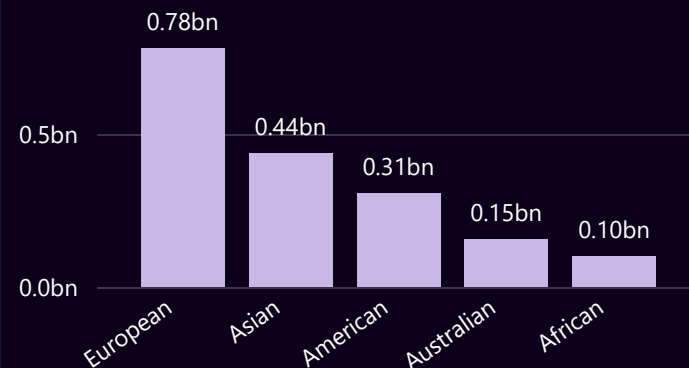
Bank Loan by Occupation





Bank Loan by Income Band



Bank Loan by Nationality



[Home](#)[Loan Analysis](#)[Deposit Analysis](#)[Summary](#)[2013](#)[2018](#)[2019](#)[2020](#)[2021](#) Gender[Female](#)[Male](#) Banking Relationship[Commercial](#)[Instiutional](#)[Private Bank](#)[Retail](#) Investment Advisor[All](#)

Total Deposit

3.77bn

Bank Deposit

2.01bn

Saving Acc. Amt.

698.73M

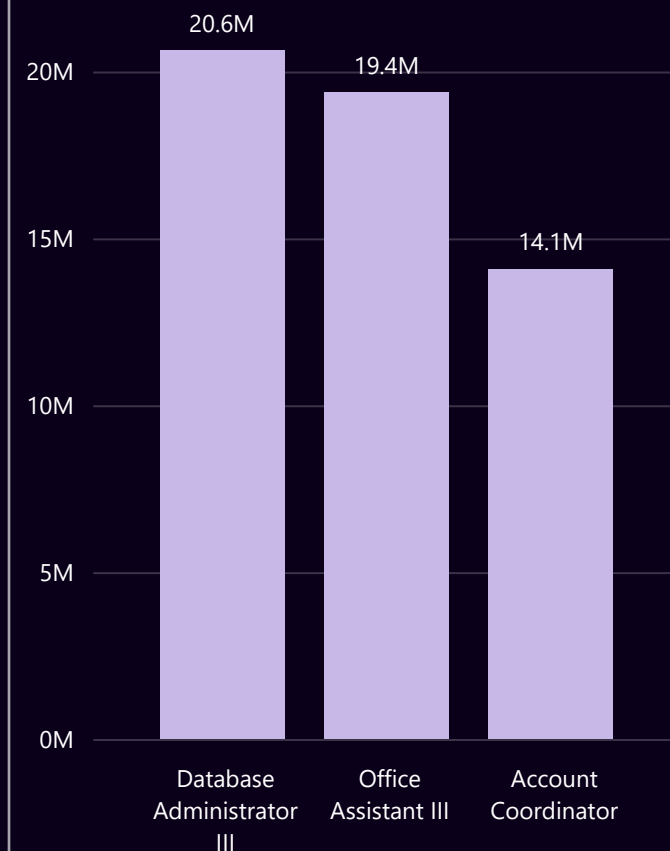
Checking Acc.Amt.

963.28M

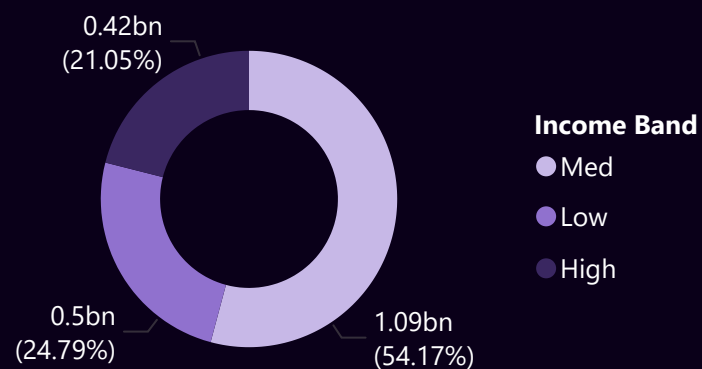
Bank Deposit by BR



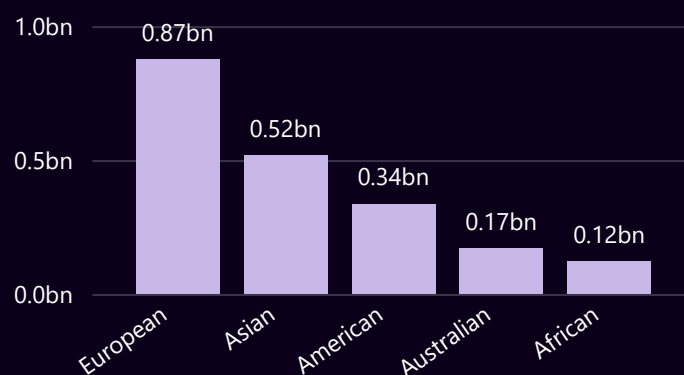
Bank Deposit by Occupation



Bank Deposit by Income Band



Bank Deposit by Nationality



[Home](#)[Loan Analysis](#)[Deposit Analysis](#)[Summary](#)

2013

2018

2019

2020

2021



Gender

Female

Male



Banking Relationship

Commercial

Instituional

Private Bank

Retail



Investment Advisor

All



Total Clients

3000



Total Loan

4.38bn



Bank Loan

1.77bn



Business Lending

2.60bn



Total Deposit

3.77bn



Total Fees

158.19M



Bank Deposit

2.01bn



Checking Acc Amt

963.28M



Total CC Amount

4391



Saving Account Amount

698.73M



Foreign Currency Amt

89.65M



Engagement Acc

16M

