



VIRGINIA COMMONWEALTH UNIVERSITY

Development and Alumni Relations

Donors

Why give?

Ways to give

Areas of interest

Step 1 - Giving Details

Step 2 - Donor Info

Step 3 - Payment Info

## Gift Information

I'd like to support:

1

select a value

Search All Funds

2

Gift amount:

☒ \$500

☐ \$100

☐ \$25

☐

Enter an amount

Please make this as

☒ A one time gift.

☐ A payment on a pledge.

☐ A recurring gift (once a month).

Gift options

3

☐ Joint gift

☐ Corporate gift

☐ This is an anonymous gift.

# Multi-Step Giving Form

Advanced Donation Form (ADF)

1. Dynamically loaded via GUID
2. Links to an existing Fund Search Page.
3. All options use Custom Attribute GUID

## JavaScript

- Code is not in the supportGlobal.js. All code is in the ADF part markup.

## SCSS

- specificPartStyles.scss
- Starts on line **941**
- Everything is nested inside of **.donationForm**

## Additional Information

**Class of:**

enter class year here

1

**If this donation will be potentially matched, please provide the company name:**

**Matching Gift:**

Type employer or company name here

2

If you or your spouse works for a company that provides matching gifts, you can make  
[Find out if your company has a matching gift policy.](#)

To have your gift matched, you must submit your company's completed matching gift  
completed matching gift forms to:

Virginia Commonwealth University  
Attn: Matching Gifts Coordinator  
P.O. Box 842026  
Richmond, VA 23284-2026  
[matchinggift@vcu.edu](mailto:matchinggift@vcu.edu)

# Multi-Step Giving Form

Advanced Donation Form (ADF)

1. Using Custom Attribute GUID
2. Using Custom Attribute GUID

STEP 2 - DONOR INFO



VCU

VIRGINIA COMMONWEALTH

Development and Alumni Relations

Donors

Why give?

Ways to give

Areas of interest

## Search for a Fund

If you already know the name of the fund you need, please enter it in the text box below. The partial list of funds. If your desired area to support is not listed, please use this [giving form](#).

SEARCH

BBIS Test

Make a Gift

Add Transaction

# Designation Search

1. Custom layout via CSS
2. Add Fund Name to Part Summary on right sidebar.
3. Creates and passes Fund Name to URL.
  1. Passed value is create or added to Fund Designation list on ADF.

## JavaScript

- All code in supportGlobal.js.
- The **.fundDesgSearch** Object contains all code.

## SCSS

- specificPartStyles.scss
- Starts on line **1873**
- Everything is nested inside of **.wrapMainContent .BBDesignation SearchResultContainer**

## Make a Gift

To make your gift to any school or unit at Virginia Commonwealth University, please complete and submit this form. You will receive an acknowledgment of your gift by email. If you have any questions, please email [giving@vcu.edu](mailto:giving@vcu.edu). Thank you!

 = required field.

### Step 1 - Giving Details

I'd like to support:

1


Advanced Giving Options

2

By donating:

3

☐ \$30 ☐ \$75 ☐ \$150 ☐ Other Amount...

 Please specify a giving amount

# Single Step Giving Form

## Step 1

1. Dynamically loaded via JS from hidden OOB Donation Form on page.
2. Links to an existing Fund Search Page.
3. All data entered/selected on visible form passes into to the hidden form for validation and submission.

## JavaScript

- All code in supportGlobal.js.
- The **.customSingleDonationForm.stepOneGivingDetails** Object contains all code for *Step 1*.

## SCSS

- specificPartStyles.scss
- Starts on line **1134**
- Everything is nested inside of **#wrapSingleGivingForm**

## Step 2 - Donor Info

1

Your first name \*

Your last name \*

Street address \*

1

City \*

1

Postal or ZIP code \*

Phone number \*

Email address \*

# Single Step Giving Form

## Step 2

1. Dynamically loaded via JS from hidden OOB Donation Form on page.
2. All data entered/selected on visible form passes into to the hidden form for validation and submission.

## JavaScript

- The **.customSingleDonationForm.stepTwoDonorInfo** Object contains all code for *Step 2*.

## Step 3 - Payment Info

Cardholder name \*

Card number

1



1

CSC \*

# Single Step Giving Form

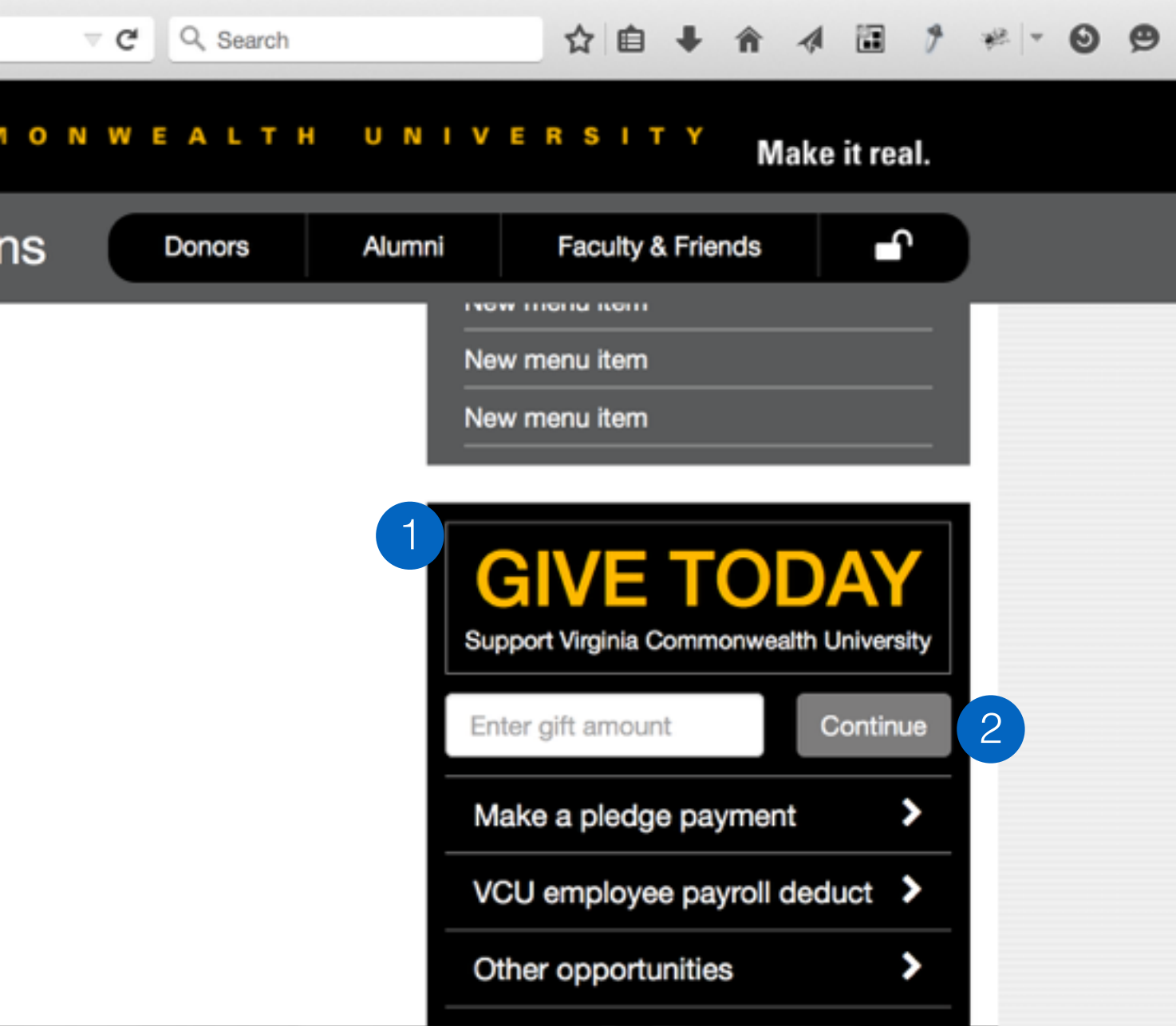
## Step 3

1. Dynamically loaded via JS from hidden OOB Donation Form on page.
2. All data entered/selected on visible form passes into to the hidden form for validation and submission.

## JavaScript

- The **.customSingleDonationForm.stepThreePaymentInfo** Object contains all code for *Step 3*.





# Mini-Donation Form

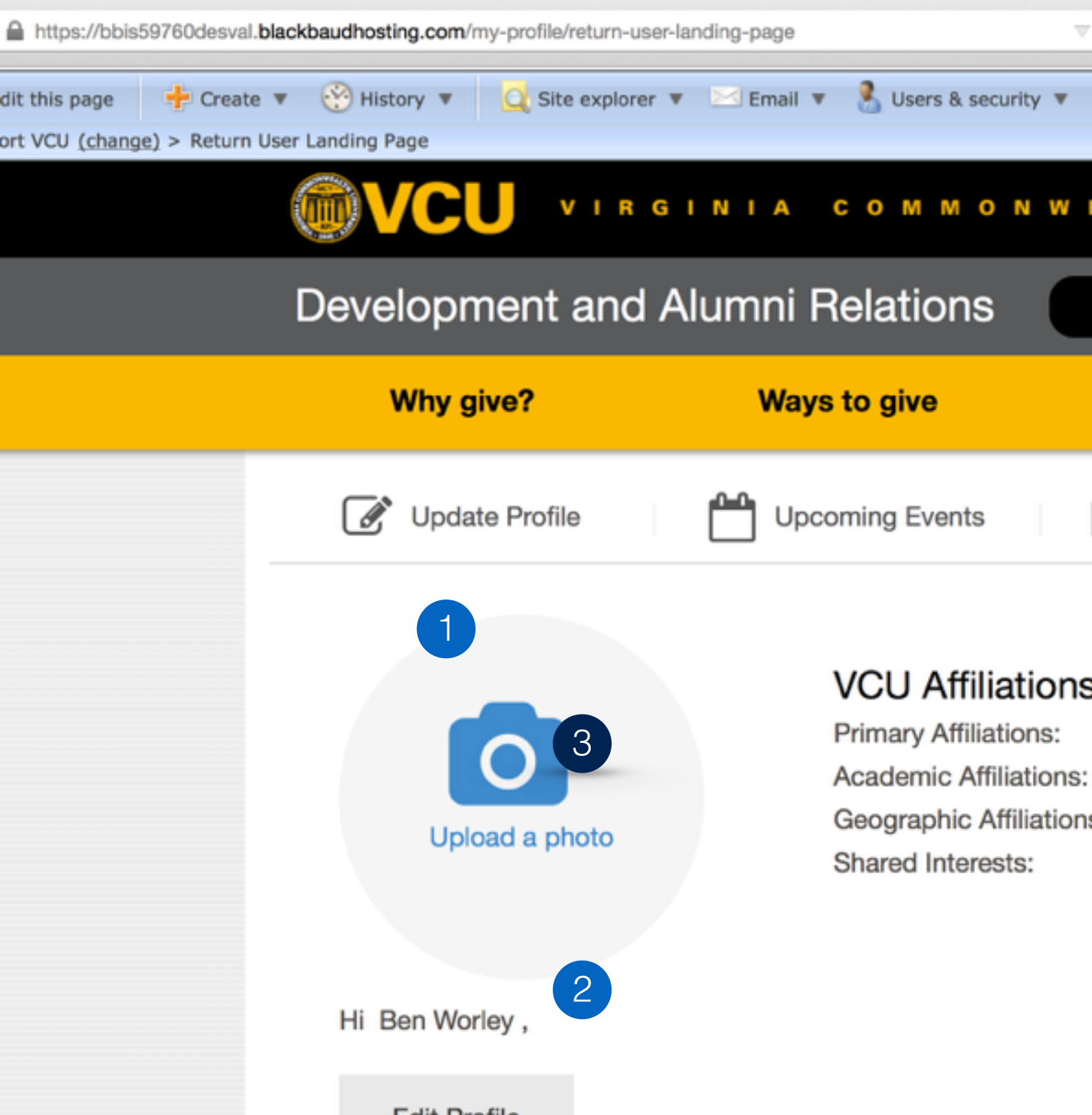
1. FTI Part with Input and Button
2. Value entered is append to the URL as a Query String and passed to the Single Step Donation Form.

## JavaScript

- The **.miniDonation** Object contains code for appending Query String.
- The **.parts.donation** Object looks for appended Query String and adds it to the Single Step Donation Form.

## SCSS

- specificPartStyles.scss
- Starts on line **2645**
- Everything is nested inside of **.blackCallOutBox**



# Return User Landing

## User Photo

1. User Photo Upload Form
2. All UI elements of the form are hidden using CSS.
3. Default Font Awesome Icon used when user doesn't have a photo uploaded.

## JavaScript

- The **.userPhotoForm** Object contains all code.

## SCSS

- specificPartStyles.scss
- Starts on line **890**
- Everything is nested inside of **.returnUser**  
**table.ProfilePhotoFormTable**