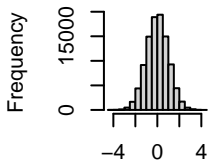
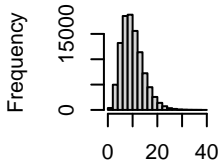


Histogram of Xnorm



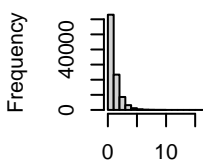
Xnorm

Histogram of Xchisq



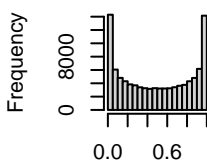
Xchisq

Histogram of Xexp



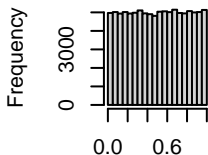
Xexp

Histogram of Xbeta

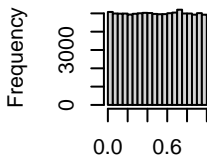


Xbeta

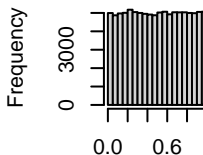
Histogram of pnorm(Xnorm)



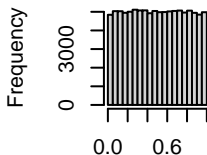
pnorm(Xnorm)



pchisq(Xchisq, 10)



pexp(Xexp, 1)



pbeta(Xbeta, 0.5, 0.5)