

# API TRACKER



10K

On-Time Arrivals A15



9K

On-Time Departures D15



562

Exact Departures D0



127

Disruptions



28.24%

%successturn



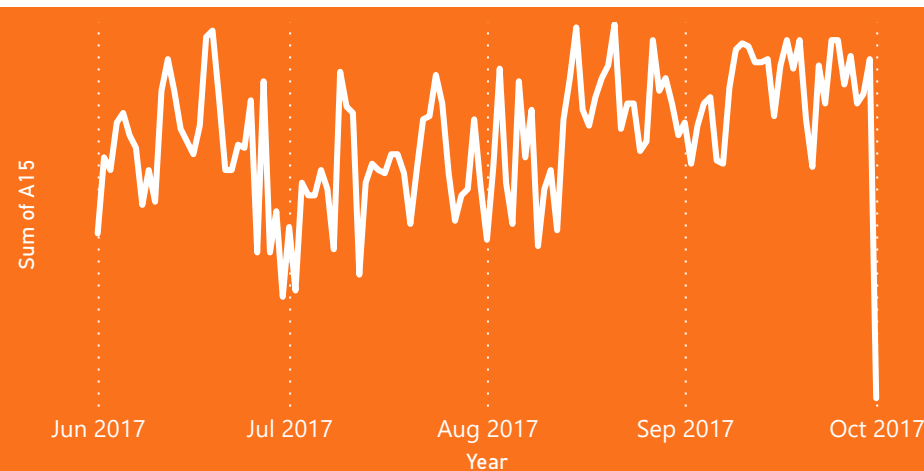
82.10%

%blockSuccess

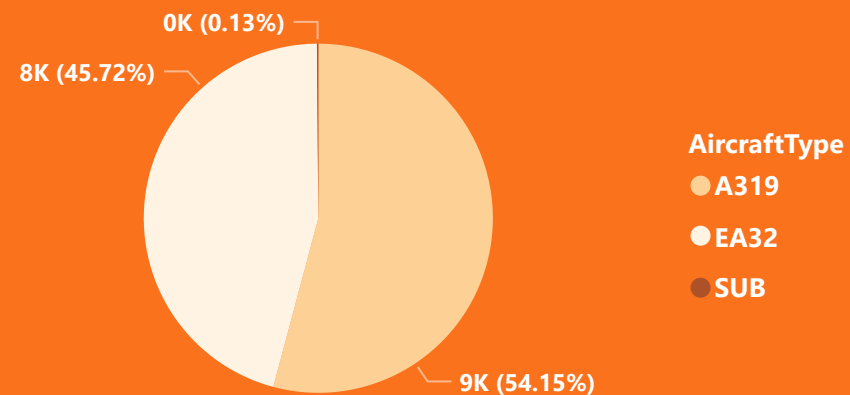
Month

All

A15 by Year, Quarter, Month and Day



count of all by AircraftType



Sum of A15 trended down, resulting in a 96.30% decrease between Thursday, June 1, 2017 and Sunday, October 1, 2017.

Sum of A15 started trending down on Wednesday, September 27, 2017, falling by 98.18% (108) in 4 days.

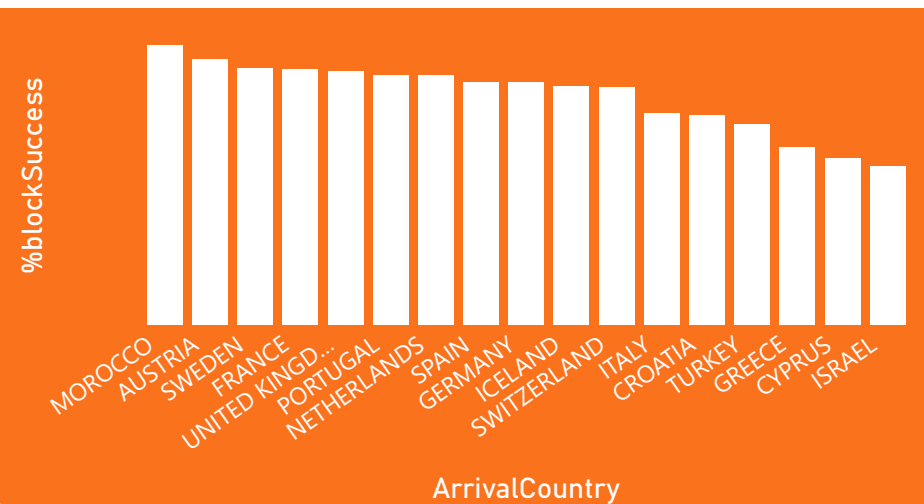
Sum of A15 was trending up between Wednesday, July 5, 2017 and Tuesday, September 26, 2017 with a rise of 35 but had a significant change in trend and dropped by 108 starting Wednesday, September 27, 2017.

Sum of A15 dropped from 110 to 2 during its steepest decline between Wednesday, September 27, 2017 and Sunday, October 1, 2017.

At 93.33%, MOROCCO had the highest %blockSuccess and was 76.30% higher than ISRAEL, which had the lowest %blockSuccess at 52.94%.

Across all 17 ArrivalCountry, %blockSuccess ranged from 52.94% to 93.33%.

%blockSuccess by ArrivalCountry



%blockSuccess by DepartureCountry

