

Credit Card Transaction Report

Revenue

1M

Amount

1M

Total interest

139K

Count

12K

week_start_date

31 December 2023

Q4

card_category

Sum of
Revenue

Sum of
total_trans_amt

Sum of interest_earned

Blue

1049214

882874

118285

Gold

79610

67284

10971

Silver

72777

60850

9842

Total

1201601

1011008

139098

F

M

low

high

medium

QTR Revenue and total_trans_count

Sum of Revenue Sum of total_trans_ct

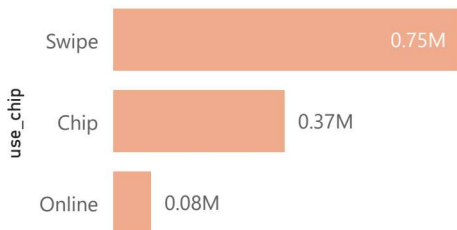
1.20M

11.6K

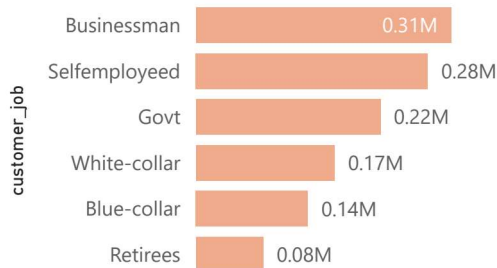
Q4

qtr

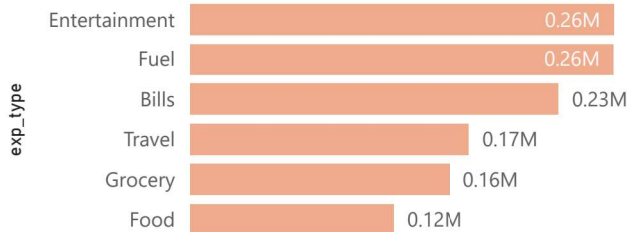
Revenue by expenditure type



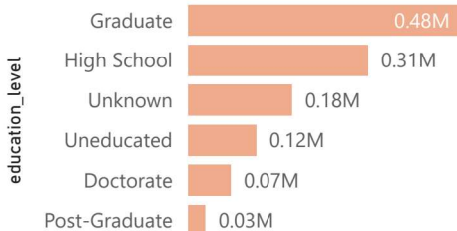
Revenue by proression



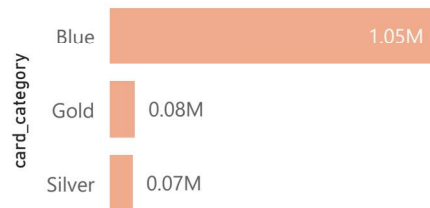
Revenue by expenditure type



Revenue by education level



Revenue by card category



Credit Card Customer Report

Revenue

57M

satisfacction srore

3.19

Total interest

8M

Income

588M

week_start_date

All

Q4

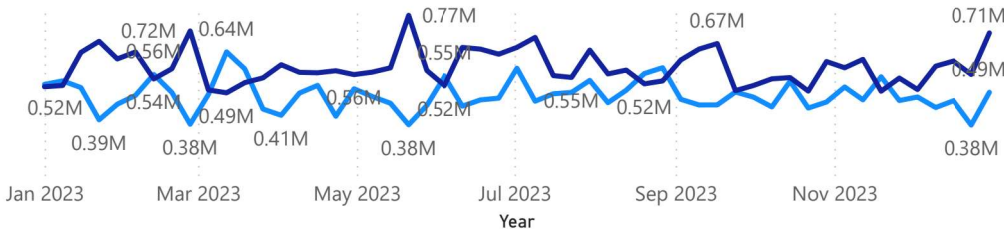
Q3

Q2

Q1

Revenue by Year, Month, Day and gender

gender ● F ● M



Sum of Revenue

customer_job

Sum of interest_earned

Sum of income

17697472

Businessman

2584604

190350431

10283124

White-collar

1464691

105618475

8542826

Selfemployeed

1141510

77659931

8335534

Govt

1182231

90834727

7040606

Blue-collar

967751

73516911

56517011

7982480

587599783

M

31M

F

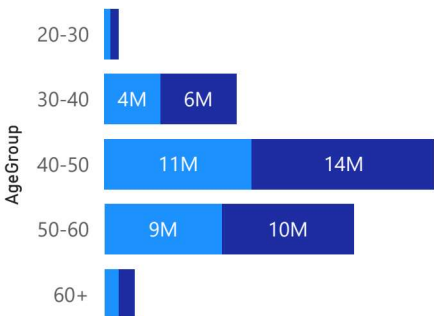
26M

low

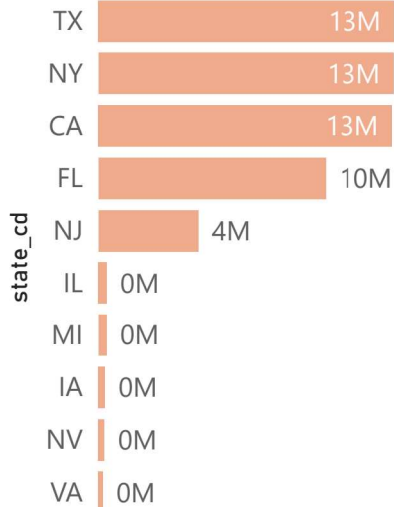
medium

high

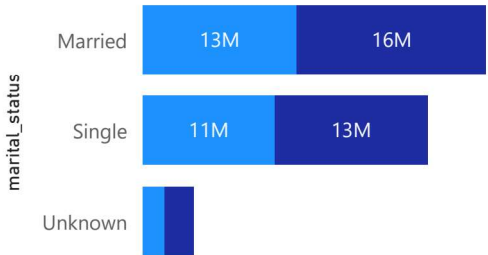
Revenue by age group



revenue vs state code



Revenue by marital status



Revenue by marital status

