

- ☐ Show data download links
- ☐ Ignore outliers in chart scaling

Tooltip sorting method: default

Smoothing

0.877

Horizontal Axis

STEP RELATIVE WALL

Runs

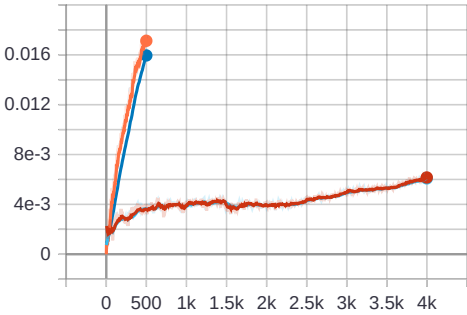
Write a regex to filter runs

- train
- validation
- mobilenet_0.50_224/train
- mobilenet_0.50_224/validation

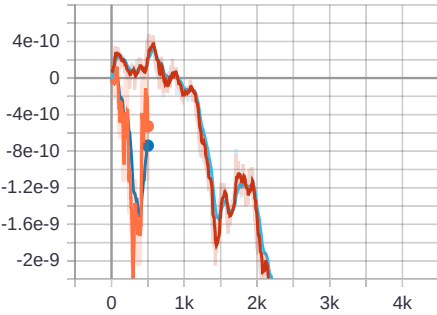
TOGGLE ALL RUNS

tf_files/training_summaries

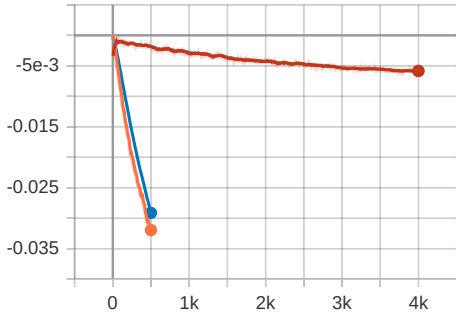
biases/summaries/max_1
tag: final_training_ops/biases/summaries/max_1



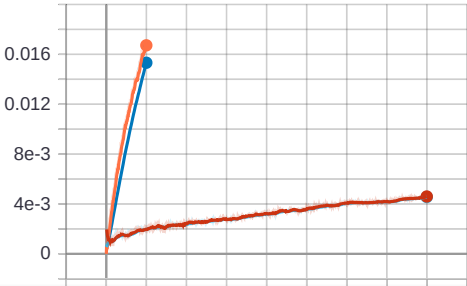
biases/summaries/mean_1
tag: final_training_ops/biases/summaries/mean_1



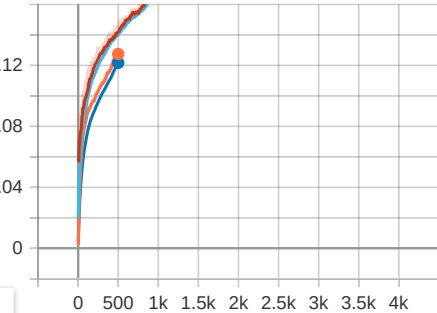
biases/summaries/min_1
tag: final_training_ops/biases/summaries/min_1



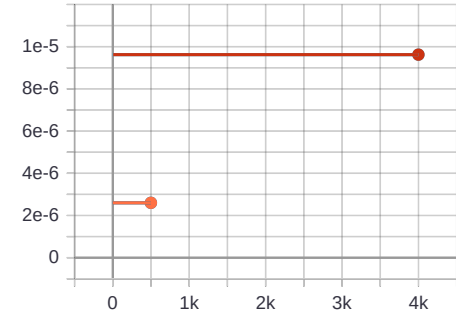
biases/summaries/stddev_1
tag: final_training_ops/biases/summaries/stddev_1



weights/summaries/max_1
tag: final_training_ops/weights/summaries/max_1



weights/summaries/mean_1
tag: final_training_ops/weights/summaries/mean_1



Name	Smoothed	Value	Step	Time	Relative
train	0.1275	0.128	499	Tue Jun 9, 12:11:36	2m 13s
validation	0.1217	0.1281	499	Tue Jun 9, 12:11:36	2m 7s

