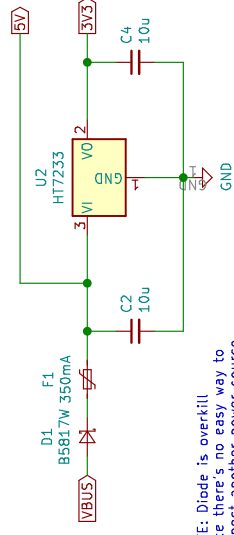
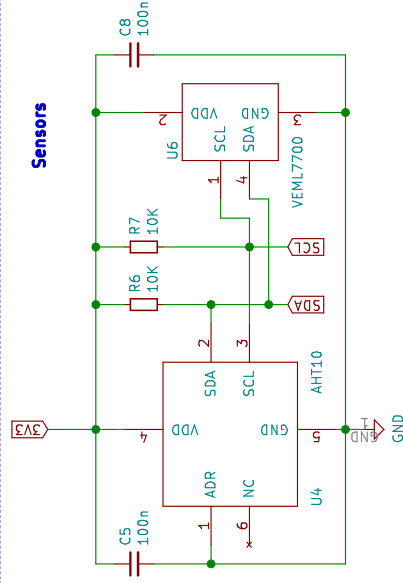


Power

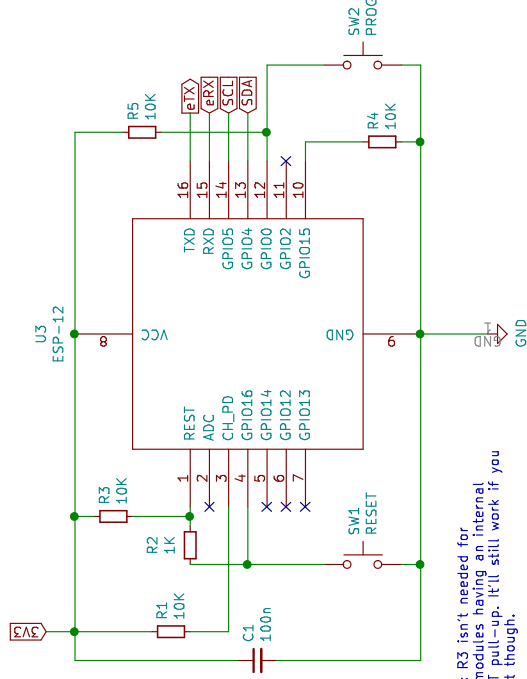


NOTE: Diode is overkill since there's no easy way to connect another power source.

Sensors

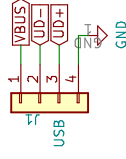


ESP-8266



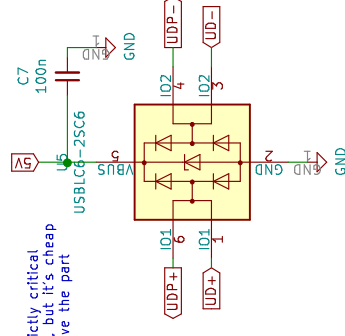
NOTE: R3 isn't needed for ESP modules having an internal RESET pull-up. It'll still work if you add it though.

USB Connector



ESD TVS Diode

NOTE: This isn't strictly critical for this application, but it's cheap insurance if you have the part handy.



USB Controller

NOTE: On paper, using 5V on VCC means we drive TXD at 4.5V (well, 4.2V with the drop from D1), which puts us above the 3.6V specced working range. In practice, the ESP-8266 is 5V tolerant on GPIO's.

ALSO NOTE: Apparently WCH chips have on-board USB termination resistors.

