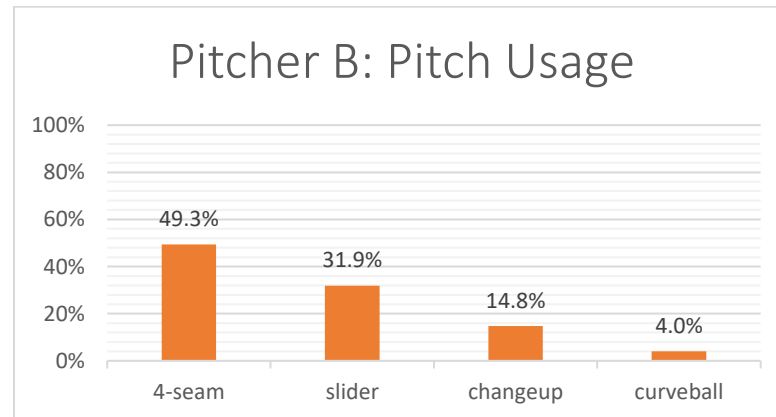


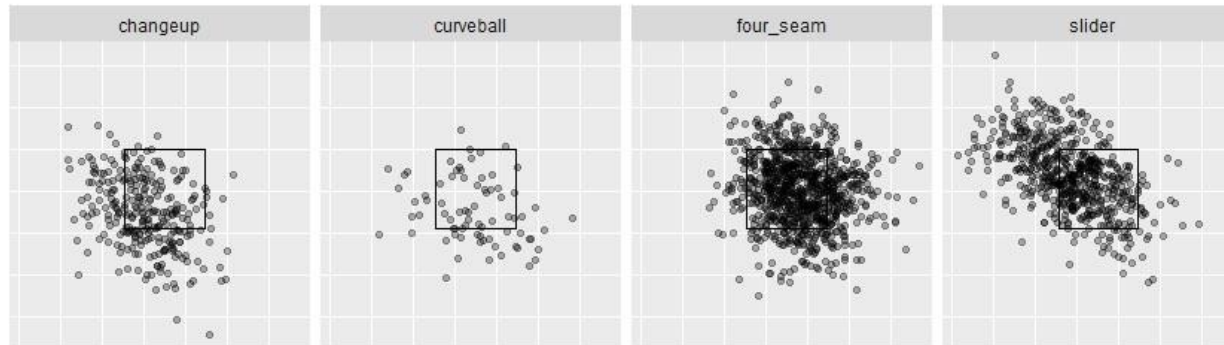
Pitcher B: Pitch Analysis

Pitch	#	Max Velo (MPH)	Avg. Velo (MPH)	Spin Rate	Bauer Units	Vert. Break (in.)	Hor. Break (in.)	Median Spin Axis
4-seam	935	96.6	93.5	2293.8	24.5	-17.0	-11.5	10:31
slider	604	83.1	79.9	2685.1	33.6	-44.9	9.0	4:40
changeup	280	88.5	85.3	2125.0	24.9	-31.3	-16.1	9:55
curveball	76	76.4	71.9	2364.2	32.9	-55.6	7.9	4:47

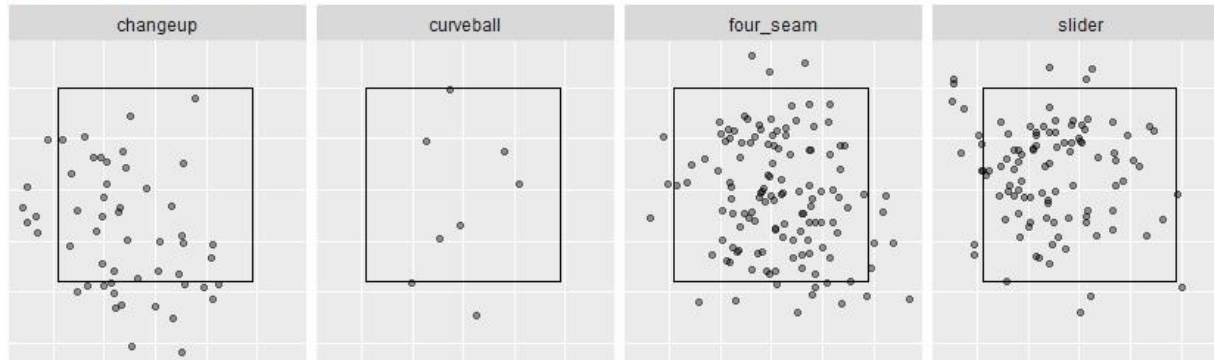
Pitch	#	1P-Strike%	Strike%	Swing%	Whiff%	BIP%	GB%	LD%	FB%	Hard-Hit%
4-seam	935	14.5	63.1	47.2	24.5	13.7	41.4	21.9	36.7	32.0
slider	604	12.1	61.8	47.0	34.5	16.7	37.6	24.8	37.6	27.7
changeup	280	1.00	57.9	46.8	29.8	18.9	49.1	20.8	30.2	32.1
curveball	76	28.9	53.9	25.0	26.3	10.5	25.0	12.5	62.5	0.0
ALL	1895	14.1	59.2	41.5	28.8	15.0	38.3	20.0	41.8	23.0



Pitcher B: All Pitches



Pitcher B: Balls in Play



Pitcher B: Swing and Misses

