
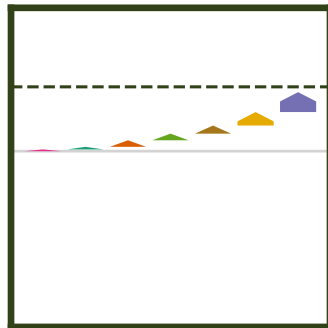


Attribution

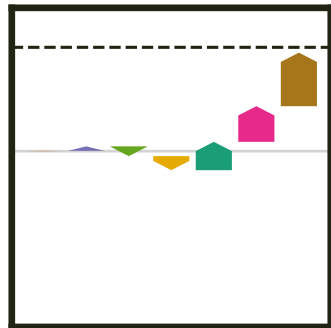
Nascent Endothelium



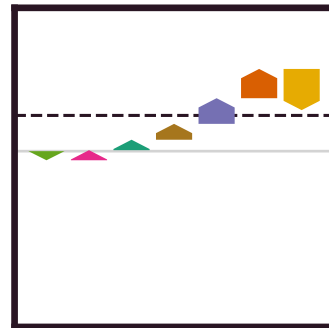
Lateral Plate Mesoderm



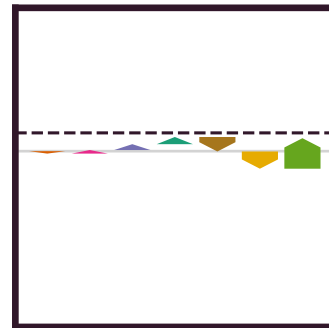
Cranial Mesenchyme




Splanchnic Mesoderm




Presomitic Mesoderm



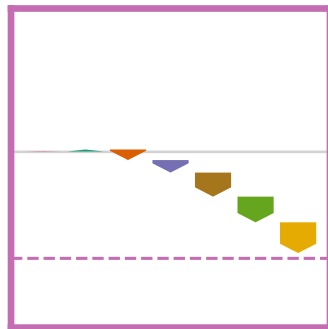
Posterior Epiblast




Migratory Neural Crest




Neuromesodermal Progenitor




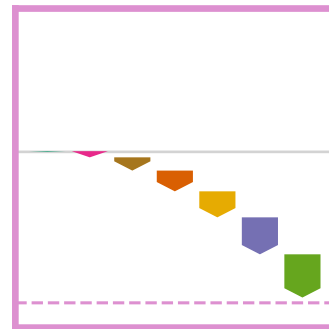
Limb Mesenchyme



Epiblast



Premigratory Neural Crest



Cell Type