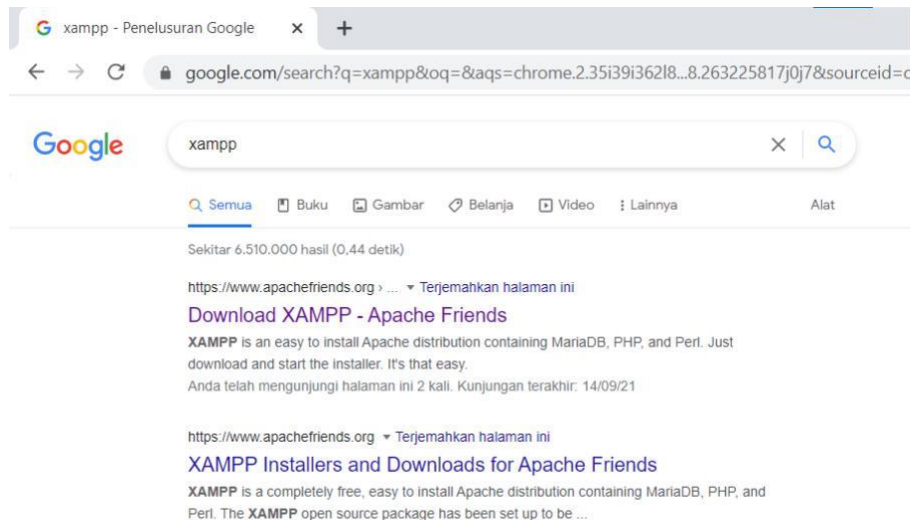


Progress Report Instalasi Web Server

Nama : Callista Sava Aurellia

NIM : A11.2020.13161

1. Klik link <https://www.apachefriends.org/download.html>



2. Download version 8.0.10

Download

XAMPP is an easy to install Apache distribution containing MariaDB, PHP, and Perl. Just download and start the installer. It's that easy.

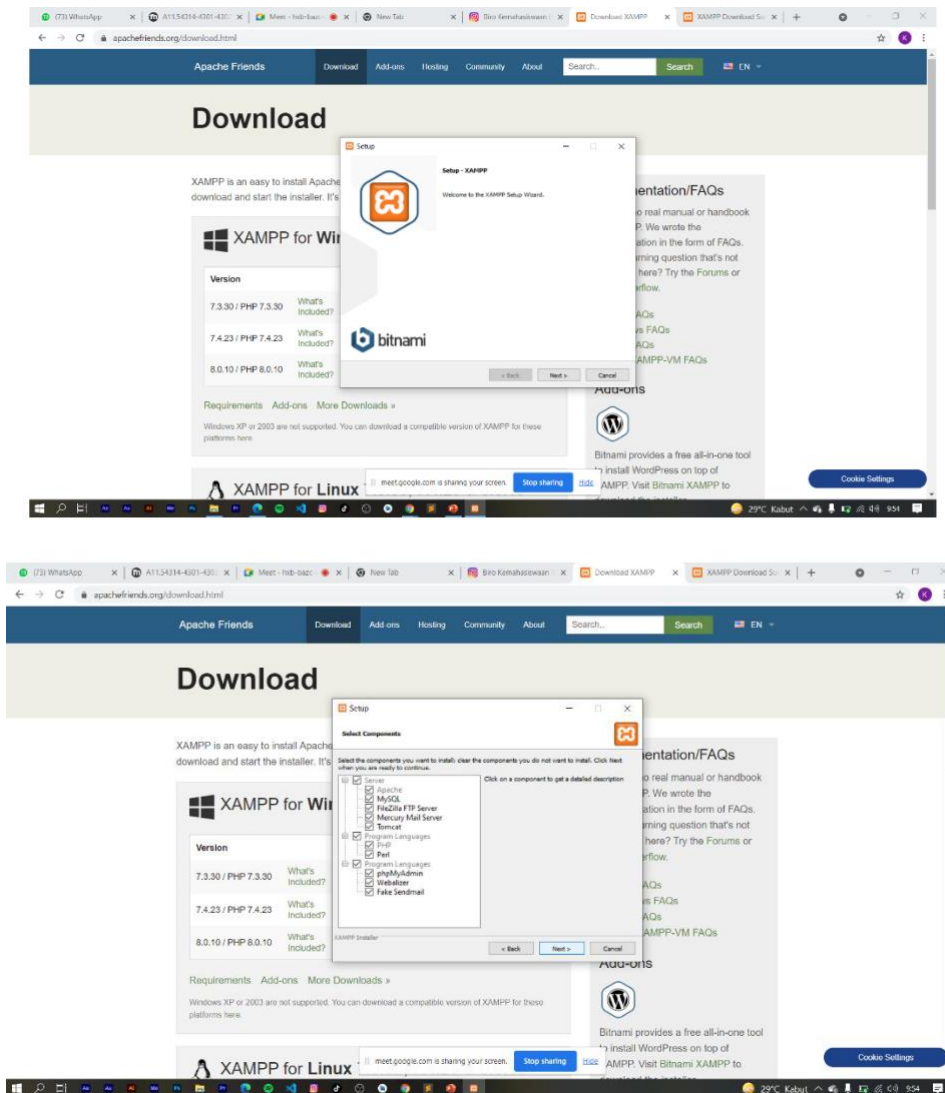
The screenshot shows the 'XAMPP for Windows 7.3.30, 7.4.23 & 8.0.10' download page. It features a table with columns for 'Version', 'Checksum', and 'Size'. The table lists three versions: 7.3.30 / PHP 7.3.30 (158 Mb), 7.4.23 / PHP 7.4.23 (160 Mb), and 8.0.10 / PHP 8.0.10 (161 Mb). Each row has a 'Download (64 bit)' button. An orange arrow points to the 'Download (64 bit)' button for version 8.0.10. Below the table, there are links for 'Requirements', 'Add-ons', and 'More Downloads »'. At the bottom, a note states: 'Windows XP or 2003 are not supported. You can download a compatible version of XAMPP for these platforms here.'

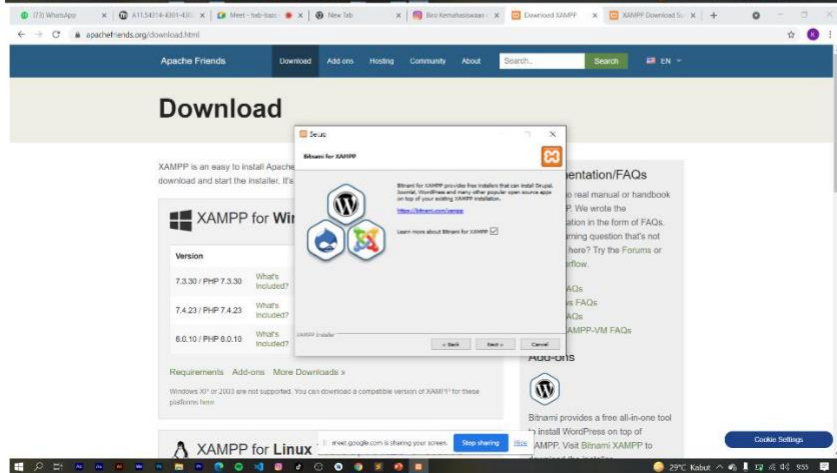
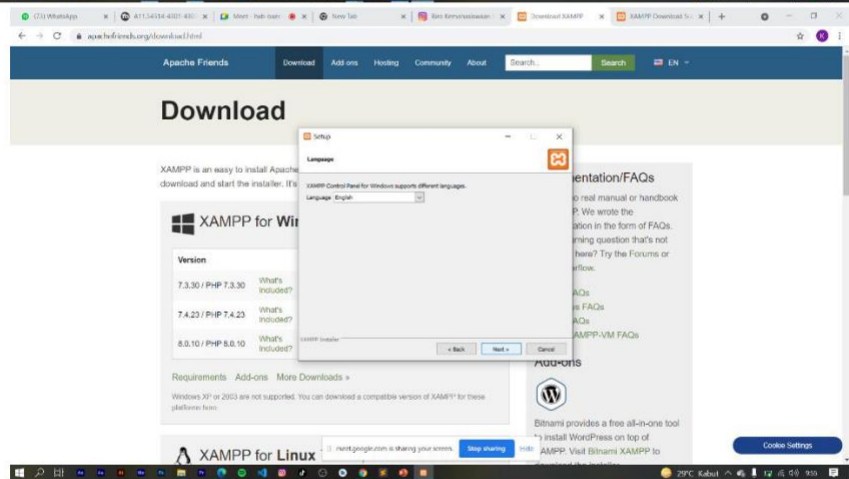
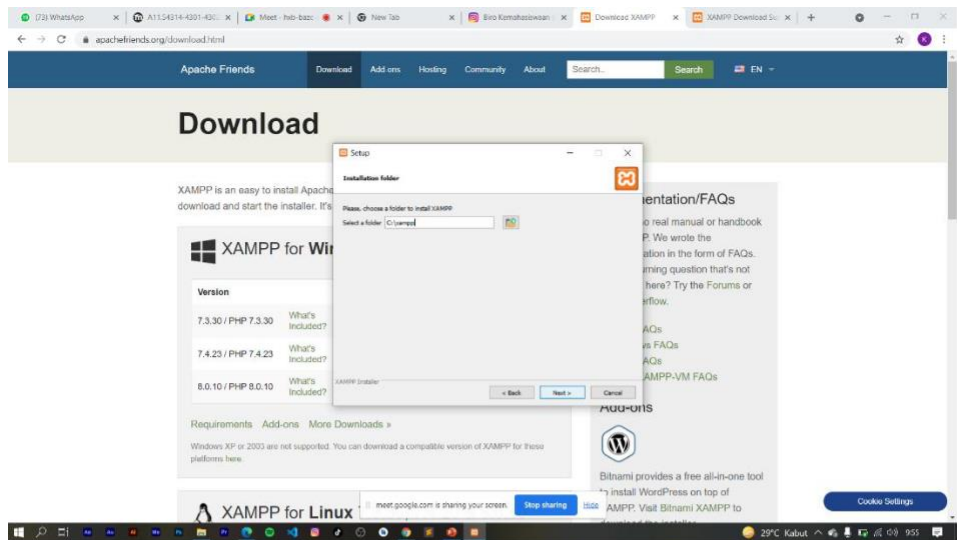
Version	Checksum	Size
7.3.30 / PHP 7.3.30	What's Included? md5 sha1	158 Mb
7.4.23 / PHP 7.4.23	What's Included? md5 sha1	160 Mb
8.0.10 / PHP 8.0.10	What's Included? md5 sha1	161 Mb

Requirements Add-ons More Downloads »


Windows XP or 2003 are not supported. You can download a compatible version of XAMPP for these platforms here.

2. Selanjutnya

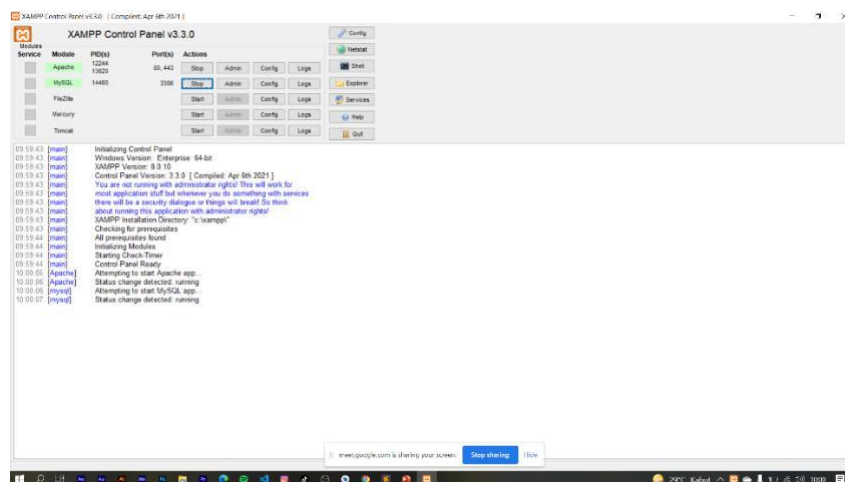




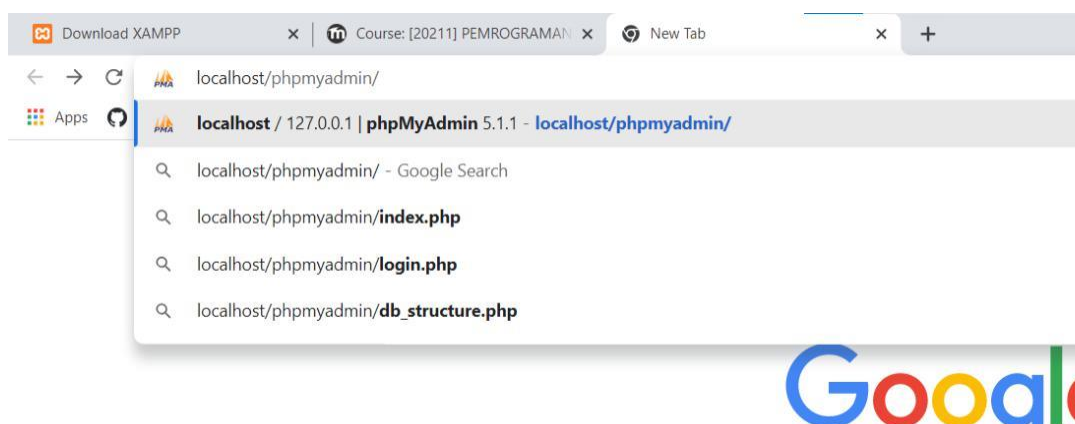
4. Klik Finish



5. Start Apache dan MySQL



6. Search <http://localhost/phpmyadmin/>



7. phpMyAdmin

