

Template for IPE Presentations

Camille Lanuel

Université de Lorraine, CNRS, Inria, LORIA, Nancy, France

How to use

1. Copy TEMPLATE.pdf and edit the copy in IPE;
2. Go in Edit > Document properties;
3. Edit the `\name`, `\pretitle` and `\affil` to your name, presentation title and affiliation. Leave `\name` and `\pretitle` empty if you do not want them to appear at the bottom of each page;
4. Add the packages and the macros that you need;
5. You can ungroup the text on the first page if you need to change how it is displayed;
6. Edit the date at the bottom of the page;
7. Now you can create your own presentation!

Note: The first package in the preamble is the font. You can also change it to your liking.












I made this template using the following guide:

https://olejorik.github.io/post/ipe_presentation_template/

Feel free to modify this template to suit your needs or to create your own!

Colors

Colors from Tomorrow theme: <https://github.com/chriskempson/tomorrow-theme>

	red		aqua		lightgray1
	orange		blue		lightgray2
	yellow		purple		darkgray1
	green				darkgray2