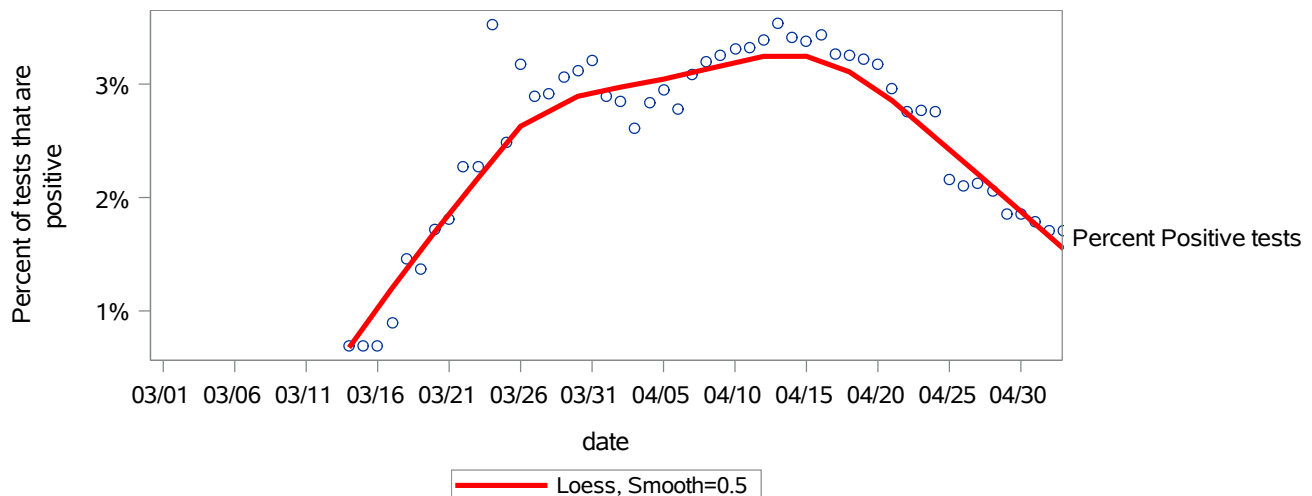


Positive cases as a percent of total tests for COVID

Summary United States

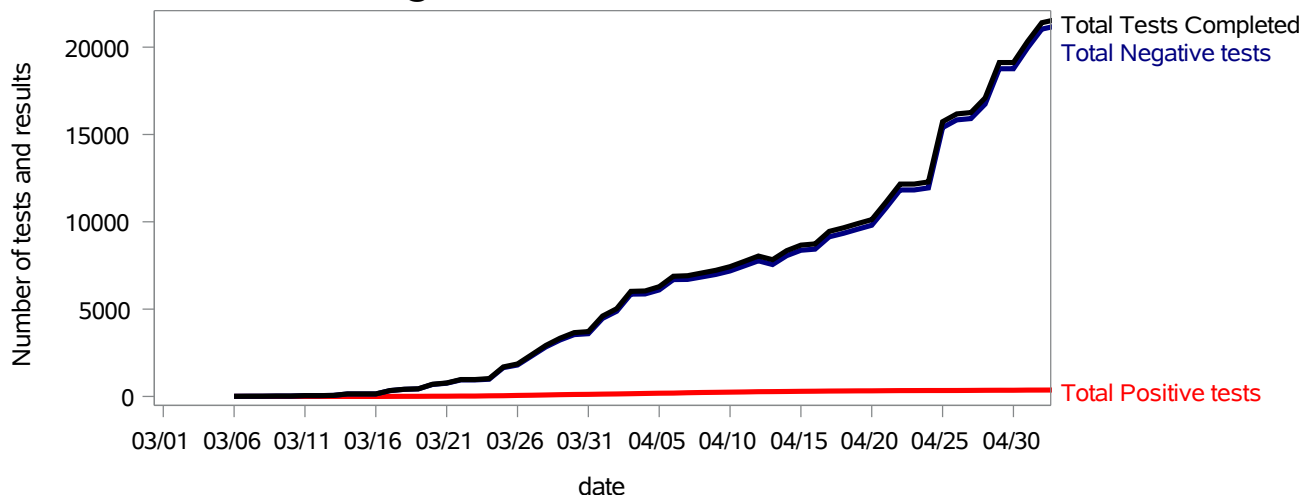
state_name	date	totalTestResults	positive	percent_positive	death	deathrate_cases
United States	04/27/2020	5,593,495	981,134	18%	50,327	5.1%
United States	04/28/2020	5,795,728	1,005,592	17%	52,525	5.2%
United States	04/29/2020	6,026,170	1,033,157	17%	55,225	5.3%
United States	04/30/2020	6,246,692	1,062,134	17%	57,316	5.4%
United States	05/01/2020	6,551,810	1,095,681	17%	59,059	5.4%
United States	05/02/2020	6,816,347	1,125,719	17%	60,710	5.4%
United States	05/03/2020	7,053,366	1,152,006	16%	61,868	5.4%

Positive cases as a percent of total tests for COVID in the state of AK



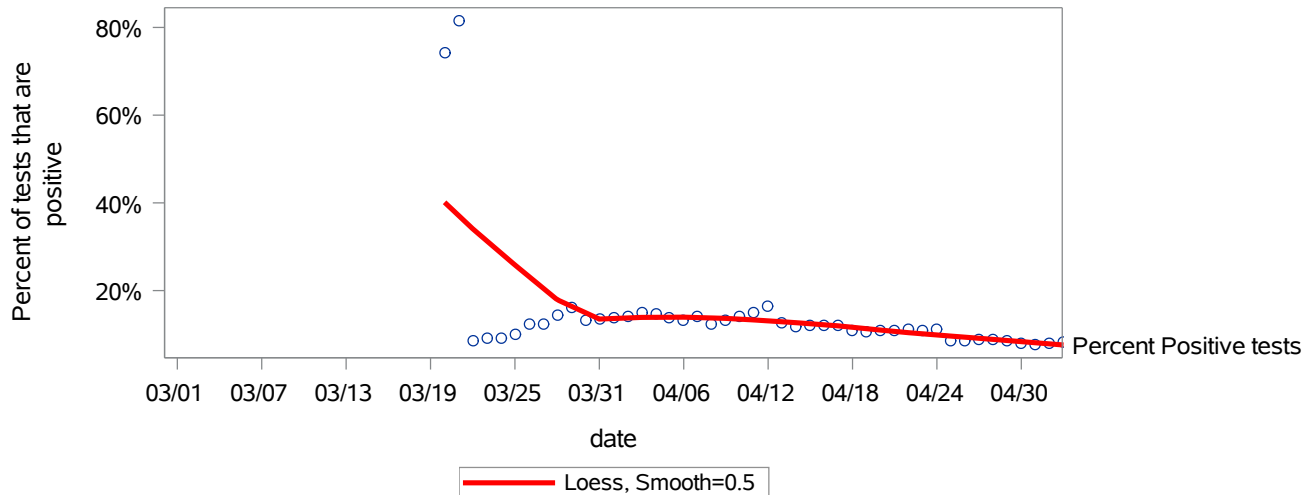
Source: The COVID Tracking Project. Data Accessed on '03may20'd at <https://covidtracking.com/data>
 Created by Steven C. Myers, The University of Akron, <https://econdatascience.com>

Positive cases as a percent of total tests for COVID Total testing for COVID in the state of AK



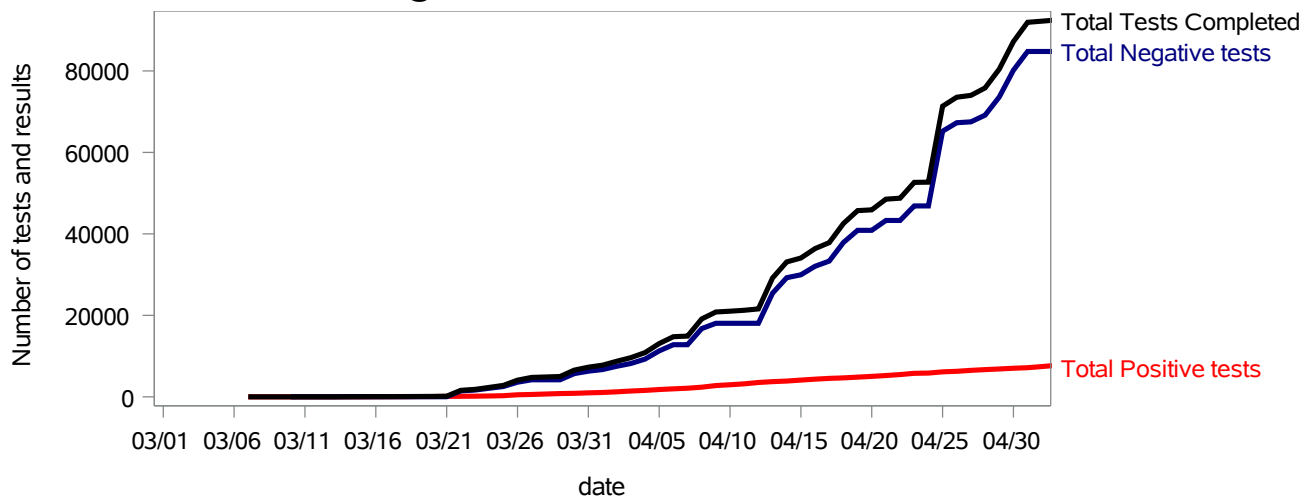
Source: The COVID Tracking Project. Data Accessed on '03may20'd at <https://covidtracking.com/data>
 Created by Steven C. Myers, The University of Akron, <https://econdatascience.com>

Positive cases as a percent of total tests for COVID in the state of AL



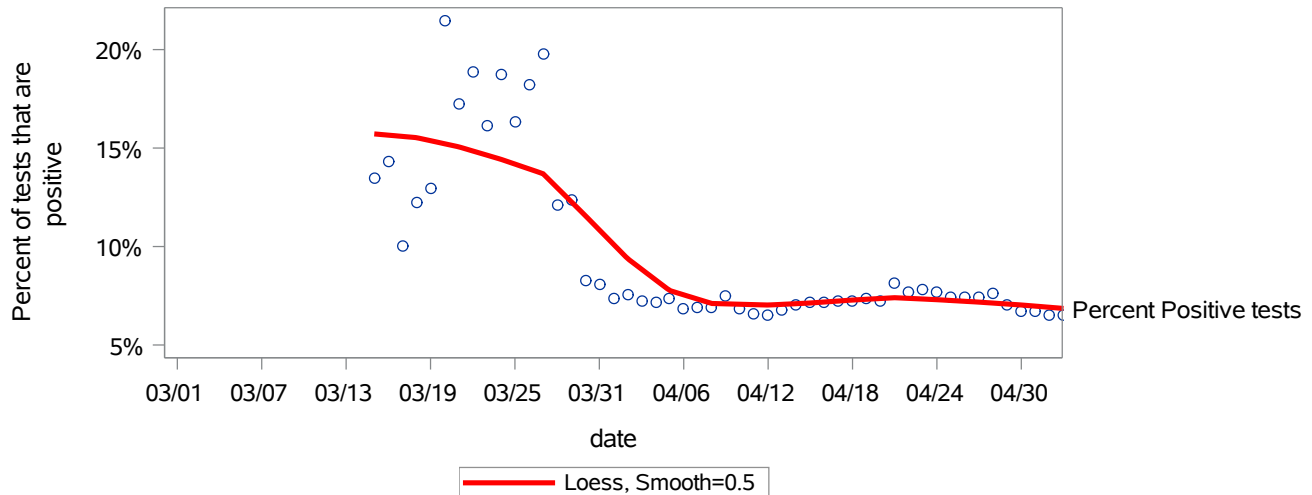
Source: The COVID Tracking Project. Data Accessed on '03may20'd at <https://covidtracking.com/data>
Created by Steven C. Myers, The University of Akron, <https://econdatascience.com>

Positive cases as a percent of total tests for COVID Total testing for COVID in the state of AL



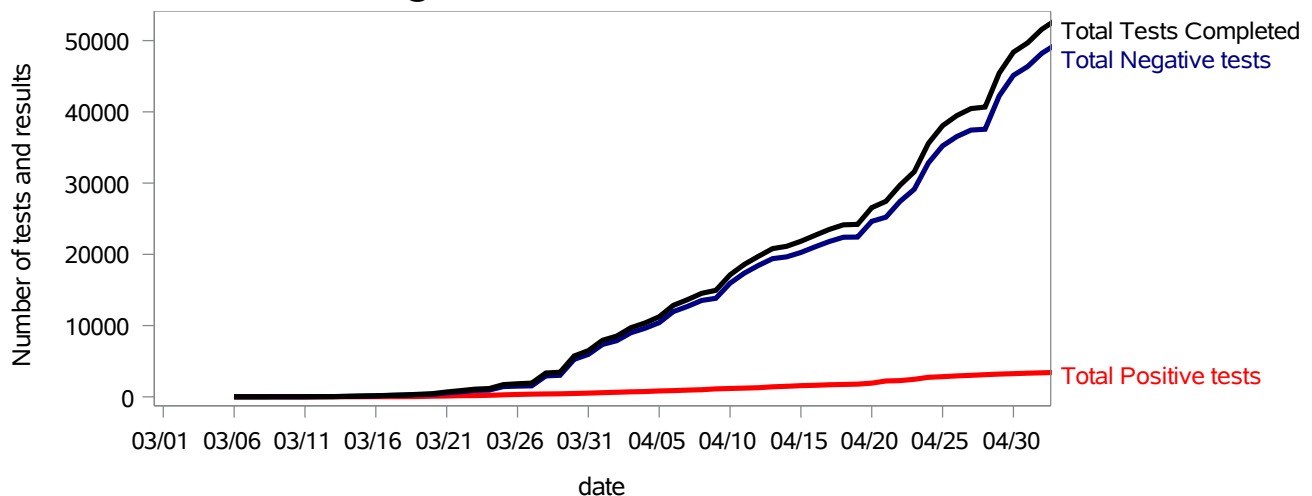
Source: The COVID Tracking Project. Data Accessed on '03may20'd at <https://covidtracking.com/data>
Created by Steven C. Myers, The University of Akron, <https://econdatascience.com>

Positive cases as a percent of total tests for COVID in the state of AR



Source: The COVID Tracking Project. Data Accessed on '03may20'd at <https://covidtracking.com/data>
Created by Steven C. Myers, The University of Akron, <https://econdatascience.com>

Positive cases as a percent of total tests for COVID Total testing for COVID in the state of AR



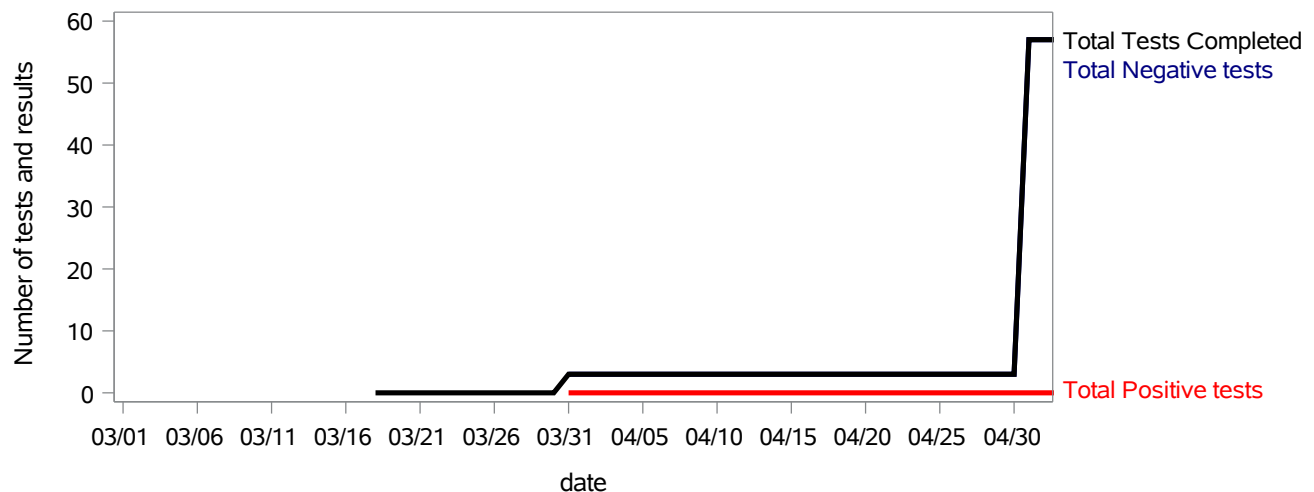
Source: The COVID Tracking Project. Data Accessed on '03may20'd at <https://covidtracking.com/data>
Created by Steven C. Myers, The University of Akron, <https://econdatascience.com>

Positive cases as a percent of total tests for COVID in the state of AS



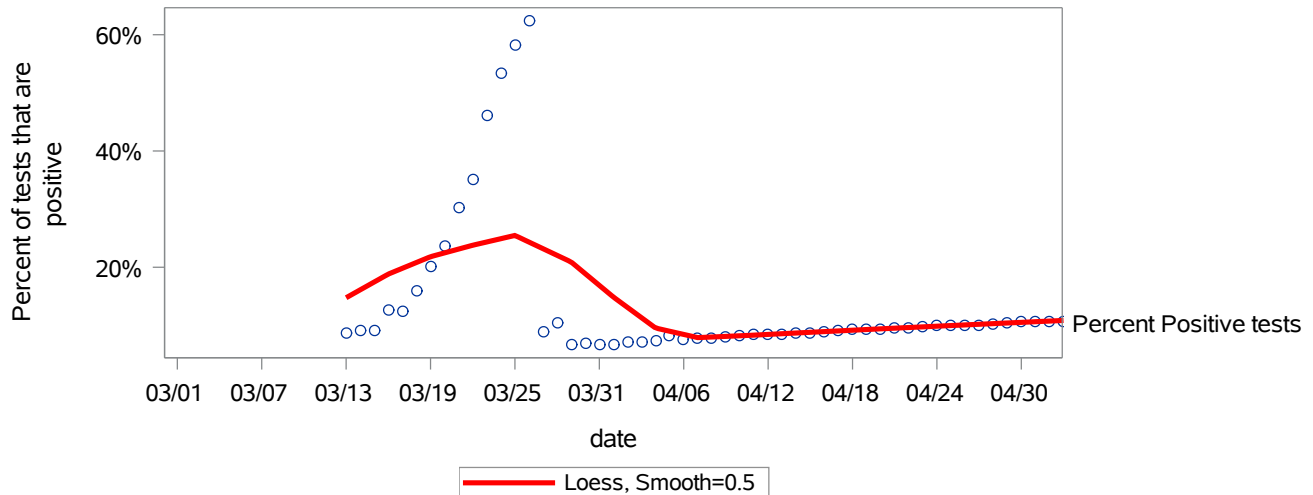
Source: The COVID Tracking Project. Data Accessed on '03may20'd at <https://covidtracking.com/data>
Created by Steven C. Myers, The University of Akron, <https://econdatascience.com>

Positive cases as a percent of total tests for COVID Total testing for COVID in the state of AS



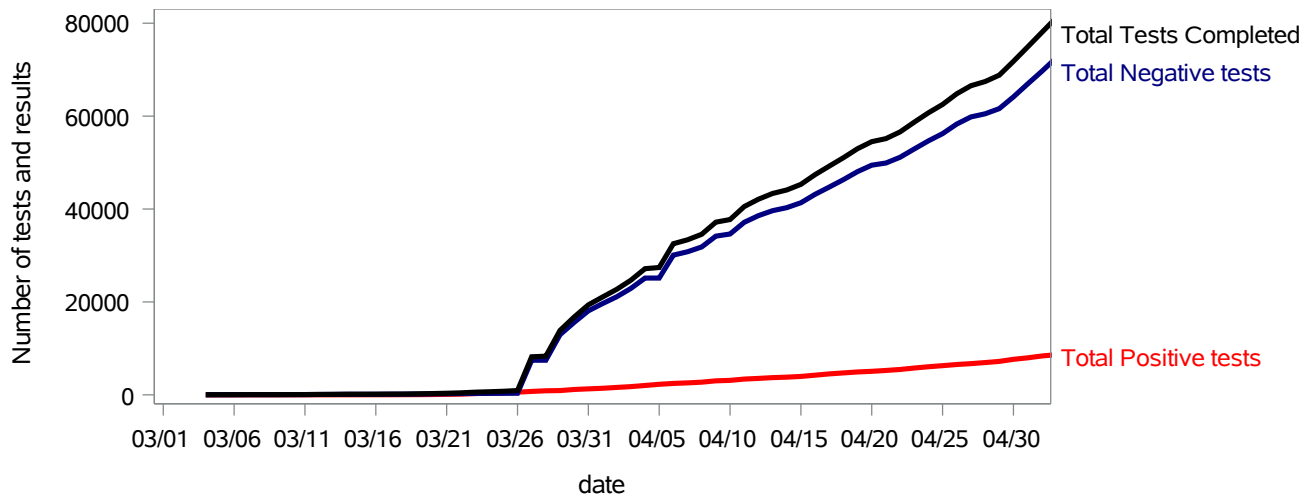
Source: The COVID Tracking Project. Data Accessed on '03may20'd at <https://covidtracking.com/data>
Created by Steven C. Myers, The University of Akron, <https://econdatascience.com>

Positive cases as a percent of total tests for COVID in the state of AZ



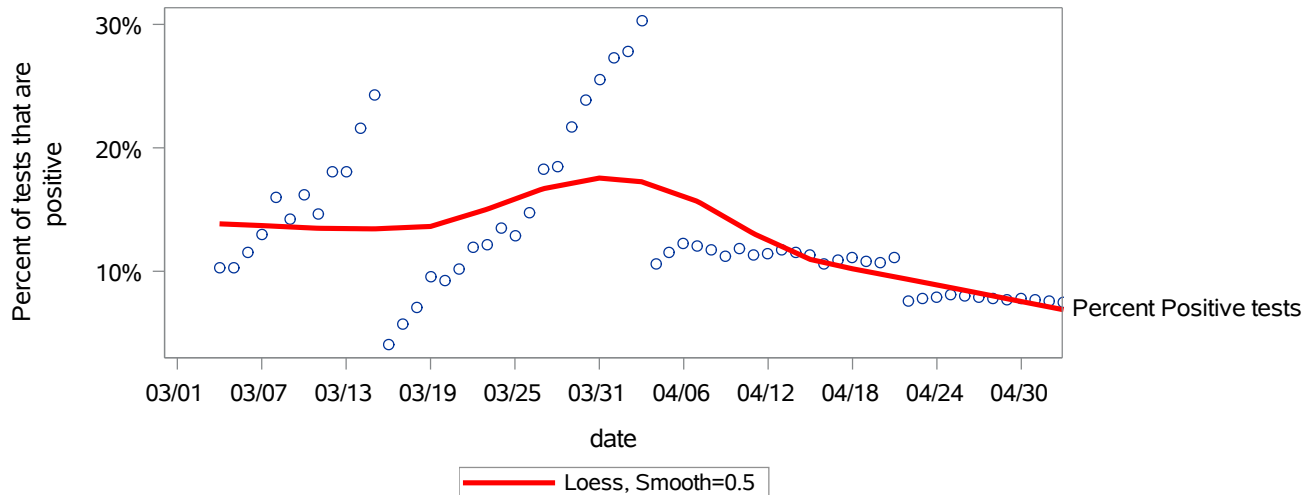
Source: The COVID Tracking Project. Data Accessed on '03may20'd at <https://covidtracking.com/data>
 Created by Steven C. Myers, The University of Akron, <https://econdatascience.com>

Positive cases as a percent of total tests for COVID Total testing for COVID in the state of AZ



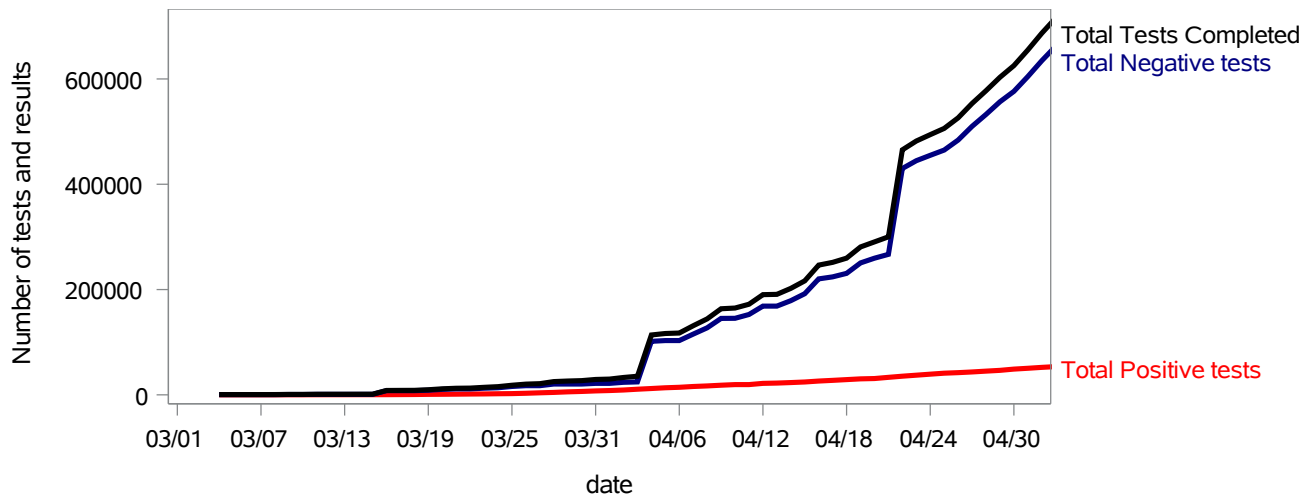
Source: The COVID Tracking Project. Data Accessed on '03may20'd at <https://covidtracking.com/data>
 Created by Steven C. Myers, The University of Akron, <https://econdatascience.com>

Positive cases as a percent of total tests for COVID in the state of CA



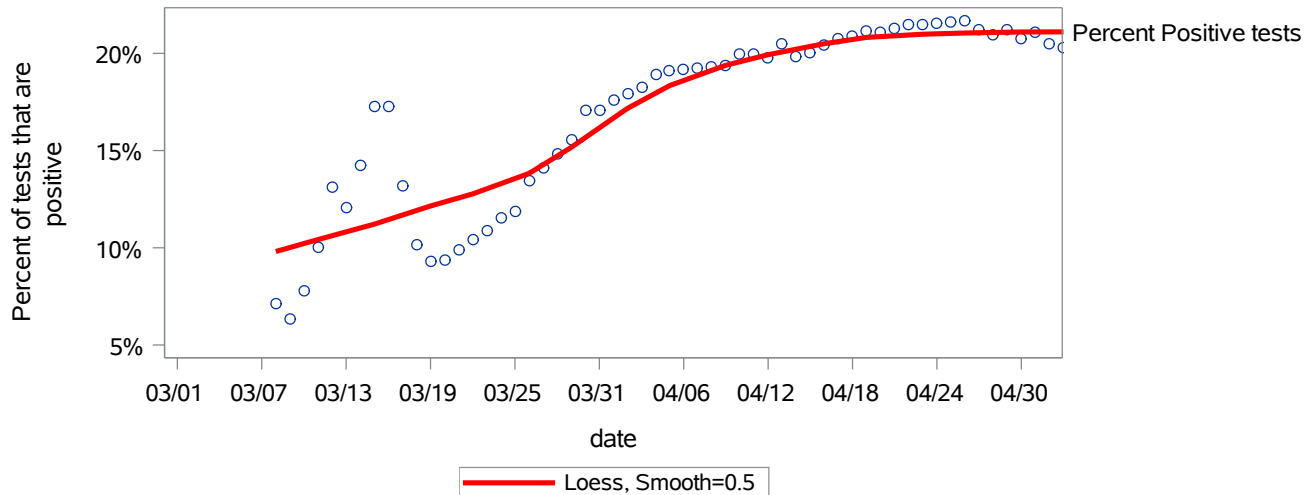
Source: The COVID Tracking Project. Data Accessed on '03may20'd at <https://covidtracking.com/data>
 Created by Steven C. Myers, The University of Akron, <https://econdatascience.com>

Positive cases as a percent of total tests for COVID Total testing for COVID in the state of CA



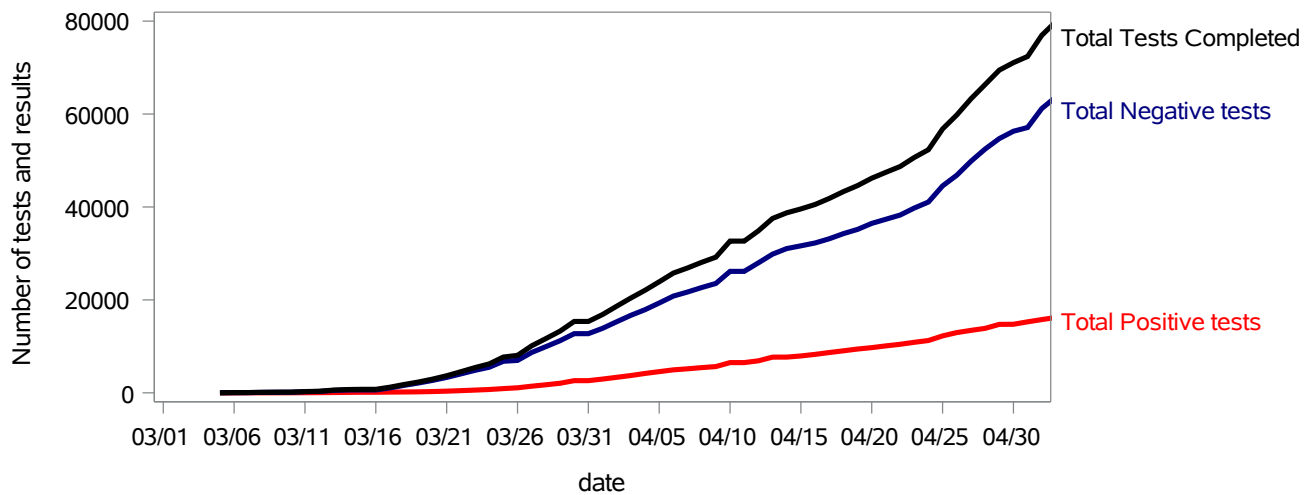
Source: The COVID Tracking Project. Data Accessed on '03may20'd at <https://covidtracking.com/data>
 Created by Steven C. Myers, The University of Akron, <https://econdatascience.com>

Positive cases as a percent of total tests for COVID in the state of CO



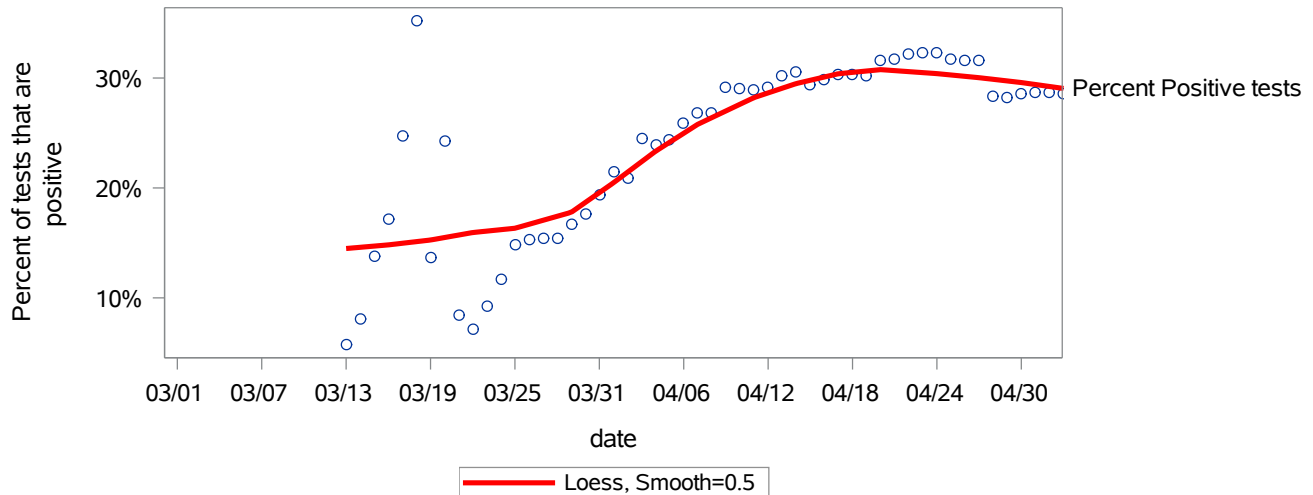
Source: The COVID Tracking Project. Data Accessed on '03may20'd at <https://covidtracking.com/data>
Created by Steven C. Myers, The University of Akron, <https://econdatascience.com>

Positive cases as a percent of total tests for COVID Total testing for COVID in the state of CO



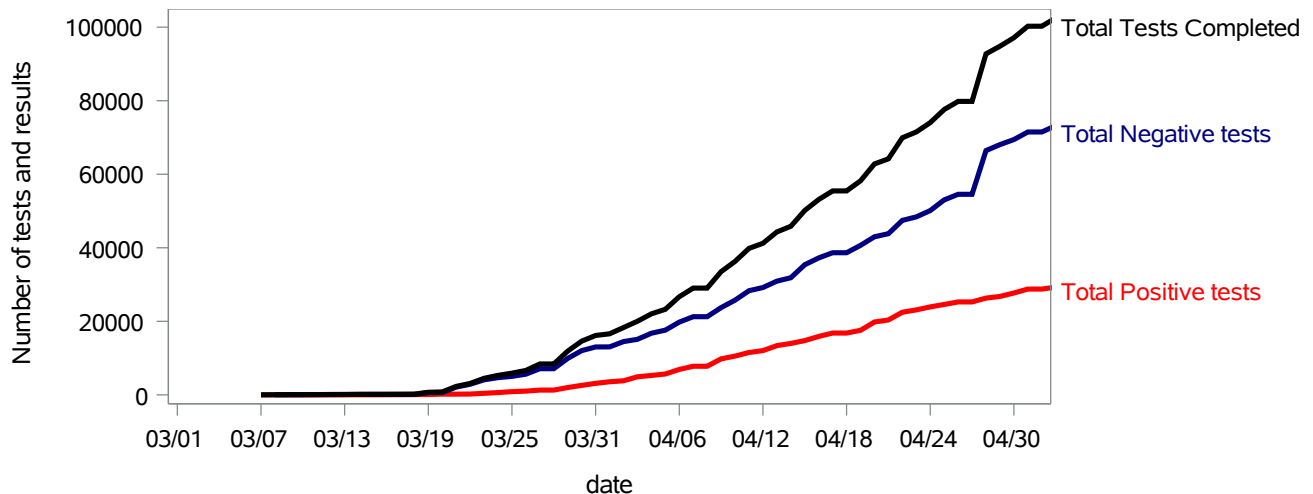
Source: The COVID Tracking Project. Data Accessed on '03may20'd at <https://covidtracking.com/data>
Created by Steven C. Myers, The University of Akron, <https://econdatascience.com>

Positive cases as a percent of total tests for COVID in the state of CT



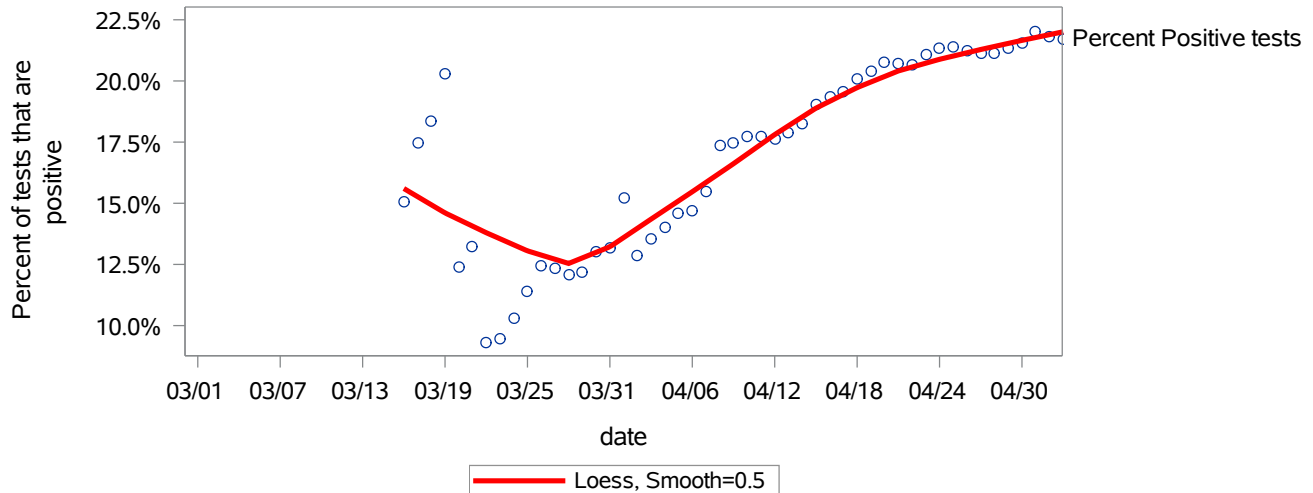
Source: The COVID Tracking Project. Data Accessed on '03may20'd at <https://covidtracking.com/data>
Created by Steven C. Myers, The University of Akron, <https://econdatascience.com>

Positive cases as a percent of total tests for COVID Total testing for COVID in the state of CT



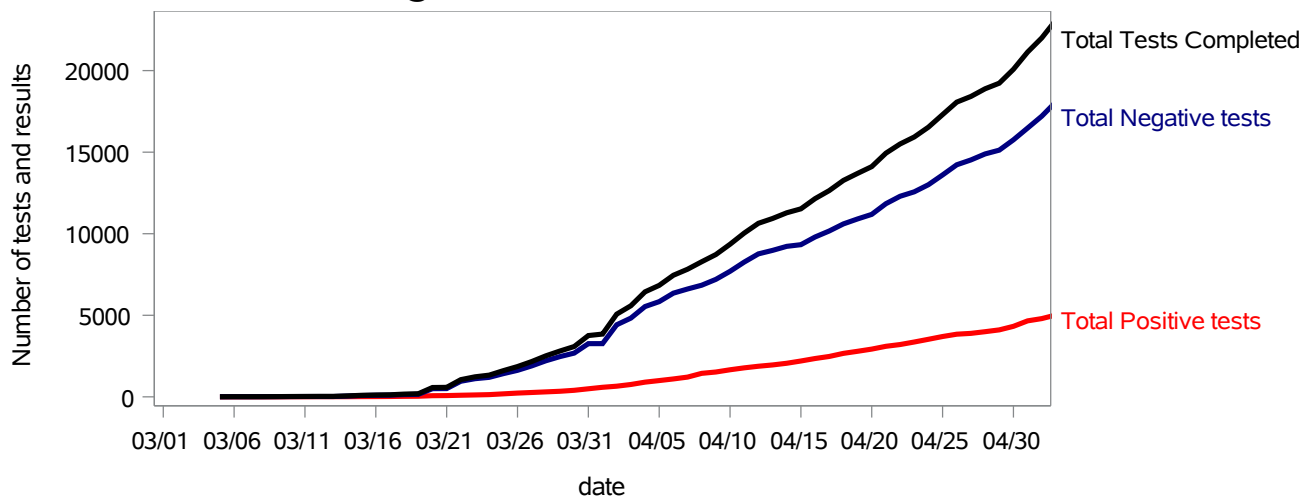
Source: The COVID Tracking Project. Data Accessed on '03may20'd at <https://covidtracking.com/data>
Created by Steven C. Myers, The University of Akron, <https://econdatascience.com>

Positive cases as a percent of total tests for COVID in the state of DC



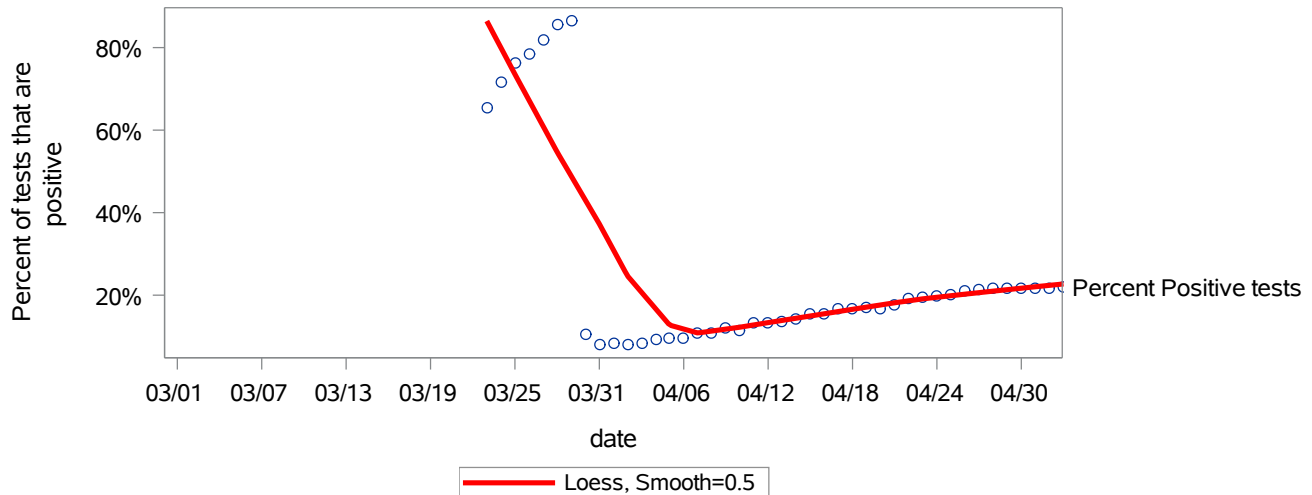
Source: The COVID Tracking Project. Data Accessed on '03may20'd at <https://covidtracking.com/data>
 Created by Steven C. Myers, The University of Akron, <https://econdatascience.com>

Positive cases as a percent of total tests for COVID Total testing for COVID in the state of DC



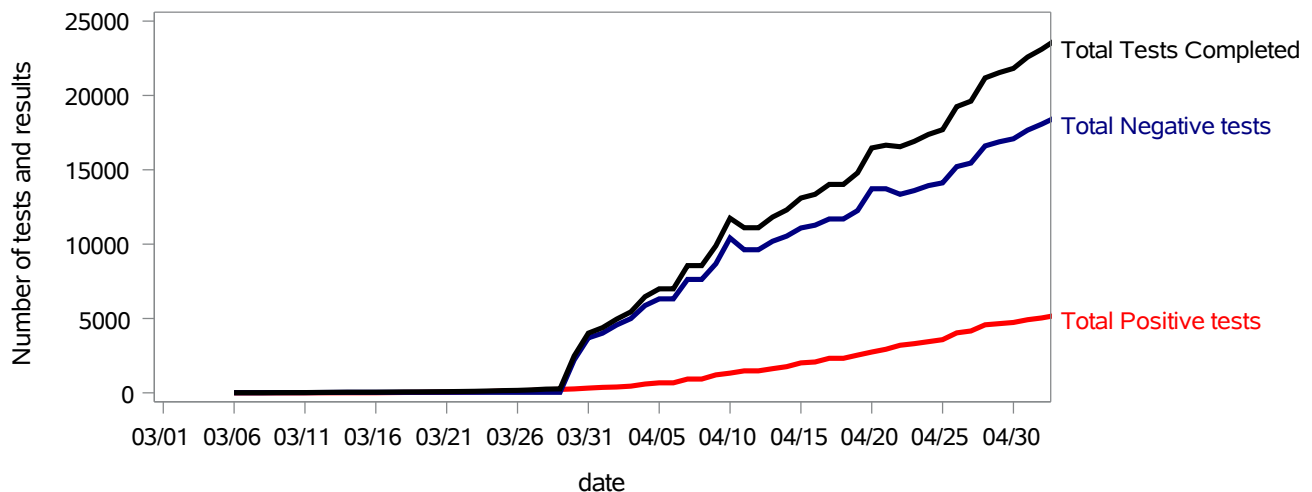
Source: The COVID Tracking Project. Data Accessed on '03may20'd at <https://covidtracking.com/data>
 Created by Steven C. Myers, The University of Akron, <https://econdatascience.com>

Positive cases as a percent of total tests for COVID in the state of DE



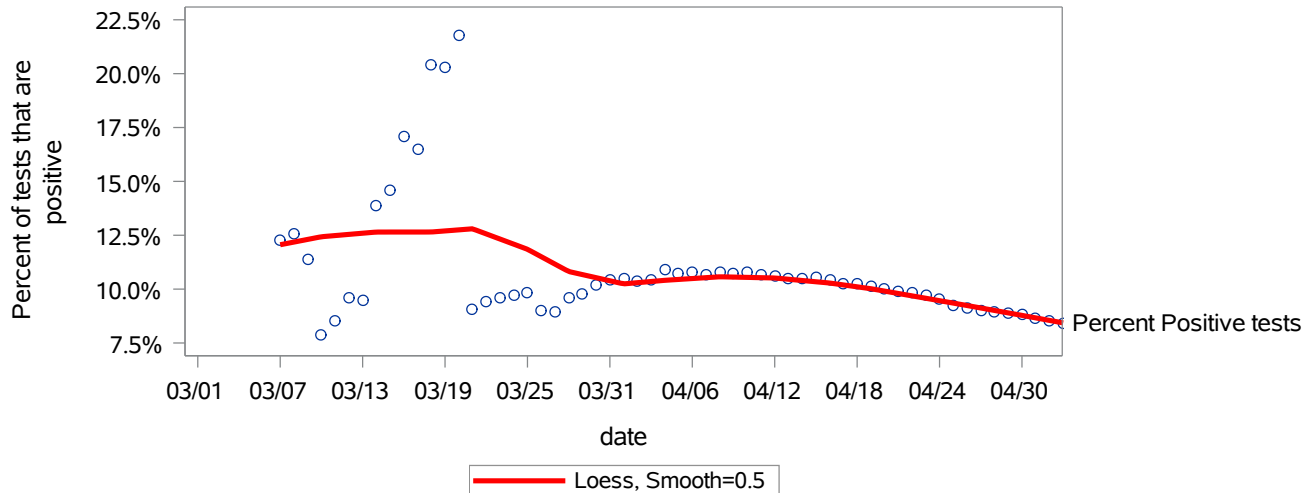
Source: The COVID Tracking Project. Data Accessed on '03may20'd at <https://covidtracking.com/data>
Created by Steven C. Myers, The University of Akron, <https://econdatascience.com>

Positive cases as a percent of total tests for COVID Total testing for COVID in the state of DE



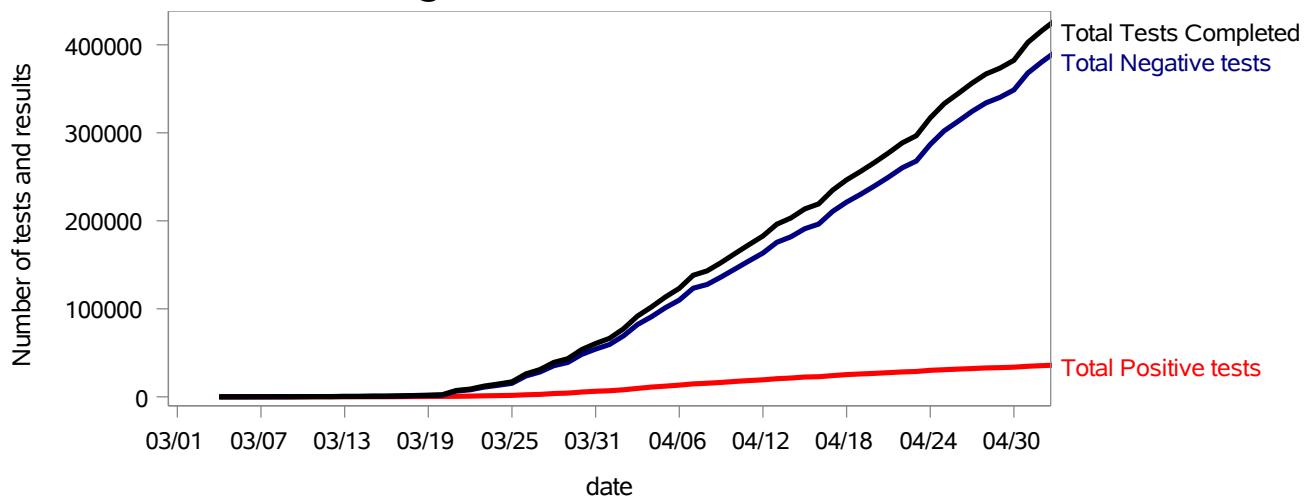
Source: The COVID Tracking Project. Data Accessed on '03may20'd at <https://covidtracking.com/data>
Created by Steven C. Myers, The University of Akron, <https://econdatascience.com>

Positive cases as a percent of total tests for COVID in the state of FL



Source: The COVID Tracking Project. Data Accessed on '03may20'd at <https://covidtracking.com/data>
 Created by Steven C. Myers, The University of Akron, <https://econdatascience.com>

Positive cases as a percent of total tests for COVID Total testing for COVID in the state of FL




Source: The COVID Tracking Project. Data Accessed on '03may20'd at <https://covidtracking.com/data>
 Created by Steven C. Myers, The University of Akron, <https://econdatascience.com>

Positive cases as a percent of total tests for COVID in the state of FM



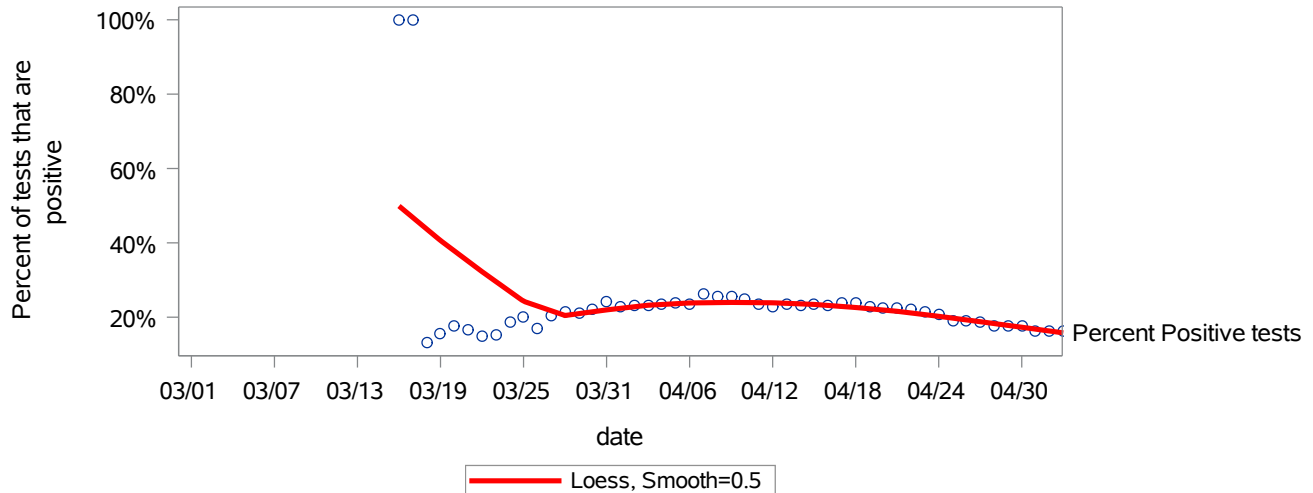
Source: The COVID Tracking Project. Data Accessed on '03may20'd at <https://covidtracking.com/data>
Created by Steven C. Myers, The University of Akron, <https://econdatascience.com>

Positive cases as a percent of total tests for COVID Total testing for COVID in the state of FM



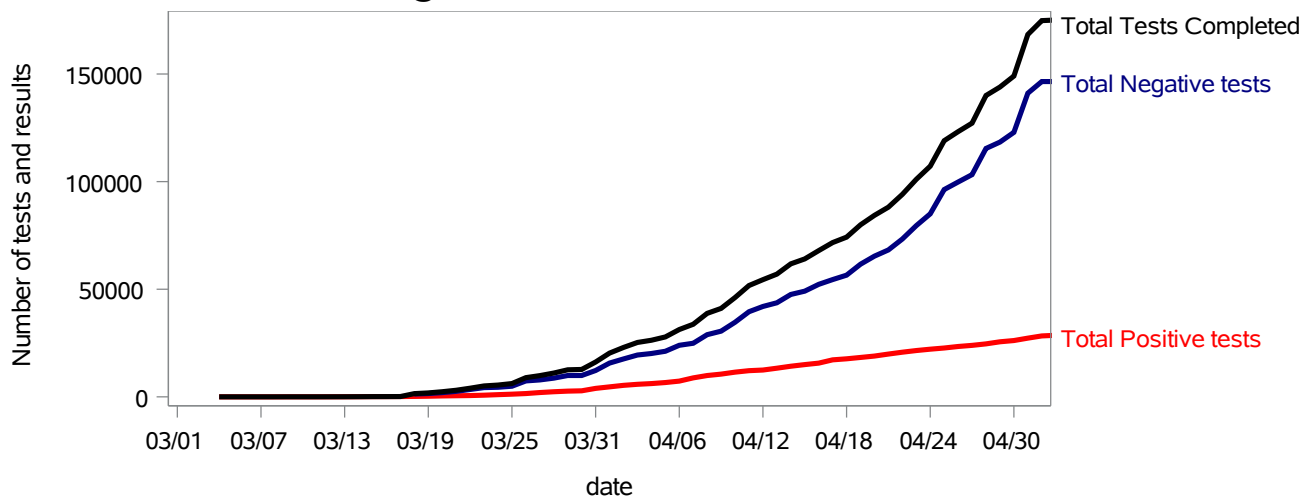
Source: The COVID Tracking Project. Data Accessed on '03may20'd at <https://covidtracking.com/data>
Created by Steven C. Myers, The University of Akron, <https://econdatascience.com>

Positive cases as a percent of total tests for COVID in the state of GA



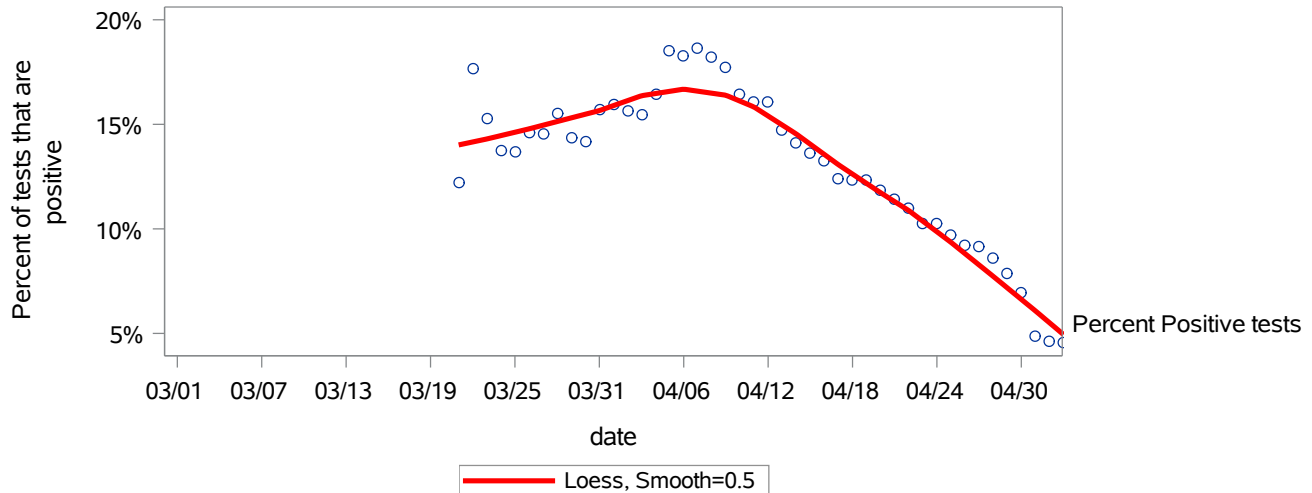
Source: The COVID Tracking Project. Data Accessed on '03may20'd at <https://covidtracking.com/data>
Created by Steven C. Myers, The University of Akron, <https://econdatascience.com>

Positive cases as a percent of total tests for COVID Total testing for COVID in the state of GA



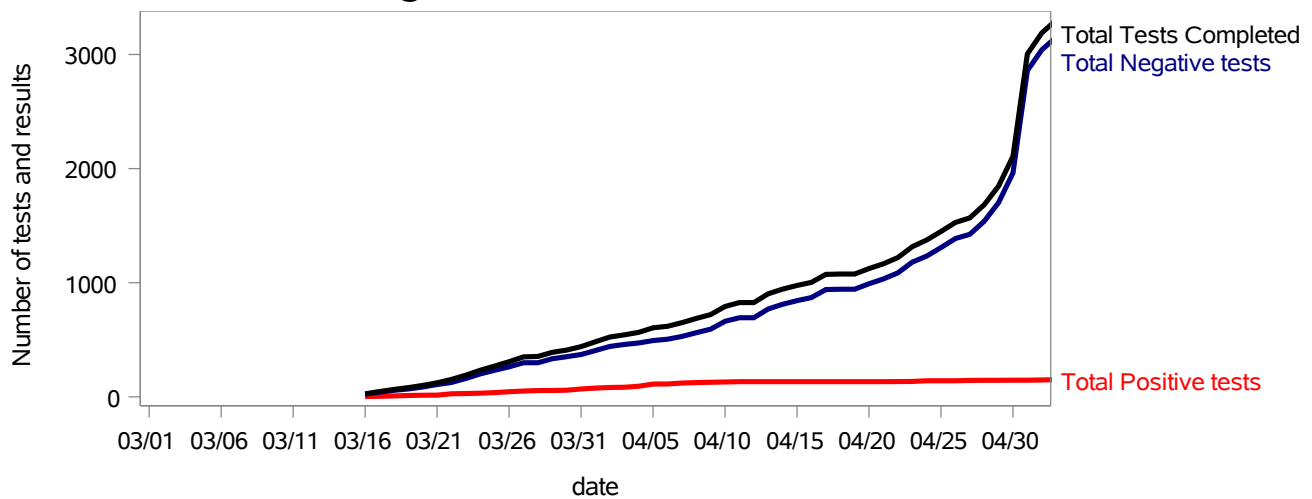
Source: The COVID Tracking Project. Data Accessed on '03may20'd at <https://covidtracking.com/data>
Created by Steven C. Myers, The University of Akron, <https://econdatascience.com>

Positive cases as a percent of total tests for COVID in the state of GU



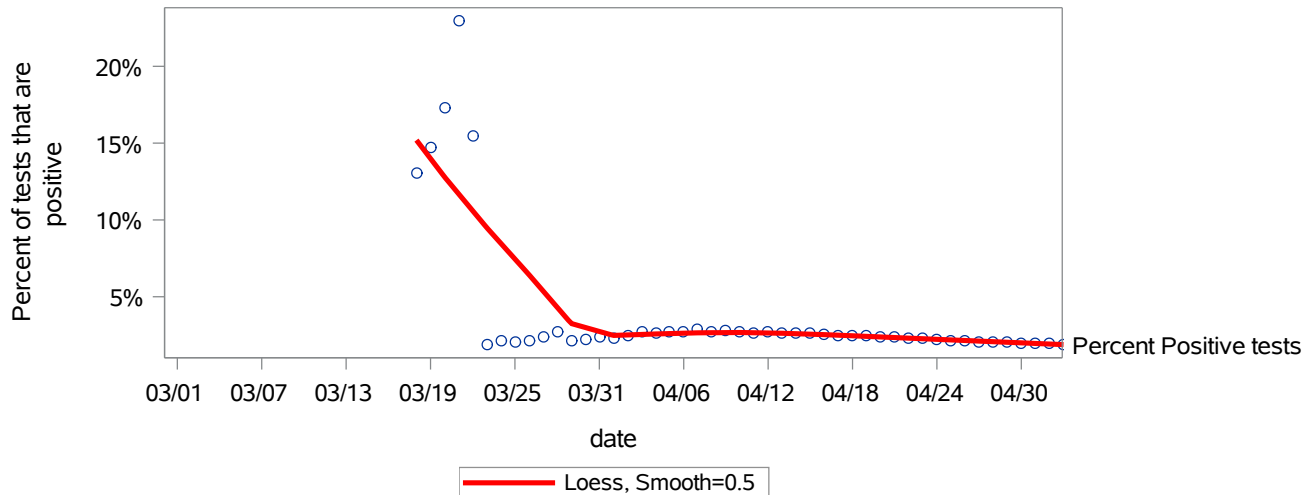
Source: The COVID Tracking Project. Data Accessed on '03may20'd at <https://covidtracking.com/data>
 Created by Steven C. Myers, The University of Akron, <https://econdatascience.com>

Positive cases as a percent of total tests for COVID Total testing for COVID in the state of GU

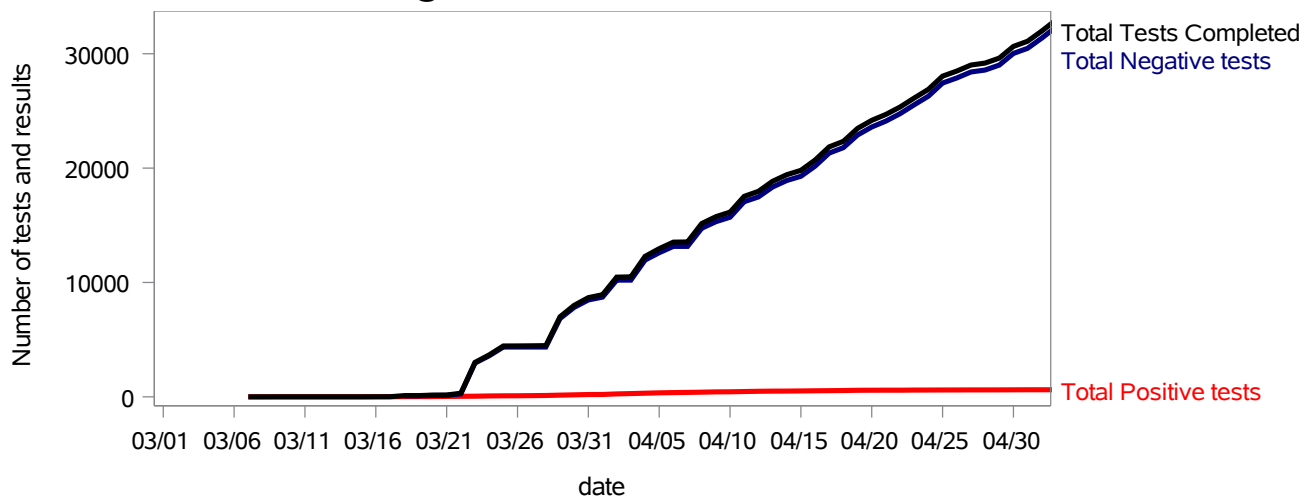


Source: The COVID Tracking Project. Data Accessed on '03may20'd at <https://covidtracking.com/data>
 Created by Steven C. Myers, The University of Akron, <https://econdatascience.com>

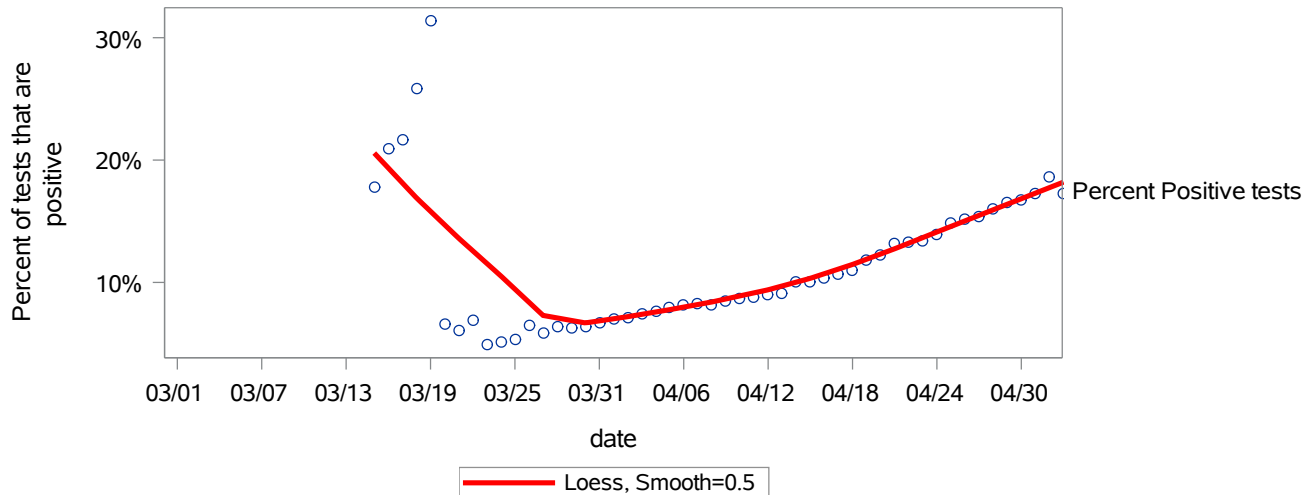
Positive cases as a percent of total tests for COVID in the state of HI



Positive cases as a percent of total tests for COVID Total testing for COVID in the state of HI

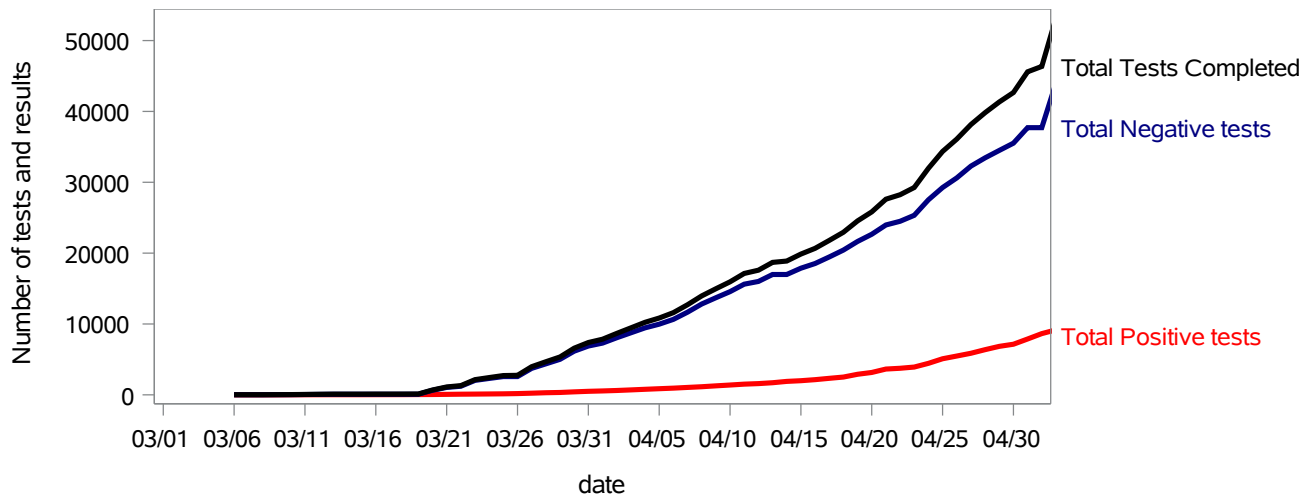


Positive cases as a percent of total tests for COVID in the state of IA



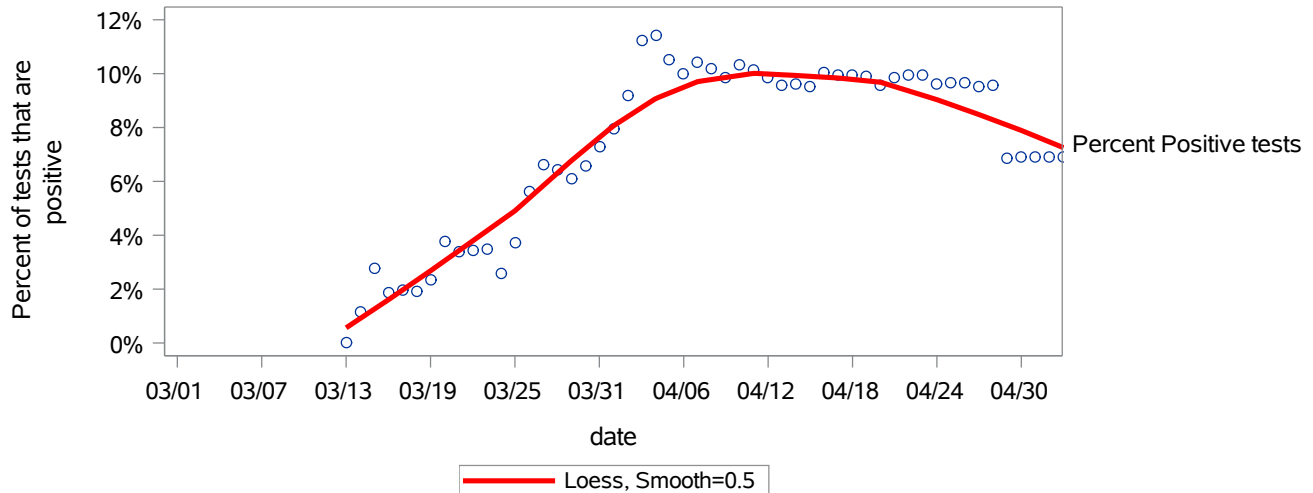
Source: The COVID Tracking Project. Data Accessed on '03may20'd at <https://covidtracking.com/data>
Created by Steven C. Myers, The University of Akron, <https://econdatascience.com>

Positive cases as a percent of total tests for COVID Total testing for COVID in the state of IA



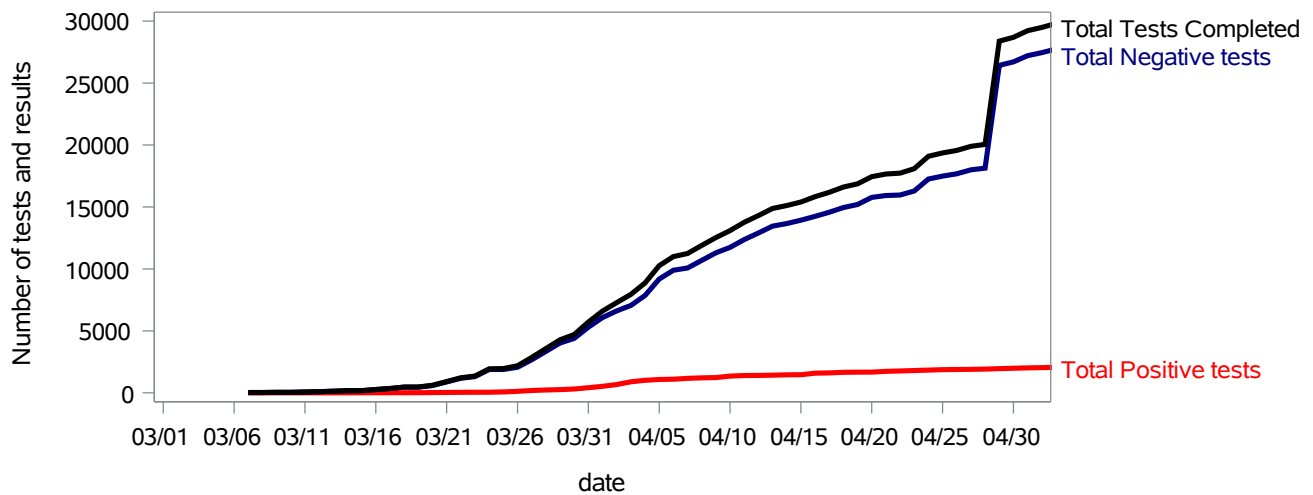
Source: The COVID Tracking Project. Data Accessed on '03may20'd at <https://covidtracking.com/data>
Created by Steven C. Myers, The University of Akron, <https://econdatascience.com>

Positive cases as a percent of total tests for COVID in the state of ID



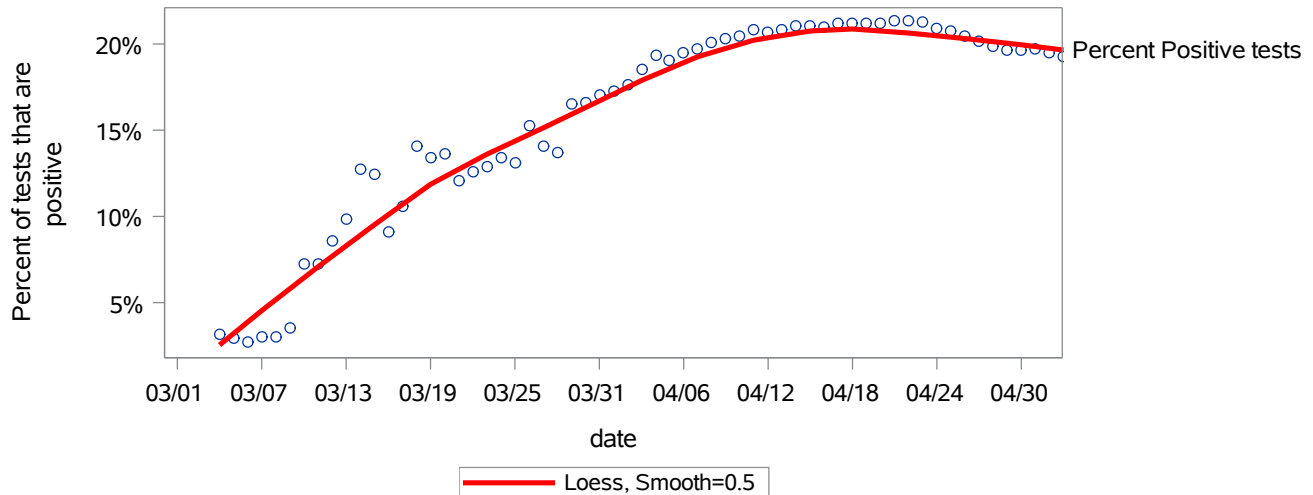
Source: The COVID Tracking Project. Data Accessed on '03may20'd at <https://covidtracking.com/data>
Created by Steven C. Myers, The University of Akron, <https://econdatascience.com>

Positive cases as a percent of total tests for COVID Total testing for COVID in the state of ID



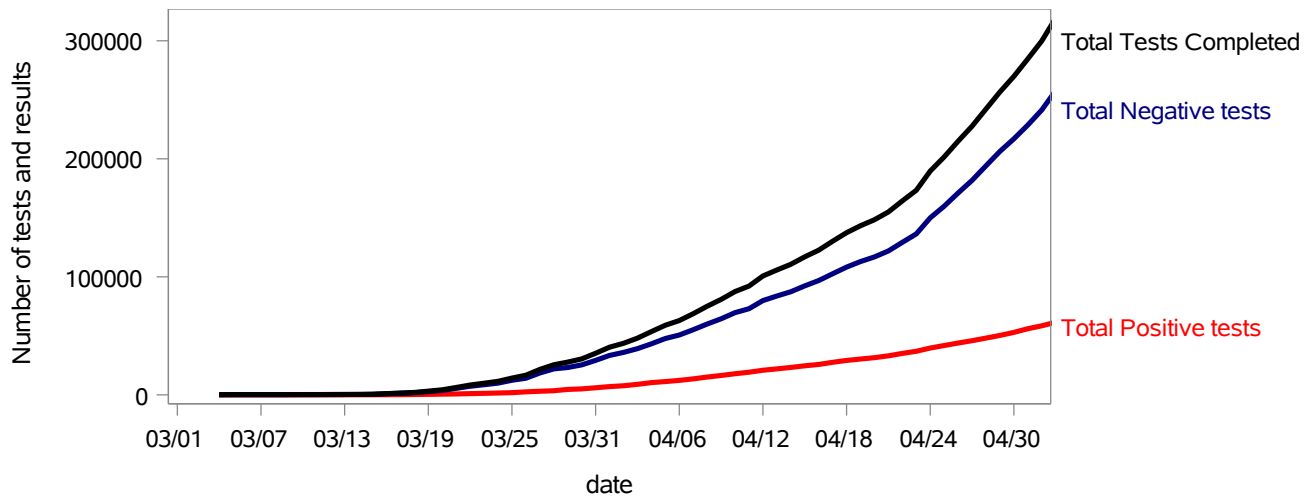
Source: The COVID Tracking Project. Data Accessed on '03may20'd at <https://covidtracking.com/data>
Created by Steven C. Myers, The University of Akron, <https://econdatascience.com>

Positive cases as a percent of total tests for COVID in the state of IL



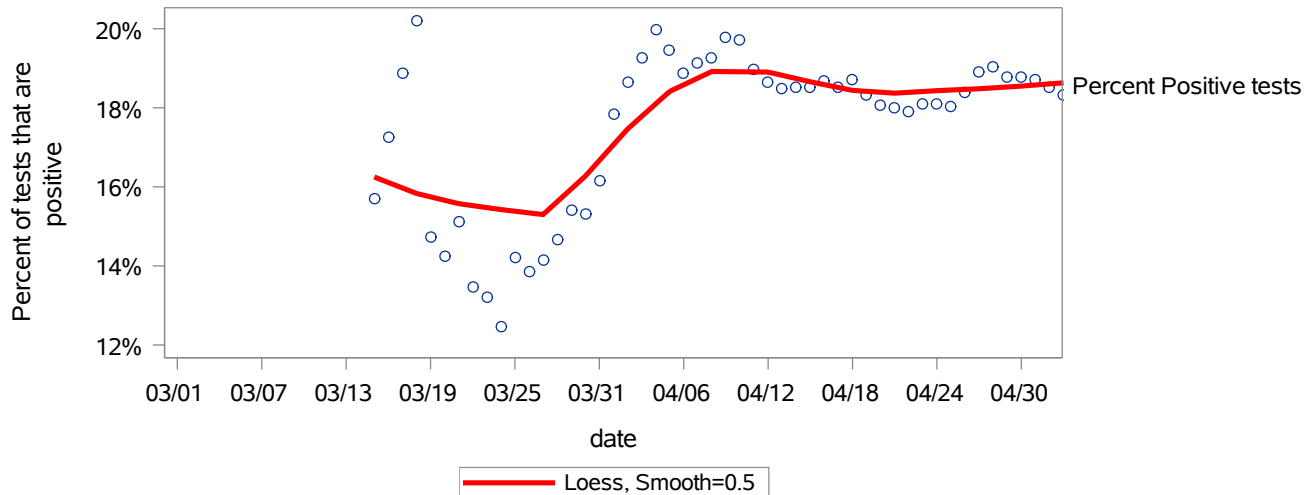
Source: The COVID Tracking Project. Data Accessed on '03may20'd at <https://covidtracking.com/data>
 Created by Steven C. Myers, The University of Akron, <https://econdatascience.com>

Positive cases as a percent of total tests for COVID Total testing for COVID in the state of IL



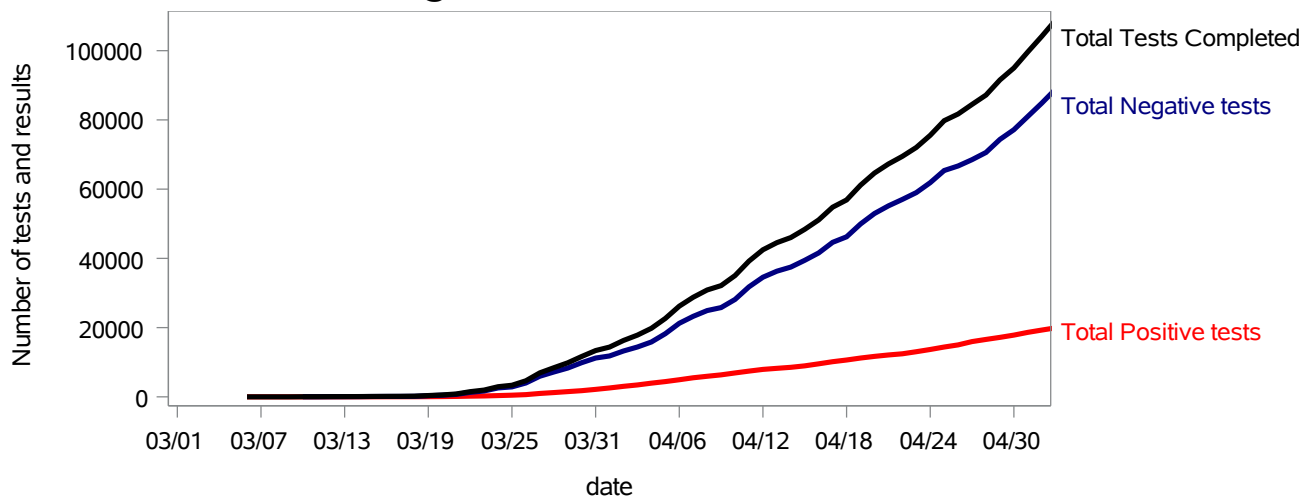
Source: The COVID Tracking Project. Data Accessed on '03may20'd at <https://covidtracking.com/data>
 Created by Steven C. Myers, The University of Akron, <https://econdatascience.com>

Positive cases as a percent of total tests for COVID in the state of IN



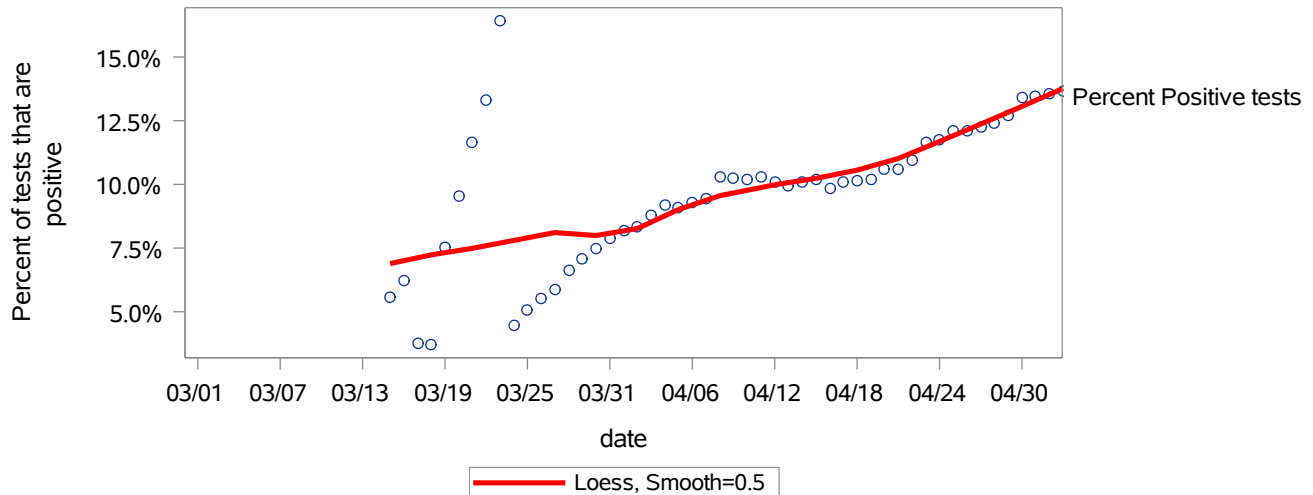
Source: The COVID Tracking Project. Data Accessed on '03may20'd at <https://covidtracking.com/data>
 Created by Steven C. Myers, The University of Akron, <https://econdatascience.com>

Positive cases as a percent of total tests for COVID Total testing for COVID in the state of IN



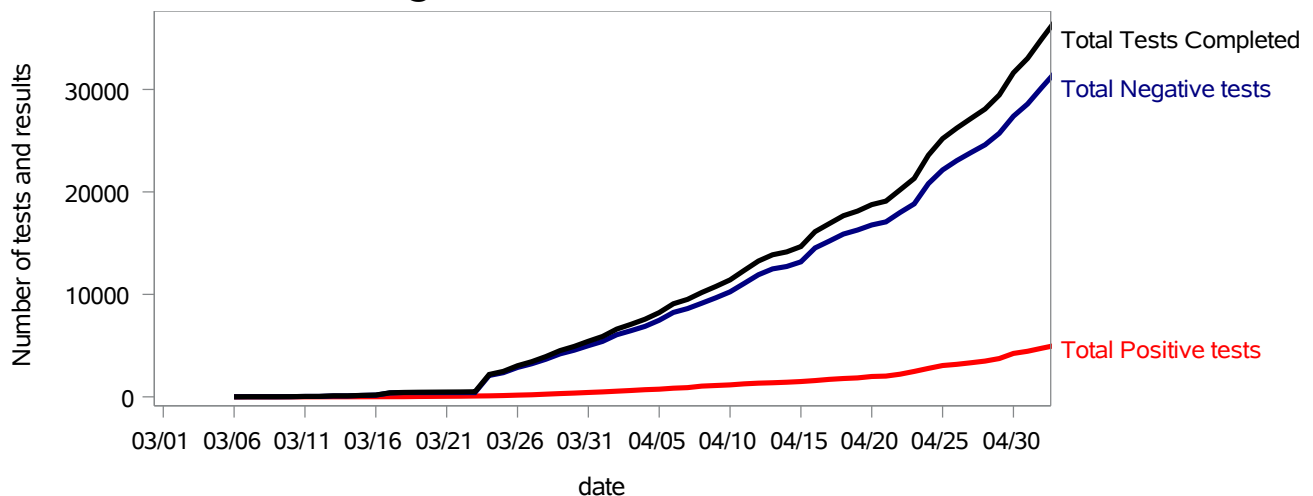
Source: The COVID Tracking Project. Data Accessed on '03may20'd at <https://covidtracking.com/data>
 Created by Steven C. Myers, The University of Akron, <https://econdatascience.com>

Positive cases as a percent of total tests for COVID in the state of KS



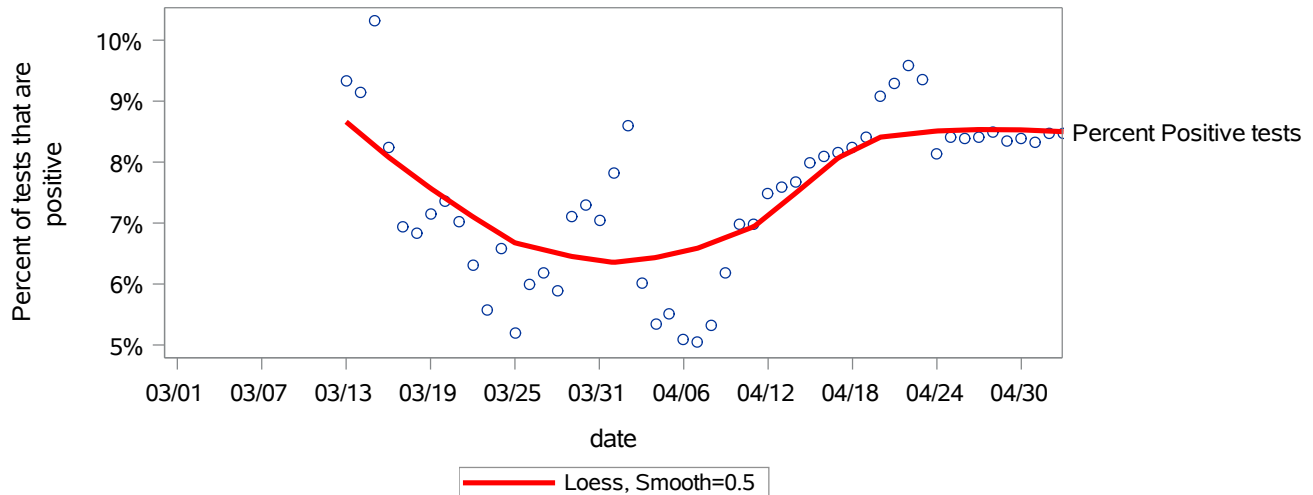
Source: The COVID Tracking Project. Data Accessed on '03may20'd at <https://covidtracking.com/data>
Created by Steven C. Myers, The University of Akron, <https://econdatascience.com>

Positive cases as a percent of total tests for COVID Total testing for COVID in the state of KS



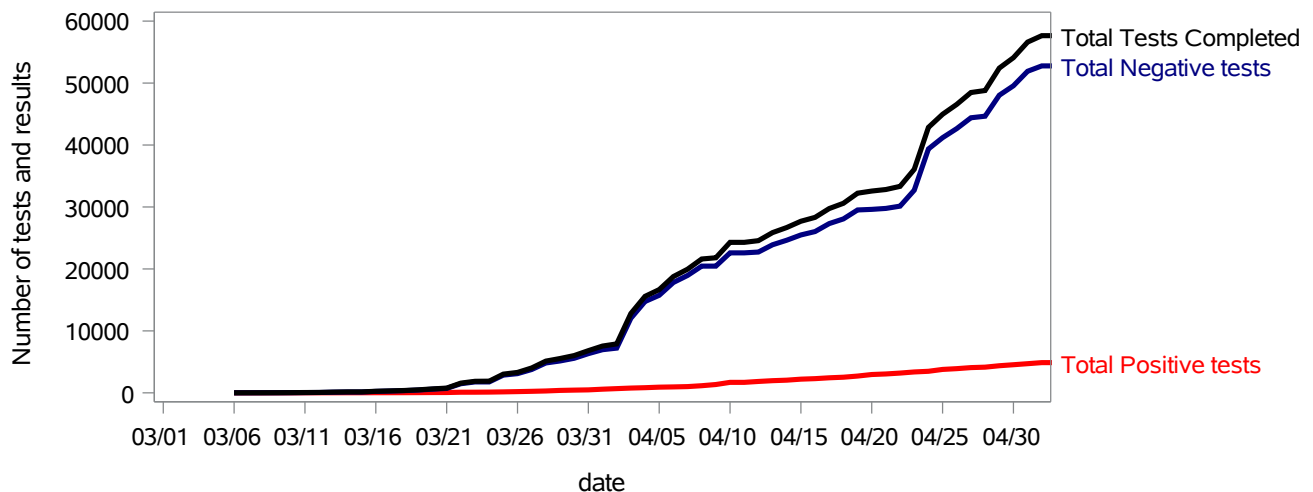
Source: The COVID Tracking Project. Data Accessed on '03may20'd at <https://covidtracking.com/data>
Created by Steven C. Myers, The University of Akron, <https://econdatascience.com>

Positive cases as a percent of total tests for COVID in the state of KY



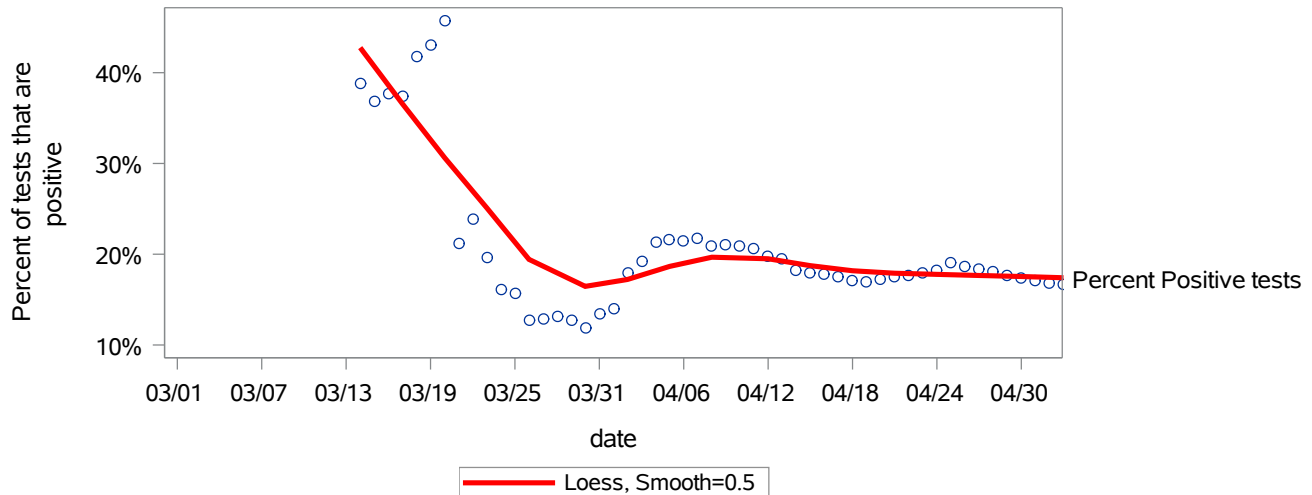
Source: The COVID Tracking Project. Data Accessed on '03may20'd at <https://covidtracking.com/data>
Created by Steven C. Myers, The University of Akron, <https://econdatascience.com>

Positive cases as a percent of total tests for COVID Total testing for COVID in the state of KY



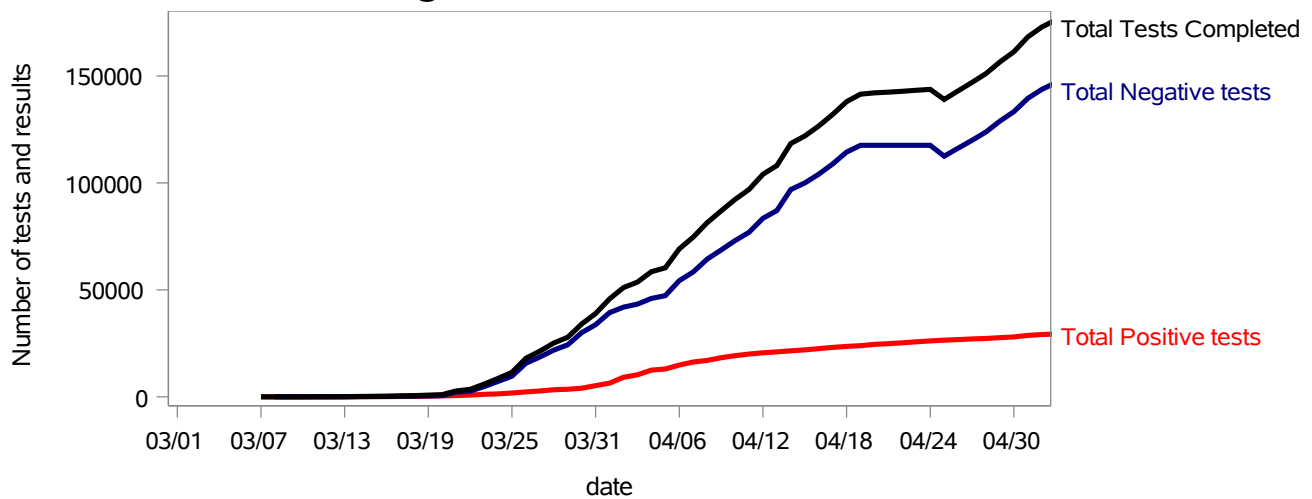
Source: The COVID Tracking Project. Data Accessed on '03may20'd at <https://covidtracking.com/data>
Created by Steven C. Myers, The University of Akron, <https://econdatascience.com>

Positive cases as a percent of total tests for COVID in the state of LA



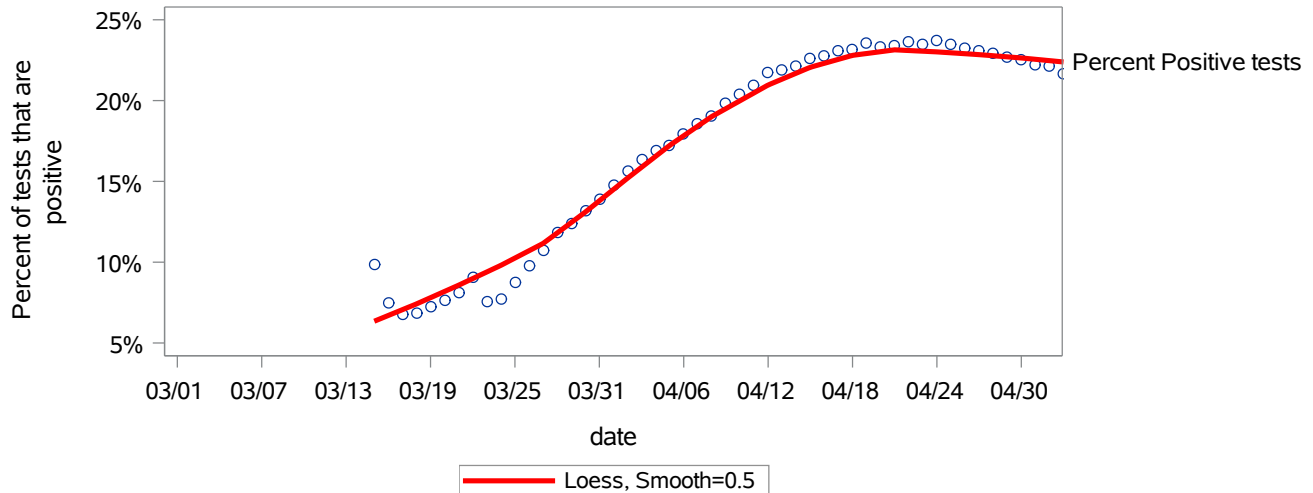
Source: The COVID Tracking Project. Data Accessed on '03may20'd at <https://covidtracking.com/data>
Created by Steven C. Myers, The University of Akron, <https://econdatascience.com>

Positive cases as a percent of total tests for COVID Total testing for COVID in the state of LA



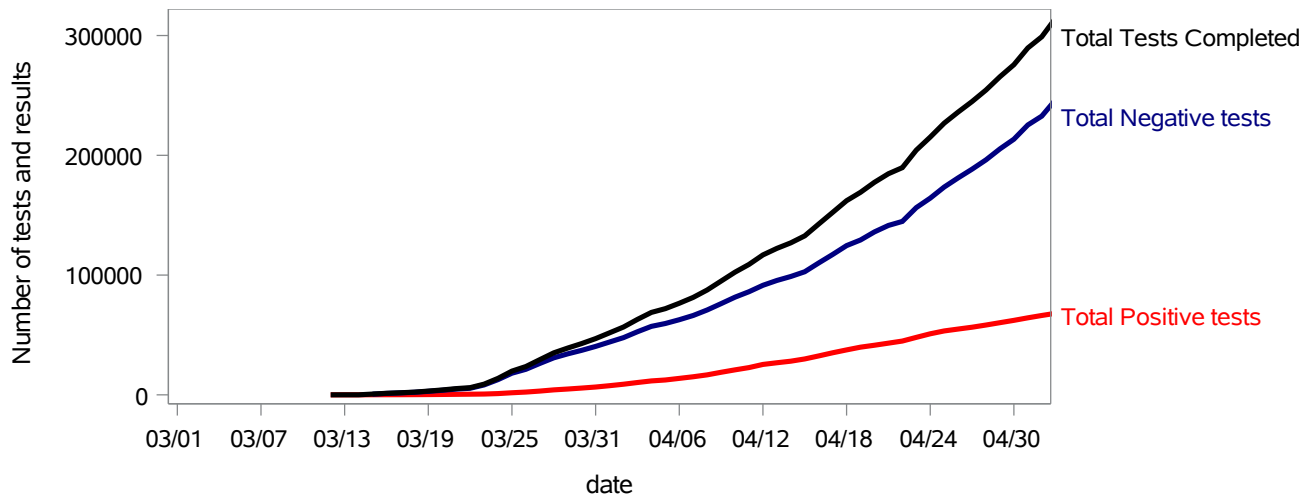
Source: The COVID Tracking Project. Data Accessed on '03may20'd at <https://covidtracking.com/data>
Created by Steven C. Myers, The University of Akron, <https://econdatascience.com>

Positive cases as a percent of total tests for COVID in the state of MA



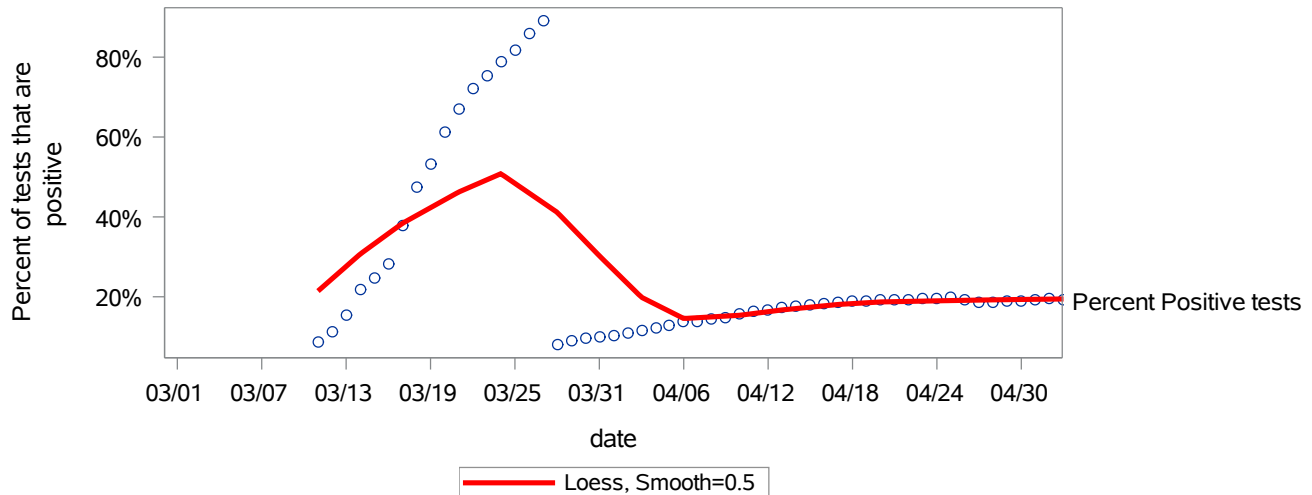
Source: The COVID Tracking Project. Data Accessed on '03may20'd at <https://covidtracking.com/data>
 Created by Steven C. Myers, The University of Akron, <https://econdatascience.com>

Positive cases as a percent of total tests for COVID Total testing for COVID in the state of MA



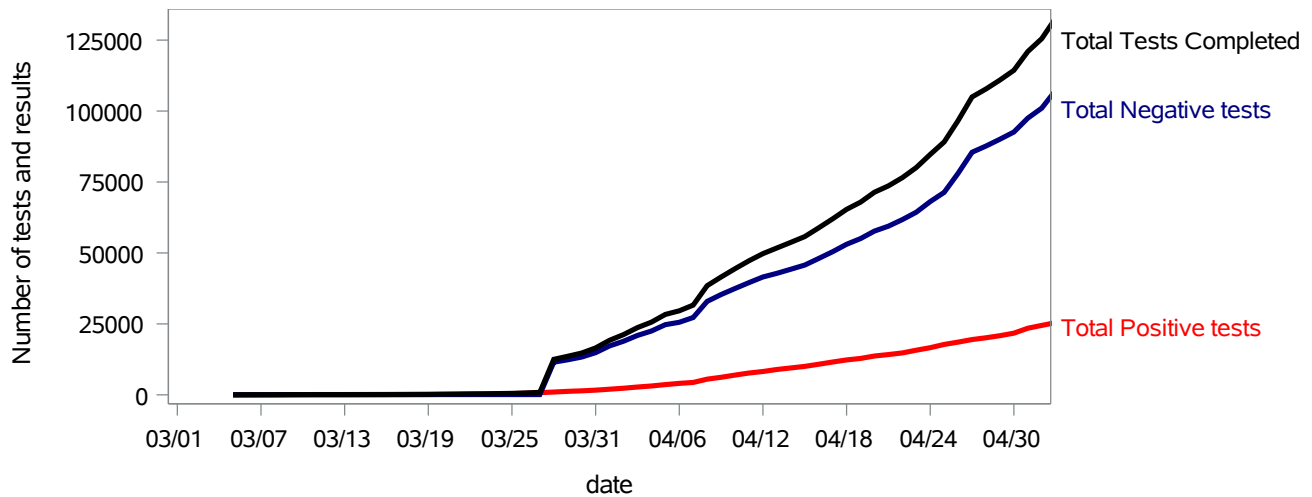
Source: The COVID Tracking Project. Data Accessed on '03may20'd at <https://covidtracking.com/data>
 Created by Steven C. Myers, The University of Akron, <https://econdatascience.com>

Positive cases as a percent of total tests for COVID in the state of MD



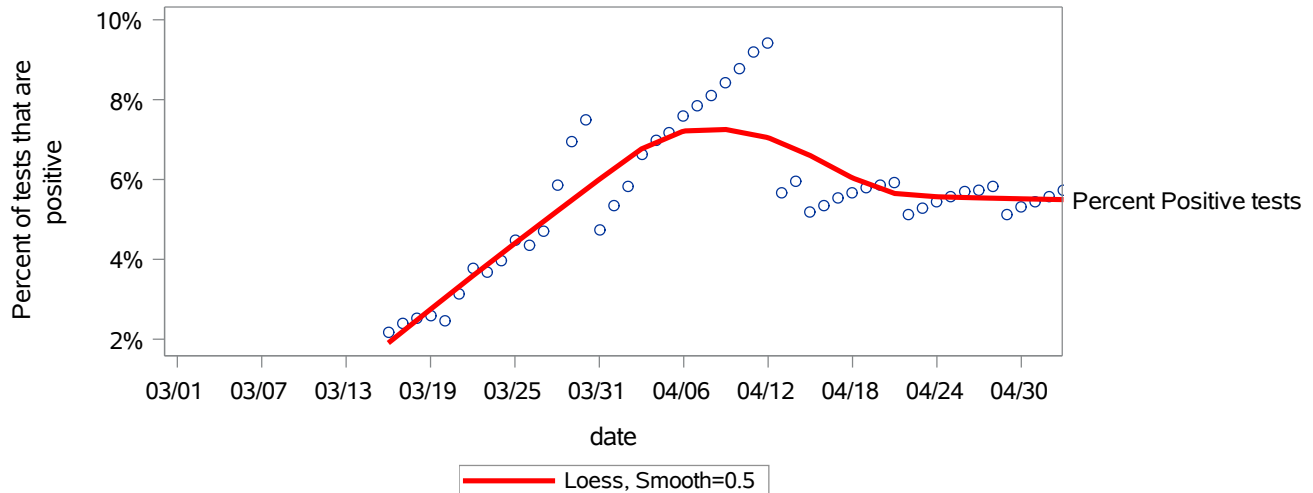
Source: The COVID Tracking Project. Data Accessed on '03may20'd at <https://covidtracking.com/data>
Created by Steven C. Myers, The University of Akron, <https://econdatascience.com>

Positive cases as a percent of total tests for COVID Total testing for COVID in the state of MD



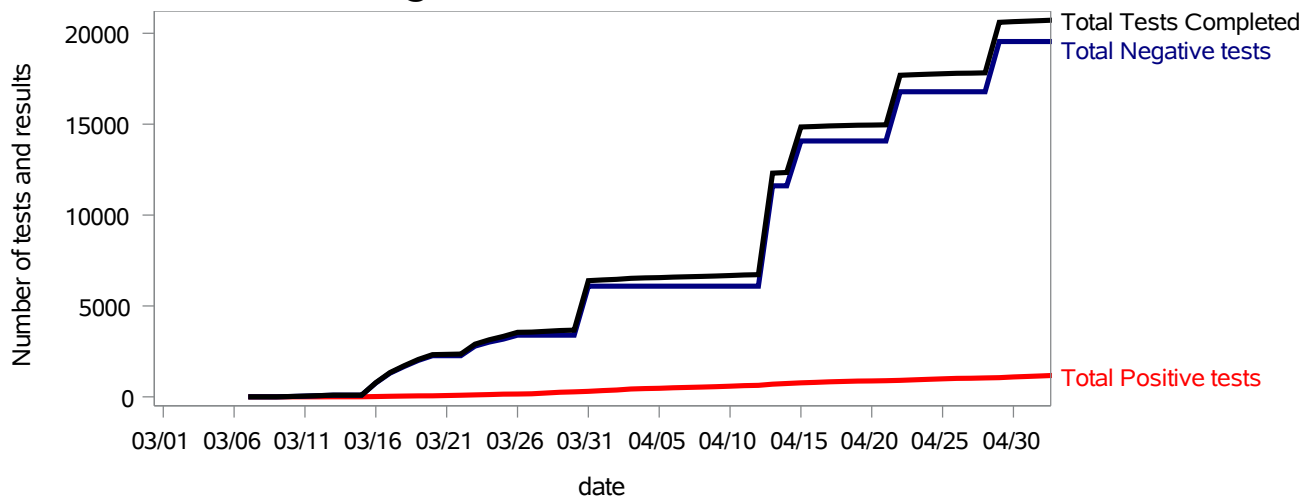
Source: The COVID Tracking Project. Data Accessed on '03may20'd at <https://covidtracking.com/data>
Created by Steven C. Myers, The University of Akron, <https://econdatascience.com>

Positive cases as a percent of total tests for COVID in the state of ME



Source: The COVID Tracking Project. Data Accessed on '03may20'd at <https://covidtracking.com/data>
Created by Steven C. Myers, The University of Akron, <https://econdatascience.com>

Positive cases as a percent of total tests for COVID Total testing for COVID in the state of ME




Source: The COVID Tracking Project. Data Accessed on '03may20'd at <https://covidtracking.com/data>
Created by Steven C. Myers, The University of Akron, <https://econdatascience.com>

Positive cases as a percent of total tests for COVID in the state of MH



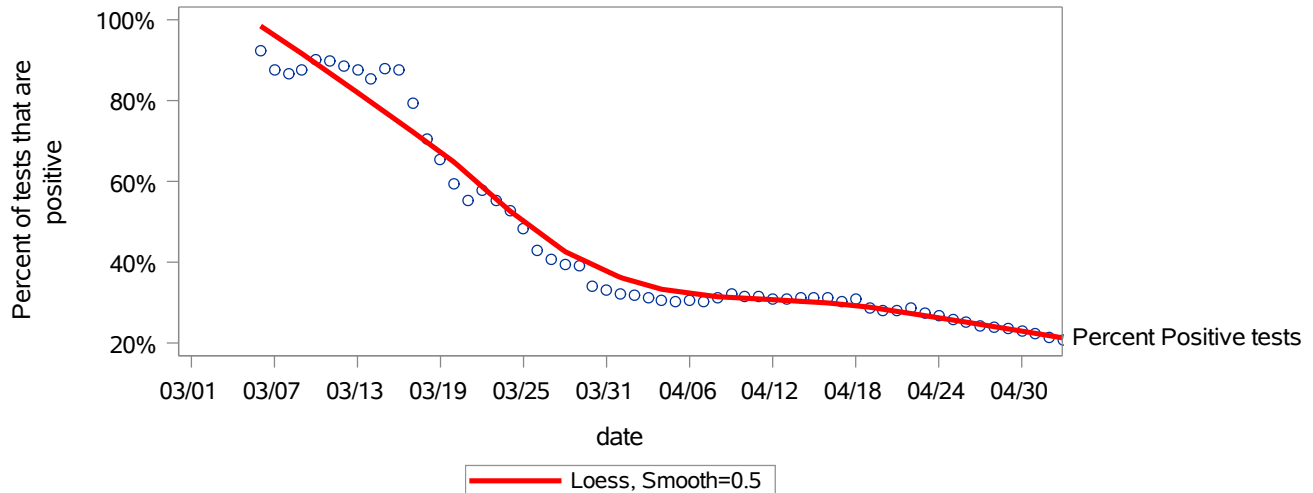
Source: The COVID Tracking Project. Data Accessed on '03may20'd at <https://covidtracking.com/data>
Created by Steven C. Myers, The University of Akron, <https://econdatascience.com>

Positive cases as a percent of total tests for COVID Total testing for COVID in the state of MH



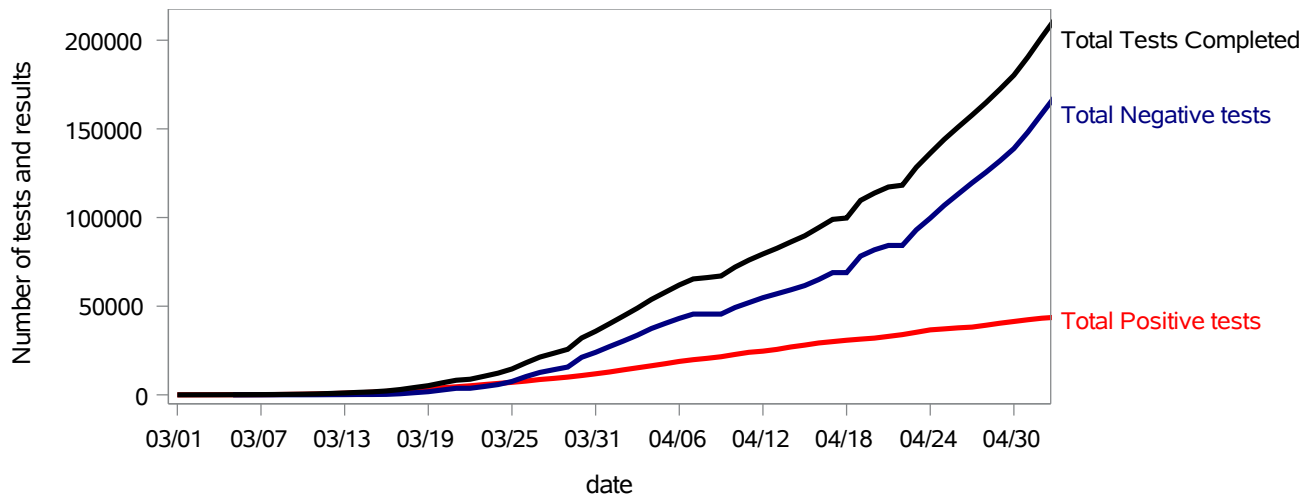
Source: The COVID Tracking Project. Data Accessed on '03may20'd at <https://covidtracking.com/data>
Created by Steven C. Myers, The University of Akron, <https://econdatascience.com>

Positive cases as a percent of total tests for COVID in the state of MI



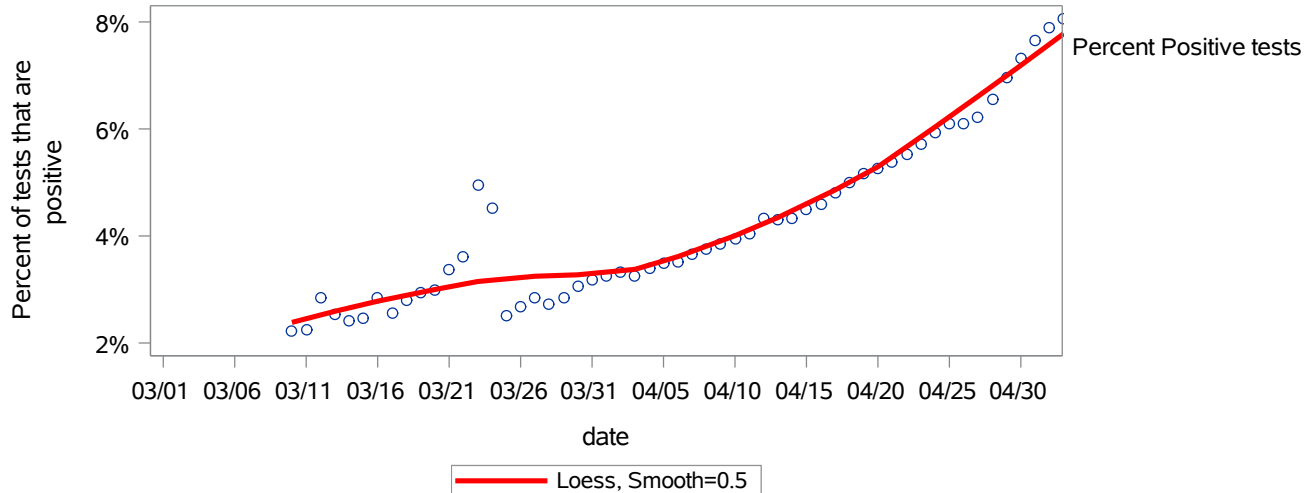
Source: The COVID Tracking Project. Data Accessed on '03may20'd at <https://covidtracking.com/data>
Created by Steven C. Myers, The University of Akron, <https://econdatascience.com>

Positive cases as a percent of total tests for COVID Total testing for COVID in the state of MI



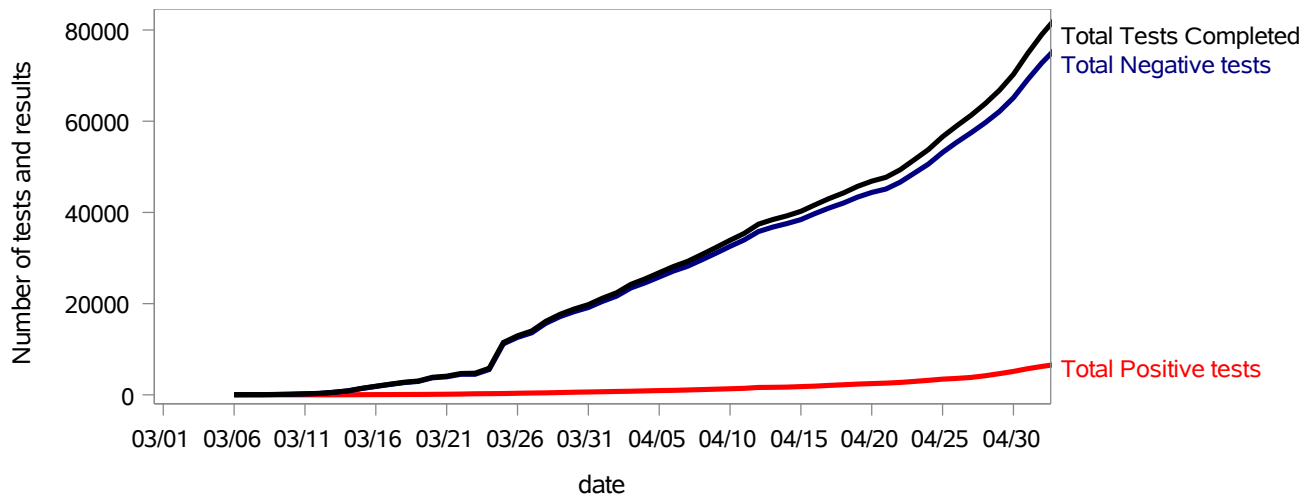
Source: The COVID Tracking Project. Data Accessed on '03may20'd at <https://covidtracking.com/data>
Created by Steven C. Myers, The University of Akron, <https://econdatascience.com>

Positive cases as a percent of total tests for COVID in the state of MN



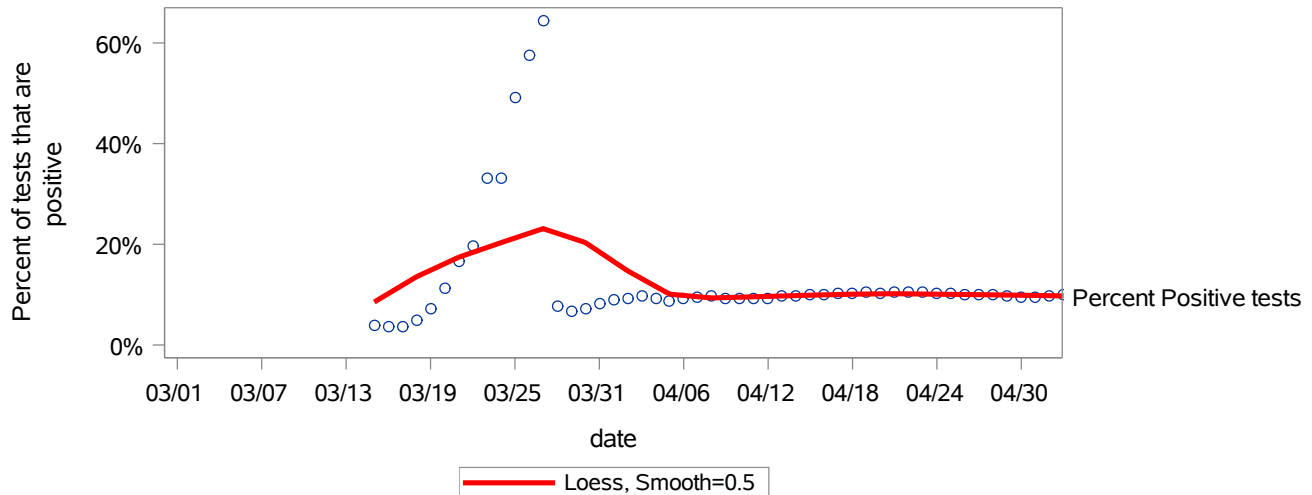
Source: The COVID Tracking Project. Data Accessed on '03may20'd at <https://covidtracking.com/data>
 Created by Steven C. Myers, The University of Akron, <https://econdatascience.com>

Positive cases as a percent of total tests for COVID Total testing for COVID in the state of MN



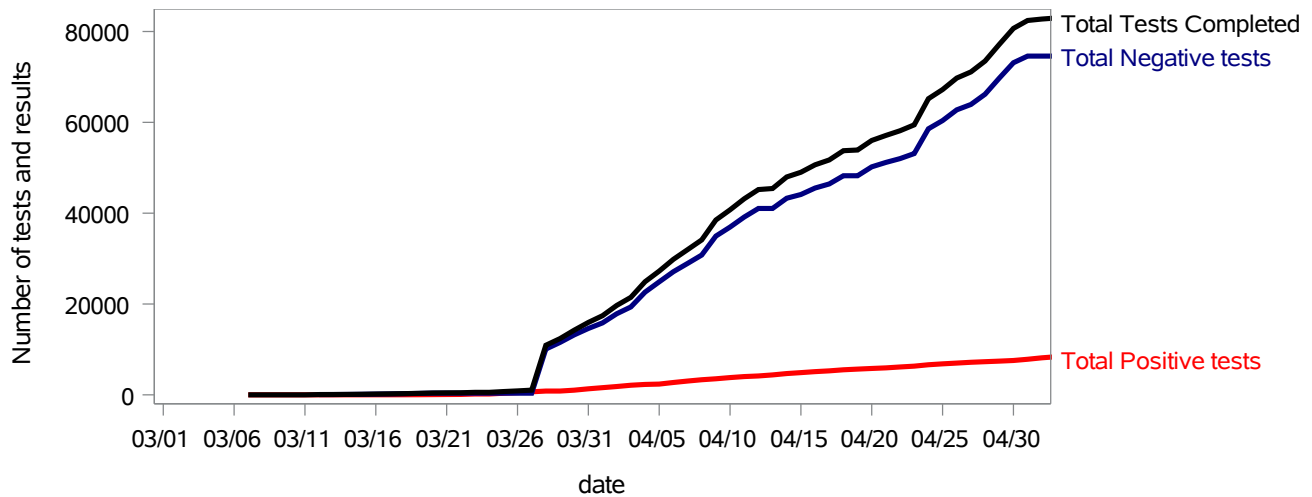
Source: The COVID Tracking Project. Data Accessed on '03may20'd at <https://covidtracking.com/data>
 Created by Steven C. Myers, The University of Akron, <https://econdatascience.com>

Positive cases as a percent of total tests for COVID in the state of MO



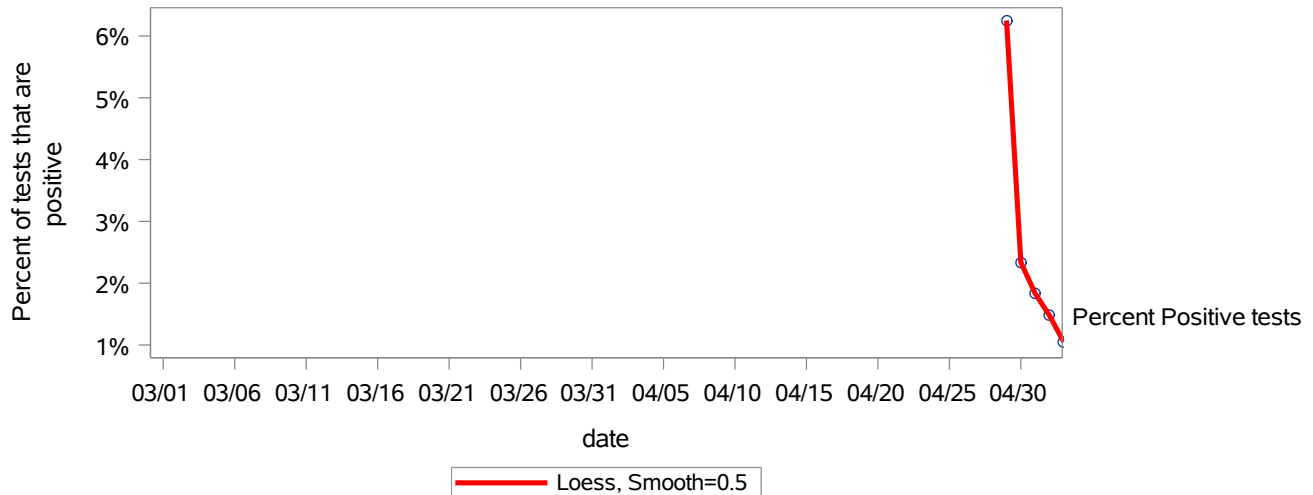
Source: The COVID Tracking Project. Data Accessed on '03may20'd at <https://covidtracking.com/data>
Created by Steven C. Myers, The University of Akron, <https://econdatascience.com>

Positive cases as a percent of total tests for COVID Total testing for COVID in the state of MO



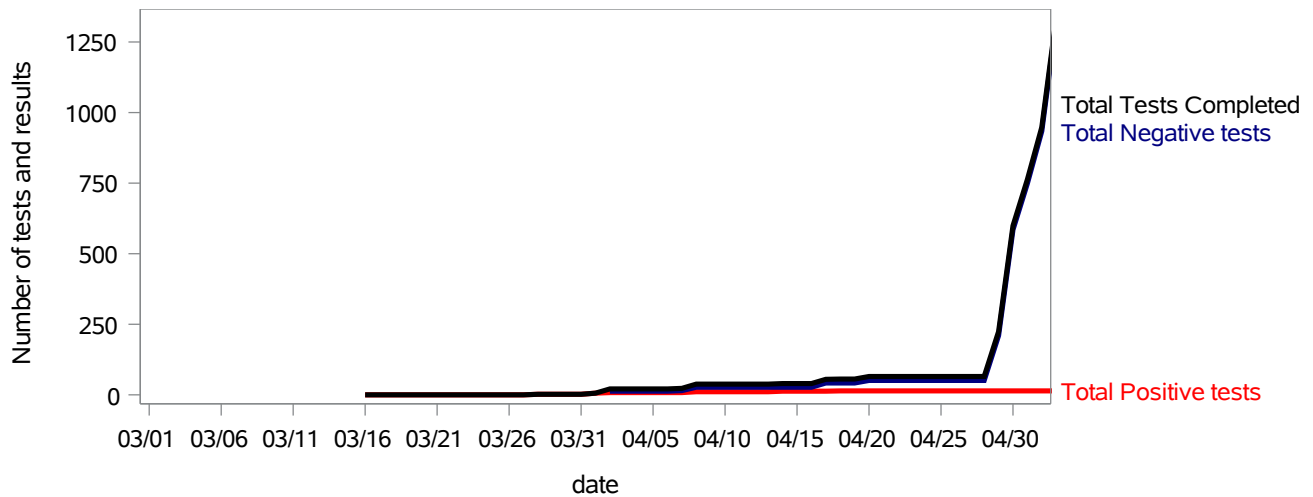
Source: The COVID Tracking Project. Data Accessed on '03may20'd at <https://covidtracking.com/data>
Created by Steven C. Myers, The University of Akron, <https://econdatascience.com>

Positive cases as a percent of total tests for COVID in the state of MP



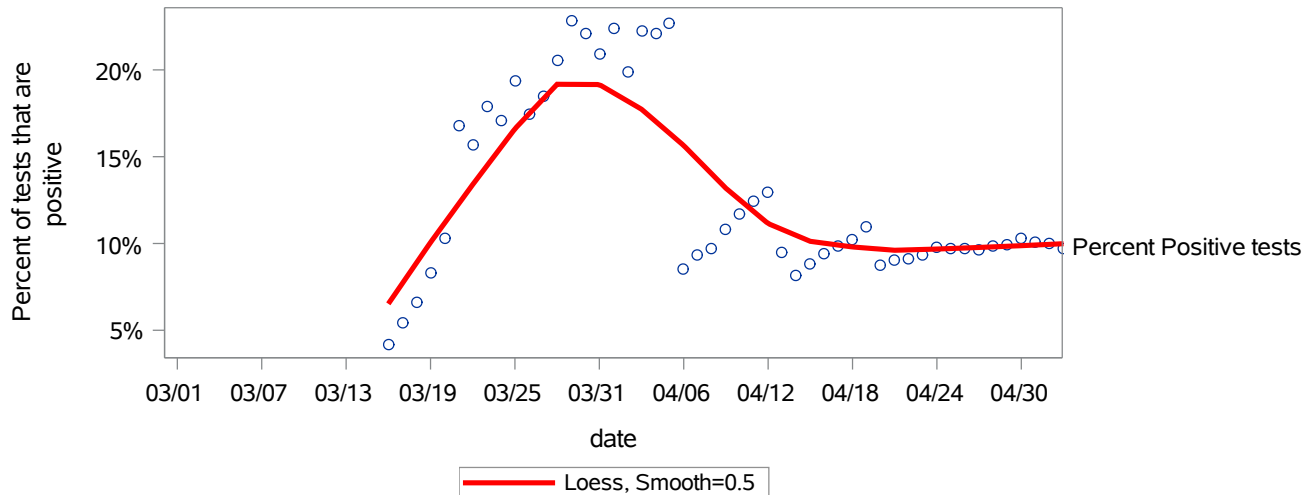
Source: The COVID Tracking Project. Data Accessed on '03may20'd at <https://covidtracking.com/data>
 Created by Steven C. Myers, The University of Akron, <https://econdatascience.com>

Positive cases as a percent of total tests for COVID Total testing for COVID in the state of MP



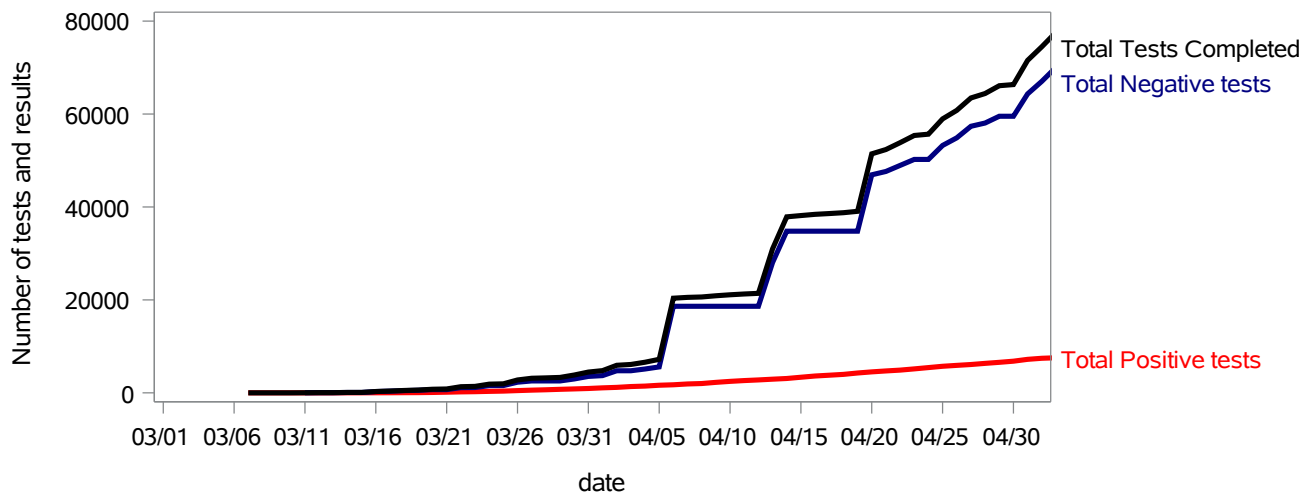
Source: The COVID Tracking Project. Data Accessed on '03may20'd at <https://covidtracking.com/data>
 Created by Steven C. Myers, The University of Akron, <https://econdatascience.com>

Positive cases as a percent of total tests for COVID in the state of MS



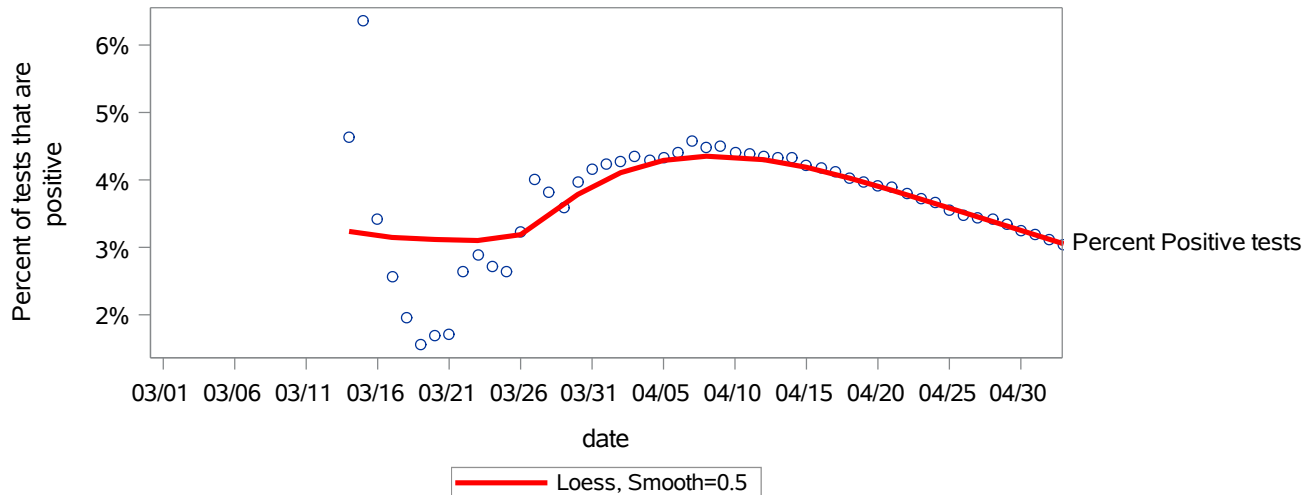
Source: The COVID Tracking Project. Data Accessed on '03may20'd at <https://covidtracking.com/data>
Created by Steven C. Myers, The University of Akron, <https://econdatascience.com>

Positive cases as a percent of total tests for COVID Total testing for COVID in the state of MS



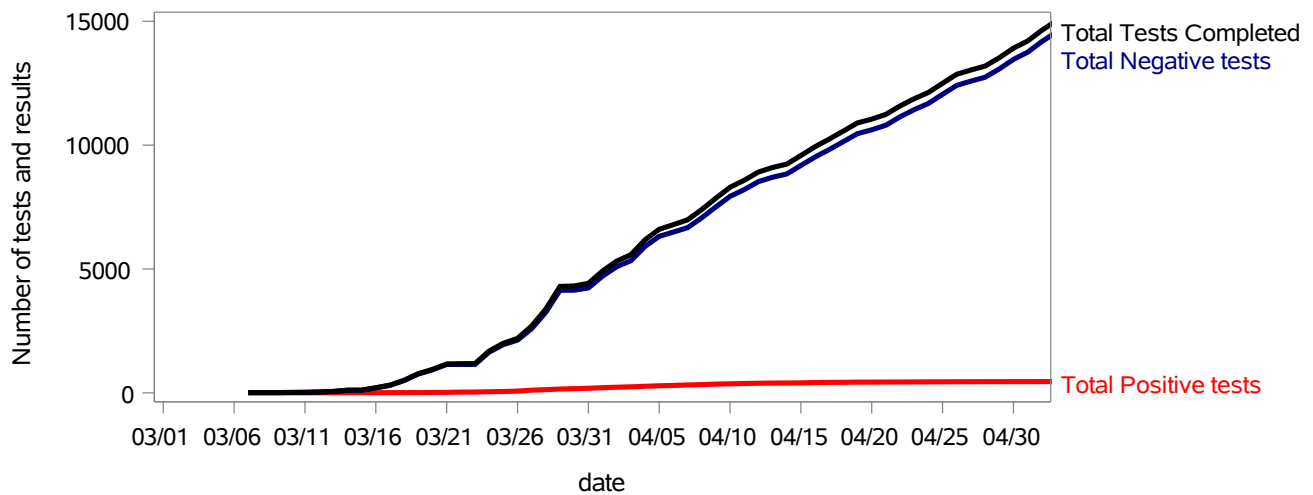
Source: The COVID Tracking Project. Data Accessed on '03may20'd at <https://covidtracking.com/data>
Created by Steven C. Myers, The University of Akron, <https://econdatascience.com>

Positive cases as a percent of total tests for COVID in the state of MT



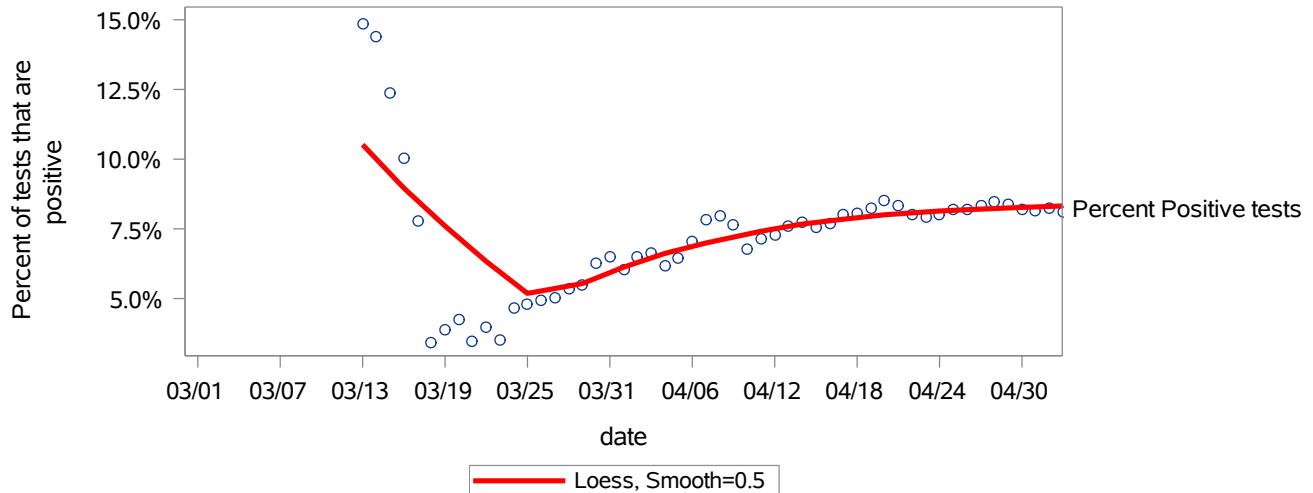
Source: The COVID Tracking Project. Data Accessed on '03may20'd at <https://covidtracking.com/data>
 Created by Steven C. Myers, The University of Akron, <https://econdatascience.com>

Positive cases as a percent of total tests for COVID Total testing for COVID in the state of MT



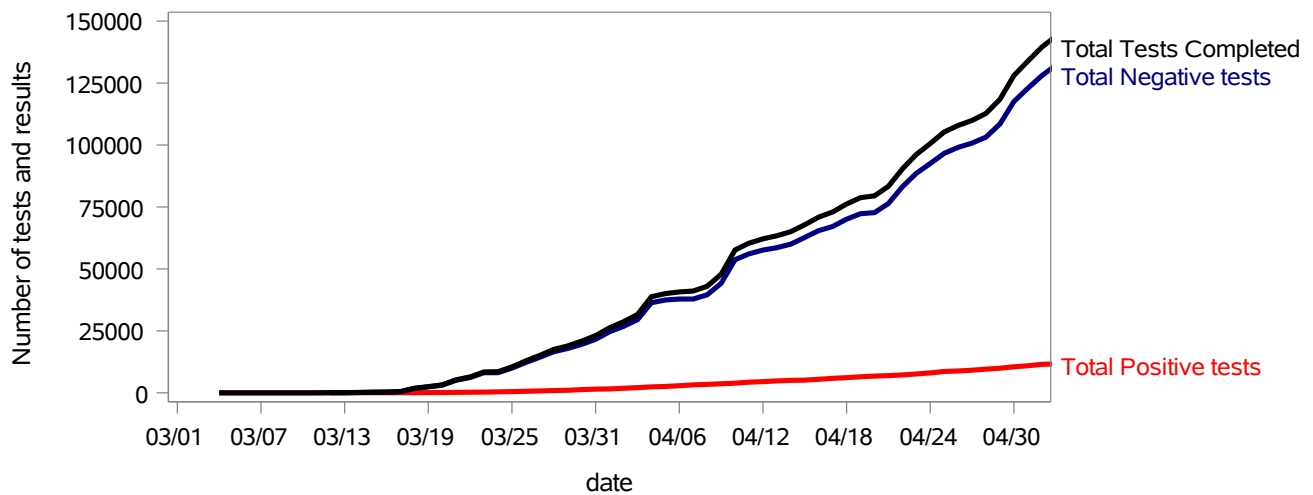
Source: The COVID Tracking Project. Data Accessed on '03may20'd at <https://covidtracking.com/data>
 Created by Steven C. Myers, The University of Akron, <https://econdatascience.com>

Positive cases as a percent of total tests for COVID in the state of NC



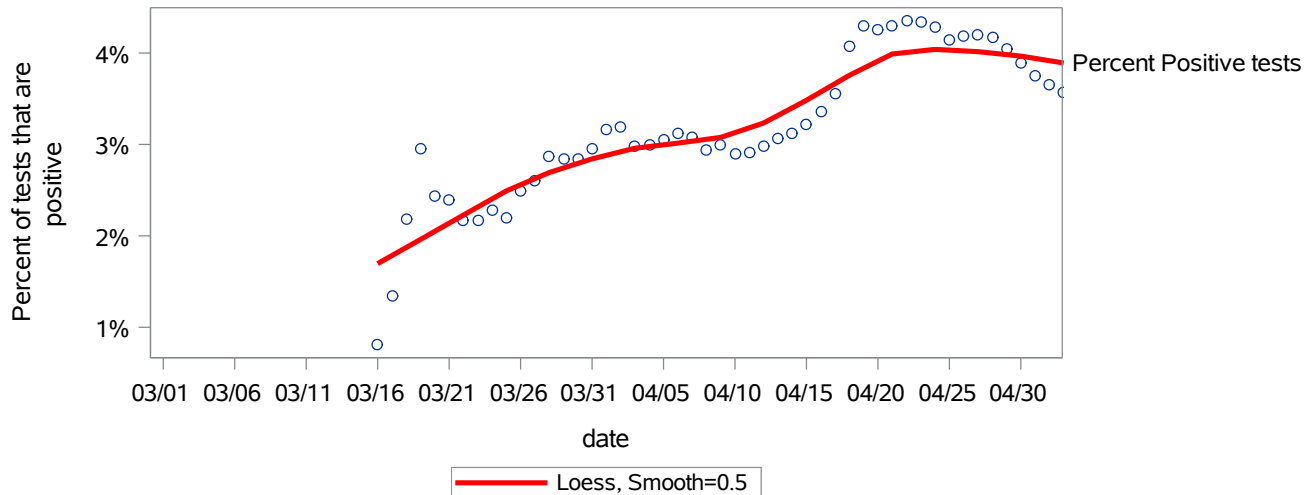
Source: The COVID Tracking Project. Data Accessed on '03may20'd at <https://covidtracking.com/data>
 Created by Steven C. Myers, The University of Akron, <https://econdatascience.com>

Positive cases as a percent of total tests for COVID Total testing for COVID in the state of NC



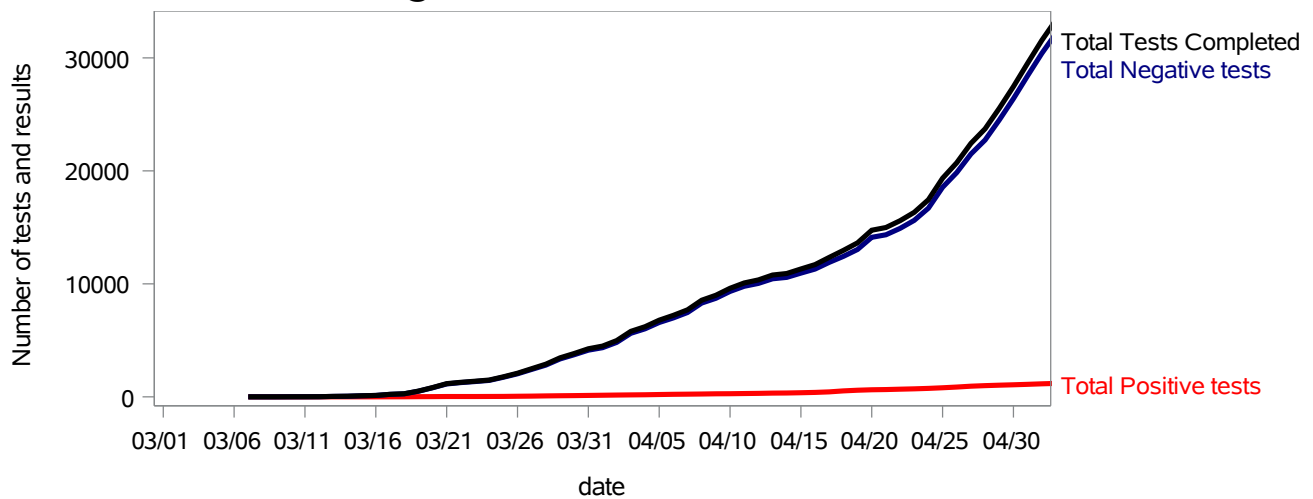
Source: The COVID Tracking Project. Data Accessed on '03may20'd at <https://covidtracking.com/data>
 Created by Steven C. Myers, The University of Akron, <https://econdatascience.com>

Positive cases as a percent of total tests for COVID in the state of ND



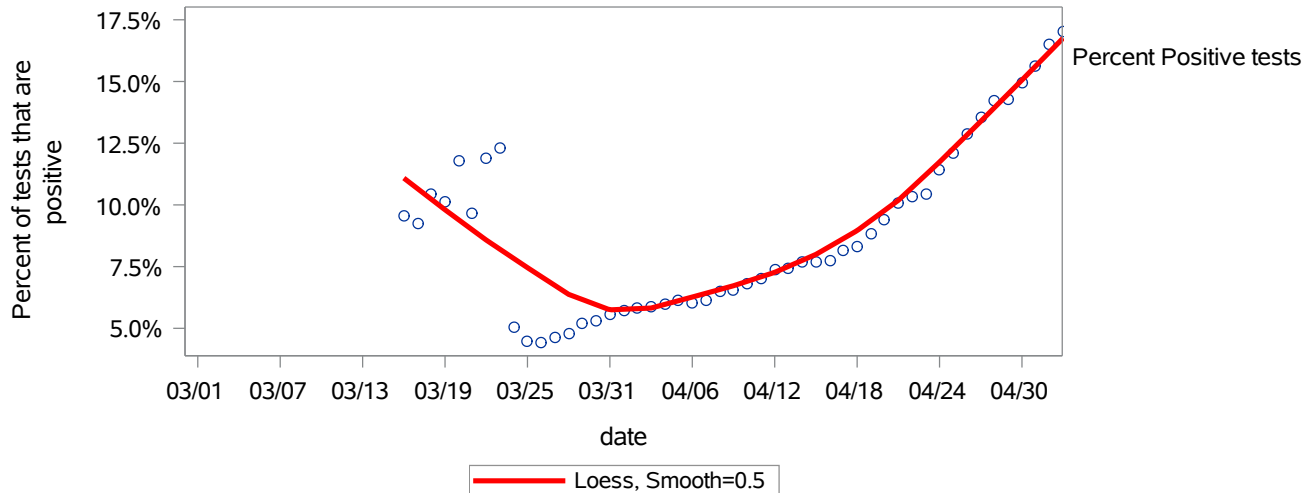
Source: The COVID Tracking Project. Data Accessed on '03may20'd at <https://covidtracking.com/data>
 Created by Steven C. Myers, The University of Akron, <https://econdatascience.com>

Positive cases as a percent of total tests for COVID Total testing for COVID in the state of ND



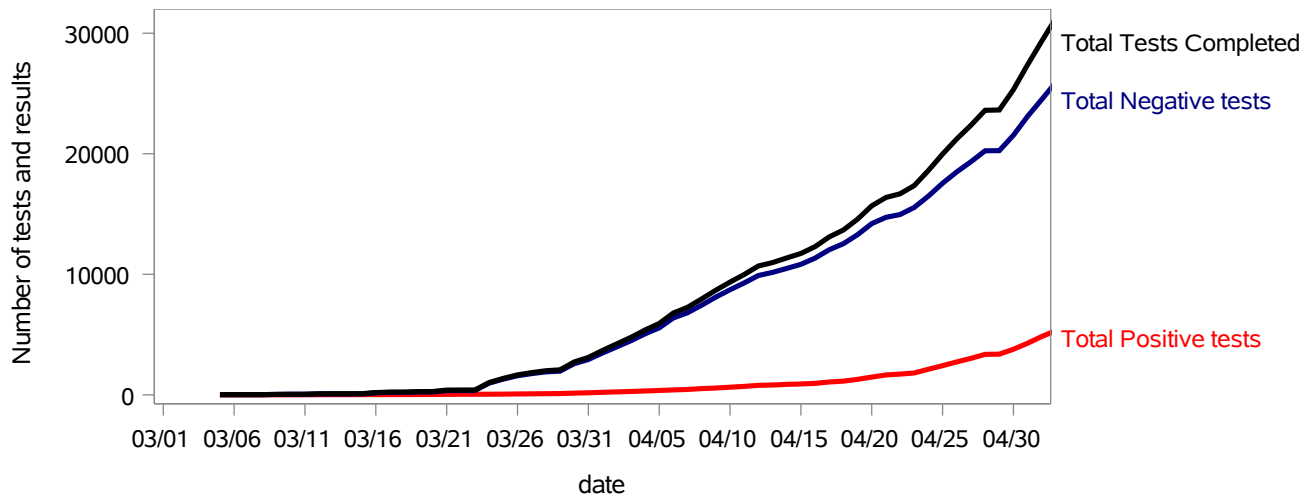
Source: The COVID Tracking Project. Data Accessed on '03may20'd at <https://covidtracking.com/data>
 Created by Steven C. Myers, The University of Akron, <https://econdatascience.com>

Positive cases as a percent of total tests for COVID in the state of NE



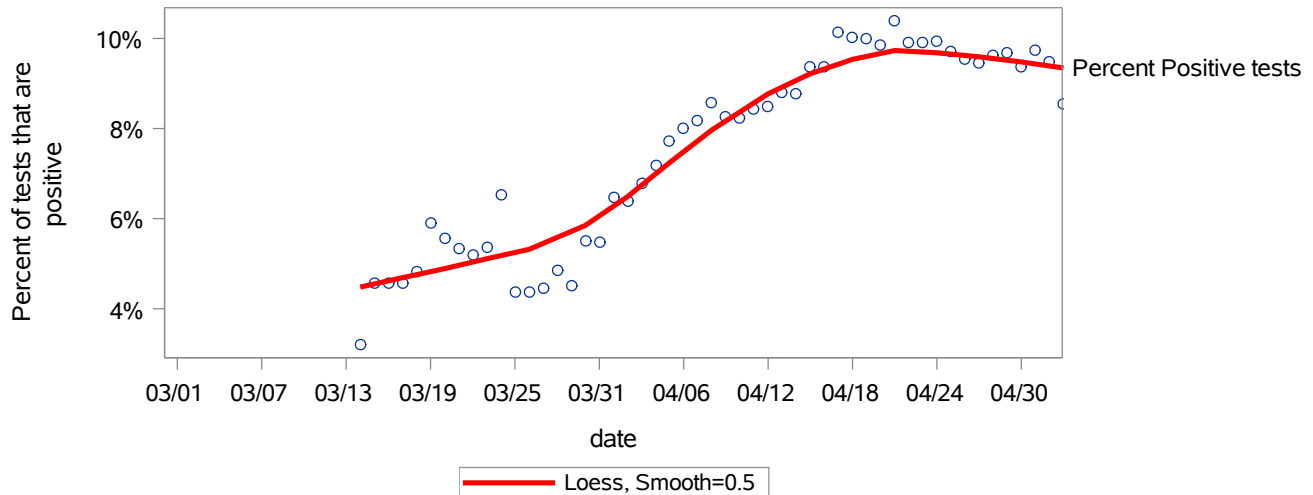
Source: The COVID Tracking Project. Data Accessed on '03may20'd at <https://covidtracking.com/data>
 Created by Steven C. Myers, The University of Akron, <https://econdatascience.com>

Positive cases as a percent of total tests for COVID Total testing for COVID in the state of NE



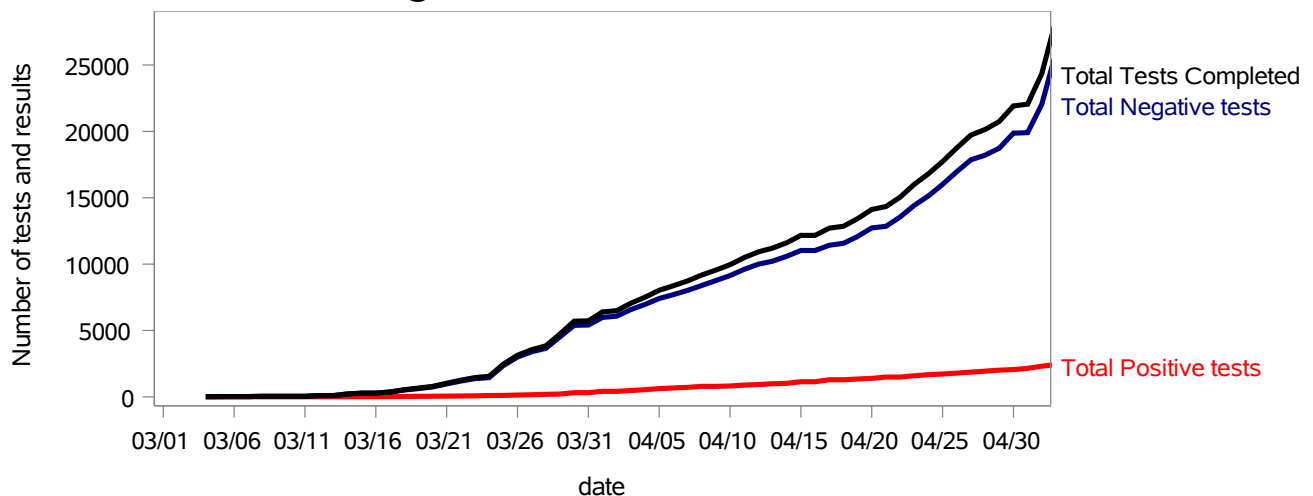
Source: The COVID Tracking Project. Data Accessed on '03may20'd at <https://covidtracking.com/data>
 Created by Steven C. Myers, The University of Akron, <https://econdatascience.com>

Positive cases as a percent of total tests for COVID in the state of NH



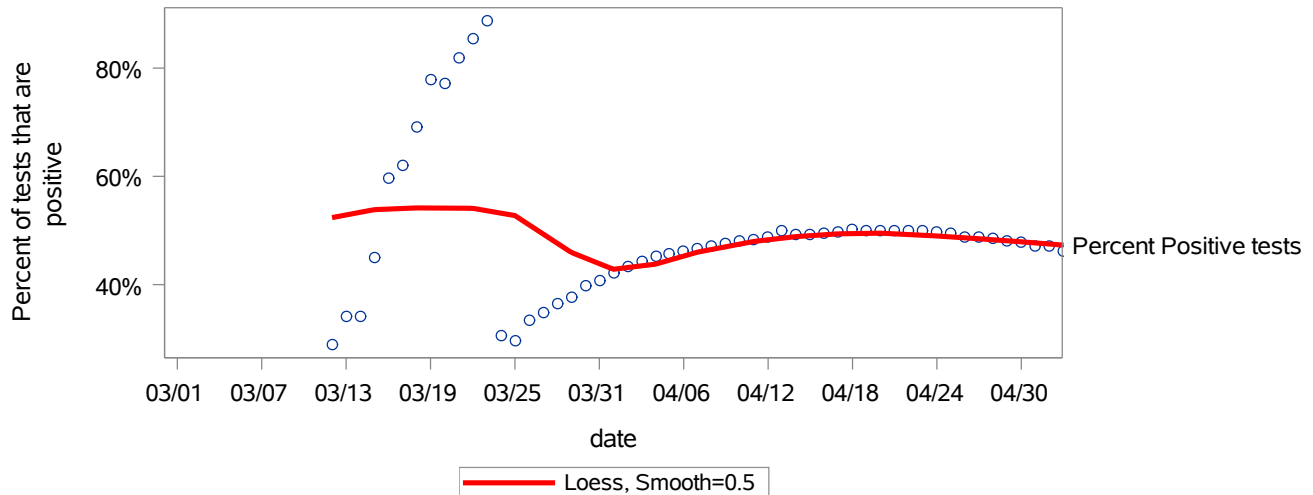
Source: The COVID Tracking Project. Data Accessed on '03may20'd at <https://covidtracking.com/data>
 Created by Steven C. Myers, The University of Akron, <https://econdatascience.com>

Positive cases as a percent of total tests for COVID Total testing for COVID in the state of NH



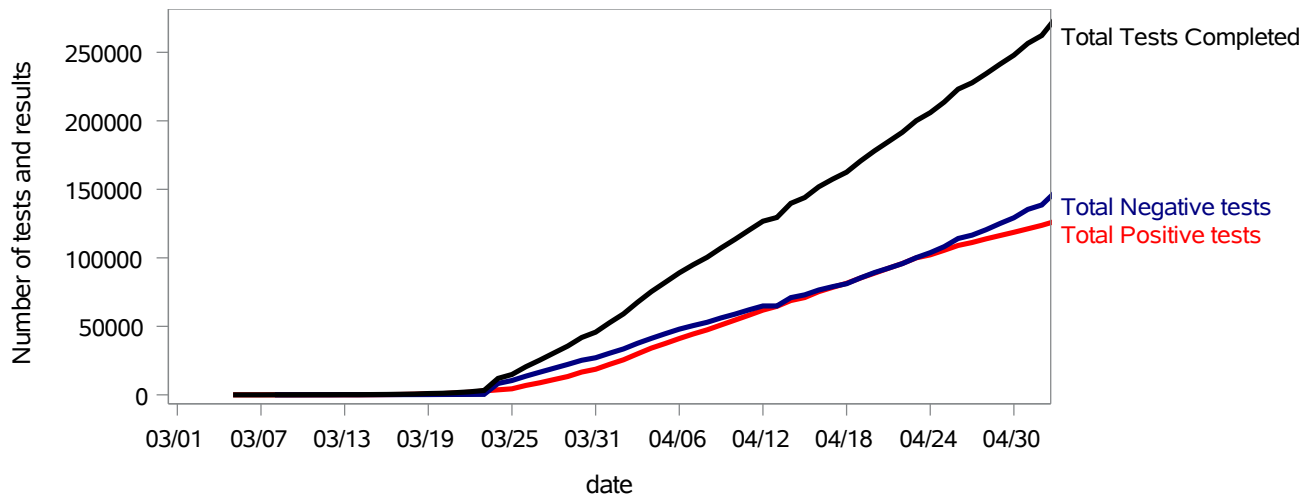
Source: The COVID Tracking Project. Data Accessed on '03may20'd at <https://covidtracking.com/data>
 Created by Steven C. Myers, The University of Akron, <https://econdatascience.com>

Positive cases as a percent of total tests for COVID in the state of NJ



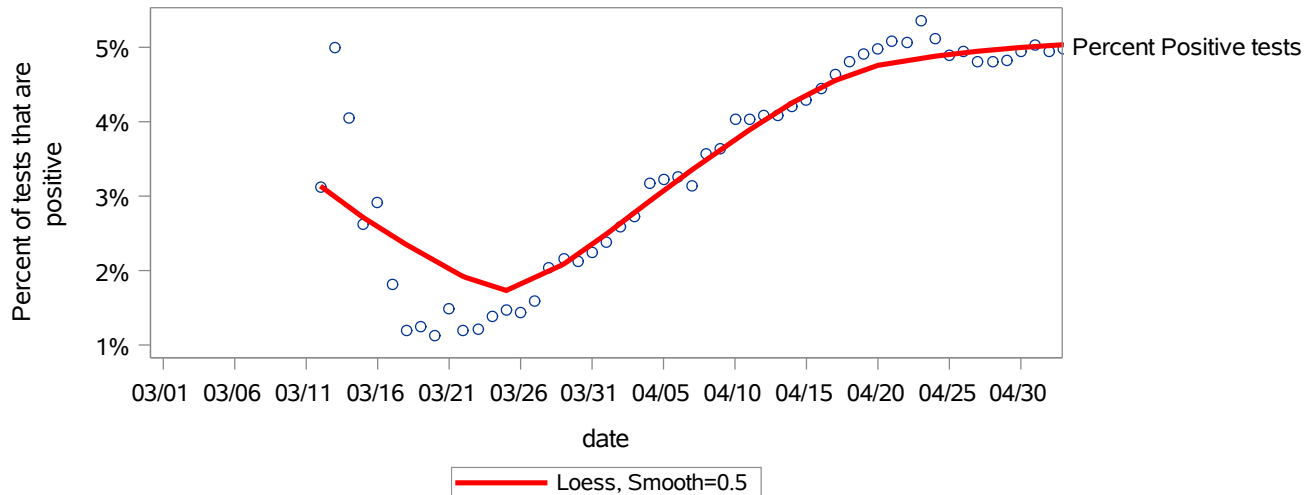
Source: The COVID Tracking Project. Data Accessed on '03may20'd at <https://covidtracking.com/data>
 Created by Steven C. Myers, The University of Akron, <https://econdatascience.com>

Positive cases as a percent of total tests for COVID Total testing for COVID in the state of NJ



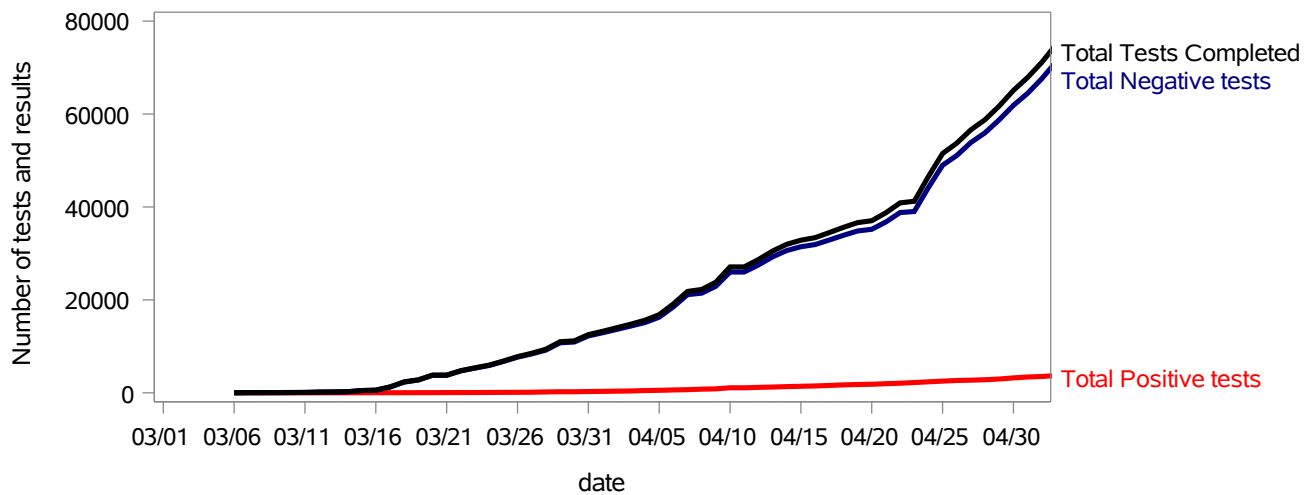
Source: The COVID Tracking Project. Data Accessed on '03may20'd at <https://covidtracking.com/data>
 Created by Steven C. Myers, The University of Akron, <https://econdatascience.com>

Positive cases as a percent of total tests for COVID in the state of NM



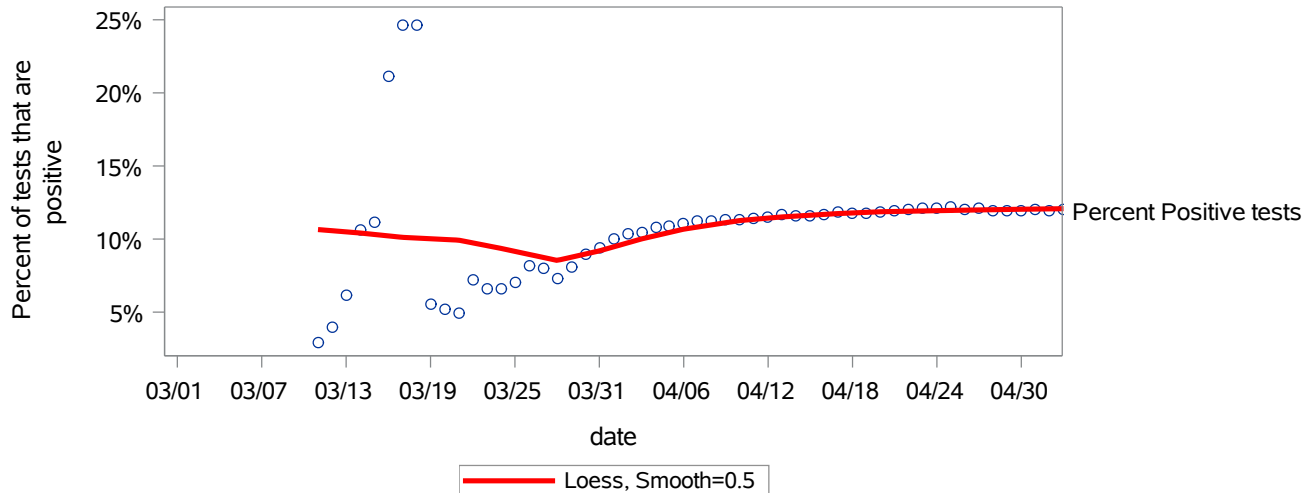
Source: The COVID Tracking Project. Data Accessed on '03may20'd at <https://covidtracking.com/data>
Created by Steven C. Myers, The University of Akron, <https://econdatascience.com>

Positive cases as a percent of total tests for COVID Total testing for COVID in the state of NM



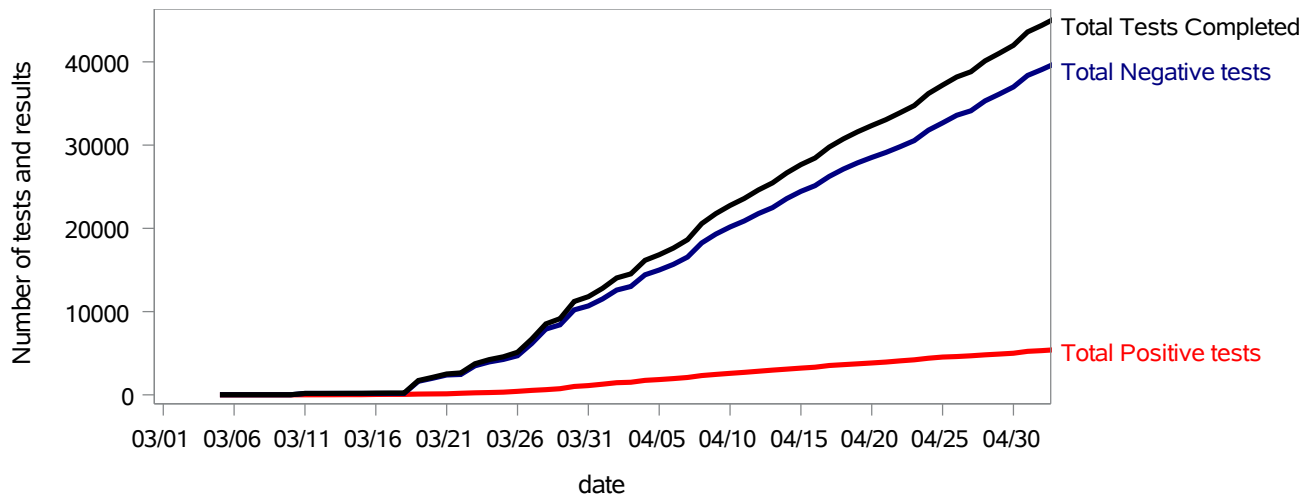
Source: The COVID Tracking Project. Data Accessed on '03may20'd at <https://covidtracking.com/data>
Created by Steven C. Myers, The University of Akron, <https://econdatascience.com>

Positive cases as a percent of total tests for COVID in the state of NV



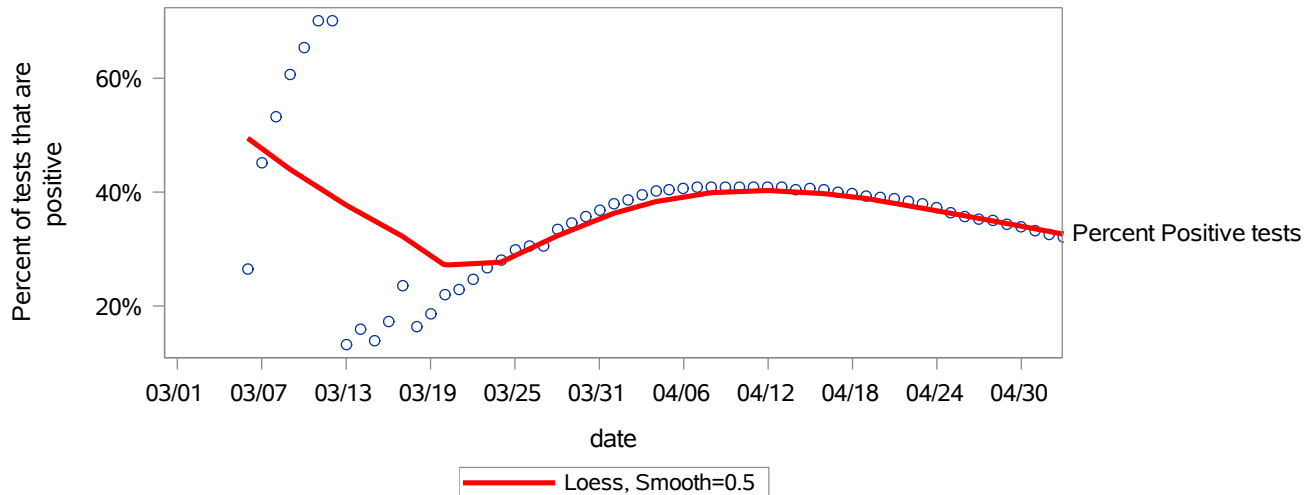
Source: The COVID Tracking Project. Data Accessed on '03may20'd at <https://covidtracking.com/data>
Created by Steven C. Myers, The University of Akron, <https://econdatascience.com>

Positive cases as a percent of total tests for COVID Total testing for COVID in the state of NV



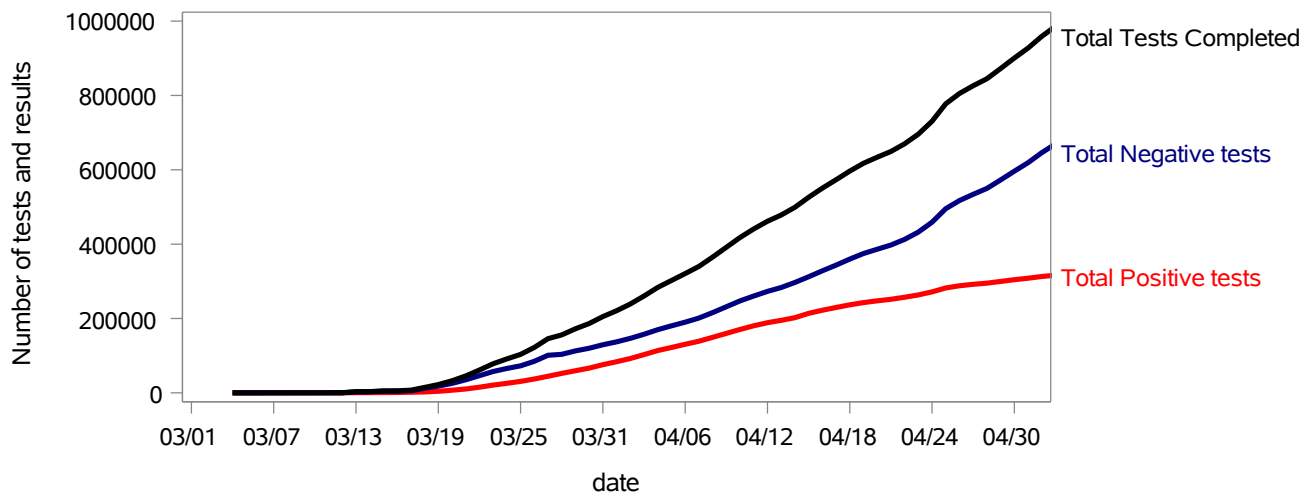
Source: The COVID Tracking Project. Data Accessed on '03may20'd at <https://covidtracking.com/data>
Created by Steven C. Myers, The University of Akron, <https://econdatascience.com>

Positive cases as a percent of total tests for COVID in the state of NY



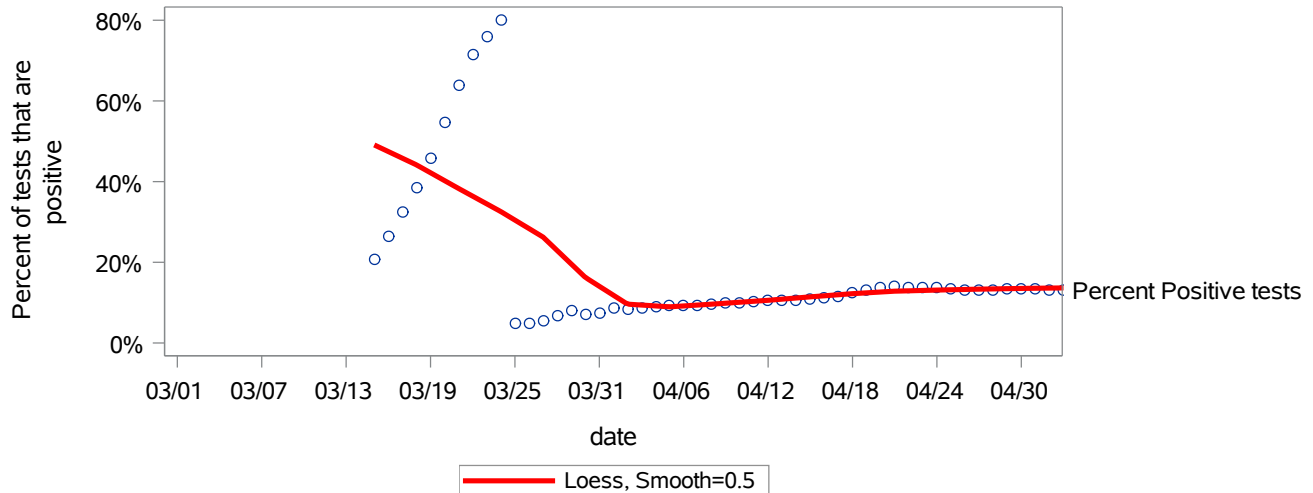
Source: The COVID Tracking Project. Data Accessed on '03may20'd at <https://covidtracking.com/data>
 Created by Steven C. Myers, The University of Akron, <https://econdatascience.com>

Positive cases as a percent of total tests for COVID Total testing for COVID in the state of NY



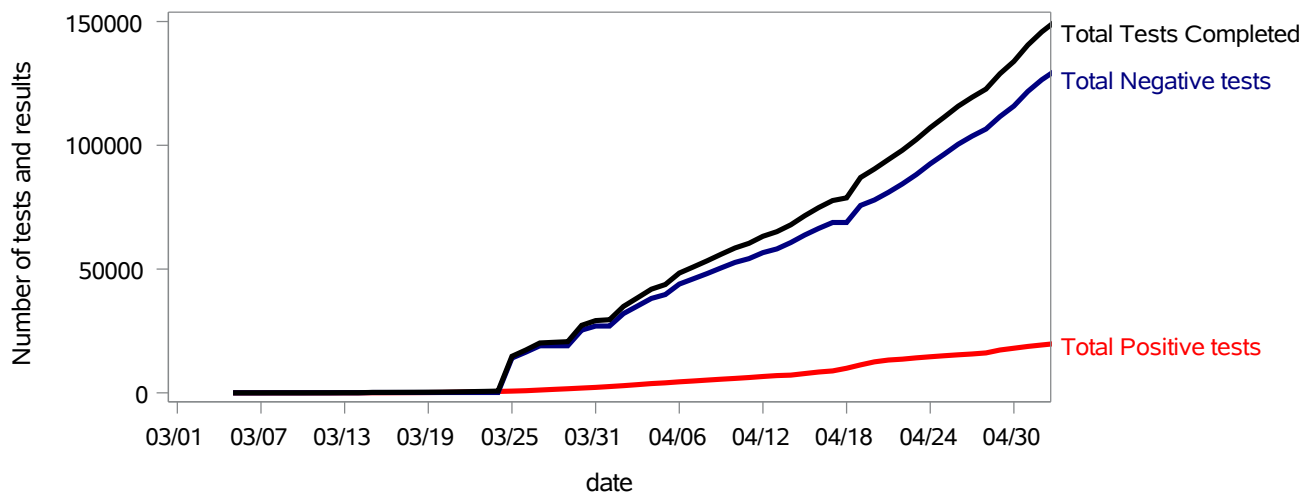
Source: The COVID Tracking Project. Data Accessed on '03may20'd at <https://covidtracking.com/data>
 Created by Steven C. Myers, The University of Akron, <https://econdatascience.com>

Positive cases as a percent of total tests for COVID in the state of OH



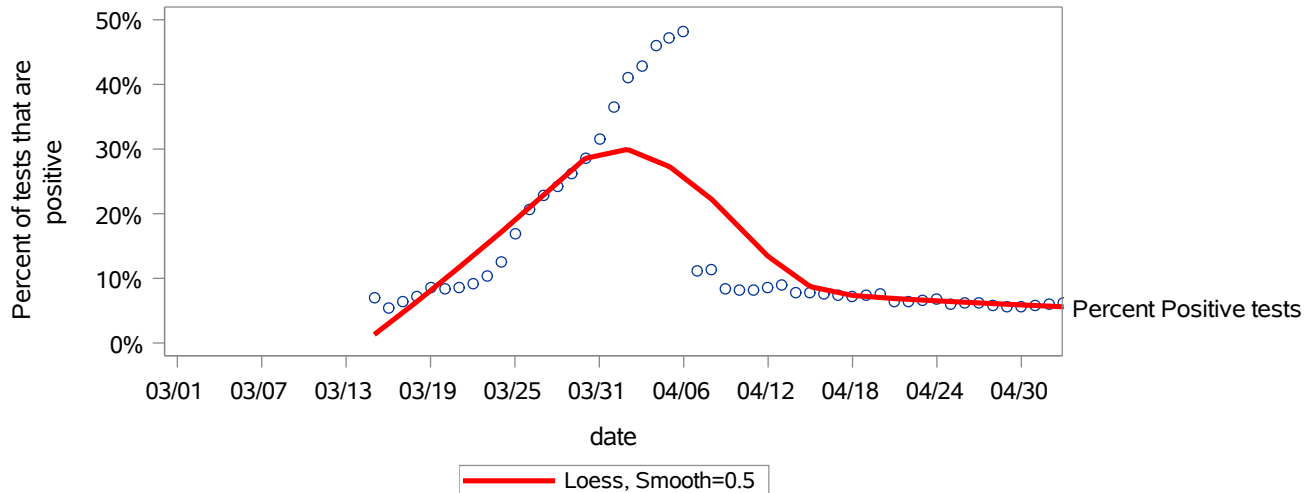
Source: The COVID Tracking Project. Data Accessed on '03may20'd at <https://covidtracking.com/data>
 Created by Steven C. Myers, The University of Akron, <https://econdatascience.com>

Positive cases as a percent of total tests for COVID Total testing for COVID in the state of OH



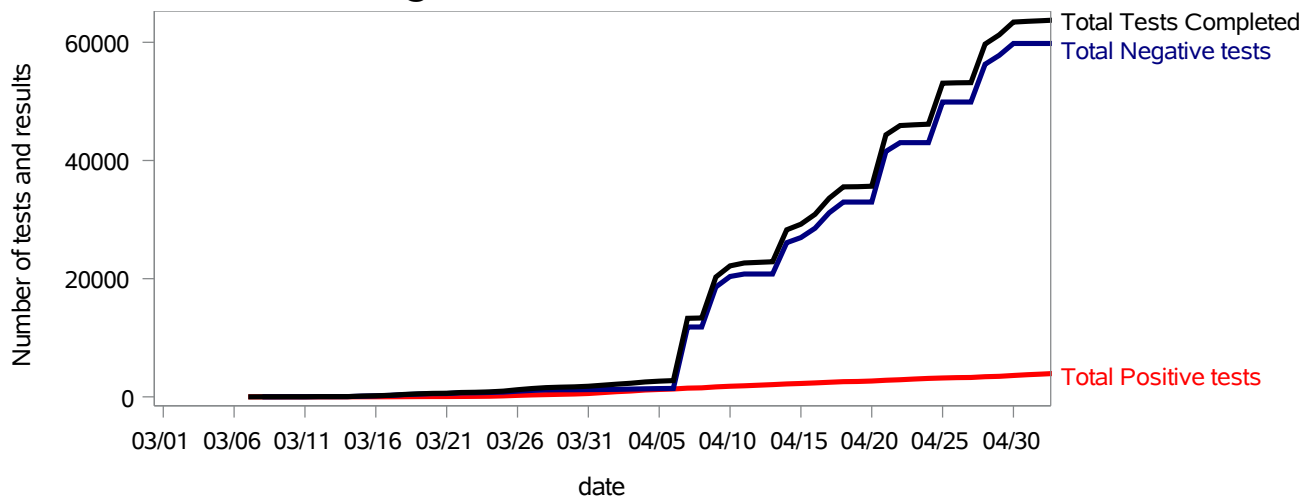
Source: The COVID Tracking Project. Data Accessed on '03may20'd at <https://covidtracking.com/data>
 Created by Steven C. Myers, The University of Akron, <https://econdatascience.com>

Positive cases as a percent of total tests for COVID in the state of OK



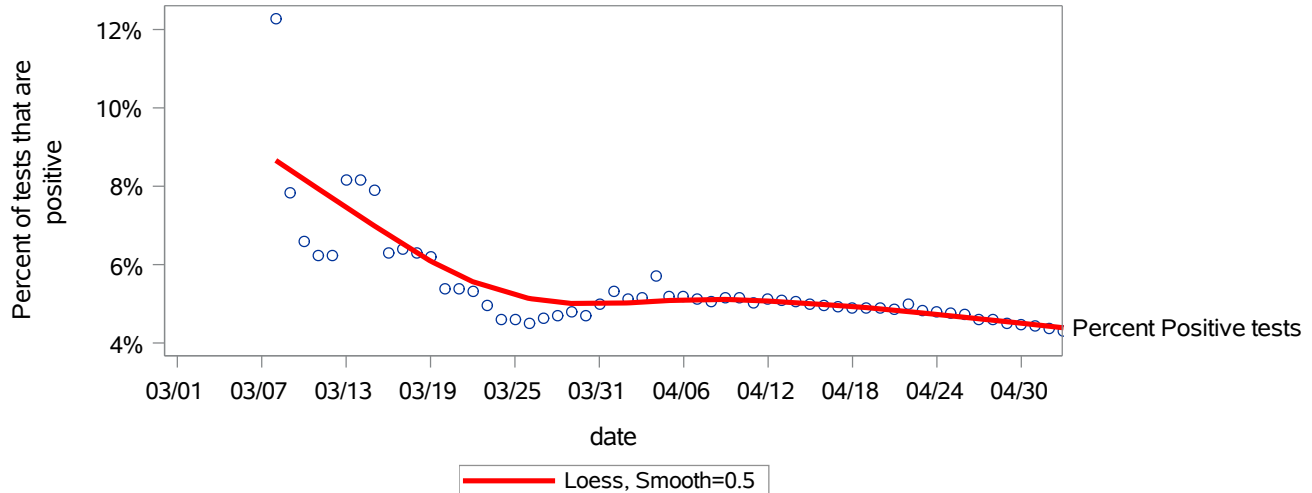
Source: The COVID Tracking Project. Data Accessed on '03may20'd at <https://covidtracking.com/data>
Created by Steven C. Myers, The University of Akron, <https://econdatascience.com>

Positive cases as a percent of total tests for COVID Total testing for COVID in the state of OK



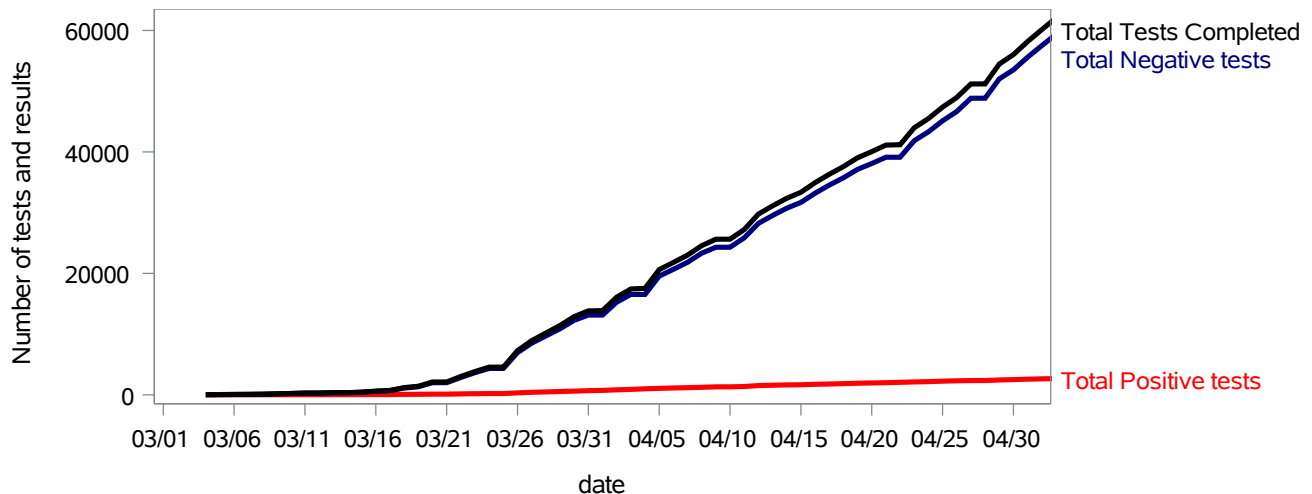
Source: The COVID Tracking Project. Data Accessed on '03may20'd at <https://covidtracking.com/data>
Created by Steven C. Myers, The University of Akron, <https://econdatascience.com>

Positive cases as a percent of total tests for COVID in the state of OR



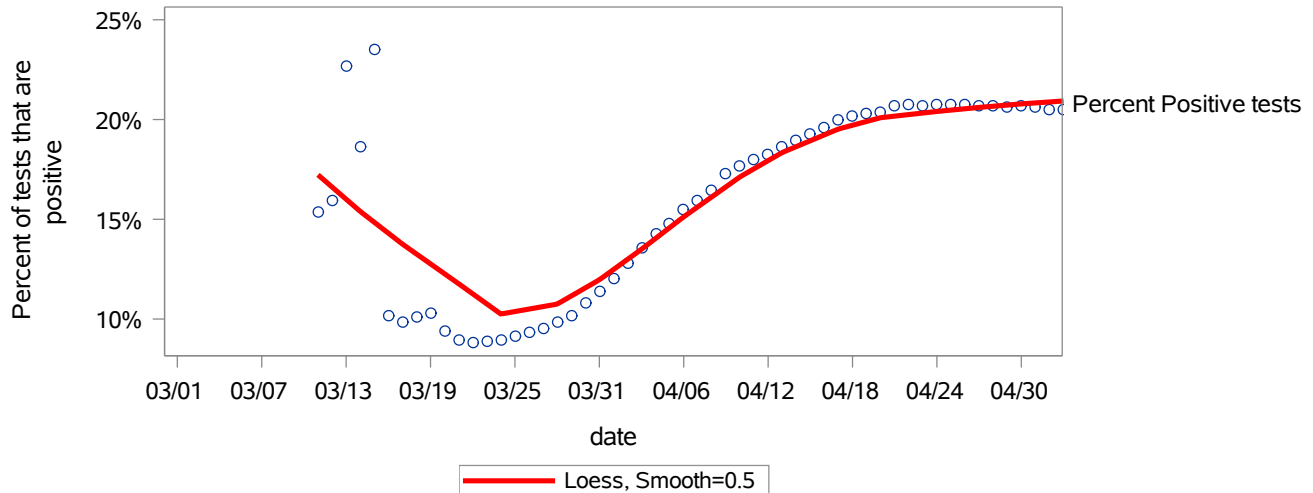
Source: The COVID Tracking Project. Data Accessed on '03may20'd at <https://covidtracking.com/data>
Created by Steven C. Myers, The University of Akron, <https://econdatascience.com>

Positive cases as a percent of total tests for COVID Total testing for COVID in the state of OR



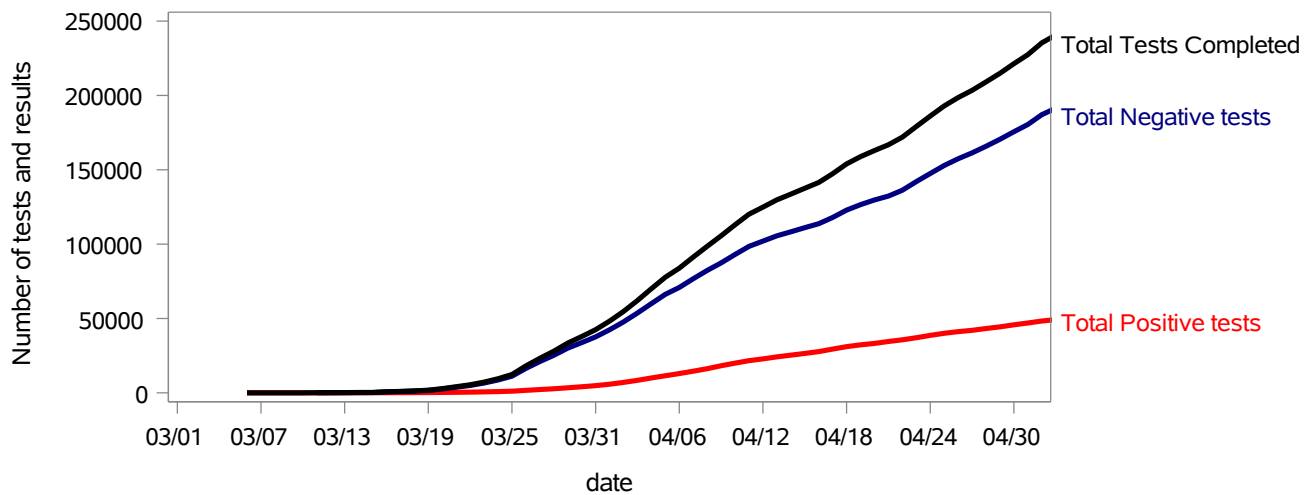
Source: The COVID Tracking Project. Data Accessed on '03may20'd at <https://covidtracking.com/data>
Created by Steven C. Myers, The University of Akron, <https://econdatascience.com>

Positive cases as a percent of total tests for COVID in the state of PA



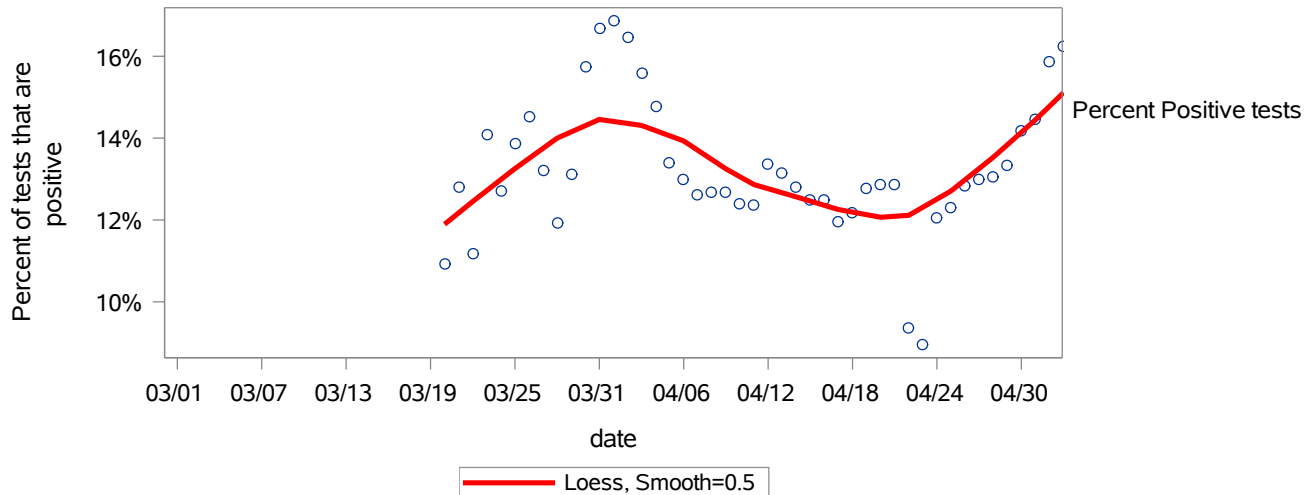
Source: The COVID Tracking Project. Data Accessed on '03may20'd at <https://covidtracking.com/data>
Created by Steven C. Myers, The University of Akron, <https://econdatascience.com>

Positive cases as a percent of total tests for COVID Total testing for COVID in the state of PA



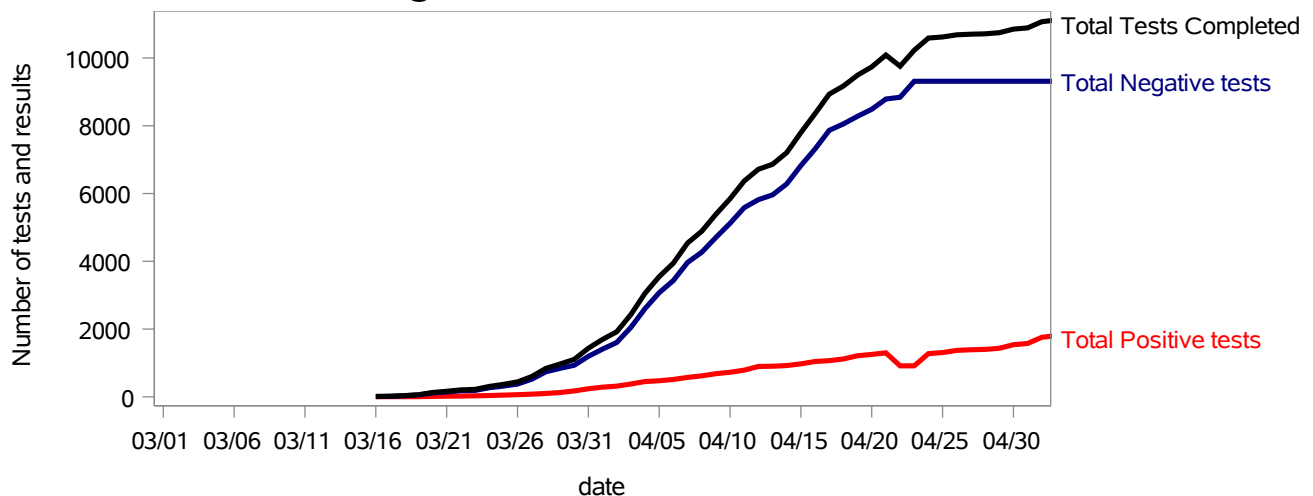
Source: The COVID Tracking Project. Data Accessed on '03may20'd at <https://covidtracking.com/data>
Created by Steven C. Myers, The University of Akron, <https://econdatascience.com>

Positive cases as a percent of total tests for COVID in the state of PR



Source: The COVID Tracking Project. Data Accessed on '03may20'd at <https://covidtracking.com/data>
 Created by Steven C. Myers, The University of Akron, <https://econdatascience.com>

Positive cases as a percent of total tests for COVID Total testing for COVID in the state of PR




Source: The COVID Tracking Project. Data Accessed on '03may20'd at <https://covidtracking.com/data>
 Created by Steven C. Myers, The University of Akron, <https://econdatascience.com>

Positive cases as a percent of total tests for COVID in the state of PW



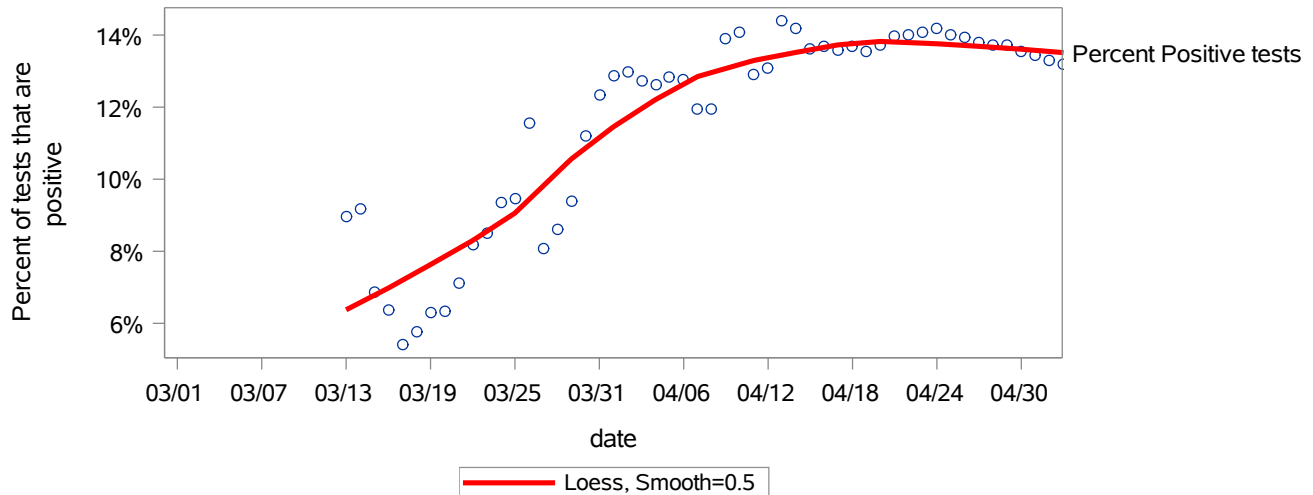
Source: The COVID Tracking Project. Data Accessed on '03may20'd at <https://covidtracking.com/data>
Created by Steven C. Myers, The University of Akron, <https://econdatascience.com>

Positive cases as a percent of total tests for COVID Total testing for COVID in the state of PW



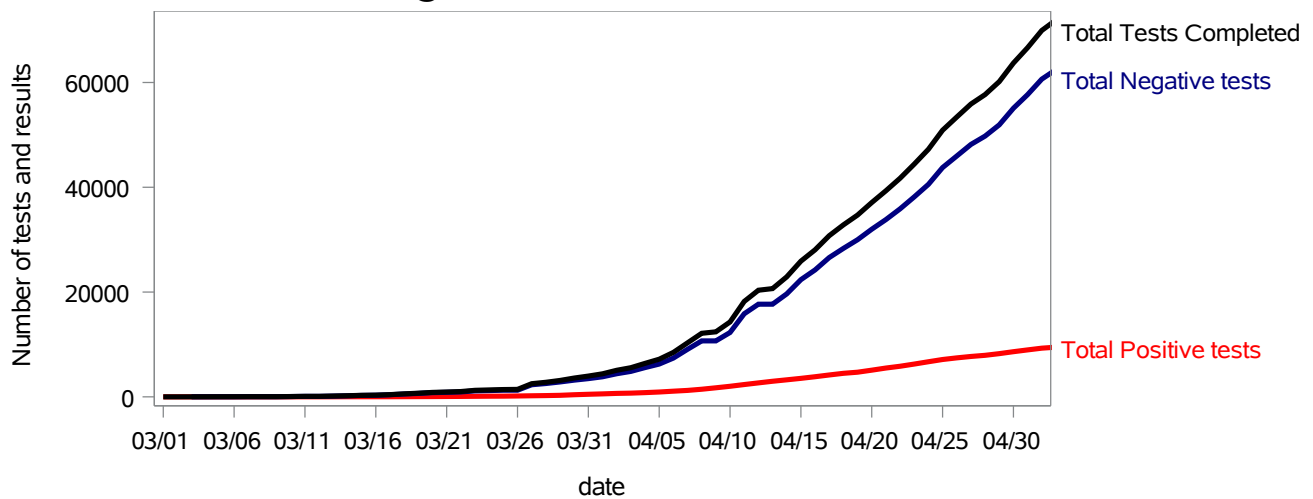
Source: The COVID Tracking Project. Data Accessed on '03may20'd at <https://covidtracking.com/data>
Created by Steven C. Myers, The University of Akron, <https://econdatascience.com>

Positive cases as a percent of total tests for COVID in the state of RI



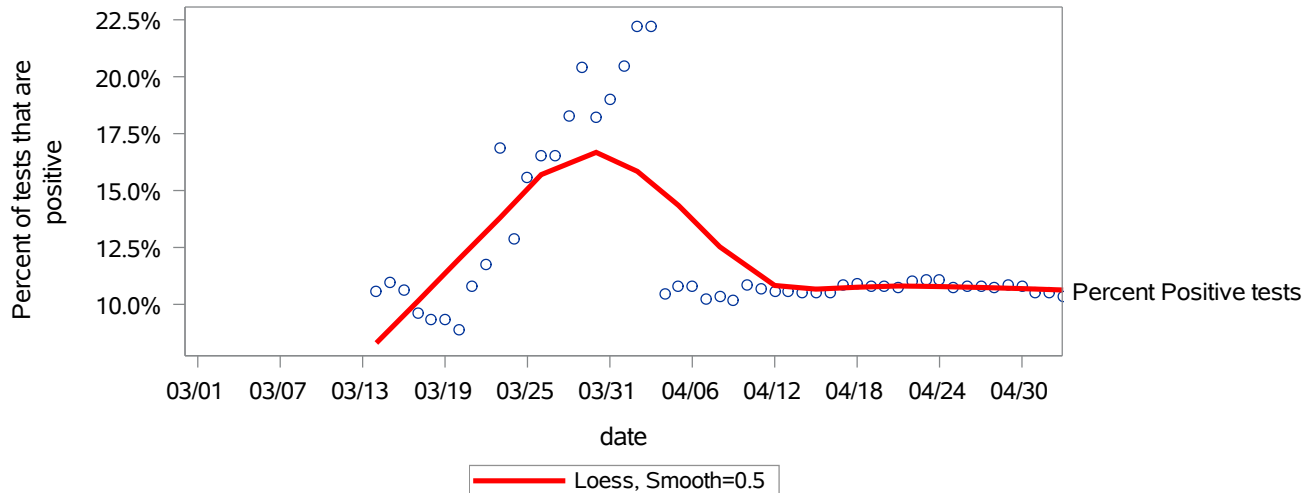
Source: The COVID Tracking Project. Data Accessed on '03may20'd at <https://covidtracking.com/data>
 Created by Steven C. Myers, The University of Akron, <https://econdatascience.com>

Positive cases as a percent of total tests for COVID Total testing for COVID in the state of RI



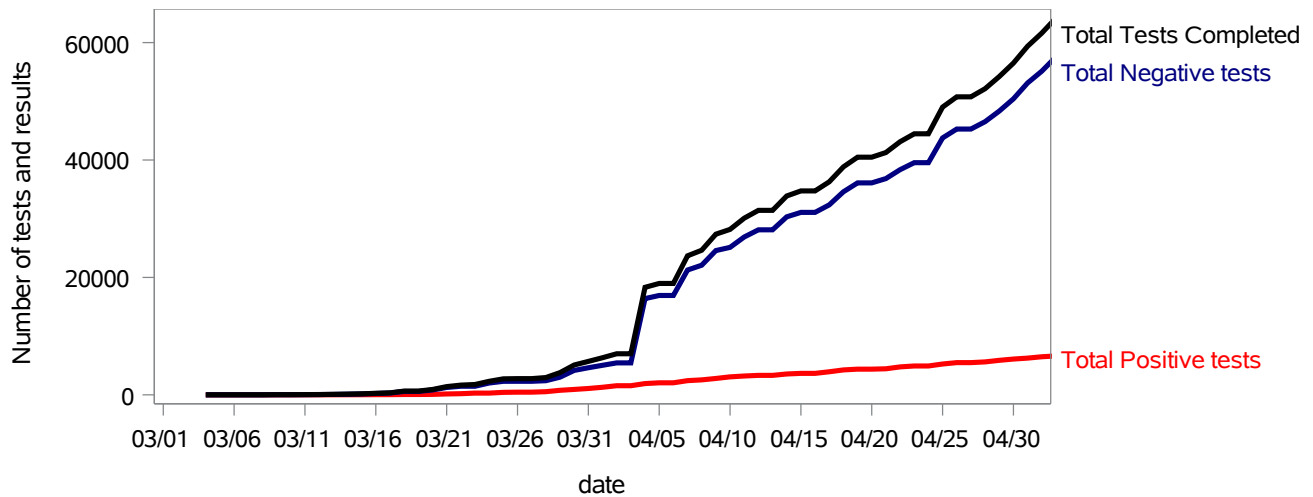
Source: The COVID Tracking Project. Data Accessed on '03may20'd at <https://covidtracking.com/data>
 Created by Steven C. Myers, The University of Akron, <https://econdatascience.com>

Positive cases as a percent of total tests for COVID in the state of SC



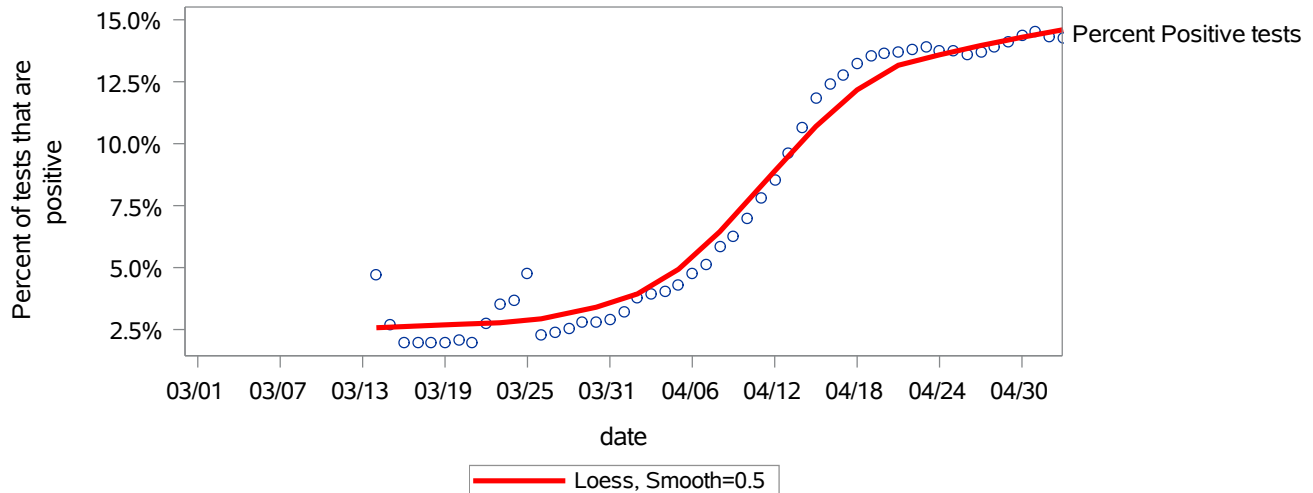
Source: The COVID Tracking Project. Data Accessed on '03may20'd at <https://covidtracking.com/data>
 Created by Steven C. Myers, The University of Akron, <https://econdatascience.com>

Positive cases as a percent of total tests for COVID Total testing for COVID in the state of SC



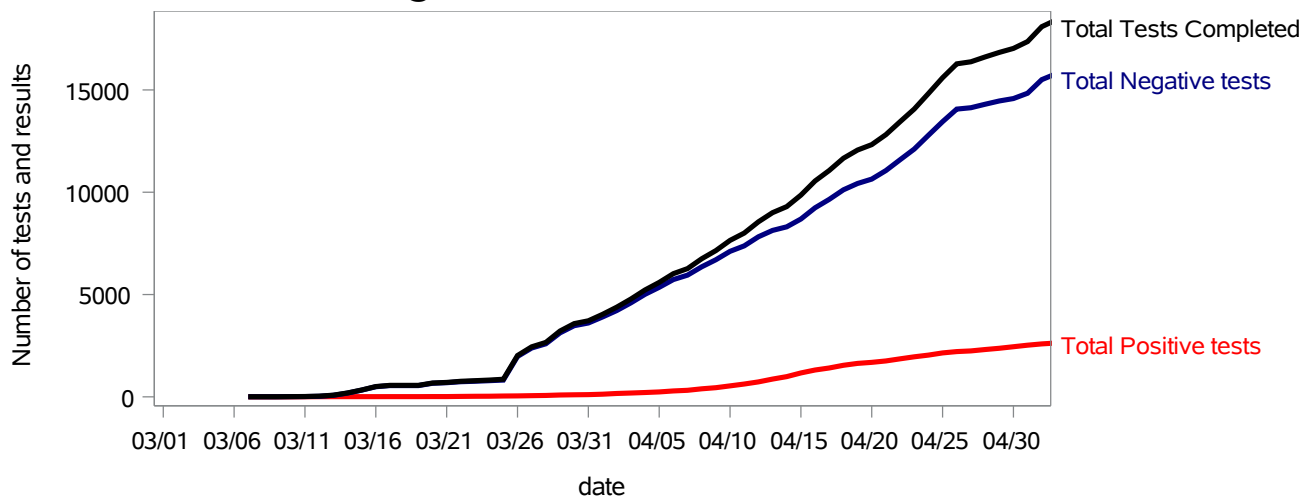
Source: The COVID Tracking Project. Data Accessed on '03may20'd at <https://covidtracking.com/data>
 Created by Steven C. Myers, The University of Akron, <https://econdatascience.com>

Positive cases as a percent of total tests for COVID in the state of SD



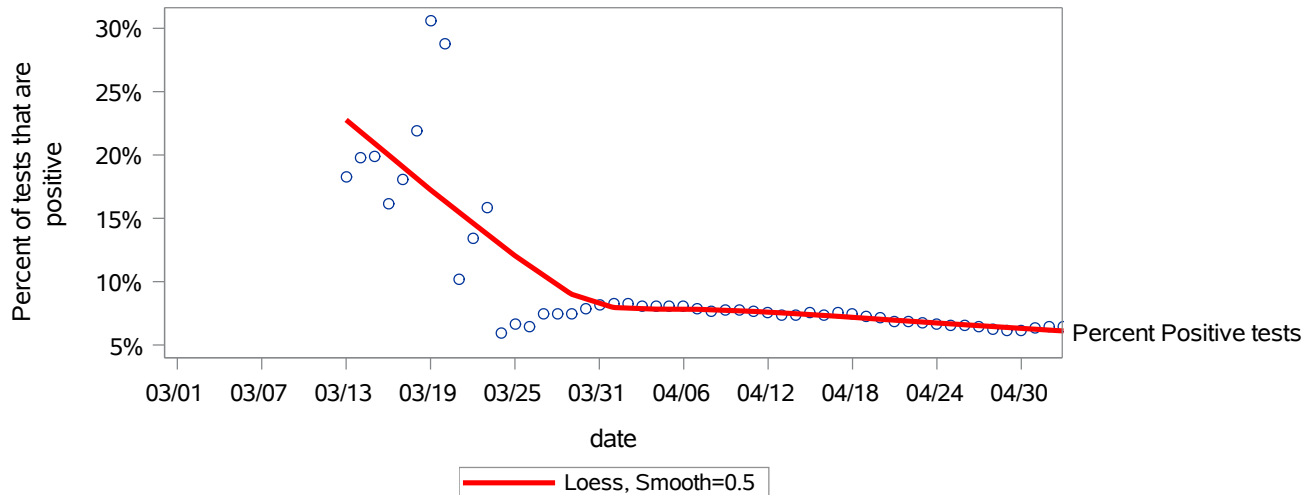
Source: The COVID Tracking Project. Data Accessed on '03may20'd at <https://covidtracking.com/data>
Created by Steven C. Myers, The University of Akron, <https://econdatascience.com>

Positive cases as a percent of total tests for COVID Total testing for COVID in the state of SD



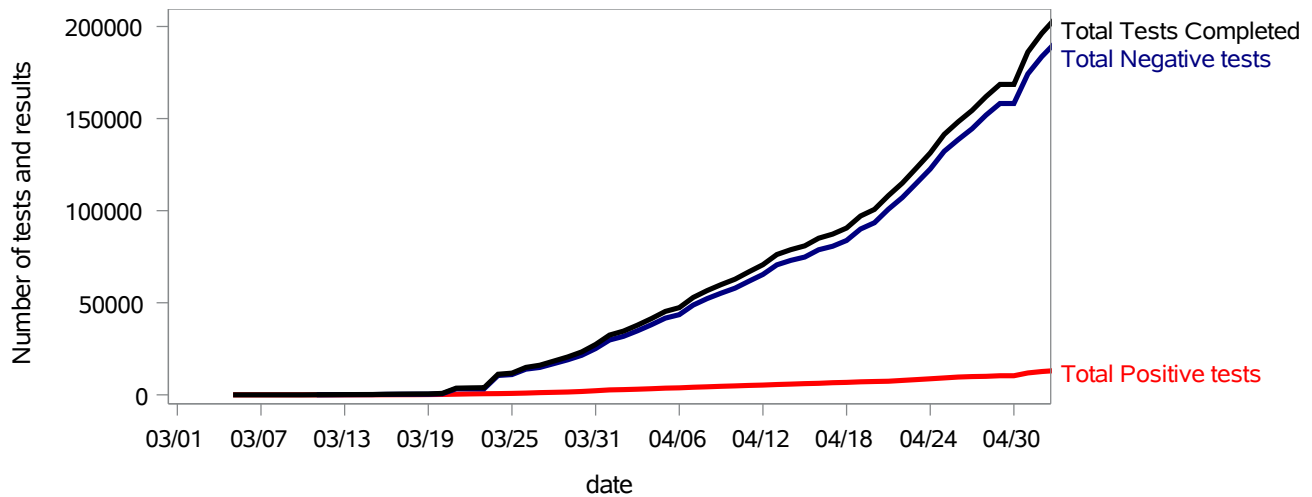
Source: The COVID Tracking Project. Data Accessed on '03may20'd at <https://covidtracking.com/data>
Created by Steven C. Myers, The University of Akron, <https://econdatascience.com>

Positive cases as a percent of total tests for COVID in the state of TN



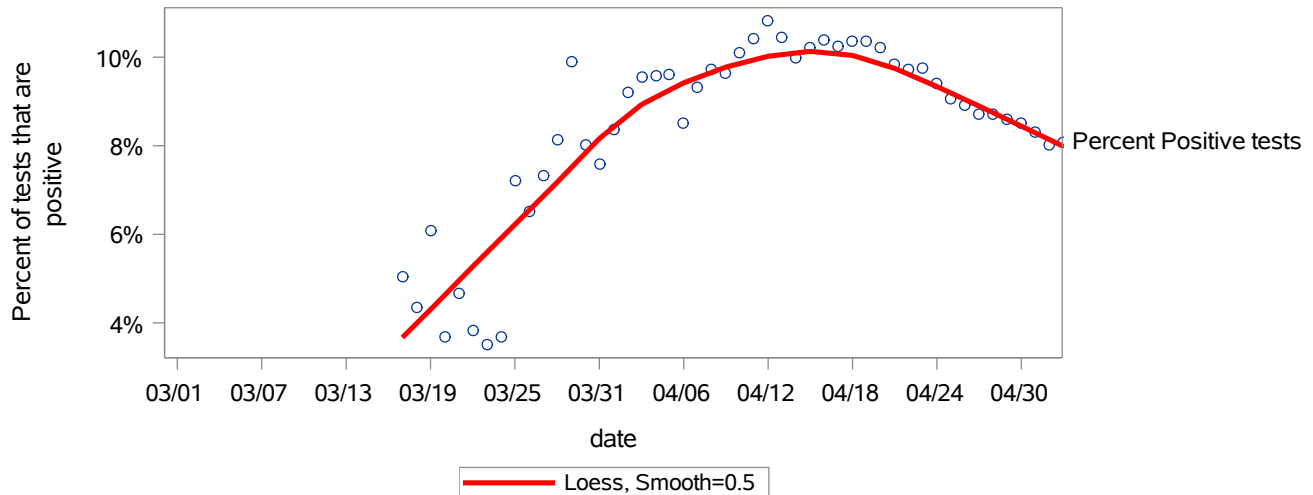
Source: The COVID Tracking Project. Data Accessed on '03may20'd at <https://covidtracking.com/data>
 Created by Steven C. Myers, The University of Akron, <https://econdatascience.com>

Positive cases as a percent of total tests for COVID Total testing for COVID in the state of TN



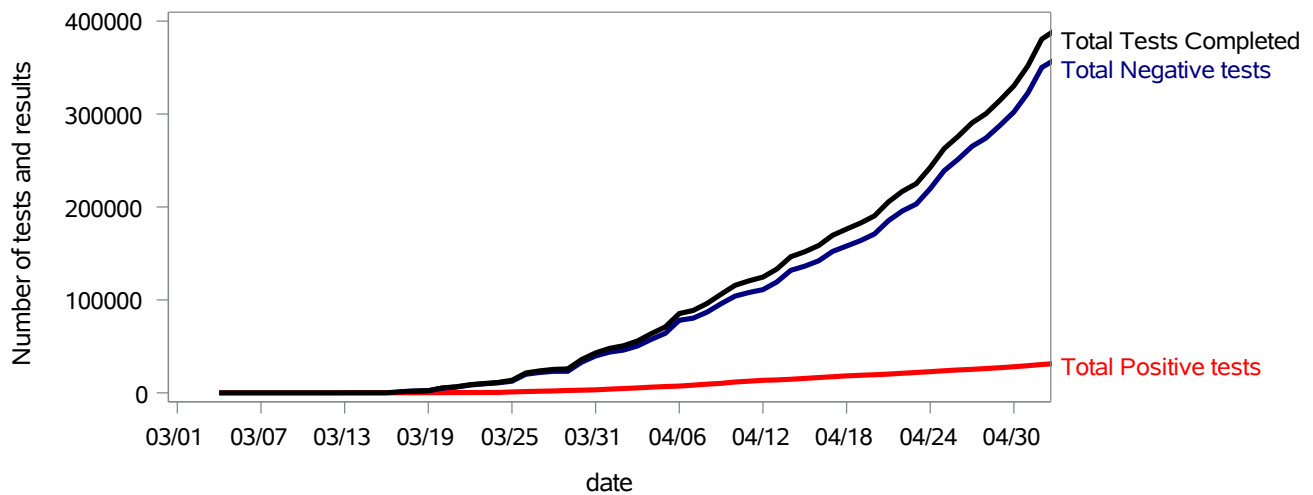
Source: The COVID Tracking Project. Data Accessed on '03may20'd at <https://covidtracking.com/data>
 Created by Steven C. Myers, The University of Akron, <https://econdatascience.com>

Positive cases as a percent of total tests for COVID in the state of TX



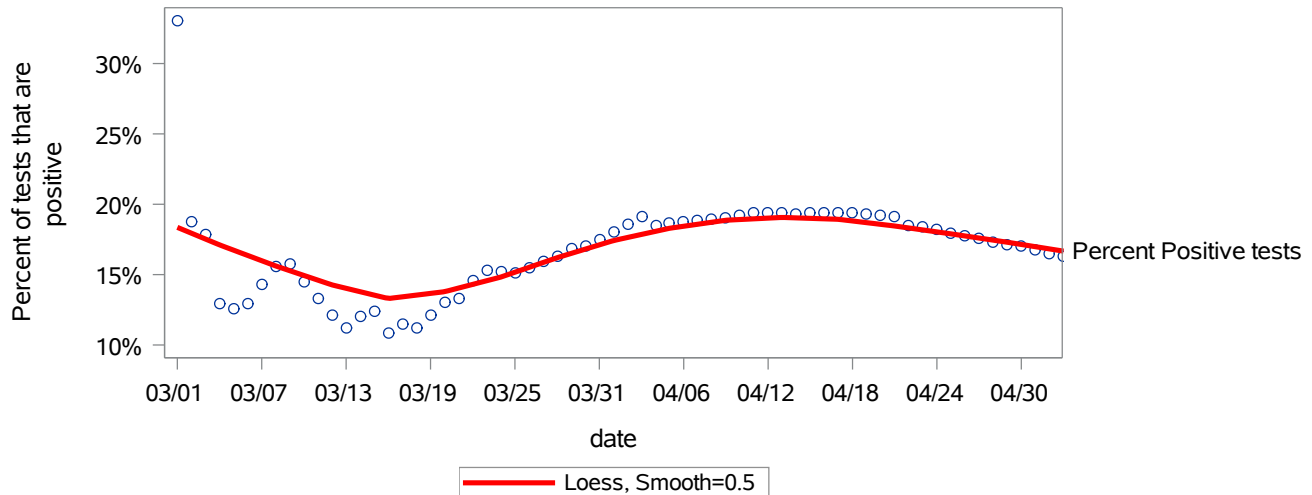
Source: The COVID Tracking Project. Data Accessed on '03may20'd at <https://covidtracking.com/data>
 Created by Steven C. Myers, The University of Akron, <https://econdatascience.com>

Positive cases as a percent of total tests for COVID Total testing for COVID in the state of TX



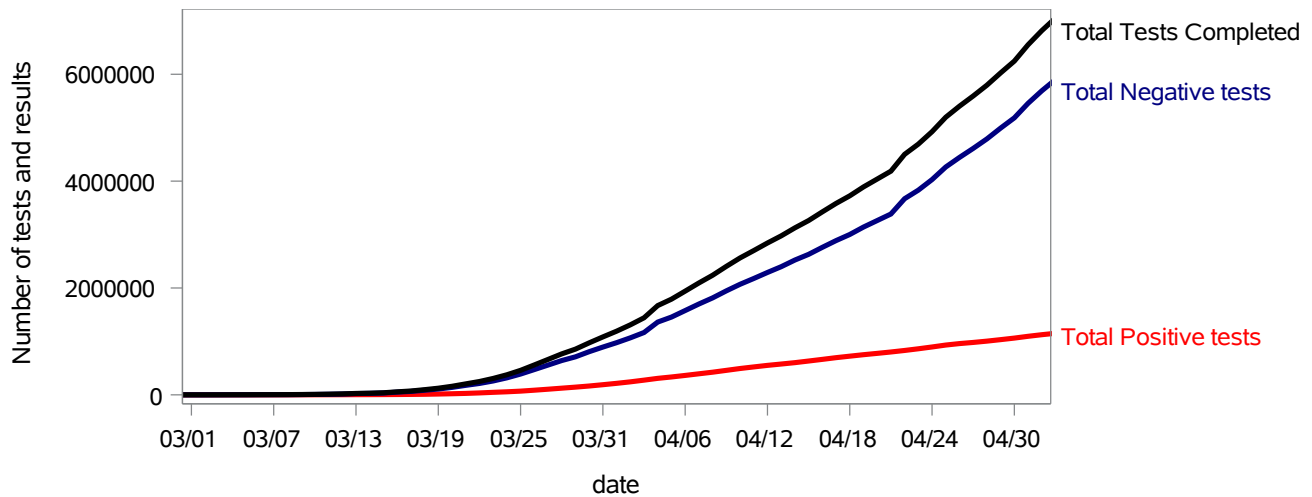
Source: The COVID Tracking Project. Data Accessed on '03may20'd at <https://covidtracking.com/data>
 Created by Steven C. Myers, The University of Akron, <https://econdatascience.com>

Positive cases as a percent of total tests for COVID in the state of US



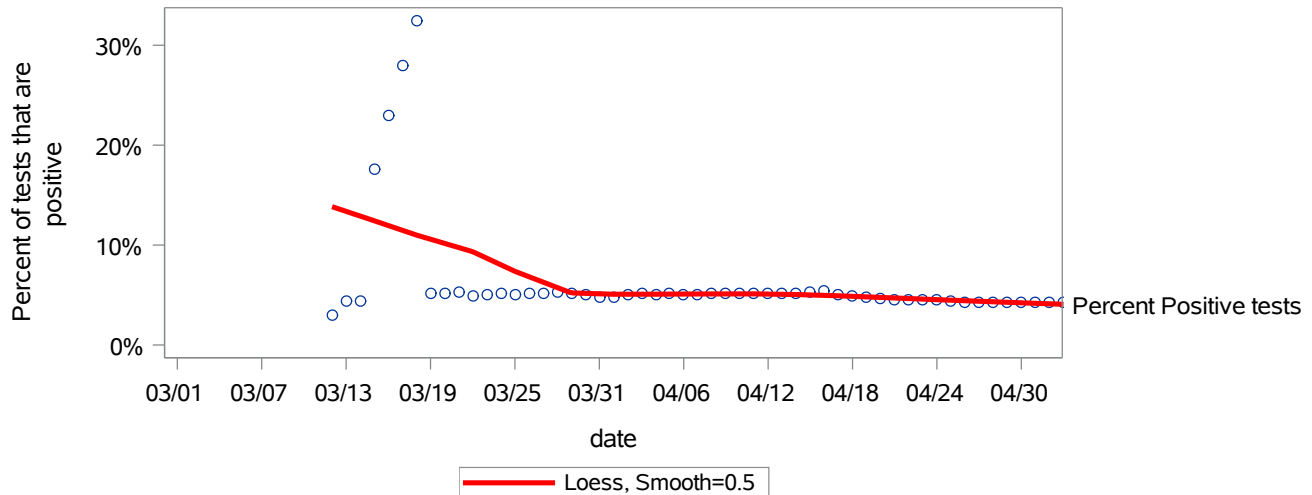
Source: The COVID Tracking Project. Data Accessed on '03may20'd at <https://covidtracking.com/data>
Created by Steven C. Myers, The University of Akron, <https://econdatascience.com>

Positive cases as a percent of total tests for COVID Total testing for COVID in the state of US



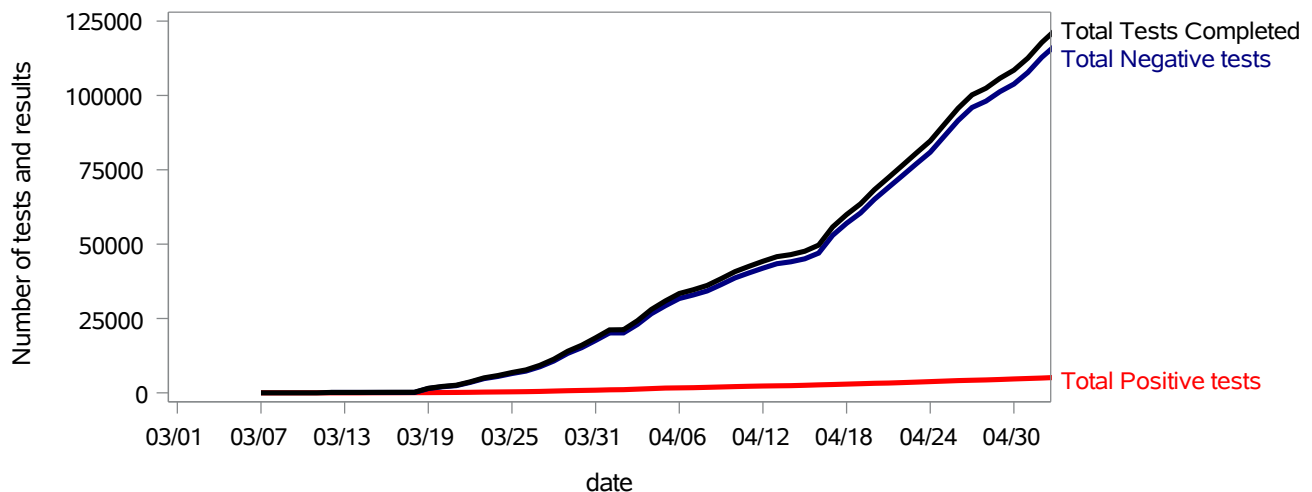
Source: The COVID Tracking Project. Data Accessed on '03may20'd at <https://covidtracking.com/data>
Created by Steven C. Myers, The University of Akron, <https://econdatascience.com>

Positive cases as a percent of total tests for COVID in the state of UT



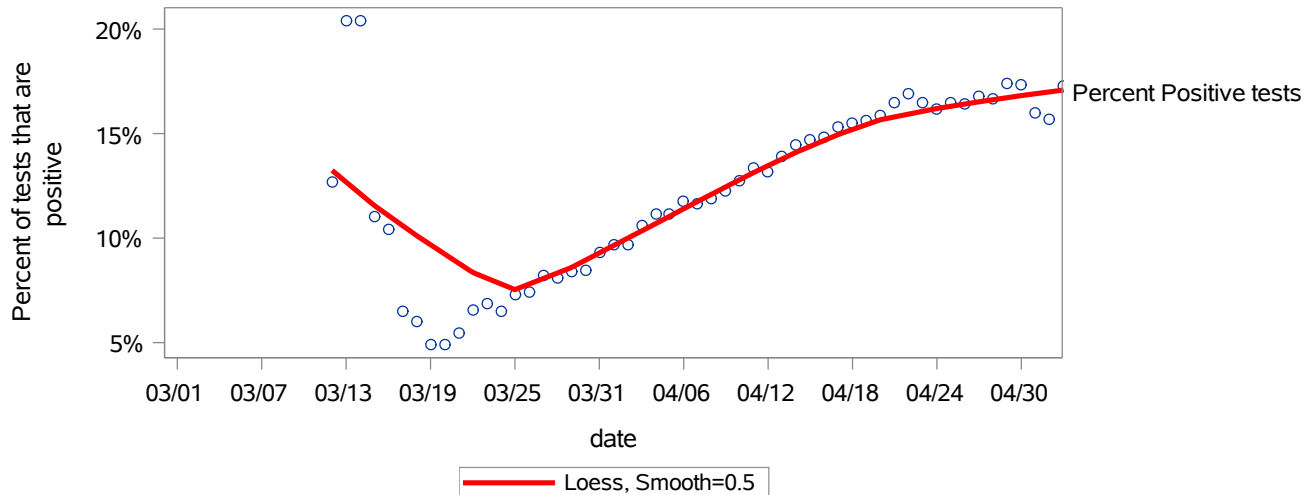
Source: The COVID Tracking Project. Data Accessed on '03may20'd at <https://covidtracking.com/data>
Created by Steven C. Myers, The University of Akron, <https://econdatascience.com>

Positive cases as a percent of total tests for COVID Total testing for COVID in the state of UT



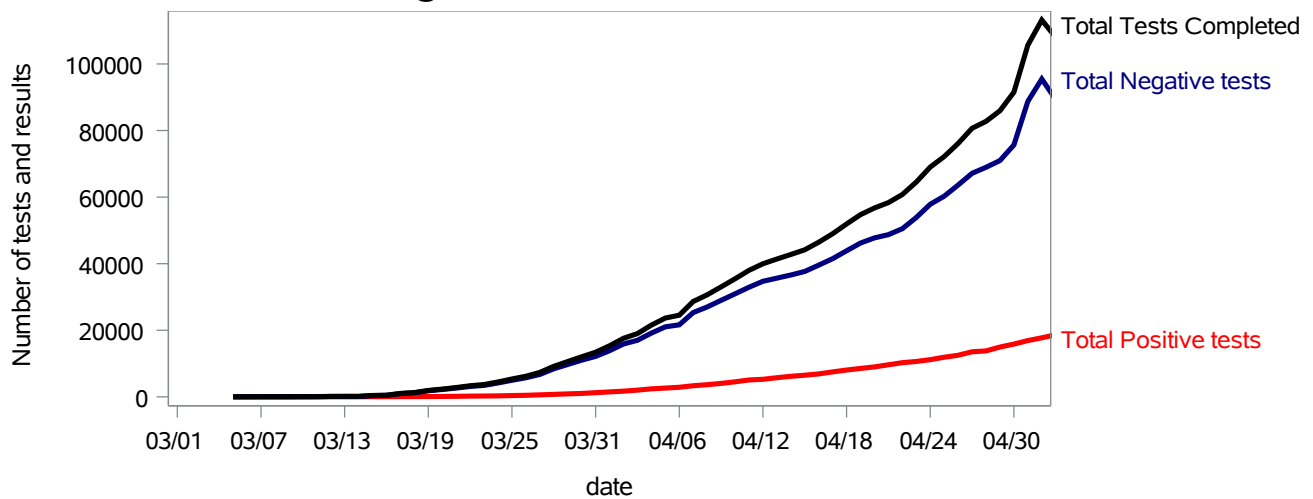
Source: The COVID Tracking Project. Data Accessed on '03may20'd at <https://covidtracking.com/data>
Created by Steven C. Myers, The University of Akron, <https://econdatascience.com>

Positive cases as a percent of total tests for COVID in the state of VA



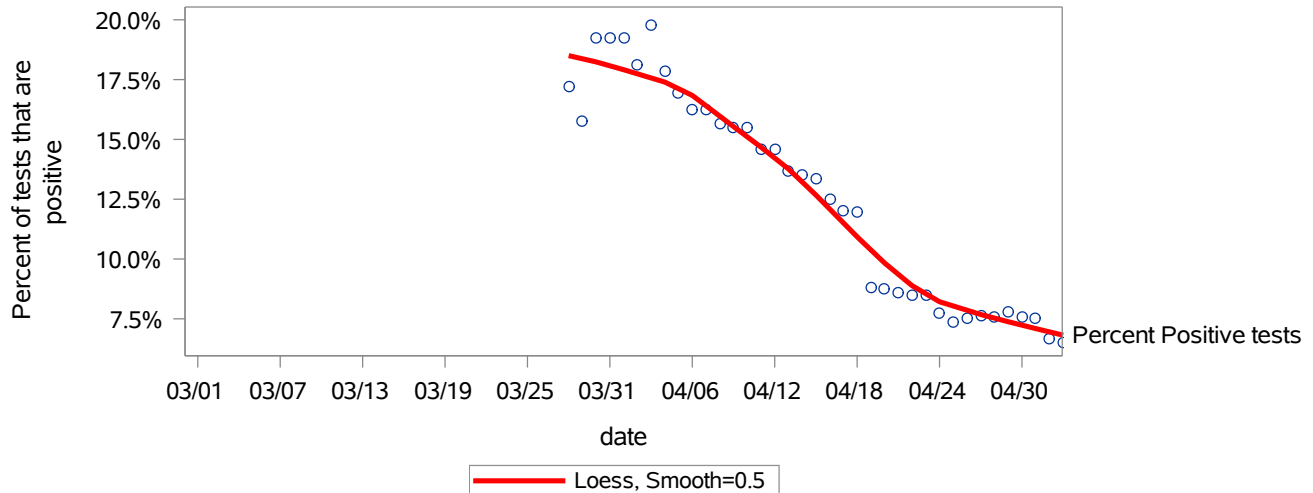
Source: The COVID Tracking Project. Data Accessed on '03may20'd at <https://covidtracking.com/data>
Created by Steven C. Myers, The University of Akron, <https://econdatascience.com>

Positive cases as a percent of total tests for COVID Total testing for COVID in the state of VA



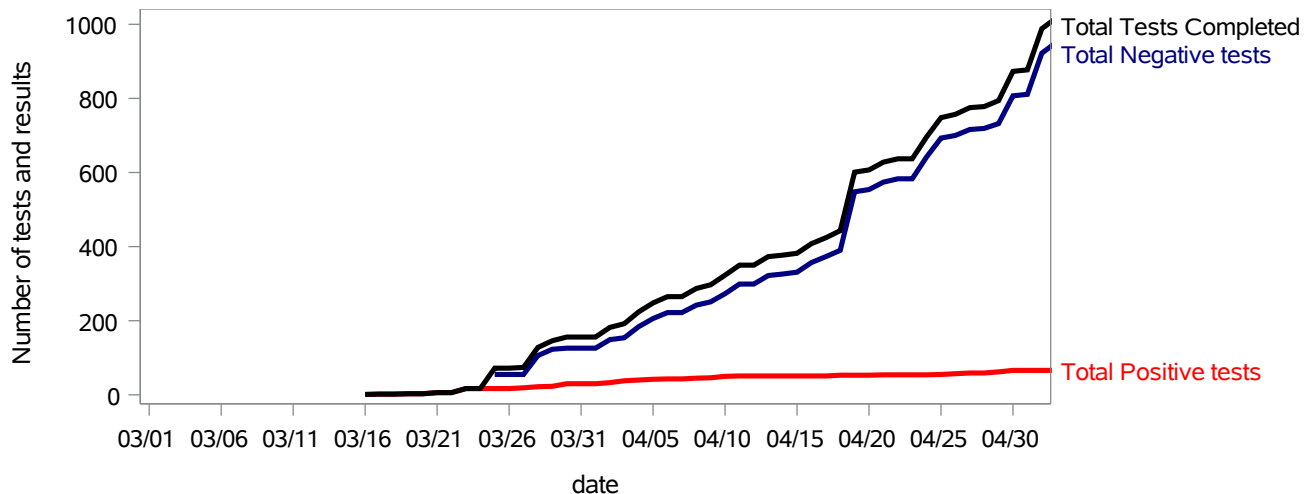
Source: The COVID Tracking Project. Data Accessed on '03may20'd at <https://covidtracking.com/data>
Created by Steven C. Myers, The University of Akron, <https://econdatascience.com>

Positive cases as a percent of total tests for COVID in the state of VI



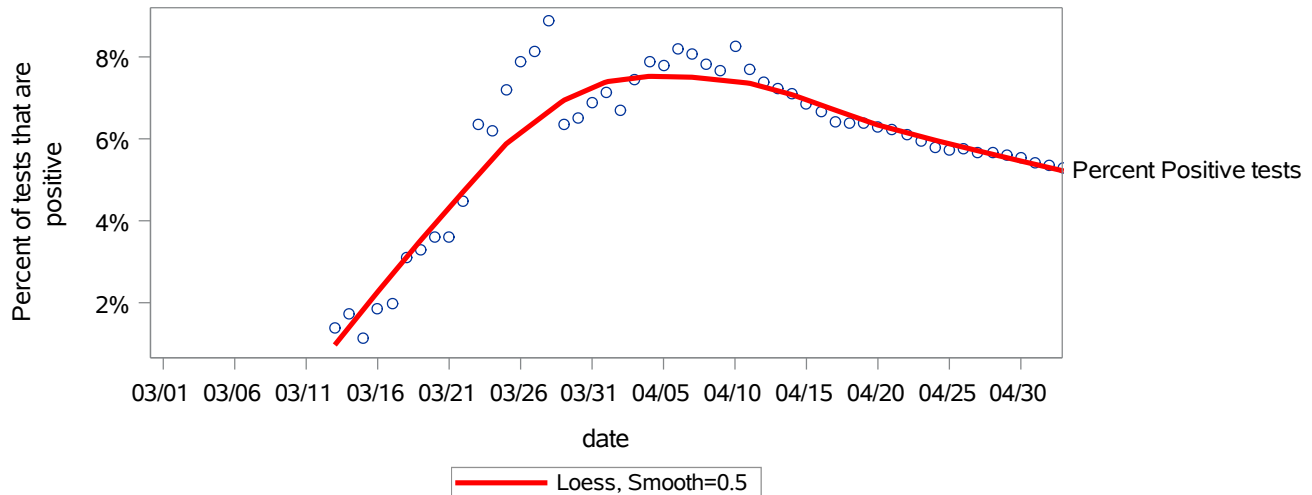
Source: The COVID Tracking Project. Data Accessed on '03may20'd at <https://covidtracking.com/data>
Created by Steven C. Myers, The University of Akron, <https://econdatascience.com>

Positive cases as a percent of total tests for COVID Total testing for COVID in the state of VI



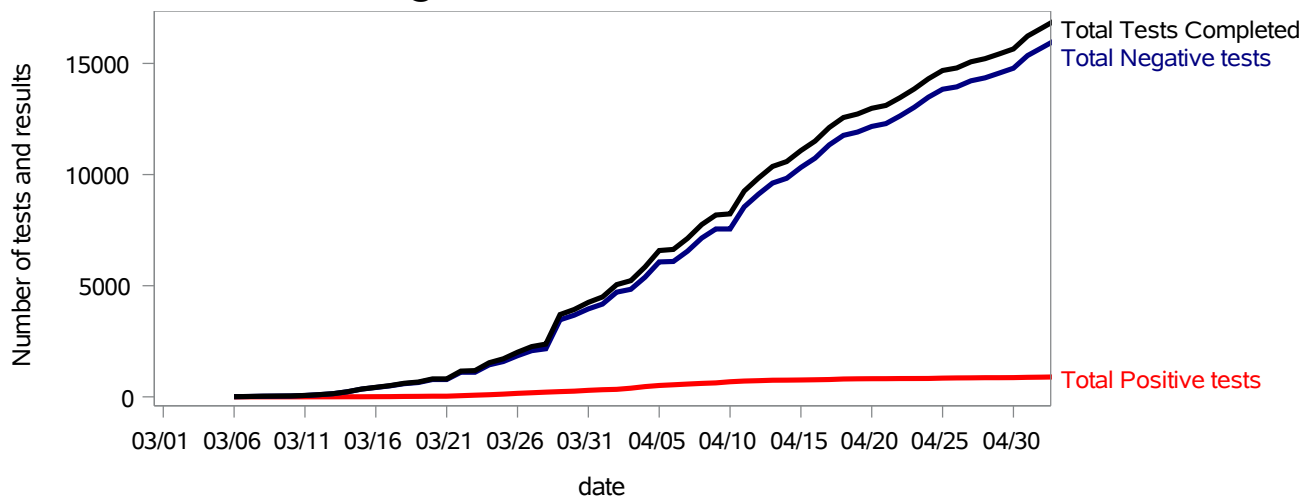
Source: The COVID Tracking Project. Data Accessed on '03may20'd at <https://covidtracking.com/data>
Created by Steven C. Myers, The University of Akron, <https://econdatascience.com>

Positive cases as a percent of total tests for COVID in the state of VT



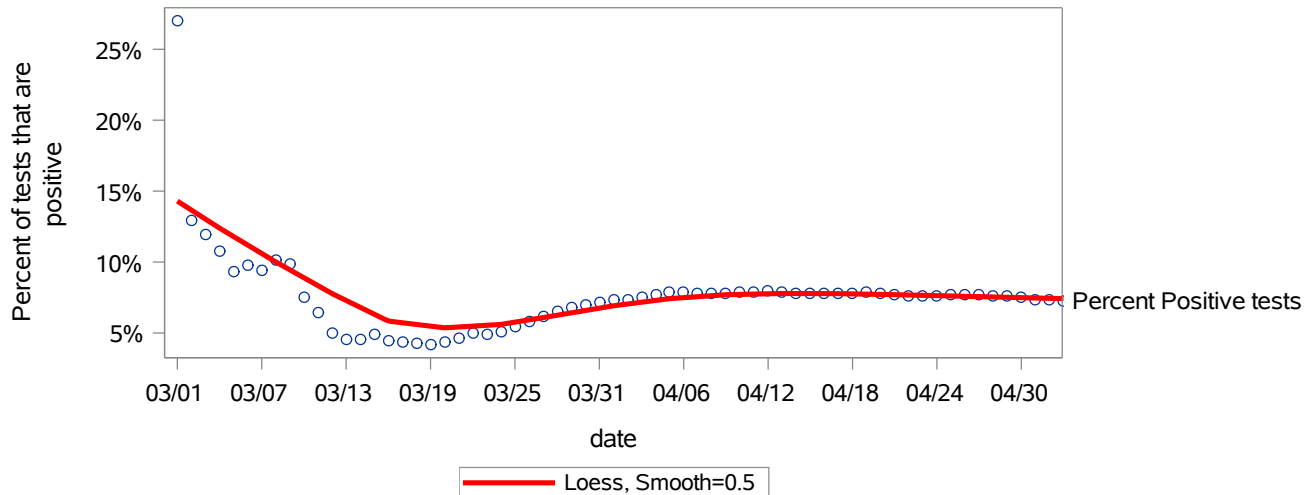
Source: The COVID Tracking Project. Data Accessed on '03may20'd at <https://covidtracking.com/data>
Created by Steven C. Myers, The University of Akron, <https://econdatascience.com>

Positive cases as a percent of total tests for COVID Total testing for COVID in the state of VT



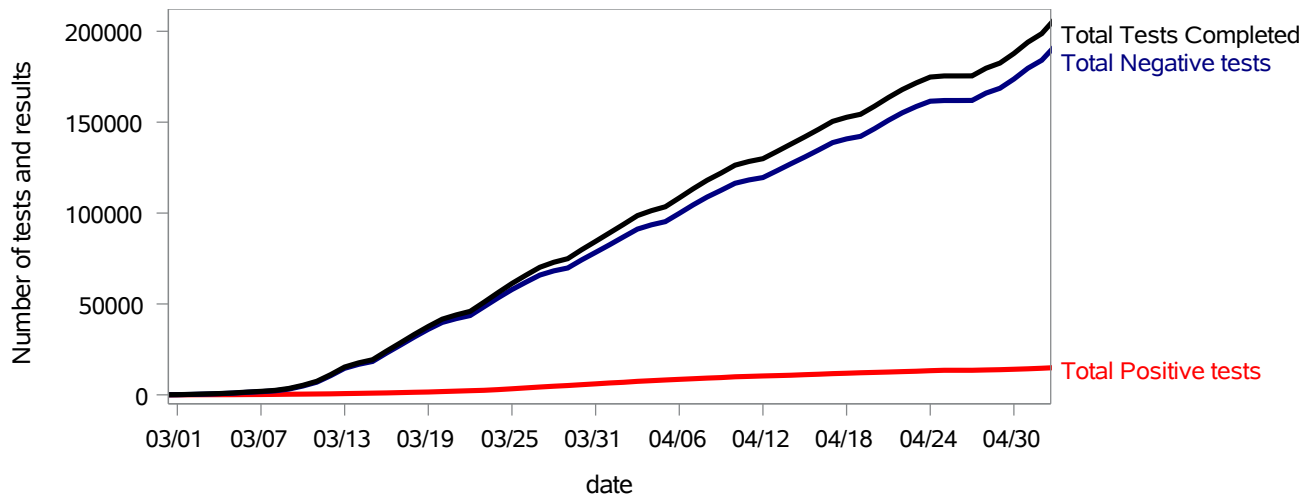
Source: The COVID Tracking Project. Data Accessed on '03may20'd at <https://covidtracking.com/data>
Created by Steven C. Myers, The University of Akron, <https://econdatascience.com>

Positive cases as a percent of total tests for COVID in the state of WA



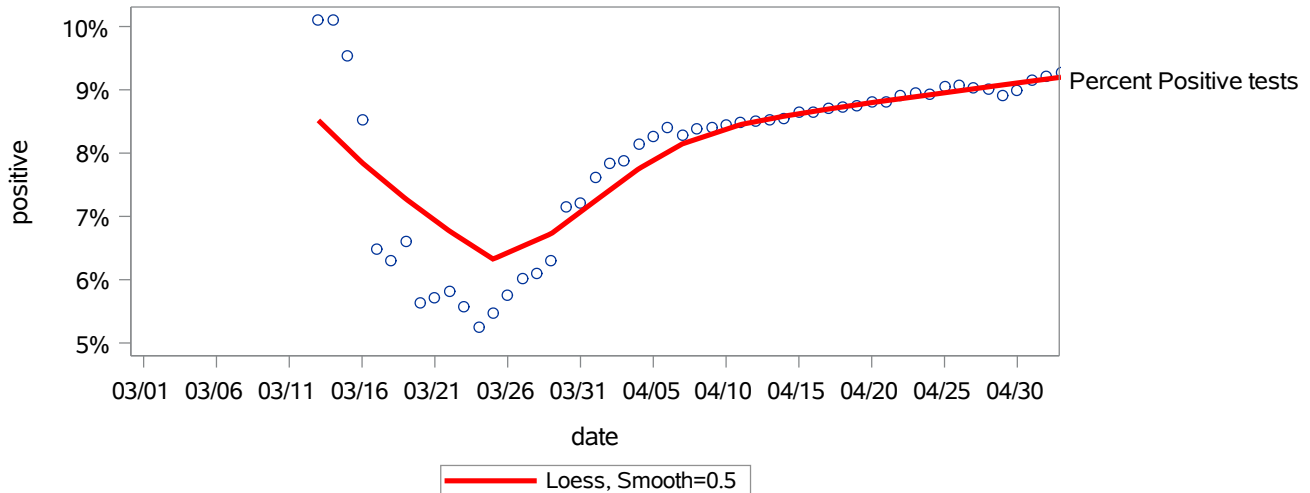
Source: The COVID Tracking Project. Data Accessed on '03may20'd at <https://covidtracking.com/data>
 Created by Steven C. Myers, The University of Akron, <https://econdatascience.com>

Positive cases as a percent of total tests for COVID Total testing for COVID in the state of WA



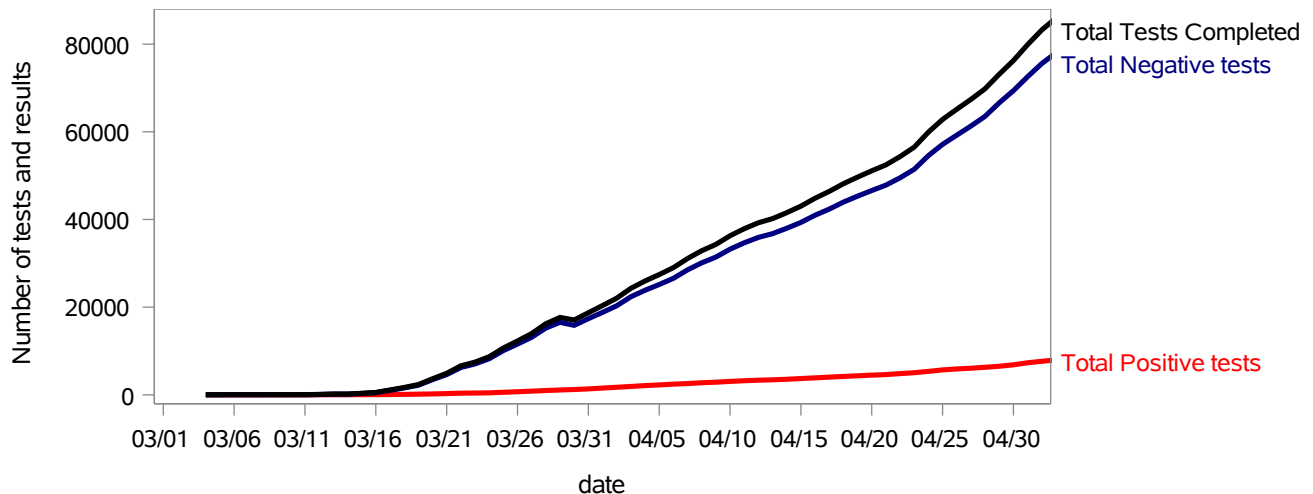
Source: The COVID Tracking Project. Data Accessed on '03may20'd at <https://covidtracking.com/data>
 Created by Steven C. Myers, The University of Akron, <https://econdatascience.com>

Positive cases as a percent of total tests for COVID in the state of WI



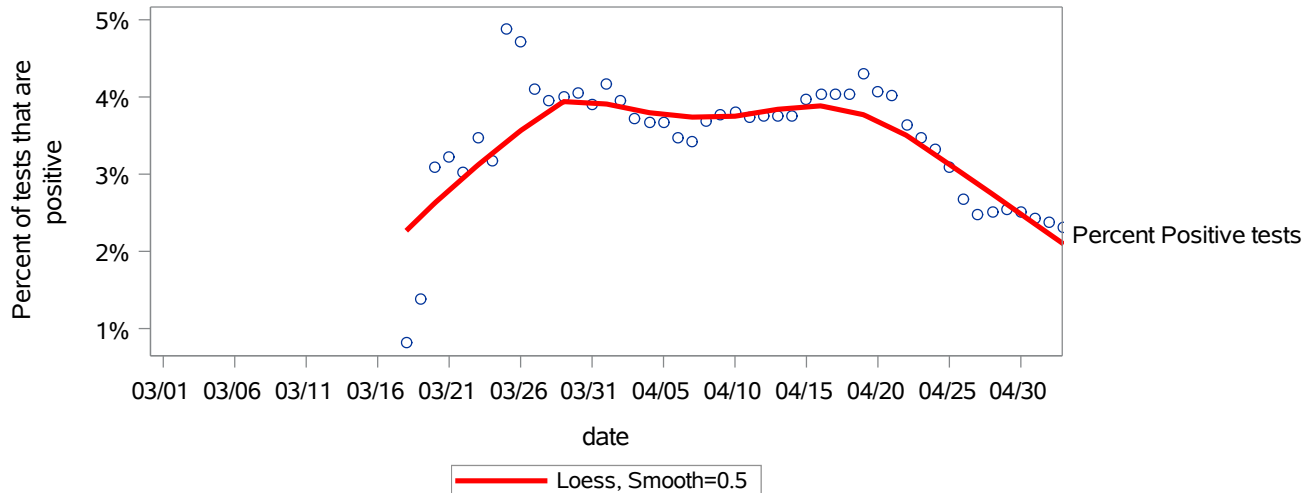
Source: The COVID Tracking Project. Data Accessed on '03may20'd at <https://covidtracking.com/data>
Created by Steven C. Myers, The University of Akron, <https://econdatascience.com>

Positive cases as a percent of total tests for COVID Total testing for COVID in the state of WI



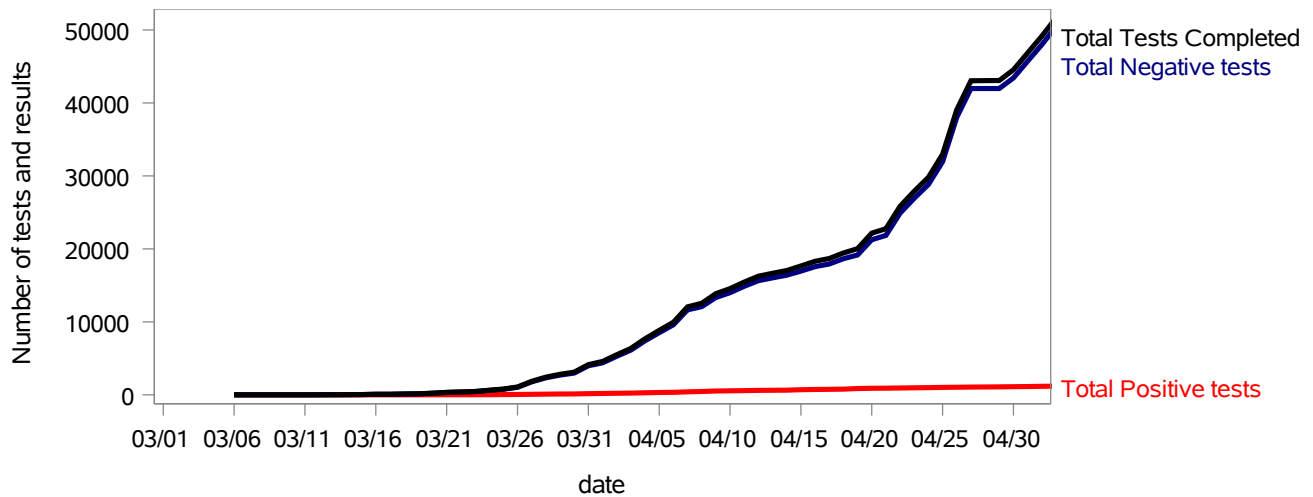
Source: The COVID Tracking Project. Data Accessed on '03may20'd at <https://covidtracking.com/data>
Created by Steven C. Myers, The University of Akron, <https://econdatascience.com>

Positive cases as a percent of total tests for COVID in the state of WV



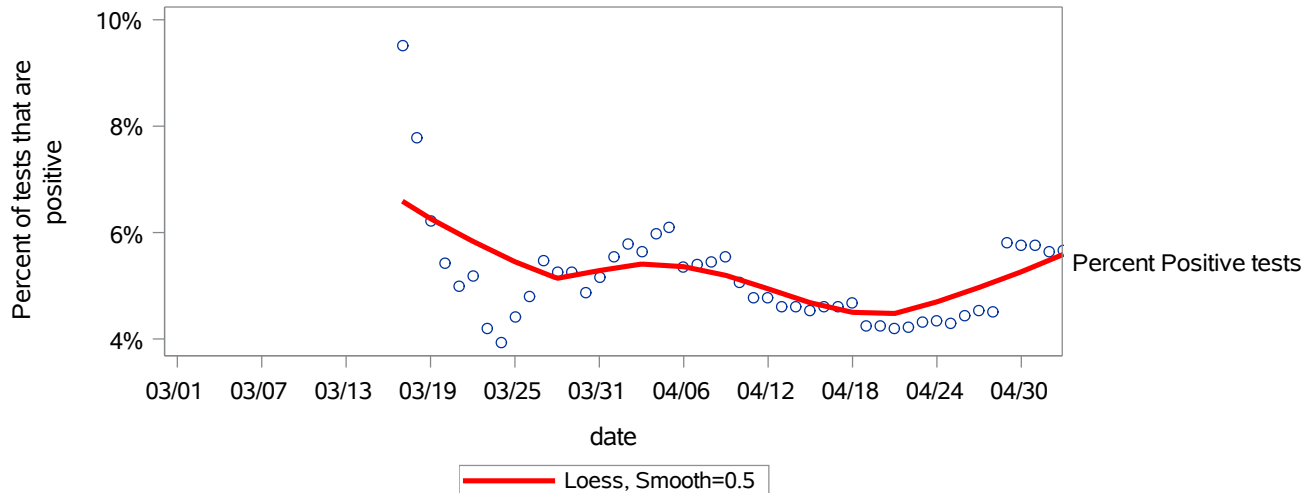
Source: The COVID Tracking Project. Data Accessed on '03may20'd at <https://covidtracking.com/data>
 Created by Steven C. Myers, The University of Akron, <https://econdatascience.com>

Positive cases as a percent of total tests for COVID Total testing for COVID in the state of WV



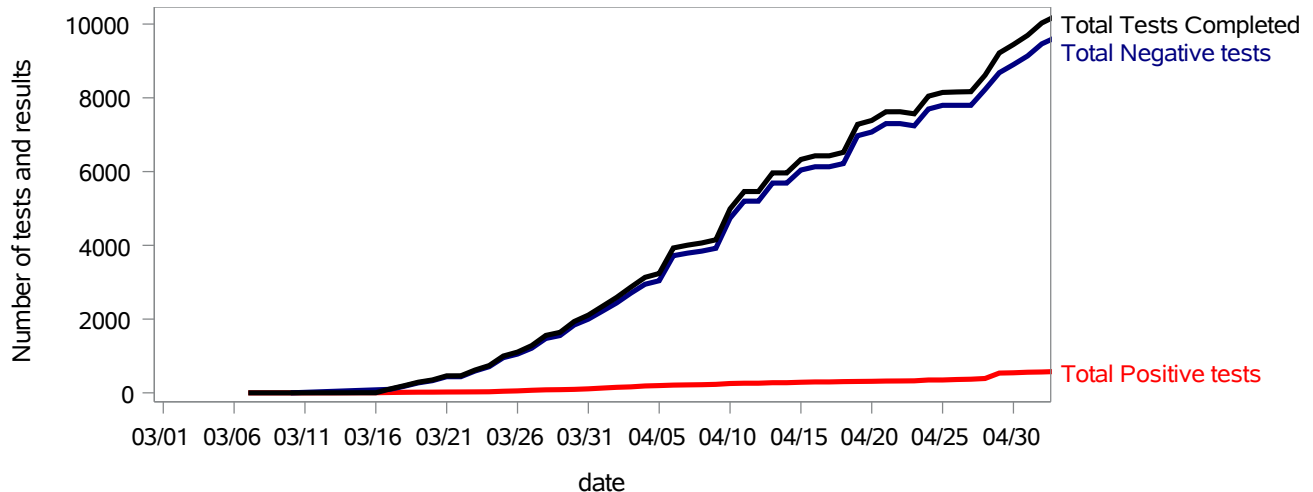
Source: The COVID Tracking Project. Data Accessed on '03may20'd at <https://covidtracking.com/data>
 Created by Steven C. Myers, The University of Akron, <https://econdatascience.com>

Positive cases as a percent of total tests for COVID in the state of WY



Source: The COVID Tracking Project. Data Accessed on '03may20'd at <https://covidtracking.com/data>
Created by Steven C. Myers, The University of Akron, <https://econdatascience.com>

Positive cases as a percent of total tests for COVID Total testing for COVID in the state of WY



Source: The COVID Tracking Project. Data Accessed on '03may20'd at <https://covidtracking.com/data>
Created by Steven C. Myers, The University of Akron, <https://econdatascience.com>

Positive cases as a percent of total tests for COVID in the state of

Source: The COVID Tracking Project. Data Accessed on '03may20'd at <https://covidtracking.com/data>
Created by Steven C. Myers, The University of Akron, <https://econdatascience.com>

Positive cases as a percent of total tests for COVID Total testing for COVID in the state of

Source: The COVID Tracking Project. Data Accessed on '03may20'd at <https://covidtracking.com/data>
Created by Steven C. Myers, The University of Akron, <https://econdatascience.com>

state_type=State BEA_region=Far West

state_name	date	totalTestResults	positive	percent_positive	death	deathrate_cases
Nevada	05/01/2020	43,595	5,227	12%	243	4.6%
California	05/01/2020	654,985	50,442	7.7%	2,073	4.1%
Washington	05/01/2020	193,981	14,327	7.4%	814	5.7%
Oregon	05/01/2020	58,176	2,579	4.4%	104	4.0%
Hawaii	05/01/2020	31,094	618	2.0%	16	2.6%
Alaska	05/01/2020	20,325	364	1.8%	9	2.5%

Positive cases as a percent of total tests for COVID States and Territories

state_type=State BEA_region=Great Lakes

state_name	date	totalTestResults	positive	percent_positive	death	deathrate_cases
Michigan	05/01/2020	190,505	42,356	22%	3,866	9.1%
Illinois	05/01/2020	284,688	56,055	20%	2,457	4.4%
Indiana	05/01/2020	99,639	18,630	19%	1,175	6.3%
Ohio	05/01/2020	140,506	18,743	13%	1,002	5.3%
Wisconsin	05/01/2020	79,880	7,314	9.2%	327	4.5%

state_type=State BEA_region=Mideast

state_name	date	totalTestResults	positive	percent_positive	death	deathrate_cases
New Jersey	05/01/2020	256,545	121,190	47%	7,538	6.2%
New York	05/01/2020	927,438	308,314	33%	18,610	6.0%
District of Columbia	05/01/2020	21,135	4,658	22%	231	5.0%
Delaware	05/01/2020	22,585	4,918	22%	159	3.2%
Pennsylvania	05/01/2020	227,448	46,971	21%	2,354	5.0%
Maryland	05/01/2020	120,983	23,472	19%	1,192	5.1%

state_type=State BEA_region=New England

state_name	date	totalTestResults	positive	percent_positive	death	deathrate_cases
Connecticut	05/01/2020	100,257	28,764	29%	2,339	8.1%
Massachusetts	05/01/2020	289,636	64,311	22%	3,716	5.8%
Rhode Island	05/01/2020	66,648	8,962	13%	279	3.1%
New Hampshire	05/01/2020	22,049	2,146	9.7%	72	3.4%
Maine	05/01/2020	20,669	1,123	5.4%	55	4.9%
Vermont	05/01/2020	16,233	879	5.4%	50	5.7%

state_type=State BEA_region=Plains

state_name	date	totalTestResults	positive	percent_positive	death	deathrate_cases
Iowa	05/01/2020	45,592	7,884	17%	170	2.2%
Nebraska	05/01/2020	27,385	4,281	16%	70	1.6%
South Dakota	05/01/2020	17,363	2,525	15%	21	.83%
Kansas	05/01/2020	33,034	4,449	13%	130	2.9%
Missouri	05/01/2020	82,425	7,835	9.5%	337	4.3%
Minnesota	05/01/2020	74,829	5,730	7.7%	371	6.5%
North Dakota	05/01/2020	29,525	1,107	3.7%	23	2.1%

Positive cases as a percent of total tests for COVID States and Territories

state_type=State BEA_region=Rocky Mountain

state_name	date	totalTestResults	positive	percent_positive	death	deathrate_cases
Colorado	05/01/2020	72,390	15,284	21%	777	5.1%
Idaho	05/01/2020	29,225	2,015	6.9%	63	3.1%
Wyoming	05/01/2020	9,695	559	5.8%	7	1.3%
Utah	05/01/2020	112,558	4,828	4.3%	46	.95%
Montana	05/01/2020	14,203	453	3.2%	16	3.5%

state_type=State BEA_region=Southeast

state_name	date	totalTestResults	positive	percent_positive	death	deathrate_cases
Louisiana	05/01/2020	168,251	28,711	17%	1,927	6.7%
Georgia	05/01/2020	168,367	27,270	16%	1,154	4.2%
Virginia	05/01/2020	105,648	16,901	16%	581	3.4%
South Carolina	05/01/2020	59,379	6,258	11%	256	4.1%
Mississippi	05/01/2020	71,548	7,212	10%	281	3.9%
Florida	05/01/2020	402,699	34,728	8.6%	1,314	3.8%
Kentucky	05/01/2020	56,612	4,708	8.3%	240	5.1%
North Carolina	05/01/2020	133,832	10,923	8.2%	399	3.7%
Alabama	05/01/2020	91,933	7,158	7.8%	279	3.9%
Arkansas	05/01/2020	49,676	3,321	6.7%	64	1.9%
Tennessee	05/01/2020	186,132	11,891	6.4%	204	1.7%
West Virginia	05/01/2020	46,844	1,136	2.4%	46	4.0%

state_type=State BEA_region=Southwest

state_name	date	totalTestResults	positive	percent_positive	death	deathrate_cases
Arizona	05/01/2020	74,879	7,962	11%	330	4.1%
Texas	05/01/2020	351,775	29,229	8.3%	816	2.8%
Oklahoma	05/01/2020	63,552	3,748	5.9%	230	6.1%
New Mexico	05/01/2020	67,869	3,411	5.0%	123	3.6%

state_type=US Territory BEA_region=' '

state_name	date	totalTestResults	positive	percent_positive	death	deathrate_cases
Puerto Rico	05/01/2020	10,888	1,575	14%	92	5.8%
Virgin Islands	05/01/2020	877	66	7.5%	4	6.1%
Guam	05/01/2020	3,005	146	4.9%	5	3.4%
Northern Marianas	05/01/2020	763	14	1.8%	2	14%
American Samoa	05/01/2020	57	0	.	0	.

Positive cases as a percent of total tests for COVID States and Territories

state_type=United States BEA_region=US

state_name	date	totalTestResults	positive	percent_positive	death	deathrate_cases
United States	05/01/2020	6,551,810	1,095,681	17%	59,059	5.4%