

Cucumber Report

25.Haz.2022 21:48:39

Start : Haz 25, 9:48:27.693 PM

End : Haz 25, 9:48:38.692 PM

Duration : 10.999 s

Features

Scenarios

Steps

PASSED - 1

FAILED - 0

SKIPPED - 0

PASSED - 1

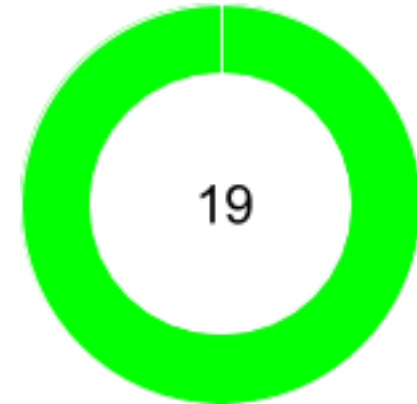
FAILED - 0

SKIPPED - 0

PASSED - 19

FAILED - 0

SKIPPED - 0

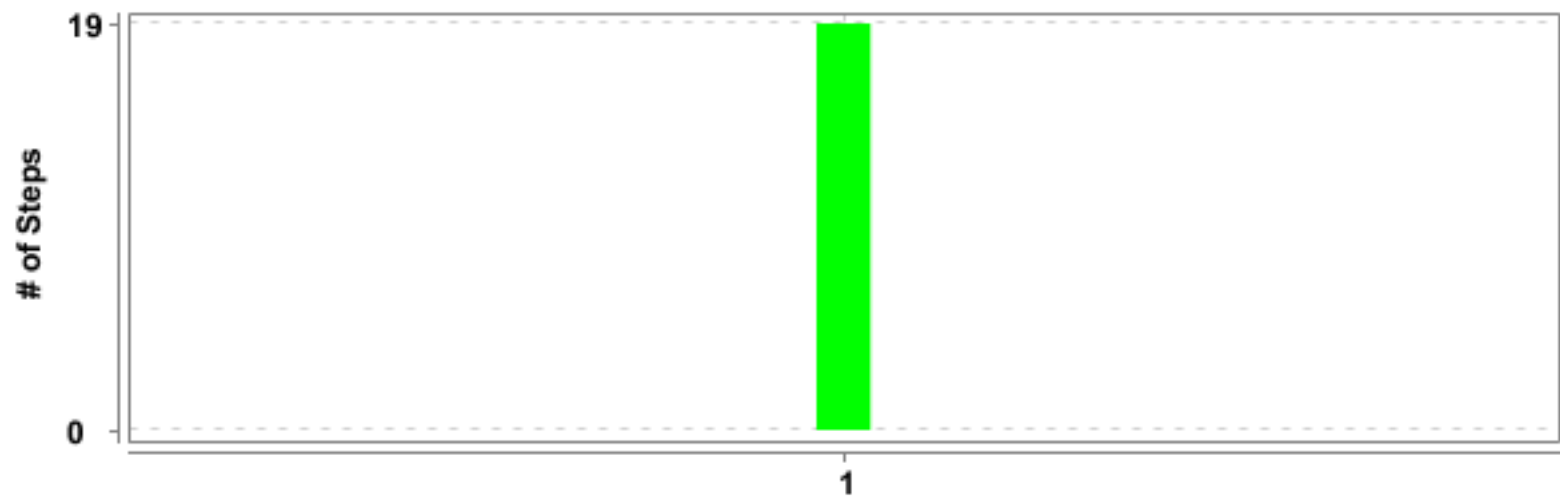


Feature		Scenario				Step			
Name	Duration	T	P	F	S	T	P	F	S
<u>e2e make order tests</u>	10.999 s	1	1	0	0	19	19	0	0

Tag	Scenario				Feature			
Name	<i>T</i>	<i>P</i>	<i>F</i>	<i>S</i>	<i>T</i>	<i>P</i>	<i>F</i>	<i>S</i>
@e2eMakeOrder	1	1	0	0	1	1	0	0
@Regression	1	1	0	0	1	1	0	0
@E2e	1	1	0	0	1	1	0	0


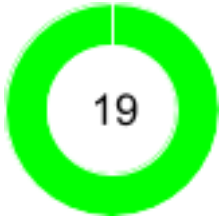


#	Feature Name	T	P	F	S	Duration
1	<u>e2e make order tests</u>	1	1	0	0	10.999 s

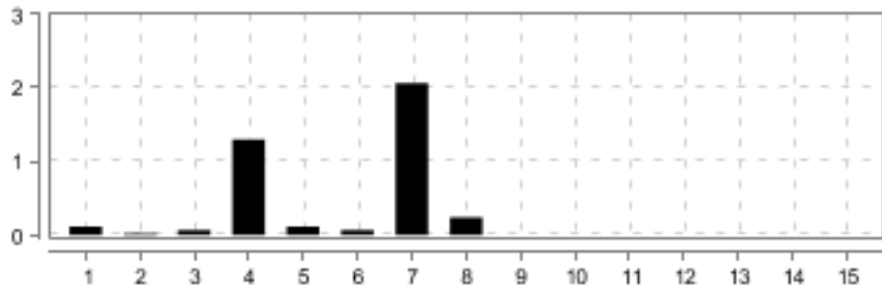
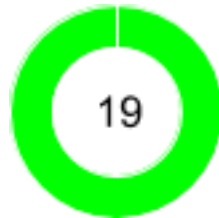


#	Feature Name	Scenario Name	T	P	F	S	Duration
1	<u>e2e make order tests</u>	<u>e2e make order test</u>	19	19	0	0	10.993 s

e2e make order tests

PASSED	<i>DURATION - 10.999 s</i>	Scenarios Total - 1 Pass - 1 Fail - 0 Skip - 0		Steps Total - 19 Pass - 19 Fail - 0 Skip - 0	
/ 9:48:27.693 PM // 9:48:38.692 PM /					

e2e make order test

<div>PASSED</div>	<div>DURATION - 10.993 s</div>	<div></div>	<div>Steps</div> <div>Total - 19</div> <div>Pass - 19</div> <div>Fail - 0</div> <div>Skip - 0</div>	<div></div>
<div>/ 9:48:27.699 PM // 9:48:38.692 PM /</div>				
<div>e2e make order tests</div>				
<div>@e2eMakeOrder @Regression @E2e</div>				

#	Step / Hook Details	Status	Duration
1	Given user is opened LcWaikiki Website	PASSED	0.114 s
2	And should see "Giriş Yap" title next	PASSED	0.022 s
3	When click "Giriş Yap" button to navigate login page	PASSED	0.064 s
4	And type "emrecndn9@gmail.com" in email input	PASSED	1.299 s
5	And type "Ee1234012400!" in password input	PASSED	0.112 s
6	And click login button	PASSED	0.067 s
7	Then user see logged in that "Hesabım" on top of page	PASSED	2.063 s
8	When focus "KADIN" category	PASSED	0.238 s
9	And click "Bluz" branch	PASSED	0.000 s
	BEFORE_STEP - util.Hooks.beforeStep()	PASSED	0.000 s
10	And filter "M" size	PASSED	0.000 s
	AFTER_STEP - util.Hooks.afterStep()	PASSED	0.000 s
	BEFORE_STEP - util.Hooks.beforeStep()	PASSED	0.000 s
11	And filter "Siyah" color	PASSED	0.000 s
	AFTER_STEP - util.Hooks.afterStep()	PASSED	0.000 s

#	Step / Hook Details	Status	Duration
	BEFORE_STEP - util.Hooks.beforeStep()	PASSED	0.000 s
12	Then user see products	PASSED	0.000 s
	AFTER_STEP - util.Hooks.afterStep()	PASSED	0.000 s
	BEFORE_STEP - util.Hooks.beforeStep()	PASSED	0.000 s
13	When click a product	PASSED	0.000 s
	AFTER_STEP - util.Hooks.afterStep()	PASSED	0.000 s
	BEFORE_STEP - util.Hooks.beforeStep()	PASSED	0.000 s
14	And select "M" size	PASSED	0.000 s
	AFTER_STEP - util.Hooks.afterStep()	PASSED	0.000 s
	BEFORE_STEP - util.Hooks.beforeStep()	PASSED	0.000 s
15	And click add to basket	PASSED	0.000 s
	AFTER_STEP - util.Hooks.afterStep()	PASSED	0.000 s
	BEFORE_STEP - util.Hooks.beforeStep()	PASSED	0.000 s
16	And go to cart	PASSED	0.000 s
	AFTER_STEP - util.Hooks.afterStep()	PASSED	0.000 s
	BEFORE_STEP - util.Hooks.beforeStep()	PASSED	0.000 s
17	Then user verifies product information that price,product code,"Siyah","1","M" , is correct on cart	PASSED	0.000 s
	AFTER_STEP - util.Hooks.afterStep()	PASSED	0.000 s
	BEFORE_STEP - util.Hooks.beforeStep()	PASSED	0.000 s
18	When go to payment phase	PASSED	0.000 s
	AFTER_STEP - util.Hooks.afterStep()	PASSED	0.000 s
	BEFORE_STEP - util.Hooks.beforeStep()	PASSED	0.000 s
19	Then user should see payment screen	PASSED	0.000 s
	AFTER_STEP - util.Hooks.afterStep()	PASSED	0.000 s