

Cucumber Report

26.Haz.2022 22:24:43

Start : Haz 26, 10:24:36.608 PM

End : Haz 26, 10:24:43.004 PM

Duration : 6.396 s

Features

Scenarios

Steps

PASSED - 1

FAILED - 0

SKIPPED - 0

PASSED - 1

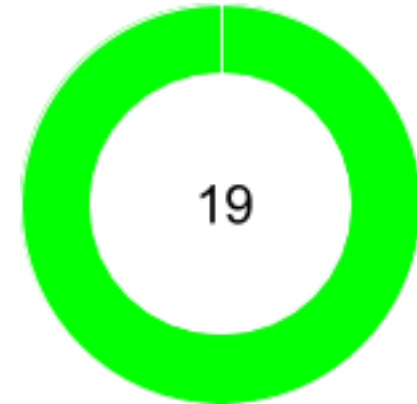
FAILED - 0

SKIPPED - 0

PASSED - 19

FAILED - 0

SKIPPED - 0

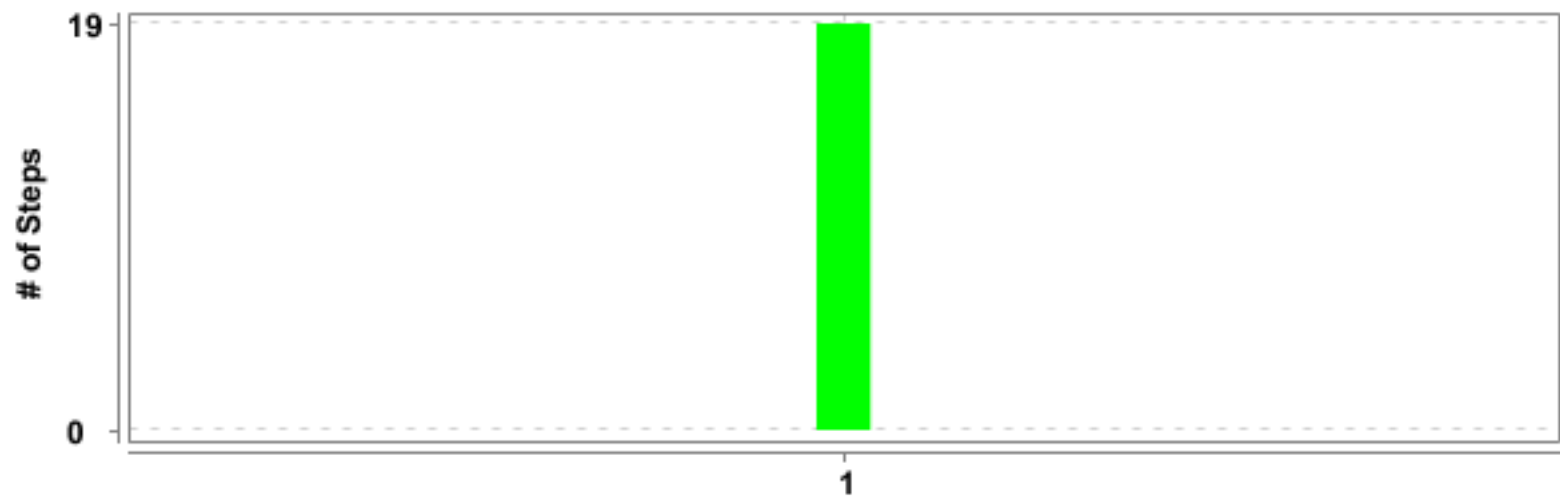


Feature		Scenario				Step			
Name	Duration	T	P	F	S	T	P	F	S
<u>e2e make order tests</u>	6.396 s	1	1	0	0	19	19	0	0

Tag	Scenario				Feature			
Name	<i>T</i>	<i>P</i>	<i>F</i>	<i>S</i>	<i>T</i>	<i>P</i>	<i>F</i>	<i>S</i>
@e2eMakeOrder	1	1	0	0	1	1	0	0
@Regression	1	1	0	0	1	1	0	0
@E2e	1	1	0	0	1	1	0	0


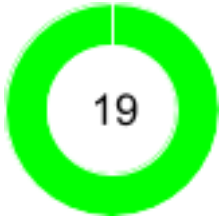


#	Feature Name	T	P	F	S	Duration
1	<u>e2e make order tests</u>	1	1	0	0	6.396 s

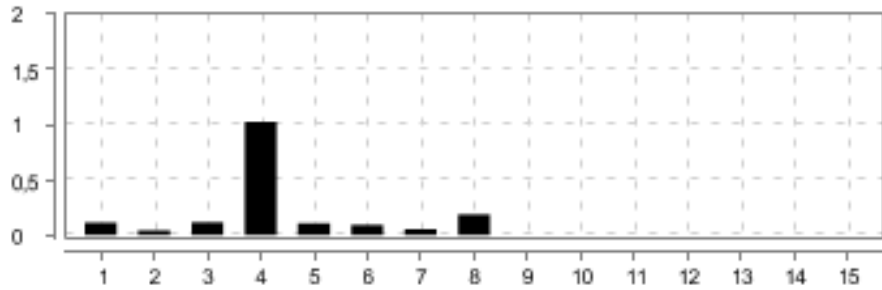
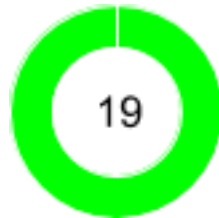


#	Feature Name	Scenario Name	T	P	F	S	Duration
1	<u>e2e make order tests</u>	<u>e2e make order test</u>	19	19	0	0	6.389 s

e2e make order tests

PASSED	DURATION - 6.396 s	Scenarios		Steps	
/ 10:24:36.608 PM // 10:24:43.004 PM /		Total - 1		Total - 19	
		Pass - 1		Pass - 19	
		Fail - 0		Fail - 0	
		Skip - 0		Skip - 0	

e2e make order test

<div>PASSED</div>	<div>DURATION - 6.389 s</div>	<div></div>	<div>Steps</div>	<div></div>
<div>/ 10:24:36.615 PM // 10:24:43.004 PM /</div>			<div>Total - 19</div>	
<div>e2e make order tests</div>			<div>Pass - 19</div>	
<div>@e2eMakeOrder @Regression @E2e</div>			<div>Fail - 0</div>	
			<div>Skip - 0</div>	

#	Step / Hook Details	Status	Duration
1	Given user is opened LcWaikiki Website	PASSED	0.113 s
2	And should see "Giriş Yap" title next	PASSED	0.041 s
3	When click "Giriş Yap" button to navigate login page	PASSED	0.116 s
4	And type "emrecndn9@gmail.com" in email input	PASSED	1.024 s
5	And type "Ee1234012400!" in password input	PASSED	0.105 s
6	And click login button	PASSED	0.092 s
7	Then user see logged in that "Hesabım" on top of page	PASSED	0.051 s
8	When focus "KADIN" category	PASSED	0.185 s
9	And click "Bluz" branch	PASSED	0.000 s
	BEFORE_STEP - util.Hooks.beforeStep()	PASSED	0.000 s
10	And filter "M" size	PASSED	0.000 s
	AFTER_STEP - util.Hooks.afterStep()	PASSED	0.000 s
	BEFORE_STEP - util.Hooks.beforeStep()	PASSED	0.000 s
11	And filter "Siyah" color	PASSED	0.000 s
	AFTER_STEP - util.Hooks.afterStep()	PASSED	0.000 s

#	Step / Hook Details	Status	Duration
	BEFORE_STEP - util.Hooks.beforeStep()	PASSED	0.000 s
12	Then user see products	PASSED	0.000 s
	AFTER_STEP - util.Hooks.afterStep()	PASSED	0.000 s
	BEFORE_STEP - util.Hooks.beforeStep()	PASSED	0.000 s
13	When click a product	PASSED	0.000 s
	AFTER_STEP - util.Hooks.afterStep()	PASSED	0.000 s
	BEFORE_STEP - util.Hooks.beforeStep()	PASSED	0.000 s
14	And select "M" size	PASSED	0.000 s
	AFTER_STEP - util.Hooks.afterStep()	PASSED	0.000 s
	BEFORE_STEP - util.Hooks.beforeStep()	PASSED	0.000 s
15	And click add to basket	PASSED	0.000 s
	AFTER_STEP - util.Hooks.afterStep()	PASSED	0.000 s
	BEFORE_STEP - util.Hooks.beforeStep()	PASSED	0.000 s
16	And go to cart	PASSED	0.000 s
	AFTER_STEP - util.Hooks.afterStep()	PASSED	0.000 s
	BEFORE_STEP - util.Hooks.beforeStep()	PASSED	0.000 s
17	Then user verifies product information that price,product code,"Siyah","1","M" , is correct on cart	PASSED	0.000 s
	AFTER_STEP - util.Hooks.afterStep()	PASSED	0.000 s
	BEFORE_STEP - util.Hooks.beforeStep()	PASSED	0.000 s
18	When go to payment phase	PASSED	0.000 s
	AFTER_STEP - util.Hooks.afterStep()	PASSED	0.000 s
	BEFORE_STEP - util.Hooks.beforeStep()	PASSED	0.000 s
19	Then user should see payment screen	PASSED	0.000 s
	AFTER_STEP - util.Hooks.afterStep()	PASSED	0.000 s