

# **Benedicta Cardalia Ginting**

## **Data Driven Using Tableau**

Homework

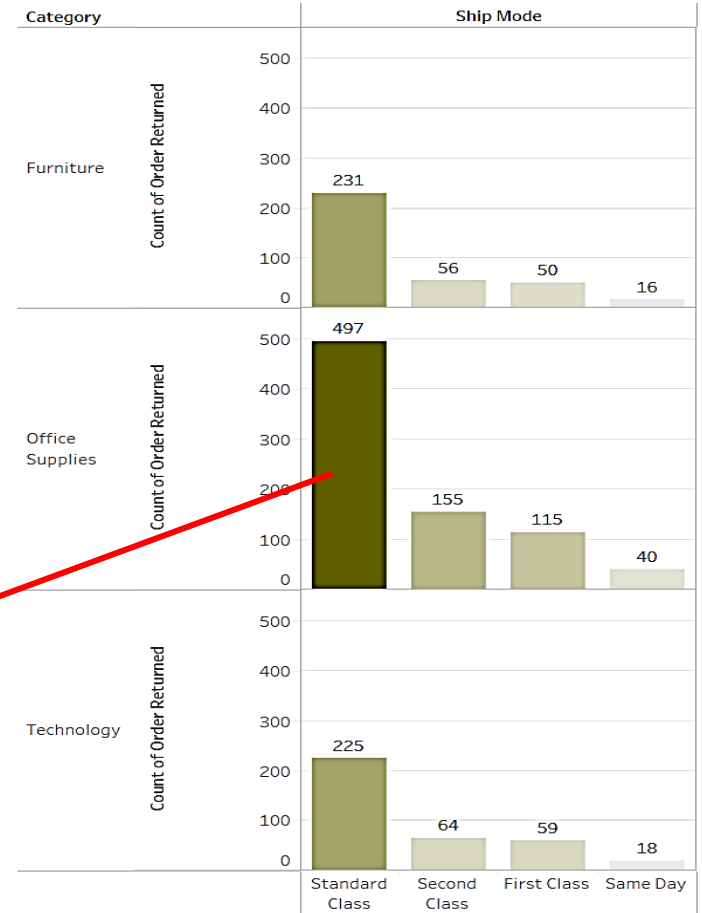
# Brief Case Description

As a Product Manager who will explore data from the Sample Superstore. The company wants to increase profits by reducing the return of goods, because of that a presentation is made regarding what items are returned by buyers:

# Order Return per Category and Ship Mode

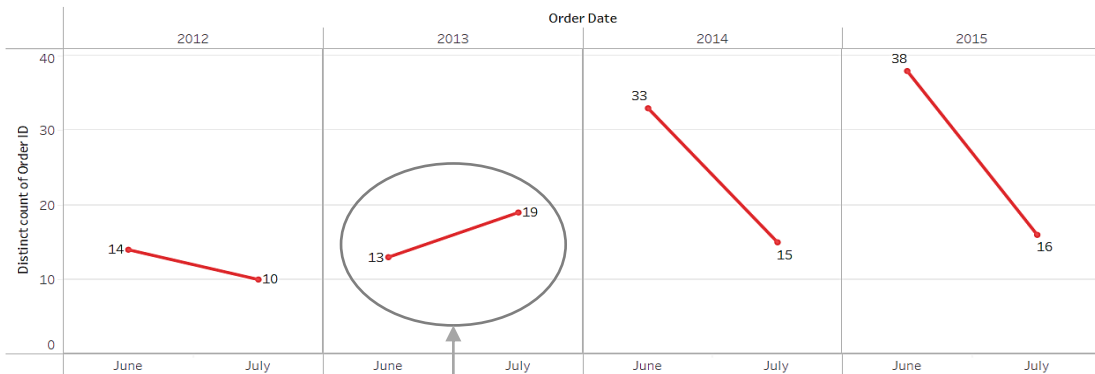
The highest value of goods returned by buyers was in the **Office Supplies** category and used the **Standard Class** type of delivery with **497** items returned.

Order Return per Category and Ship Mode



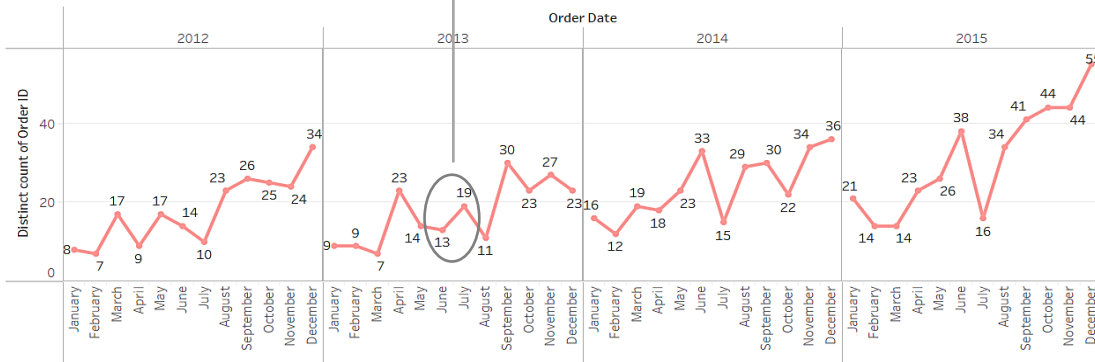
# Increase in Order Return from June to July

Increase in Order Returns from June to July



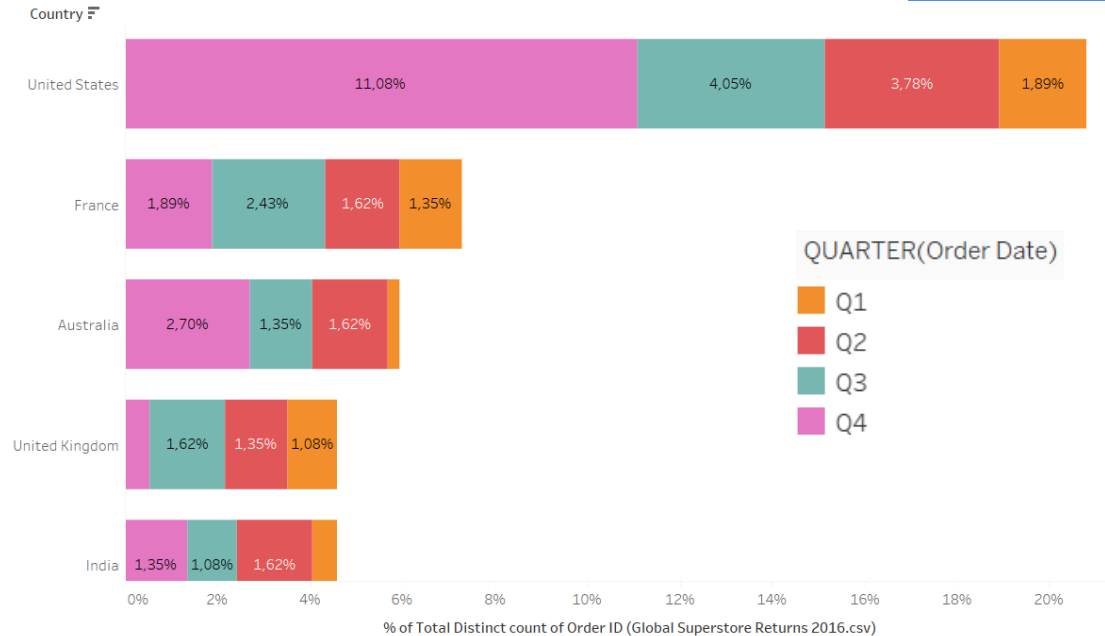
**2013** was a year where from June to July there was an increase in order returns, which in that year increased from 13 to 19.

Increase in Order Returns from June to July (All Months)



# % Order Return from US and Highest Quarter Value

United States order return is the highest with a value of **20,8%**. The 4<sup>th</sup> Quarter of the each year is the quarter with the highest order return value, where 2015 was the highest year with a value of **11,08%**.



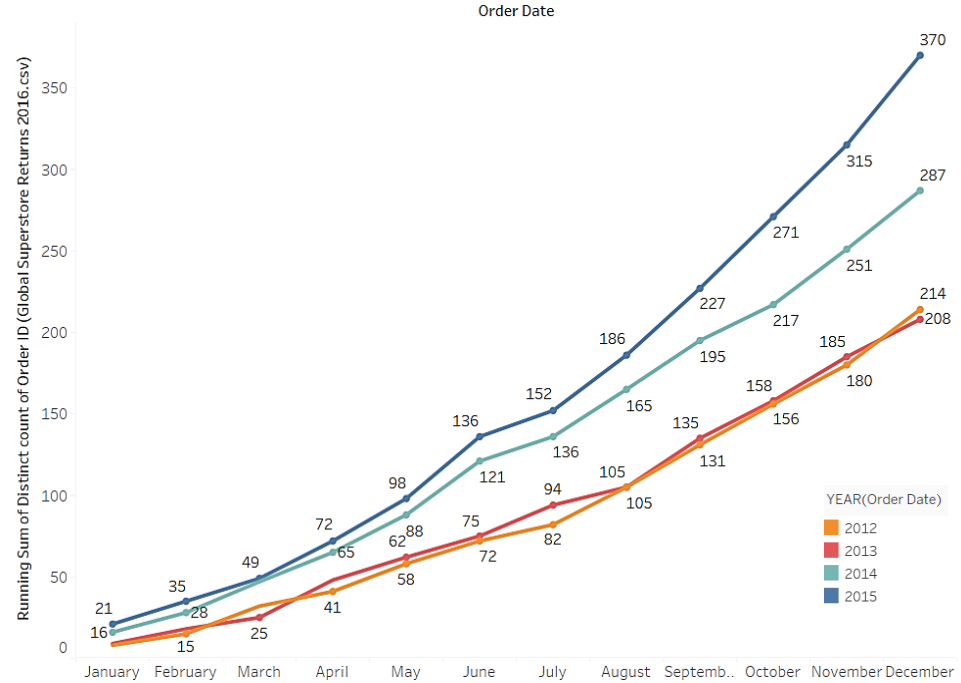
# Ship Mode and Sub-Category Which Has the Highest Order Return

Ship Mode	Sub-Category																
	Access..	Applian..	Art	Binders	Bookca..	Chairs	Copiers	Envelo..	Fasten..	Furnish..	Labels	Machin..	Paper	Phones	Storage	Supplies	Tables
First Class	15	3	25	33	19	11	17	15	9	15	28	15	15	21	24	13	8
Same Day	7	2	10	12	3	9	6	7	3	5	4	3	10	2	14	7	3
Second Class	18	11	31	50	15	25	12	11	19	14	26	11	25	27	37	23	6
Standard Class	89	43	121	144	62	87	59	58	67	90	69	30	82	83	111	53	21

Binders from Sub-Category and Standard Class delivery mode which has the highest order return, which is 144.

# Accumulation of Return Orders in 2015

The total number of order returns throughout 2015 is **370**.



# Top 5 Country with Highest Order Returns



The United States is the highest country with the number of order returns in 2015, followed by France, Australia, United Kingdom and India.



# Top 5 Countries with the Longest Average Delivery Time

Hungary is a country that has a long average late delivery time compared to other countries, followed by Ukraine, Poland, Cuba and Senegal.

