

Taglich - Your day by day worker.

https://taglich.com/login

TAGLICH - Yout day by day worker

Sign In

Client User:

Please enter your user ID and Password in the sign in area below. If you are not curently registered with our site please [register now](#)

Sign In

Username:\*

Password:\*

Submit

Contact

Privacy

Terms of use

Accessibility

Additional resources

- [Forgot your ID?](#)
- [Forgot your password?](#)
- [Change password](#)

- When register now link will be pressed, the user will be redirected to registration page
- When Forgot your ID/password link will be pressed, the user will be redirected to recover id/password page
- When change password link will be pressed, the user will be redirected to change password page
- Those buttons open an overlay witch shows contact info / privacy info / terms of use info / accessibility info

If Username and Password fields are completed, the user will be redirected to home page

Taglich - Your day by day worker.

https://taglich.com/register

TAGLICH - Yout day by day worker

## Register

**NOTE:** All fields marked with \* are required

Register

Username:\*

E-mail:\*

Password:\*

Re-enter password:\*

First name:\*

Last name:\*

Date of birthday:\*

Your description:

Phone number\*:

Account type\*:

Job type:\*\*

☐ I've read and accept [terms and conditions](#)

Contact Privacy Terms of use Accessibility

When Submit button is pressed and no error occurs, the user is redirected to login page.

### Acceptance criteria

- All fields with \* must be completed/selected.
- As label shows, all fields are designated to a specific info.
- All informations entered by a new user will be saved in Database.
- When a field marked with \* is empty, an warning message will appear.
- Job type field is marked with \*\* because he is a hidden field, he will appear if the Account type is Worker.
- Job type field is a multiple select drop-down list.

Taglich - Your day by day worker.

← → ✕ 🏠  🔍

TAGLICH - Yout day by day worker

## Recover Username / Password

**NOTE:** All fields marked with \* are required

Recover

E-mail\*:

Recover:\* ☐ Username ☐ Password

[Contact](#) [Privacy](#) [Terms of use](#) [Accessibility](#)

When Submit button is pressed and no error occurs, a mail for recovery will be sent.

### Acceptance criteria

- A user can recover his username and/or password.
- A mail with the username and/or a new generated password will be sent to the address specified in the E-mail field

Taglich - Your day by day worker.

← → ✕ 🏠  🔍

TAGLICH - Yout day by day worker

## Change password

**NOTE:** All fields marked with \* are required

Change password

Username:\*

Current Password:\*

New Password:\*

Re-enter New Password:\*

[Contact](#) [Privacy](#) [Terms of use](#) [Accessibility](#)

When Submit button is pressed and no error occurs, the user will be redirected to login page and will have password

### Acceptance criteria

- A user can change his password
- He can only change his password if he knows the current password

Taglich - Your day by day worker.

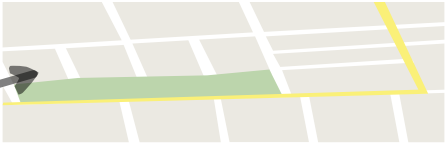
https://taglich.com/clientHomePage

TAGLICH - Yout day by day worker Home History My Info

**Wellcome, Username**

Search for Worker

Job Type:\* Job type

Address Map:\* 

Address completion:

☐ Save as default address

Description:\*

Contact Privacy Terms of use Accessibility

Drop down menu for job type selection

A media box with google maps attached for easy pickup.

After "Request Worker" button is pressed and checkbox is marked, all info will be saved as default address

Field designated for a short description of problem

Nav bar will appear if user is logged in  
A user can access:

1. Home page
  - Clients can make a request
  - Workers can accept request
2. History page
  - Clients and Workers can see request history
3. My Info
  - Clients and Workers can see personal informations and a link for password change

Text Field for additional address info.

When "Use default address" button is pressed, all address info saved in another request will appear in all existing fields

When "Request Worker" button is pressed, client request will show up in a Worker home page where a worker can accept client request.

#### Acceptance criteria

- A client can request a worker only if he specifies Job Type and his address.
- A client can pick his address from attached map and can complete additional infos like: apartment number, floor etc.
  - A client can save completed address as default for later use.
- Once a request was accepted, client will see infos about his request and worker.

Taglich - Your day by day worker.

← → ✕ 🏠  🔍

TAGLICH - Yout day by day worker Home History My Info

## Current Job

Job description

|                                |               |
|--------------------------------|---------------|
| Worker name:                   | Worker Name   |
| Worker estimated arrival time: | 30 min        |
| <hr/>                          |               |
| My address:                    | Address 1     |
| Description:                   | Description 1 |

Job done!

Contact Privacy Terms of use Accessibility

Area with details about worker / request

If button is pressed, job is done and worker is notified

When button is pressed, there will appear worker phone number

When button is pressed, current request is canceled and worker is notified

### Acceptance criteria

- A client can see details about worker (name and estimated arrival time)
  - A client can see worker phone number
  - A client can cancel request

Taglich - Your day by day worker.

https://taglich.com/workerHomePage

TAGLICH - Yout day by day worker Home History My Info

**Wellcome, Username**

Request List

|                               |                        |
|-------------------------------|------------------------|
| Requestor Name:               | Requestor Name1        |
| Requestor Address:            | Requestor Address1     |
| Requestor Description:        | Requestor Description1 |
| Your estimated arrival time:* | <input type="text"/>   |
| <b>Accept request</b>         |                        |

|                    |                    |
|--------------------|--------------------|
| Requestor Name:    | Requestor Name2    |
| Requestor Address: | Requestor Address2 |

Contact Privacy Terms of use Accessibility

When "Accept Request" button is pressed, a notification will be sent to Client and on worker home page will be displayed infos about current job

Nav bar will appear if user is logged in  
A user can acces:

1. Home page
  - Clients can make a reuest
  - Workers can accept request
2. History page
  - Clients and Workers can see request history
3. My Info
  - Clients and Workers can see personal informations and a link for password change

Worker can see a list of all request, at every row, will be displayed infos about a request.

Input field where Worker complete his estimated arrival time

#### Acceptance criteria

- A Worker can view all requests for his job
- A Worker can accept a specific request, but first, he should complet estimated time field.
- Once a Request si accepted, on home page will appear infos about current request

Taglich - Your day by day worker.

← → ✕ 🏠  🔍

TAGLICH - Yout day by day worker Home History My Info

## Current Job

Job description

|                        |                |
|------------------------|----------------|
| Requestor name:        | Requestor Name |
| Requestor Address:     | Address1       |
| Requestor Description: | Description    |

Contact Privacy Terms of use Accessibility

Area with details about request

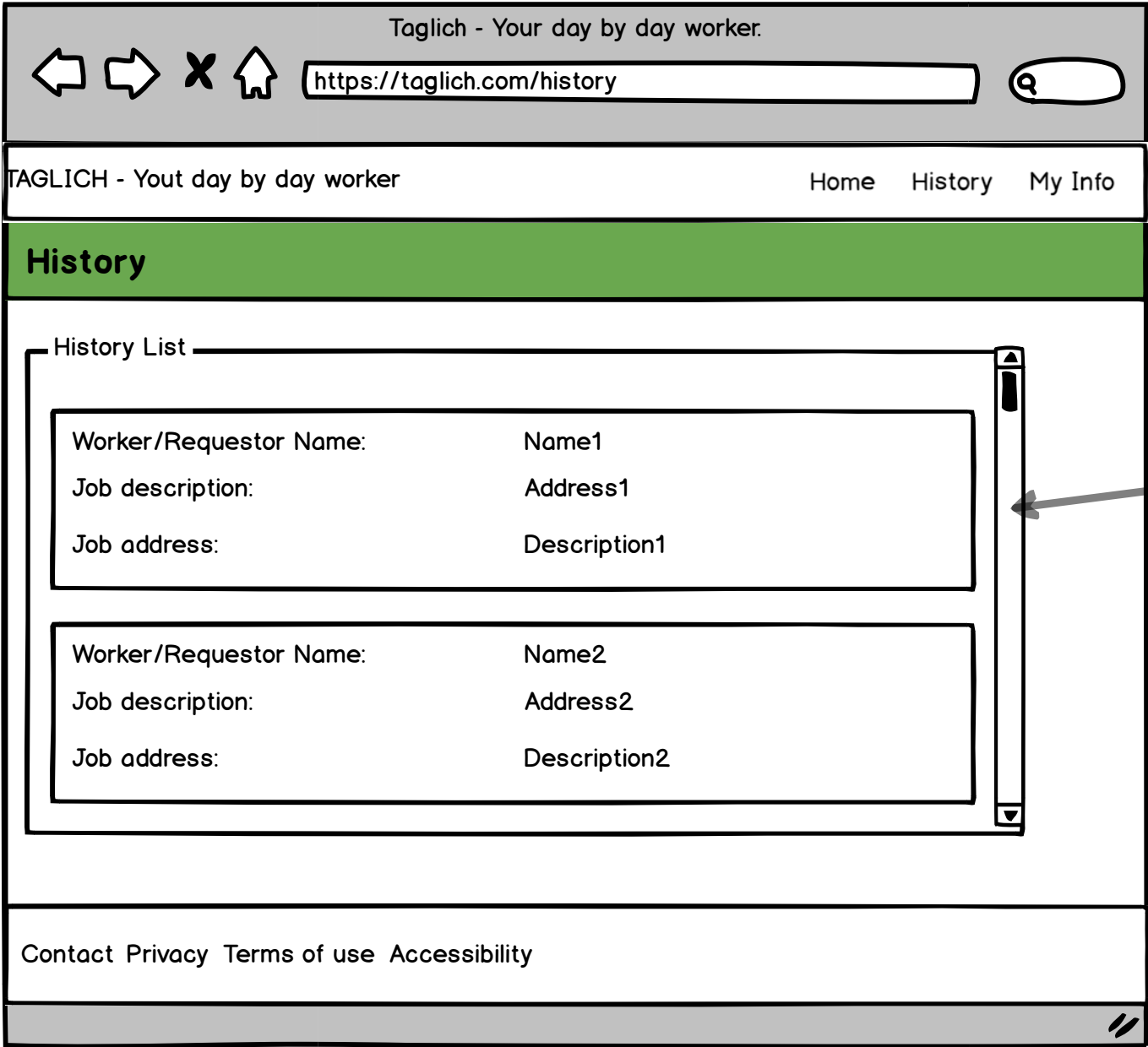
When button is pressed, there will appear client phone number

When button is pressed, current request is canceled and client is notified

### Acceptance criteria

- A worker can see details about request
- A worker can see client phone number
  - A worker can cancel request





A list with all jobs/requests infos

#### Acceptance criteria

- All users can see request/job history

Taglich - Your day by day worker.

https://taglich.com/myInfo

TAGLICH - Yout day by day worker Home History My Info

### My Info

Info

User info

Username: My User Name

E-mail: email@email.com

Phone Number: 0767\*\*\*\*\*

First Name: FirstName

Last Name: LastName

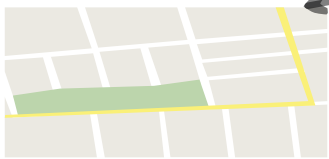
\*\*Job Type: Mechanic

Rating 9.2

Save changes

Default Address

Address map:



Additional address info:

Save changes

Contact Privacy Terms of use Accessibility

When button is pressed, all changes are saved

Text fields where a user can change current infos

#### Acceptance criteria

- A user can see and change his infos except his username.

Taglich - Your day by day worker.

← → × 🏠  🔍

TAGLICH - Yout day by day worker Home History My Info

## Rating

Worker description

|                       |         |
|-----------------------|---------|
| Worker Name           | Worker1 |
| Worker Current Rating | 9.8     |
| Worker Job Type       | Plumber |

Rating (0 - 10)

**Save Rating**

[Contact](#) [Privacy](#) [Terms of use](#) [Accessibility](#)

Area with details about worker rating

When button is pressed, the rating will be saved

Numeric text field for worker rating, accept only float numbers between 0 and 10

### Acceptance criteria

- A client can give ratings to a worker
- Rating must be between 0 and 10