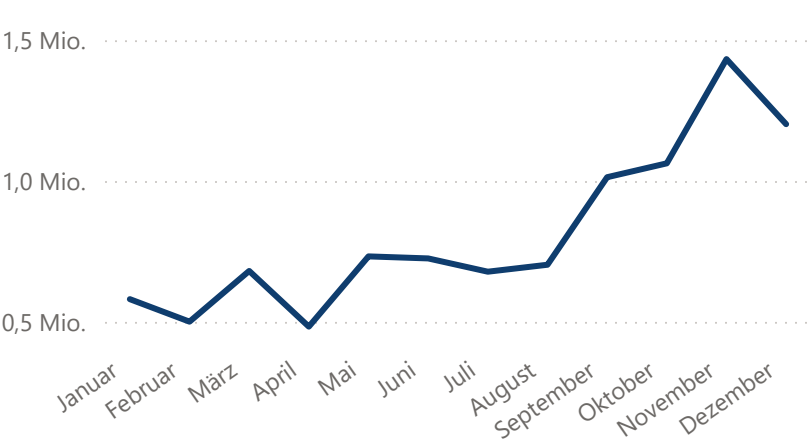
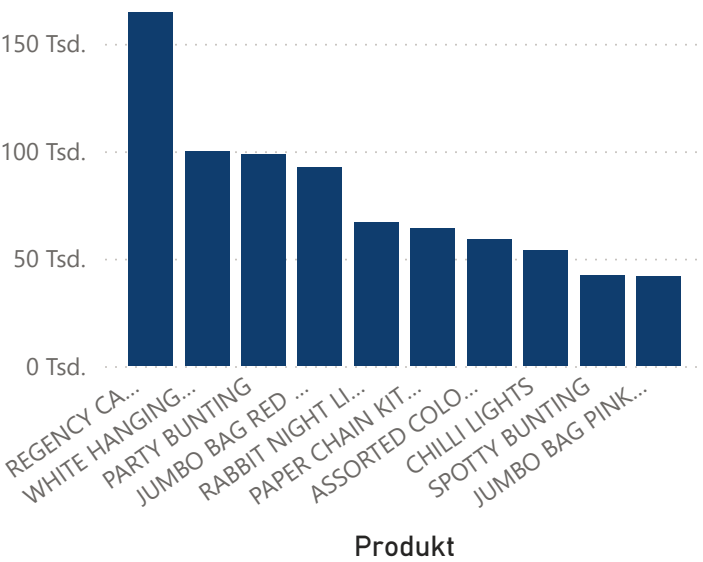


Sales über Zeit in \$




Top 10 Produkte nach Umsatz



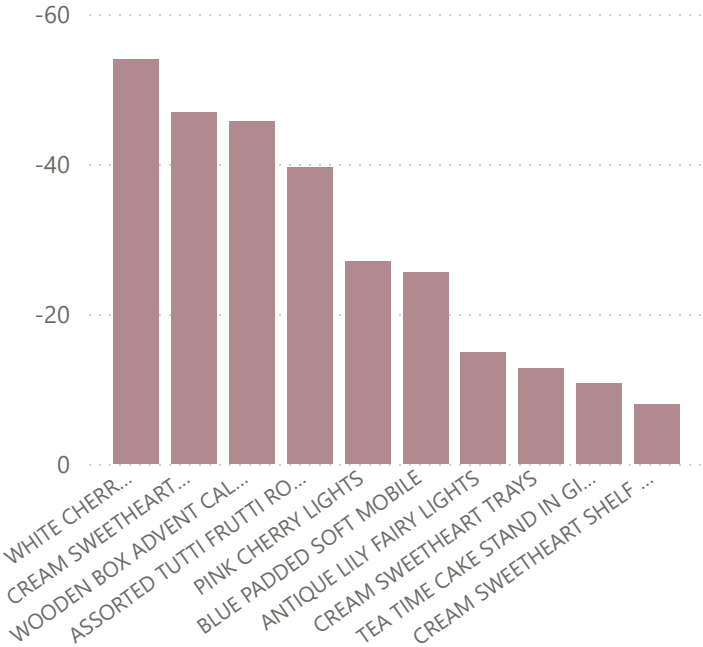
RFM

CustomerID	RecencyScore	Frequency	Monetary	Segment
14646	3	73	278.778,02	Champion
18102	3	60	259.657,30	Champion
17450	3	49	189.735,53	Champion
14911	3	242	128.882,13	Champion
12415	3	24	123.638,18	Champion
14156	3	64	113.855,32	Champion
17511	3	45	88.138,20	Other
16684	3	30	65.920,12	Other
13694	3	57	62.924,10	Other
15311	3	118	59.419,34	Other
16029	3	66	58.193,85	Other
13089	3	118	57.385,88	Other

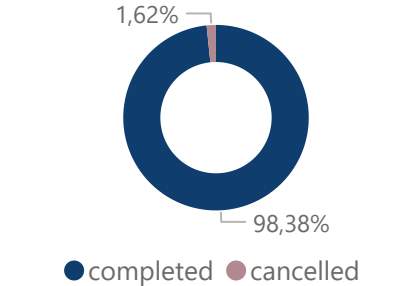
Umsatzstärkste Länder (ohne UK)



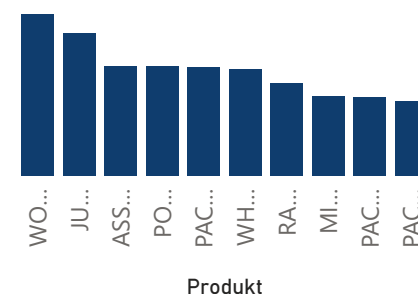
Top 10 Retouren nach Umsatz



Zurückgesendete Produkte



Top 10 Produkte nach Stück



Top 10 Retouren nach Stück

