









# Markets Overview

## World Indices →









### Americas

Symbol		Price	▼ Change %
VIX		17.44 +0.53 (+3.13%)	+3.13%
Nasdaq		23,724.96 +143.86 (+0.61)	+0.61%
Russell 2...		2,479.38 +13.43 (+0.54%)	+0.54%
IBOVESPA		149,540.44 +760.44 (+0.51)	+0.51%
S&P/TSX...		30,260.74 +81.74 (+0.27%)	+0.27%
S&P 500		6,840.20 +17.86 (+0.26%)	+0.26%
Dow 30		47,562.87 +40.77 (+0.09%)	+0.09%
US Dolla...		99.80 -0.00 (-0.00%)	-0.00%

### Europe

Symbol		Price	▼ Change %
British P...		131.52 0.00 (0.00%)	0.00%
Euro Index		115.53 -0.15 (-0.13%)	-0.13%
FTSE 100		9,717.25 -42.81 (-0.44%)	-0.44%
CAC 40		8,121.07 -36.22 (-0.44%)	-0.44%
Euronext...		1,708.56 -7.88 (-0.46%)	-0.46%
EURO ST...		5,662.04 -37.14 (-0.65%)	-0.65%
DAX P		23,958.30 -160.60 (-0.67%)	-0.67%
MSCI EU...		2,512.37 -17.75 (-0.70%)	-0.70%


### Asia

Symbol		Price	▼ Change %
Nikkei 225		52,411.34 +1,085.74 (+2.09%)	+2.12%
KOSPI C...		4,184.84 +77.34 (+1.88%)	+1.88%
Japanese...		64.94 +0.04 (+0.07%)	+0.07%
Hang Seng		25,906.65 0.00 (0.00%)	0.00%
S&P/ASX...		8,869.60 -12.30 (-0.14%)	-0.14%
Australia...		65.42 -0.10 (-0.15%)	-0.15%
S&P BSE...		83,938.71 -465.79 (-0.55%)	-0.55%
SSE Com...		3,954.79 -32.11 (-0.81%)	-0.81%

**Beyond Text Generation: An AI Tool That Helps You Write Better**  
Grammarly

## Assets

### Commodities →

Symbol		Price	▼ Change %
Brent Cr...		65.09 +0.32 (+0.49%)	+0.49%
Crude Oil		61.27 +0.29 (+0.48%)	+0.48%
Copper ...		5.10 +0.01 (+0.26%)	+0.26%
Silver		48.23 +0.07 (+0.15%)	+0.15%
Gold		4,001.60 +5.10 (+0.13%)	+0.13%
Natural ...		4.0990 -0.0250 (-0.61%)	-0.61%

### Currencies →

Symbol		Price	▼ Change %
USD/GBP		0.7613 +0.0011 (+0.14%)	+0.14%
USD/MXN		18.5598 +0.0198 (+0.11%)	+0.11%
USD/JPY		154.0960 +0.1560 (+0.10%)	+0.10%
USD/CAD		1.4018 +0.0010 (+0.07%)	+0.07%
USD/AUD		1.5273 +0.0001 (+0.01%)	+0.01%
EUR/USD		1.1530 -0.0013 (-0.12%)	-0.12%

### US Treasury Bonds →

Symbol		Price	▼ Change %
30-Yr Bo...		4.6700 +0.0230 (+0.49%)	+0.49%
10-Yr Bo...		4.1010 +0.0080 (+0.20%)	+0.20%
10 Yr T-...		112.77 +0.09 (+0.08%)	+0.08%
5-Yr Bond		3.7170 -0.0030 (-0.08%)	-0.08%
13-Wk B...		3.7180 -0.0390 (-1.04%)	-1.04%
2 Yr Yld ...		3.3840 -0.0500 (-1.46%)	-1.46%

## Sectors →

Select a Sector for a Visual Breakdown

All Sectors

Note: Percentage % data on heatmap indicates Day Return

Technology  
0.13%

Consumer Cyclical  
-0.01%

Communication Services  
0.08%

Healthcare  
0.29%

















Industrials  
0.37%

Financial Services 0.19%							
	Consumer Defensive 0.19%	Energy 0.81%	Utilities 8.64%				
		Basic Materials 0.28%	Real Estate 0.32%				
<div><div></div><div></div><div></div><div></div><div></div><div></div><div></div></div> <div>&lt;= -3-2-1012&gt;= 3</div>							

## Stocks →

### Trending Now

<b>BRK-B</b> Berkshire Hathaway Inc. <b>477.54 -0.20%</b>	<b>HKD</b> AMTD Digital Inc. <b>2.9500 +74.56%</b>	<b>PLTR</b> Palantir Technologies I... <b>200.47 +3.04%</b>	<b>AMPX</b> Amprius Technologies, ... <b>14.09 +14.65%</b>	<b>QS</b> QuantumScape Corpor... <b>18.44 +16.78%</b>	<b>NIO</b> NIO Inc. <b>7.25 +3.42%</b>	<b>BHF</b> Brighthouse Financial, ... <b>57.07 +24.91%</b>
---	--	---	--	---	--	--

Most Active		Trending Now	Top Gainers	Top Losers	52 Week Gainers	52 Week Losers	More ▾					
Symbol	Name		Price	Change	Change %	▾ Volume	Avg Vol (3M)	Market Cap	P/E Ratio (TTM)	52 Wk Change %	52 Wk Range	
NVDA	NVIDIA Corporation		202.49 -0.32 (-0.16%)	-0.32	-0.16%	179.802M	176.962M	4.93T	57.68	+48.83%	86.62	 212.19
AMZN	Amazon.com, Inc.		244.22 +21.36 (+9.58%)	+21.36	+9.58%	166.341M	45.582M	2.611T	34.93	+24.74%	161.38	 250.50
PFE	Pfizer Inc.		24.65 +0.36 (+1.48%)	+0.36	+1.48%	132.697M	52.671M	140.149B	13.04	-11.20%	20.92	 28.14
OPEN	Opendoor Technologie...		7.77 +0.43 (+5.86%)	+0.43	+5.86%	120.826M	267.185M	5.766B	--	+320.00%	0.51	 10.87
ONDS	Ondas Holdings Inc.		6.44 +0.15 (+2.38%)	+0.15	+2.38%	103.849M	51.876M	2.373B	--	+770.27%	0.57	 11.70
BTG	B2Gold Corp.		4.39 -0.48 (-9.86%)	-0.48	-9.86%	95.092M	46.968M	5.81B	--	+33.84%	2.20	 5.94
PLUG	Plug Power Inc.		2.69 +0.04 (+1.51%)	+0.04	+1.51%	94.547M	104.5M	3.133B	--	+7.17%	0.69	 4.58
NOK	Nokia Oyj		6.91 -0.22 (-3.09%)	-0.22	-3.09%	94.524M	41.477M	37.17B	37.23	+47.97%	3.91	 8.19



## Cryptocurrencies →

All	Most Active	Top Gainers	Top Losers									
Symbol	Name			Price	Change	Change %	▼ Market Cap	Volume	Volume In Currency (24hr)	Total Volume All Currencies (24hr)	Circulating Supply	52 Wk Change %
B BTC-USD	Bitcoin USD	<div><div></div></div>	109,569.78 -412.33 (-0.37%)	-412.33	-0.37%	2.185T	35.335B	35.335B	35.335B	19.944M	+60.11%	
E ETH-USD	Ethereum USD	<div><div></div></div>	3,848.19 -23.24 (-0.60%)	-23.24	-0.60%	464.468B	21.674B	21.674B	21.674B	120.698M	+57.72%	
U USDT-USD	Tether USDt USD	<div><div></div></div>	1.00 +0.00 (+0.03%)	+0.00	+0.03%	183.427B	90.707B	90.707B	90.707B	183.454B	+0.01%	
X XRP-USD	XRP USD	<div><div></div></div>	2.50 -0.00 (-0.19%)	-0.00	-0.19%	149.976B	2.556B	2.556B	2.556B	60.107B	+398.11%	
B BNB-USD	BNB USD	<div><div></div></div>	1,074.99 -17.65 (-1.62%)	-17.65	-1.62%	148.067B	2.073B	2.073B	2.073B	137.738M	+96.30%	
S SOL-USD	Solana USD	<div><div></div></div>	186.57 +1.36 (+0.74%)	+1.36	+0.74%	103.08B	3.385B	3.385B	3.385B	552.495M	+14.66%	
U USDC-USD	USD Coin USD	<div><div></div></div>	1.00 -0.00 (-0.02%)	-0.00	-0.02%	75.778B	10.062B	10.062B	10.062B	75.803B	+0.01%	
S STETH-USD	Lido Staked ETH USD	<div><div></div></div>	3,852.84 -13.91 (-0.36%)	-13.91	-0.36%	33.094B	18.131M	18.131M	18.131M	8.59M	+57.69%	

## Private Companies →

Highest Valuation		52 Week Gainers		Recently Funded		Most Funded			
Symbol	Company	Price <span>ⓘ</span>	52 Wk Change %	Estimated Valuation	Total Funding Raised	Latest Funding Date	Latest Amount Raised	Latest Round Share Class	Private Company Sector
OPAI.PVT	OpenAI	723.12 0.00 (0.00%)	+152.45%	500B	48.975B	2025-10-01	6.6B	Tender Offer 3	Artificial Intelligence
SPAX.PVT	SpaceX	224.63 -0.01 (-0.80%)	+97.25%	424.976B	8.173B	2024-12-10	1.901B	Tender Offer 1	Space
ANTH.PVT	Anthropic	185.90 0.00 (0.00%)	+519.67%	241.33B	23.15B	2025-09-01	779.964M	Series F-4	Artificial Intelligence
DATB.PVT	Databricks	182.25 +0.01 (+0.60%)	+136.87%	121.5B	15.551B	2025-09-07	1.125B	Series K	Data and Analytics
XAAI.PVT	xAI	42.11 0.00 (0.00%)	+85.26%	97.252B	12.135B	2024-12-22	6B	Series C	Artificial Intelligence
STRI.PVT	Stripe	36.29 0.00 (0.00%)	+45.16%	92.365B	8.445B	2025-02-26	--	Tender Offer 2	Financial Services
ANIN.PVT	Anduril Industries	88.81 0.00 (0.00%)	+175.04%	66.255B	6.455B	2025-06-04	2.5B	Series G	Government and Military
SCAI.PVT	Scale AI	19.64 0.00 (0.00%)	+33.42%	29.177B	14.3B	2025-06-11	7.15B	Series G-1	Artificial Intelligence

 [Valuation by Forge](#) |  [Firm data by EquityZen](#)

ETFs

Most Active →

Symbol	Name	Price	Change %
TSL	Direxion D...	21.54 +1.48 (+7.38%)	+7.38%
SOXL	Direxion D...	47.78 +0.39 (+0.82%)	+0.82%
SPY	SPDR S&P...	682.06 +2.23 (+0.33%)	+0.33%
SOXS	Direxion D...	3.3200 -0.0300 (-0.91%)	-0.90%
SQQQ	ProShares...	13.16 -0.19 (-1.42%)	-1.42%

Top Gainers →

Symbol	Name	Price	Change %
QSX	Investmen...	43.69 +11.01 (+33.6%)	+33.69%
QSU	Tidal Trust...	24.10 +6.03 (+33.4%)	+33.41%
CRDU	Tradr 2X L...	28.90 +5.79 (+25.0%)	+25.05%
NETX	Tradr 2X L...	32.87 +6.57 (+24.9%)	+24.98%
QUBX	Tradr 2X L...	14.50 +2.57 (+21.5%)	+21.54%

Top Losers →

Symbol	Name	Price	Change %
ETHD	Proshares ...	3.7700 -0.4500 (-10.9%)	-10.66%
SMST	Defiance ...	36.81 -5.00 (-11.96%)	-11.96%
RIOX	Defiance ...	32.51 -4.46 (-12.06%)	-12.06%
MSDD	GraniteSh...	36.52 -5.04 (-12.12%)	-12.12%
MSTZ	T-Rex 2X L...	6.67 -0.93 (-12.24%)	-12.24%

Top Performing

Symbol	Name
ILCB	iShares I...
ITOT	iShares S...
BBUS	JPMorga...
BIV	Vanguar...
SPLG	SPDR Po...

Mutual Funds

Top Gainers →

Symbol	Name	Price	Change %
MMRUX	MassMutu...	10.55 +2.17 (+25.8%)	+25.89%
MMRYX	MassMutu...	10.53 +2.13 (+25.3%)	+25.36%
MMTSX	MassMutu...	10.59 +2.12 (+25.0%)	+25.03%
MRTNX	MassMutu...	12.87 +2.49 (+23.9%)	+23.99%
MRTHX	MassMutu...	13.12 +2.51 (+23.6%)	+23.66%

Top Losers →


Symbol	Name	Price	Change %
MMFOX	MassMutu...	2.1410 -14.9390 (-87.9%)	-87.46%
MMDKX	Aim Growt...	1.4816 -17.4784 (-92.2%)	-92.19%
MMDJX	Massmutu...	1.4514 -17.4786 (-92.2%)	-92.33%
MMDMX	Massmutu...	1.4212 -17.4788 (-92.2%)	-92.48%
MMDOX	Massmutu...	1.3229 -17.4771 (-92.2%)	-92.96%

Top Performing →

Symbol	Name	Price	Change %
OP0000...	Janus Hen...	25.50 +0.02 (+0.08%)	+0.08%
OP0000...	AXA IMAI...	159.42 -0.64 (-0.40%)	-0.40%
OP0000...	AXA IM Gl...	61.94 -0.65 (-1.04%)	-1.04%
OP0000...	AXA IM Gl...	40.11 -0.44 (-1.09%)	-1.09%
OP0000...	Emerging ...	130.71 -1.73 (-1.31%)	-1.31%

Best Hi

Symbol
MFLX
MSSM
MSSGX
BPTUX
BPTIX



Go long or short on gold  
Trade on gold prices with derivatives

广告 Capital.com



[Nvidia](#)  
[Tesla](#)  
[DJT](#)  
[Tariffs](#)

[Crypto Heatmap](#)  
[Financial News](#)

[Sitemap](#)  
[Licensing](#)  
[What's New](#)  
[About Our Ads](#)