

Performance History Report - Total Refactoring Errors Over Time

Total Refactoring Errors

- Recording Statistics:
- Total recordings: 10
 - Unique data points: 1
 - Same-day duplicates: 8
 - Cross-day duplicates (filtered): 0

128

Date & Time

01/01
00:00

07/01
00:00

01/01
00:00

07/01
00:00

01/01
00:00

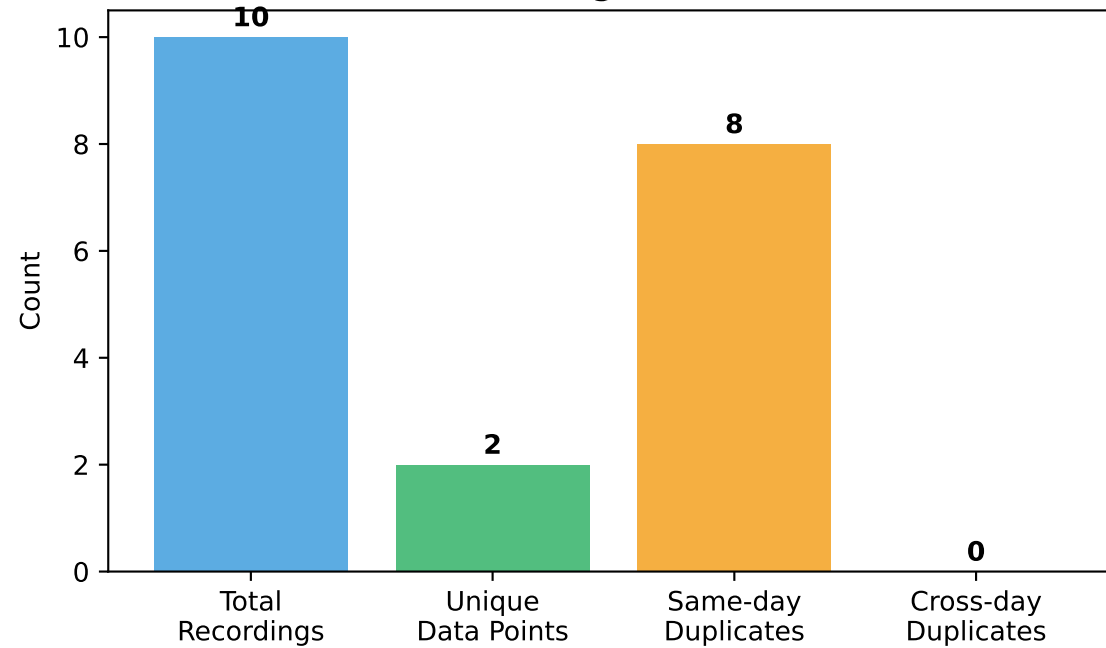
07/01
00:00

01/01
00:00

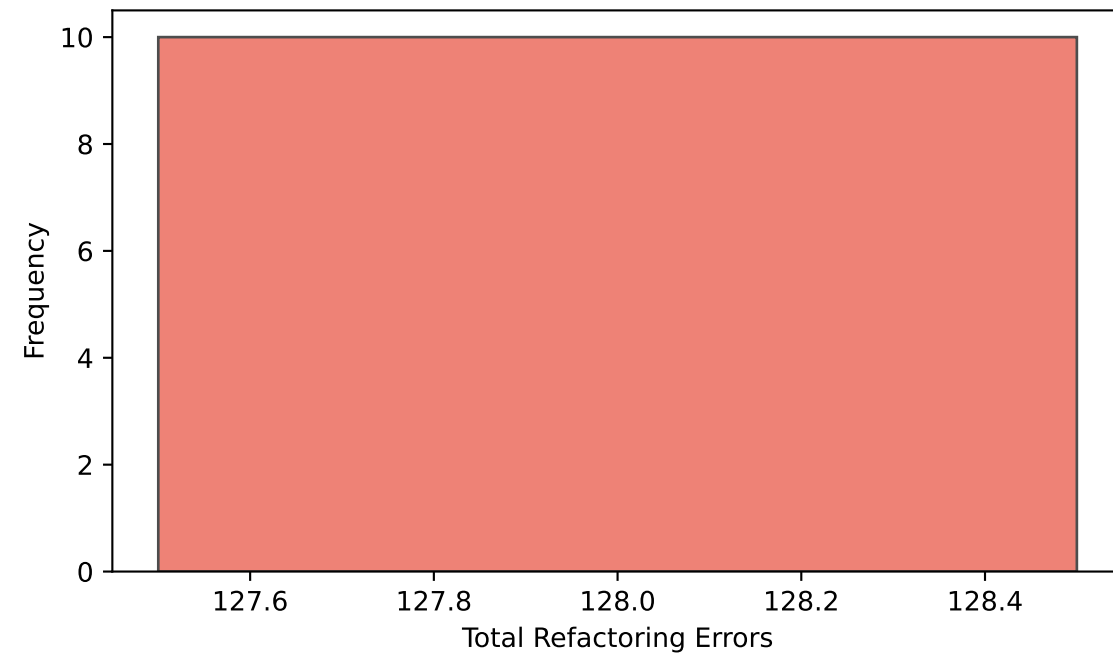
07/01
00:00

Performance Statistics Summary

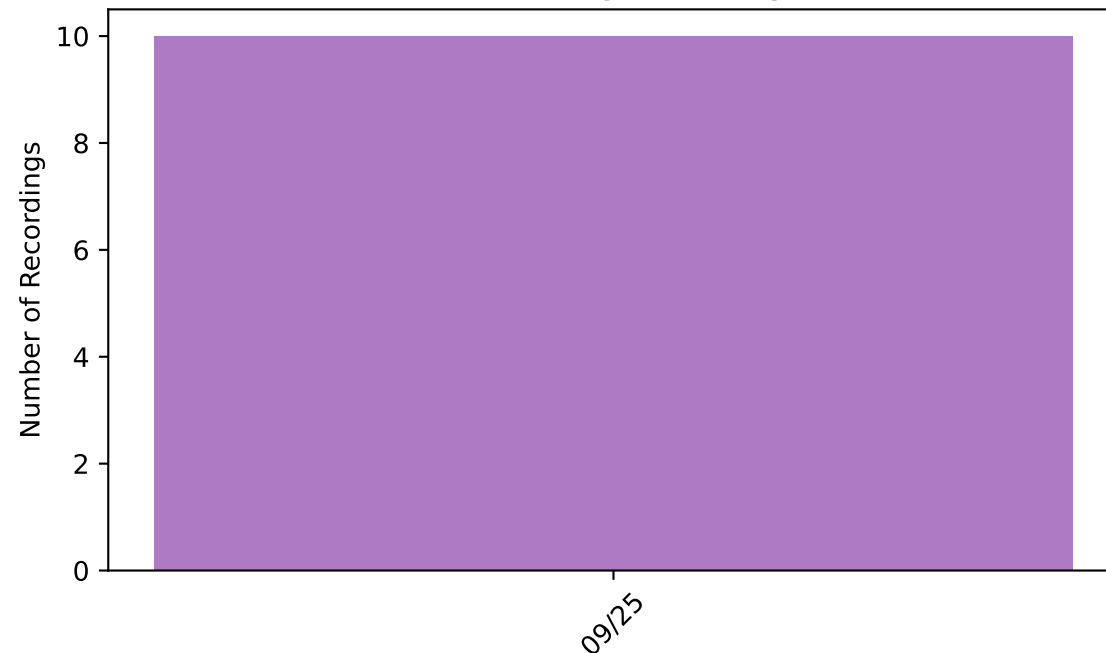
Recording Statistics



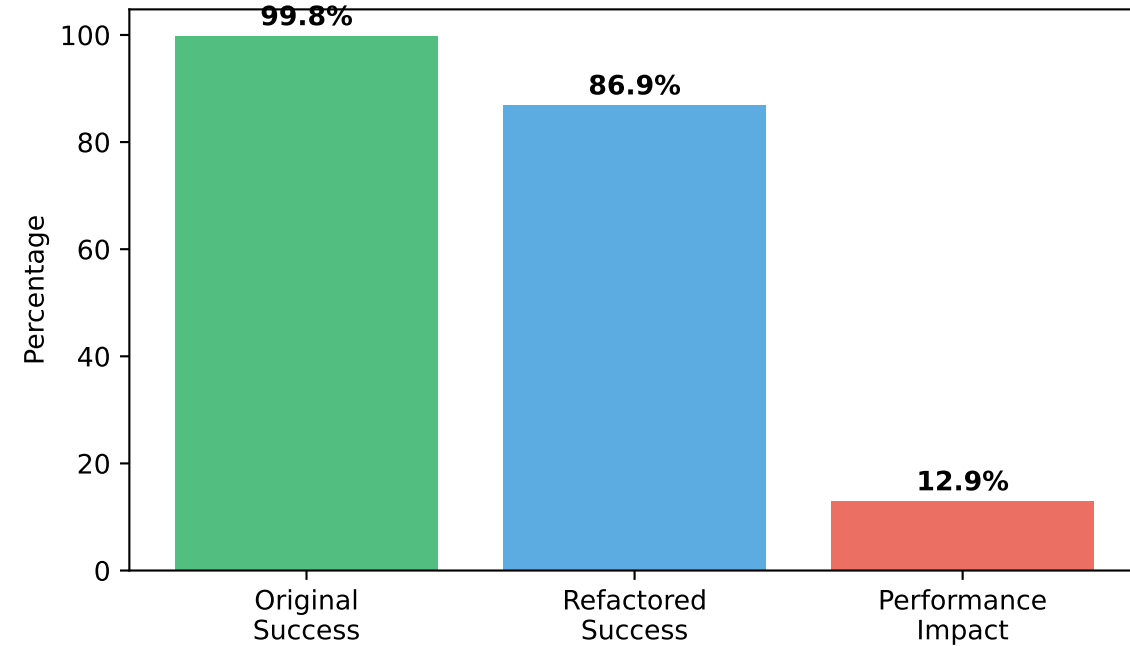
Error Count Distribution



Recordings per Day



Latest Performance Metrics



📊 Detailed Analysis History

Date/Time	Description	Total Errors	Success Rate (%)	Impact (%)
09/25 21:55	Final test of automa...	128	86.9	-12.9
09/25 21:39	Init	128	86.9	-12.9
09/25 21:39	Another test with sa...	128	86.9	-12.9
09/25 21:39	Testing fixed perfor...	128	86.9	-12.9
09/25 21:30	Init	128	86.9	-12.9
09/25 11:32	Analysis of gpt-oss-...	128	86.9	-12.9
09/25 09:30	Test automated histo...	128	86.9	-12.9
09/25 09:21	Analysis of gpt-oss-...	128	86.9	-12.9
09/25 09:20	Enhanced bucket cate...	128	86.9	-12.9
09/25 09:19	Baseline analysis wi...	128	86.9	-12.9

Performance History Summary:

- Total analysis runs recorded: 10
- Analysis period: 2025-09-25 to 2025-09-25
 - Showing latest 10 runs in detail above
- Full data available in performance_history.json