

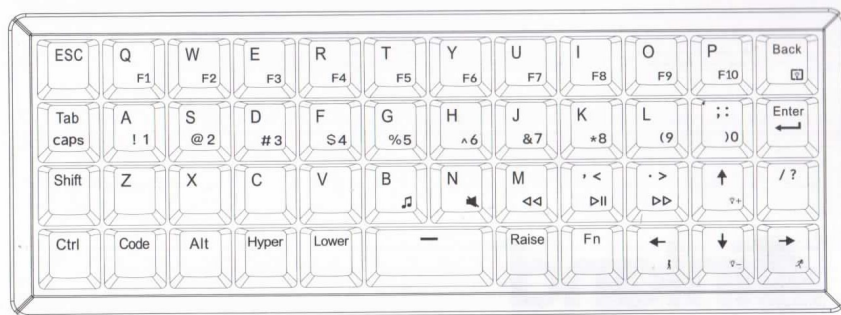
## **What's in the Package?**

- 1x 47-Keys Wired Mechanical Keyboard
- 1x USB Type-C Cable
- 1x User Manual
- 1x Keycap Puller

12



# **MK47 USER MANUAL**

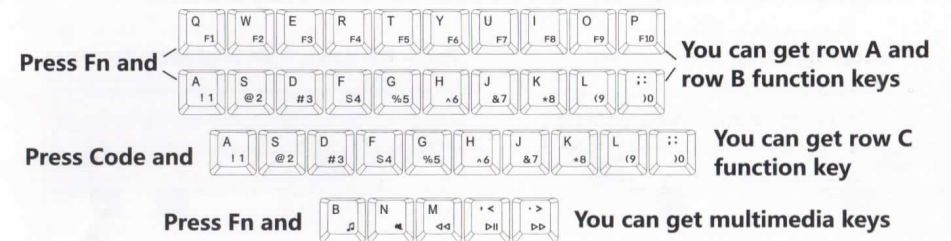


## Fully Customizable / Hot Swappable / RGB Lights

- Product Name:MK47 wired mechanical keyboard
- System Requirements:Windows /Mac
- Connection Mode: Wired (1.58m).
- Keyboard Interface: USB Type-C Interface
- Number of Keys: 47
- Switch : Mechanical Switch
- Luminous function: all keys RGB luminous
- Ergonomics: Support

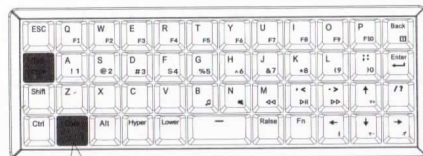
## 1. Function keys and multimedia keys

	Function keys	multimedia keys
Row A	F1 / F2 / F3 / F4 / F5 / F6 / F7 / F8 / F9 / F10	🎵 / 🖱️ / ⏮️ / ⏭️ / ⏩️
Row B	1 / 2 / 3 / 4 / 5 / 6 / 7 / 8 / 9 / 0	
Row C	! / @ / # / \$ / % / ^ / & / * / ( / )	



## 2. Toggles case mode / light mode(default streaming mode)

Press Tab+Code, switch case mode



Code+Tab

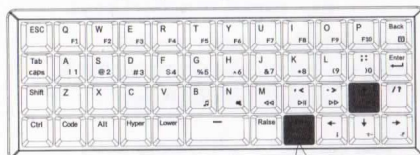
Press Fn+Back, switch light mode



Fn+Back

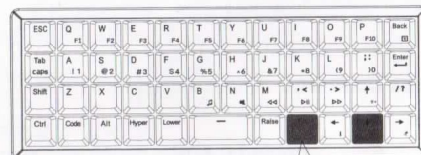
## 3. Adjust the back brightness of the keyboard

Press Fn+up, light brightness increase



Fn+up


Press Fn+down, light brightness decreases



Fn+down

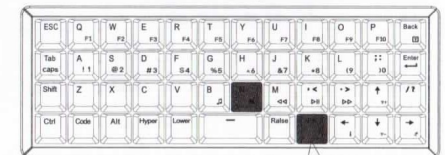
## 4. The function of multimedia

Press Fn+B, music



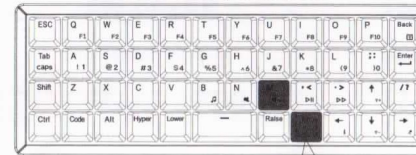
Fn+B

Press Fn+N, mute



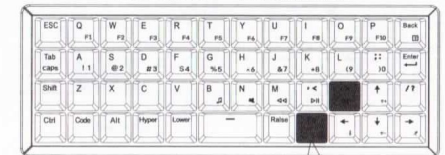
Fn+N

Press Fn+M, last one



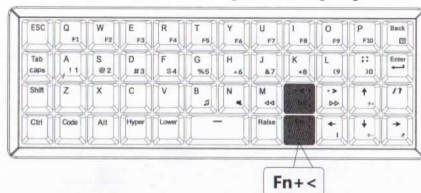
Fn+M

Press Fn+>, next one



Fn+>

Press Fn+ <, pause / play



Press Fn+right, adjust the fast breathing



Press Fn+left, adjust the slow breathing



## 5. Fn combined function key

FN+Q=F1

FN+W=F2

FN+E=F3

FN+R=F4

FN+T=F5

FN+Y=F6

FN+U=F7

FN+I=F8

FN+O=F9

FN+P=F10

FN+A=1

FN+S=2

FN+D=3

FN+G=5

FN+F=4

FN+H=6

FN+J=7

FN+K=8

FN+L=9

FN+;:=0

Code+A=!

Code+S=@

Code+D=#

Code+F=\$

Code+G=%

Code+H=^

Code+J=&

Code+K=\*

Code+L=(

Code+;:=)

<b>FN+back</b>	<b>Switch light mode(default streaming)</b>
<b>FN+up</b>	<b>Light brightness increases</b>
<b>FN+down</b>	<b>Light brightness decreases</b>
<b>FN+B</b>	<b>Music</b>
<b>FN+N</b>	<b>Mute</b>
<b>FN+M</b>	<b>Last one</b>
<b>FN+&lt;</b>	<b>Pause / play</b>
<b>FN+&gt;</b>	<b>Next one</b>
<b>Lower=Pgdn</b>	
<b>Raise=Pgup</b>	
<b>Hyper=DEL</b>	

## Lamp effect mode

- 1.Fn + Tab = Toggles the color of the backlight
- 2.Fn + backspace= Lamp efficiency mode switch
- 3.Fn + down= Light brightness increases
- 4.Fn + up = Light brightness decreases
- 5.Fn + left / right key to adjust the speed of the breathing lamp

## Case switching

CODE+TAB= caps lock,caps lock light is always on, corresponding to upper case state; repeat click to restore default backlight,corresponding to lowercase state.

## Restore factory settings

FN+ HYPER (hold down for 5 seconds) the whole keyboard flash 3 times, restore factory settings

## 6. Keyboard characteristics

- 47 Key Minimalist Style, Easy to Carry
- Full key support no conflict
- Huano Red Linear Switches
- Humanized multimedia function key
- 17 light effect modes
- The key line is separated and easy to use
- Support QMK function
- To learn about QMK functions,visit the following address:  
<https://docs.qmk.fm/#/zh-cn/keycodes>

## 7. FCC Statement

This device complies with part 15 of the FCC rules.

Operation is subject to the following two conditions

(1)this device may not cause harmful interferenceand

(2)this device must accept any interference received,including  
interference that may cause undesired operation.