



Computational Thinking

Web Development Boot Camp

Unit 01





What is computational thinking?

Computational Thinking

Computational thinking is a way of logically breaking down a problem so that we can develop a step-by-step solution.

Key principles of computational thinking include the following:


- Decomposition
- Pattern recognition
- Abstraction
- Algorithms



What is decomposition?

Decomposition

We use **decomposition** to break down a problem down into smaller, more manageable parts.






What is pattern recognition?

Pattern recognition

Once a problem is broken down, we use **pattern recognition** to find similarities and patterns among the smaller parts. This helps us solve the problem more efficiently.





What is abstraction?

Abstraction

Once patterns are recognized, we use **abstraction** to focus on important and relevant information and filter out what is not needed to solve our problem.



EXTRA INFORMATION EXTRA STUFF NOISE STUFF YOU DON'T NEED TO KNOW. STUFF TO
FILTER OUT. EXTRA INFORMATION EXTRA STUFF NOISE STUFF YOU DON'T NEED TO KNOW.
STUFF TO FILTER OUT. EXTRA INFORMATION EXTRA STUFF NOISE STUFF YOU DON'T NEED
THIS KNOW. STUFF TO FILTER OUT. KNOW. STUFF TO FILTER OUT. EXTRA INFORMATION
EXTRA STUFF NOISE STUFF YOU DON'T NEED TO KNOW. STUFF TO FILTER OUT. EXTRA
INFORMATION EXTRA STUFF NOISE STUFF YOU DON'T NEED TO KNOW. STUFF TO FILTER
EXTRA INFORMATION EXTRA STUFF NOISE STUFF YOU DON'T NEED TO KNOW. STUFF TO
FILTER OUT. EXTRA INFORMATION EXTRA STUFF NOISE STUFF YOU DON'T NEED TO KNOW.
STUFF TO FILTER OUT. EXTRA INFORMATION EXTRA STUFF NOISE STUFF YOU DON'T NEED
THIS KNOW. STUFF TO FILTER OUT. KNOW. STUFF TO FILTER OUT. EXTRA INFORMATION
EXTRA STUFF NOISE STUFF YOU DON'T NEED TO KNOW. STUFF TO FILTER OUT. EXTRA
INFORMATION EXTRA STUFF NOISE STUFF YOU DON'T NEED TO KNOW. STUFF TO FILTER
OUT. THIS KNOW. STUFF TO FILTER OUT. KNOW. STUFF TO FILTER OUT. EXTRA
INFORMATION EXTRA STUFF NOISE STUFF YOU DON'T NEED TO KNOW. STUFF TO FILTER T.



What is an algorithm?

Algorithm

After the other steps are complete, it is time for a plan. An **algorithm** is a set of step-by-step instructions that provide a solution to the problem.



HOW TO SOLVE A PUZZLE

1. Choose a puzzle
2. Flip all pieces face up
3. Find all the edge pieces.
4. Use edge pieces to create frame.
5. Group the remaining pieces by color.
6. In each color group, find the special pieces
7. Break down the image into small sections
8. Work on one section at a time, paying attention to colors and special pieces
9. Join completed section inside of frame.



**How do we apply computational thinking
to solve coding challenges?**

Our Problem-Solving Tools of the Trade

User stories and acceptance criteria help us clarify the scope of the problem and break it down into manageable parts.



User Story



Acceptance Criteria

Identifying Goals and Rewards: User Stories

A ****user story**** helps us identify the end goal and communicate how the solution will meet that goal.

A user story follows a specific format:

**“As a [user],
I want to [do something],
so that I can [realize a reward].”**



The **[user]** is the end user or customer.

The **[do something]** identifies the goal the solution must address.

The **[realize a reward]** describes when the goal is met.

Getting Specific: Acceptance Criteria


Acceptance criteria provide the conditions that must be met for the goal to be accomplished and the solution accepted by the user.

Acceptance criteria define what specific tasks or functions must be done to solve the problem presented in the user story and have a clear pass or fail result. All criteria must pass for the solution to be accepted.




For example: It's done when there is a contact form that includes a text box for a visitor's name and email.

Developing a Solution



The solution is a set of step-by-step instructions that address each of the acceptance criteria and clearly meet the user's goal and reward as described in the user story.



Instructor Demonstration

Mini-Project