


Our Company

Our Clients





Our Users

Our Instructors

	<input type="checkbox"/> <input type="checkbox"/> <input type="checkbox"/>
	<input type="checkbox"/> <input type="checkbox"/> <input type="checkbox"/>
	<input type="checkbox"/> <input type="checkbox"/> <input type="checkbox"/>

A diagram showing a 3x3 grid of squares. The top-left square is red, and the other eight squares are white. The grid is composed of three rows and three columns.

	NAME	DATE	TIME
	ADDRESS	CITY	STATE
	PHONE	TELETYPE	FAX

	<input type="text"/>	<input type="text"/>	<input type="text"/>
	<input type="text"/>	<input type="text"/>	<input type="text"/>
	<input type="text"/>	<input type="text"/>	<input type="text"/>