

Color Palette

<div></div>	dark green	#4f9e6d
<div></div>	mid green	#95d294
<div></div>	light green	#daf0b5
<div></div>	dark blue	#0c63bb
<div></div>	light blue	#22a3f4
<div></div>	dark brown	#690000
<div></div>	light brown	#f8f1dd
<div></div>	dark grey	#383838
<div></div>	mid grey	#6a6a6a
<div></div>	light grey	#4f9e6d
<div></div>	gold	#dcb61c

Fonts

RALEWAY BOLD
RALEWAY REGULAR
Hack Bold
Hack Regular
Helvetica Neue Bold
Helvetica Neue Medium
Helvetica Neue Regular
Helvetica Neue Light
Helvetica Neue Thin
Helvetica Neue Ultralight

Try 5j

```
1 # EasyVim
2 Easiest way to master the Vim editor
3
4 ## What is Vim
5 Very powerful Unix text editor
6
7 ## Why learn it?
8 - Fastest & most effective way to navigate, edit, insert or delete text
9 - It works for _code, prose, or class-notes
10 - It's available almost everywhere (any Unix dist, your VM, etc)
11
12 ## Any downsides?
13 Great power comes with great complexity
14 ... but that's why we're here, to make things easy
15
16
17 Login or register below and start learning!
18 Or **practice** it right in this editor, with suggestions as you go
19
20
```



Login with Facebook

Lessons

I Introduction

- 1 modes ✓
- 2 lessons & challenges ✓

II Movement

- 1 basic ✓
- 2 words
- 3 lines

III Advanced

- 1 history
- 2 positioning
- 3 jumping

IV Expert

- 1 commands
- 2 finding

History

-2 xp click

-1 xp left

+3 xp 2W

-2 xp click

-2 xp click

LEVEL 5 reached

+4 xp 10k

-1 xp up

+2 xp bb

+1 xp e

+1 xp e

-1 xp down

10 KEY MOVEMENTS

```
1 # Word Movement
2 Vim provides powerful text objects
3 The most used one is the word object
4
5 # W
6 W goes one WORD forward
7 w goes one word forward
8 we'll go over the difference between these two later
9
10 # B
11 B goes one WORD backwards
12 similarly, b goes one word backwards
13
14 # E
15 E goes to the end of the current WORD
16 same as before, e operates on words
17 advanced tip: GE goes to the end of the previous WORD
18
20
```

2W

new keys

w next word
b back word


e end of word

previous lessons

h left
l right

j down
k up

Challenges

ninjas vs pirates 
[challenge a friend!](#) 10 gold

a night's sleep #1
[challenge a friend!](#) 10 gold

vice versa

pizza or pasta
[challenged by Emily](#) 
[earn 20 gold](#)

ich bin brot

look closely
unlock at lv 5

stable swap
unlock at lv 5

Turn the text in the editor into the following in as few keystrokes as possible:
The quick lazy dog jumps over the brown fox.

Keys so far (8):
llwdwpup

f.

1

2

The quick brown fox jumps over the lazy dog.

Retry 5 gold

world			friends		
1	John	9	6	Emily	13
2	Angelina	10	12	John	21
3	Russel	10			
			
7	You	14			

History


- 2 xp

click
- 1 xp

left
- +3 xp

2W
- 2 xp

click
- 2 xp

click
-  BADGE

earned
- +4 xp

10k
- 1 xp

up
- +2 xp

bb
- +5 gold
- +1 xp

e
- 1 xp

down



Sections

- 1 basic movement
- 2 word movement
- 3 line movement
- 4 history
- 5 positioning
- 6 jumping
- 7 commands
- 8 finding

^x means ctrl-x
X means shift-x

basic movement

- H** move one character left
- L** move one character right
- J** move one line down
- K** move one line up

word movement

- W** start of next word
- w** start of next WORD
- B** start of previous word
- b** start of previous WORD
- e** end of word
- E** end of WORD

word: sequence of letters,
digits and underscores

WORD: sequence of non-blank
characters separated by
whitespace (can contain punctuation)

line movement

- 0** beginning of line
- \$** end of line
- ^** first non-blank on the line

history

- u** undo
- ^r** redo

positioning

- H** top of screen
- M** middle of screen
- L** bottom of screen

jumping

- ^o** jump to last cursor position
- ^i** jump to next cursor position

commands

- c** change (cut & insert)
- d** delete (cut)
- y** yank (copy)
- p** put (paste) after cursor
- P** put (paste) before cursor
- x** delete (cut) char after cursor
- X** delete (cut) char before cursor
- .** repeat last command

C D Y act from the cursor the the end of the line
cc dd yy act on the entire line

finding

- f** first occurrence of char to the right
- F** first occurrence of char to the left
- t** till before char to the right (exclusive)
- T** till before char to the left (exclusive)

Profile

- Achievements
- Preferences
- Progress
- Themes

Achievements



Bull's Eye
Did something good



King
1st place in chalenge



Speedster
Did something fast

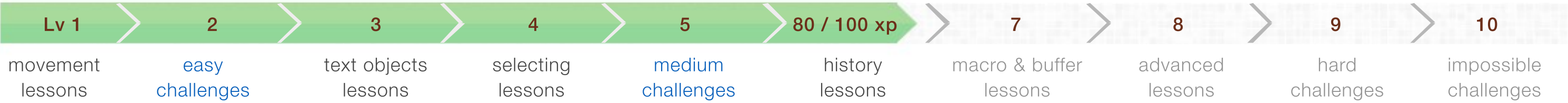


Badge Master
Get 10 badges

Preferences

- [Change password](#)
- [Sign out](#)
- [Change something](#)

Progress



85 gold available

Themes

```
1 function findSequence(goal) {
2   function find(start, history) {
3     if (start == goal)
4       return history;
5     else if (start > goal)
6       return null;
7     else
8       return find(start + 5, "(" + history + " + 5") ||
9         find(start + 3, "(" + history + " + 3)");
10  }
11  return find(1, "1");
12 }
```

Solarized
selected

```
1 function findSequence(goal) {
2   function find(start, history) {
3     if (start == goal)
4       return history;
5     else if (start > goal)
6       return null;
7     else
8       return find(start + 5, "(" + history + " + 5") ||
9         find(start + 3, "(" + history + " + 3)");
10  }
11  return find(1, "1");
12 }
```

MDN
100 gold

```
1 function findSequence(goal) {
2   function find(start, history) {
3     if (start == goal)
4       return history;
5     else if (start > goal)
6       return null;
7     else
8       return find(start + 5, "(" + history + " + 5") ||
9         find(start + 3, "(" + history + " + 3)");
10  }
11  return find(1, "1");
12 }
```

Bespin
150 gold

```
1 function findSequence(goal) {
2   function find(start, history) {
3     if (start == goal)
4       return history;
5     else if (start > goal)
6       return null;
7     else
8       return find(start + 5, "(" + history + " + 5") ||
9         find(start + 3, "(" + history + " + 3)");
10  }
11  return find(1, "1");
12 }
```

Material
unlocked