

# SUPERMARKET SALES PERFORMANCE DASHBOARD

Sales, Profit and Category Insights - 2024

19K

Total Sales

3.25K

Total Profit

193.26

Average Order Value

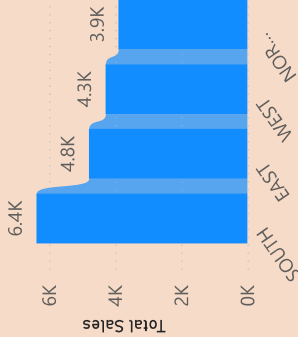
16.81

Total Profit %

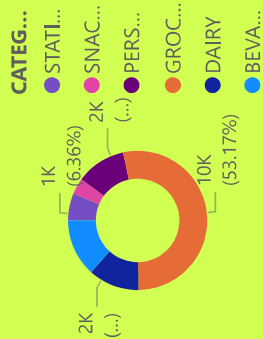
REGION

- ☐ EAST
- ☐ NORTH
- ☐ SOUTH
- ☐ WEST

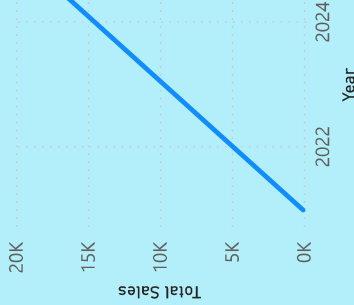
Total Sales by REGION



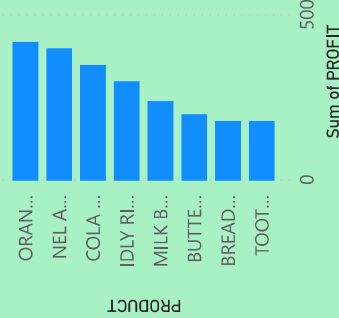
Total Sales by CATEGORY



Total Sales by Year



Sum of PROFIT by PRODUCT



PRODUCT

- ☐ 3ROSES 250G
- ☐ ANIL RAGI VERMICELLI
- ☐ ANIL ROASTED RAVA ...
- ☐ APSARA PENCIL 1 BOX
- ☐ BREAD LOAF
- ☐ BUTTER 500G
- ☐ CHICK PEAS 1KG
- ☐ COLA 1.5L