


[ACB-25] [Account] The billing information cannot be updated

Created: 18/May/24 Updated: 18/May/24

Status:	To Do		
Project:	AcademyBugs		
Components:	None		
Affects versions:	None		
Fix versions:	Bugs_Release1		
Type:	Bug	Priority:	High
Reporter:	Catrinel Alexandra Rîpeanu	Assignee:	Catrinel Alexandra Rîpeanu
Resolution:	Unresolved	Votes:	0
Labels:	Performance		
Remaining Estimate:	Not Specified		
Time Spent:	Not Specified		
Original estimate:	Not Specified		
Environment:	Operating system: Windows 11 Browser: Google Chrome		
Attachments:	 25.png		
Sprint:	ACB Sprint 1		

Description

Steps to reproduce

1. Open <https://academybugs.com>

2. Click the Find Bugs link on the navigation bar

3. Open a product

4. Click "Sign Up" at the bottom of right side menu

5. Sign up with fake data if you are not signed up. Otherwise enter your credentials and log in

6. At the bottom of the right side menu select Billing Information

7. Fill out the billing information form

8. Click "Update"

Expected Result

Billing information should be updated after filling out the form and clicking "Update"

Actual Result

Billing information loads infinitely after filling out the form and clicking "Update"

[ACB-24] [Account] The order history loads infinitely

Created: 18/May/24 Updated: 18/May/24

Status:	To Do		
Project:	AcademyBugs		
Components:	None		
Affects versions:	None		
Fix versions:	Bugs_Release1		

Type:	Bug	Priority:	High
Reporter:	Catrinel Alexandra Rîpeanu	Assignee:	Catrinel Alexandra Rîpeanu
Resolution:	Unresolved	Votes:	0
Labels:	Performance		

Remaining Estimate:	Not Specified
Time Spent:	Not Specified
Original estimate:	Not Specified
Environment:	Operating system: Windows 11
	Browser: Google Chrome

Attachments:	 24.png  24_a.png
Sprint:	ACB Sprint 1


Description

Steps to reproduce:
<div><div>1. Open https://academybugs.com</div><div>2. Click the Find Bugs link on the navigation bar</div><div>3. Open a product</div><div>4. Sign up if you are not signed up or log in at the bottom of right side menu</div><div>5. Add products to Cart and click Checkout</div><div>6. At the bottom of the right side menu select Order History</div></div>
Expected Result
Your Order History section should show appropriate info
Actual Result
Your Order History section loads infinitely

[ACB-23] [Shopping Cart] The grand total is \$100 more than the sum of all products in the cart	Created: 18/May/24
Updated: 18/May/24	

Status:	To Do
Project:	AcademyBugs
Components:	None
Affects versions:	None
Fix versions:	Bugs_Release1

Type:	Bug	Priority:	Highest
Reporter:	Catrinel Alexandra Rîpeanu	Assignee:	Catrinel Alexandra Rîpeanu
Resolution:	Unresolved	Votes:	0
Labels:	Functional		
Remaining Estimate:	Not Specified		
Time Spent:	Not Specified		
Original estimate:	Not Specified		
Environment:	Operating system: Windows 11		
	Browser: Google Chrome		

Attachments:	 23.png
Sprint:	ACB Sprint 1

Description

Steps to reproduce:
<div><div>1. Open https://academybugs.com</div></div>

2. Click the Find Bugs link on the navigation bar
3. Add one or more products to the cart
4. Click the "View cart" link on top of the page, or click "Continue to Shipping" in the checkout details page
Expected Result
The grand total should be equal to the sum of all products in the cart
Actual Result
The grand total is \$100 more than the sum of all products in the cart

--

[ACB-22] [Shopping Cart] There is big space before the last letter in "Return to Store" Created: 18/May/24 Updated: 18/May/24

Status:	To Do
Project:	AcademyBugs
Components:	None
Affects versions:	None
Fix versions:	Bugs_Release1

Type:	Bug	Priority:	Low
Reporter:	Catrinel Alexandra Rîpeanu	Assignee:	Catrinel Alexandra Rîpeanu
Resolution:	Unresolved	Votes:	0
Labels:	Content		
Remaining Estimate:	Not Specified		
Time Spent:	Not Specified		
Original estimate:	Not Specified		
Environment:	Operating system: Windows 11		
	Browser: Google Chrome		

Attachments:	 22.png
Sprint:	ACB Sprint 1

Description

Steps to reproduce
1. Open https://academybugs.com
2. Click the Find Bugs link on the navigation bar
3. Open a product and add product to cart
4. Open the cart at the bottom of right side menu
5. Clear the cart if there are any items
Expected Result
The caption of the "Return to Store" button should be written with even spacing between letters
Actual Result
There is too much space before the last letter in "Return to Store"

--

[ACB-21] [Product Details] The page freezes when increasing the product quantity having green or pink colors chosen

Created: 18/May/24 Updated: 18/May/24

Status:	To Do		
Project:	AcademyBugs		
Components:	None		
Affects versions:	None		
Fix versions:	Bugs_Release1		

Type:	Bug	Priority:	High
Reporter:	Catrinel Alexandra Rîpeanu	Assignee:	Catrinel Alexandra Rîpeanu
Resolution:	Unresolved	Votes:	0
Labels:	CrashBug		
Remaining Estimate:	Not Specified		
Time Spent:	Not Specified		
Original estimate:	Not Specified		
Environment:	Operating system: Windows 11 Browser: Google Chrome		

Attachments:	21.png 21_a.png
Sprint:	ACB Sprint 1

Description

Steps to reproduce:

1. Open <https://academybugs.com>

2. Click the Find Bugs link on the navigation bar

3. Open a product that has color options

4. Choose the pink or green color

5. Increase the product quantity by 1 or more

Expected Result

User should be able to increase the quantity to a desired value

Actual Result

The page becomes unresponsive when increasing the quantity with the pink or green colors chosen

[ACB-20] [Shopping Cart] The product quantity cannot be increased past 2

Created: 18/May/24 Updated: 18/May/24

Status:	To Do		
Project:	AcademyBugs		
Components:	None		
Affects versions:	None		
Fix versions:	Bugs_Release1		

Type:	Bug	Priority:	High
Reporter:	Catrinel Alexandra Rîpeanu	Assignee:	Catrinel Alexandra Rîpeanu
Resolution:	Unresolved	Votes:	0
Labels:	Functional		
Remaining Estimate:	Not Specified		

Time Spent:	Not Specified
Original estimate:	Not Specified
Environment:	Operating system: Windows 11
	Browser: Google Chrome

Attachments:	 20.png
Sprint:	ACB Sprint 1

Description
<p>Steps to reproduce:</p> <ol style="list-style-type: none">1. Open https://academybugs.com2. Click the Find Bugs link on the navigation bar3. Add one or more products to the cart4. Click the "View cart" link on top of the page5. Set the products quantity to 3 or more6. Click "update" below <p>Expected Result</p> <p>The product quantity can be increased past 2</p> <p>Actual Result</p> <p>When clicking on the update button the product quantity becomes 2 again</p>

--

[ACB-19] [Shopping Cart] There are unreadable symbols in the shopping cart popup Created: 18/May/24 Updated: 18/May/24	
Status:	To Do
Project:	AcademyBugs
Components:	None
Affects versions:	None
Fix versions:	Bugs_Release1

Type:	Bug	Priority:	Low
Reporter:	Catrinel Alexandra Rîpeanu	Assignee:	Catrinel Alexandra Rîpeanu
Resolution:	Unresolved	Votes:	0
Labels:	Content		
Remaining Estimate:	Not Specified		
Time Spent:	Not Specified		
Original estimate:	Not Specified		
Environment:	Operating system: Windows 11		
	Browser: Google Chrome		

Attachments:	 19.png
Sprint:	ACB Sprint 1

Description
<p>Steps to reproduce:</p> <ol style="list-style-type: none">1. Open https://academybugs.com2. Click the Find Bugs link on the navigation bar3. Add one or more products to the cart

4. Click "View Cart" on top of the page
5. Scroll down to the Shopping Cart section of the right side menu
6. Hover over the Shopping Cart caption
Expected Result
All characters should be clear and readable to a regular user
Actual Result
There are unreadable symbols in the shopping cart popup

--

[ACB-18] [Sign In] The billing address loads infinitely Created: 18/May/24 Updated: 18/May/24

Status:	To Do
Project:	AcademyBugs
Components:	None
Affects versions:	None
Fix versions:	Bugs_Release1

Type:	Bug	Priority:	Medium
Reporter:	Catrinel Alexandra Rîpeanu	Assignee:	Catrinel Alexandra Rîpeanu
Resolution:	Unresolved	Votes:	0
Labels:	Performance		
Remaining Estimate:	Not Specified		
Time Spent:	Not Specified		
Original estimate:	Not Specified		
Environment:	Operating system: Windows 11		
	Browser: Google Chrome		

Attachments:	 18.png
Sprint:	ACB Sprint 1


Description

Action Performed
1. Open https://academybugs.com
2. Click the Find Bugs link on the navigation bar
3. Open a product
4. Sign up if you are not signed up or log in at the bottom of right side menu
5. At the bottom of the right side menu select Dashboard
6. Scroll up to the Billing Address section
Expected Result
The Billing Address section should show appropriate info
Actual Result
The Billing Address section loads infinitely

--

[ACB-17] [Product Details] Item images have unnecessary space underneath

Created: 18/May/24 Updated: 18/May/24


Status:	To Do		
Project:	AcademyBugs		
Components:	None		
Affects versions:	None		
Fix versions:	Bugs_Release1		
Type:	Bug	Priority:	Low
Reporter:	Catrinel Alexandra Rîpeanu	Assignee:	Catrinel Alexandra Rîpeanu
Resolution:	Unresolved	Votes:	0
Labels:	Visual		
Remaining Estimate:	Not Specified		
Time Spent:	Not Specified		
Original estimate:	Not Specified		
Environment:	Operating system: Windows 11 Browser: Google Chrome		
Attachments:	 17.png		
Sprint:	ACB Sprint 1		

Description
Steps to reproduce 1. Open https://academybugs.com 2. Click the Find Bugs link on the navigation bar 3. Open a product 4. Find the Store Menu section in the right side menu 5. Choose "All Items" Expected Result Item images should have no space underneath Actual Result Item images have unnecessary space underneath

[ACB-16] [Product Details] The product in the Hot Item section keeps loading

Created: 18/May/24 Updated: 18/May/24

Status:	To Do		
Project:	AcademyBugs		
Components:	None		
Affects versions:	None		
Fix versions:	Bugs_Release1		
Type:	Bug	Priority:	High
Reporter:	Catrinel Alexandra Rîpeanu	Assignee:	Catrinel Alexandra Rîpeanu
Resolution:	Unresolved	Votes:	0
Labels:	Performance		
Remaining Estimate:	Not Specified		
Time Spent:	Not Specified		

Original estimate:	Not Specified
Environment:	Operating system: Windows 11
	Browser: Google Chrome
Attachments:	 16.png
Sprint:	ACB Sprint 1


Description

Steps to reproduce: 1. Open https://academybugs.com 2. Click the Find Bugs link on the navigation bar 3. Open a product 4. Open the product in the Hot Item section of the right side menu Expected Result The product in the Hot Item section should be displayed Actual Result The page loads infinitely

--

[ACB-15] [Sign In] The title of the password field is misaligned. Created: 18/May/24 Updated: 18/May/24	
Status:	To Do
Project:	AcademyBugs
Components:	None
Affects versions:	None
Fix versions:	Bugs_Release1

Type:	Bug	Priority:	Low
Reporter:	Catrinel Alexandra Rîpeanu	Assignee:	Catrinel Alexandra Rîpeanu
Resolution:	Unresolved	Votes:	0
Labels:	Visual		
Remaining Estimate:	Not Specified		
Time Spent:	Not Specified		
Original estimate:	Not Specified		
Environment:	Operating system: Windows 11		
	Browser: Google Chrome		

Attachments:	 15.png
Sprint:	ACB Sprint 1

Description


Steps to reproduce: 1. Open https://academybugs.com 2. Click the Find Bugs link on the navigation bar 3. Open a product 4. Scroll down to the bottom of the right side menu 5. Click "Sign In" without filling the form to open the Sign In page Expected Result
--

[ACB-14] [Sign In] The page becomes unresponsive when clicking on the Retrieve Password button Created:

18/May/24 Updated: 18/May/24

Status:	To Do		
Project:	AcademyBugs		
Components:	None		
Affects versions:	None		
Fix versions:	Bugs_Release1		

Type:	Bug	Priority:	High
Reporter:	Catrinel Alexandra Rîpeanu	Assignee:	Catrinel Alexandra Rîpeanu
Resolution:	Unresolved	Votes:	0
Labels:	CrashBug		
Remaining Estimate:	Not Specified		
Time Spent:	Not Specified		
Original estimate:	Not Specified		
Environment:	Operating system: Windows 11 Browser: Google Chrome		

Attachments:	 14.png
Sprint:	ACB Sprint 1

Description

Steps to Reproduce

1. Open <https://academybugs.com>

2. Click the Find Bugs link on the navigation bar

3. Open a product

4. Scroll down to the Your Account section of the right side menu

5. Click "Sign In"

6. In the Returning Customer section click "Forgot Your Password?"

7. Enter your email in the field and click "Retrieve Password"

Expected Result

The password should be sent to the entered email

Actual Result

The page becomes unresponsive when clicking on "Retrieve Password" and no email is sent

[ACB-13] [Product Details] The page freezes when changing the currency Created: 18/May/24 Updated: 18/May/24	
Status:	To Do

Project:	AcademyBugs
Components:	None
Affects versions:	None
Fix versions:	Bugs_Release1

Type:	Bug	Priority:	High
Reporter:	Catrinel Alexandra Rîpeanu	Assignee:	Catrinel Alexandra Rîpeanu
Resolution:	Unresolved	Votes:	0
Labels:	CrashBug		
Remaining Estimate:	Not Specified		
Time Spent:	Not Specified		
Original estimate:	Not Specified		
Environment:	Operating system: Windows 11 Browser: Google Chrome		

Attachments:	 13.png  13_a.png
Sprint:	ACB Sprint 1

Description
<p>Steps to reproduce:</p> <ol style="list-style-type: none">1. Open https://academybugs.com2. Click the Find Bugs link on the navigation bar3. Open a product4. Change the currency in the right side menu <p>Expected Result</p> <p>The currency should be changed as expected</p> <p>Actual Result</p> <p>The page freezes when changing the currency</p>

--

[ACB-12] [Sign In] The text under the New User section is not in English Created: 18/May/24 Updated: 18/May/24	
Status:	To Do
Project:	AcademyBugs
Components:	None
Affects versions:	None
Fix versions:	Bugs_Release1

Type:	Bug	Priority:	Low
Reporter:	Catrinel Alexandra Rîpeanu	Assignee:	Catrinel Alexandra Rîpeanu
Resolution:	Unresolved	Votes:	0
Labels:	Content		
Remaining Estimate:	Not Specified		
Time Spent:	Not Specified		
Original estimate:	Not Specified		
Environment:	Operating system: Windows 11 Browser: Google Chrome		

Attachments:	 12.png
Sprint:	ACB Sprint 1

Description

Steps to reproduce: 1. Open https://academybugs.com 2. Click the Find Bugs link on the navigation bar 3. Open a product 4. Scroll down to the bottom of the right side menu 5. Click "Sign In" to open the sign in page Expected Result The text under the New User section should be in English Actual Result The text under the New User section is in another language

--

[ACB-11] [Product Details] The caption of the Sign In button is misaligned vertically. Created: 18/May/24 Updated: 18/May/24	
Status:	To Do
Project:	AcademyBugs
Components:	None
Affects versions:	None
Fix versions:	Bugs_Release1

Type:	Bug	Priority:	Low
Reporter:	Catrinel Alexandra Rîpeanu	Assignee:	Catrinel Alexandra Rîpeanu
Resolution:	Unresolved	Votes:	0
Labels:	Visual		
Remaining Estimate:	Not Specified		
Time Spent:	Not Specified		
Original estimate:	Not Specified		
Environment:	Operating system: Windows 11 Browser: Google Chrome		


Attachments:	 11.png
Sprint:	ACB Sprint 1

Description

Steps to reproduce: 1. Open https://academybugs.com 2. Click the Find Bugs link on the navigation bar 3. Open a product 4. Scroll to the bottom and find the sign in form in the right side menu 5. Enter any login and password that are not registered and click "Sign In" Expected Result The caption of the Sign In button should be centered vertically Actual Result

[ACB-10] [Product Details] The Sign In button overlaps the footer

Created: 18/May/24 Updated: 18/May/24

Status:	To Do		
Project:	AcademyBugs		
Components:	None		
Affects versions:	None		
Fix versions:	Bugs_Release1		
Type:	Bug	Priority:	Low
Reporter:	Catrinel Alexandra Rîpeanu	Assignee:	Catrinel Alexandra Rîpeanu
Resolution:	Unresolved	Votes:	0
Labels:	Visual		
Remaining Estimate:	Not Specified		
Time Spent:	Not Specified		
Original estimate:	Not Specified		
Environment:	Operating system: Windows 11 Browser: Google Chrome		
Attachments:	 10.png		
Sprint:	ACB Sprint 1		

Description

Steps to reproduce:

1. Open <https://academybugs.com>

2. Click the Find Bugs link on the navigation bar

3. Open a product with no color selection options

4. Scroll down to the bottom of the right side menu

Expected Result

The Sign In button should be displayed above the footer

Actual Result

The Sign In button overlaps the footer

[ACB-9] [Product Details] The filter by price doesn't work in the product details or product list pages		Created:
18/May/24		Updated: 18/May/24
Status:	To Do	
Project:	AcademyBugs	
Components:	None	
Affects versions:	None	
Fix versions:	Bugs_Release1	

Type:	Bug	Priority:	Medium
Reporter:	Catrinel Alexandra Rîpeanu	Assignee:	Catrinel Alexandra Rîpeanu
Resolution:	Unresolved	Votes:	0
Labels:	Functional		
Remaining Estimate:	Not Specified		
Time Spent:	Not Specified		
Original estimate:	Not Specified		
Environment:	Operating system: Windows 11 Browser: Google Chrome		

Attachments:	 9.png
Sprint:	ACB Sprint 1

Description

Steps to reproduce:

1. Open <https://academybugs.com>

2. Click the Find Bugs link on the navigation bar

3. Open a product

4. On the right side menu find the Filter by Price section

5. Select any of the price ranges

6. Also open any item from the right side Store Menu and select the price ranges on the right side menu

Expected Result

A list of products in the selected price range should be displayed

Actual Result

The same page reloads

[ACB-8] [Product Details] The twitter share button in the product details page is broken. Created: 18/May/24 Updated: 18/May/24

Status:	To Do
Project:	AcademyBugs
Components:	None
Affects versions:	None
Fix versions:	Bugs_Release1

Type:	Bug	Priority:	Medium
Reporter:	Catrinel Alexandra Rîpeanu	Assignee:	Catrinel Alexandra Rîpeanu
Resolution:	Unresolved	Votes:	0
Labels:	Functional		
Remaining Estimate:	Not Specified		
Time Spent:	Not Specified		
Original estimate:	Not Specified		
Environment:	Operating system: Windows 11 Browser: Google Chrome		

Attachments:	 8.png  8_a.png
--------------	---

5/19/24, 12:26 AM	Jira
Sprint:	ACB Sprint 1
Description	
Steps to reproduce: <ol style="list-style-type: none">1. Open https://academybugs.com2. Click the Find Bugs link on the navigation bar3. Open a product4. Click the twitter share button Expected Result <p>The twitter share button should display an appropriate page</p> Actual Result <p>The twitter share button shows an error page</p>	

[ACB-7] [Product Details] The My Space share page loads infinitely Created: 18/May/24 Updated: 18/May/24			
Status:	To Do		
Project:	AcademyBugs		
Components:	None		
Affects versions:	None		
Fix versions:	Bugs_Release1		
Type:	Bug	Priority:	Low
Reporter:	Catrinel Alexandra Rîpeanu	Assignee:	Catrinel Alexandra Rîpeanu
Resolution:	Unresolved	Votes:	0
Labels:	Performance		
Remaining Estimate:	Not Specified		
Time Spent:	Not Specified		
Original estimate:	Not Specified		
Environment:	Operating system: Windows 11 Browser: Google Chrome		
Attachments:	7.png 7_a.png		
Sprint:	ACB Sprint 1		

Description	
Steps to reproduce: <ol style="list-style-type: none">1. Open https://academybugs.com2. Click the Find Bugs link on the navigation bar3. Open a product4. Click the My Space share link Expected Result <p>The user should be able to share the product through My Space</p> Actual Result <p>My Space share page loads infinitely</p>	

[ACB-6] [Product Details] The manufacturer link in the product details page is broken

Created: 18/May/24 Updated: 18/May/24

Status:	To Do
Project:	AcademyBugs
Components:	None
Affects versions:	None
Fix versions:	Bugs_Release1

Type:	Bug	Priority:	Medium
Reporter:	Catrinel Alexandra Rîpeanu	Assignee:	Catrinel Alexandra Rîpeanu
Resolution:	Unresolved	Votes:	0
Labels:	Functional		
Remaining Estimate:	Not Specified		
Time Spent:	Not Specified		
Original estimate:	Not Specified		
Environment:	Operating system: Windows 11 Browser: Google Chrome		

Attachments:	 6.png  6_a.png
Sprint:	ACB Sprint 1

Description

Steps to reproduce: <div>1. Open https://academybugs.com</div> <div>2. Click the Find Bugs link on the navigation bar</div> <div>3. Open a product</div> <div>4. Click the manufacturer link under the quantity</div>
Expected Result <div>The manufacturer link should display an appropriate page</div>
Actual Result <div>The manufacturer link opens an error page</div>

--

[ACB-5] [Product Details] The yellow and orange colors of the product are misspelled

Created: 18/May/24 Updated: 18/May/24

Status:	To Do
Project:	AcademyBugs
Components:	None
Affects versions:	None
Fix versions:	Bugs_Release1

Type:	Bug	Priority:	Low
Reporter:	Catrinel Alexandra Rîpeanu	Assignee:	Catrinel Alexandra Rîpeanu
Resolution:	Unresolved	Votes:	0
Labels:	Content		
Remaining Estimate:	Not Specified		

Time Spent:	Not Specified
Original estimate:	Not Specified
Environment:	Operating system: Windows 11
	Browser: Google Chrome


Attachments:	 5.png  5_a.png
Sprint:	ACB Sprint 1

Description

Steps to reproduce: <ol style="list-style-type: none">1. Open https://academybugs.com2. Click the Find Bugs link on the navigation bar3. Open a product with color options4. Choose the Yellow and Orange colors Expected Result <p>The yellow and orange colors are spelled correctly</p> Actual Result <p>Yellow is misspelled as "Yelow" and Orange as "Orang"</p>

[ACB-4] [Product Details] The page becomes unresponsive when clicking on the Post Comment button Created:			
18/May/24 Updated: 18/May/24			
Status:	To Do		
Project:	AcademyBugs		
Components:	None		
Affects versions:	None		
Fix versions:	Bugs_Release1		

Type:	Bug	Priority:	High
Reporter:	Catrinel Alexandra Rîpeanu	Assignee:	Catrinel Alexandra Rîpeanu
Resolution:	Unresolved	Votes:	0
Labels:	CrashBug		
Remaining Estimate:	Not Specified		
Time Spent:	Not Specified		
Original estimate:	Not Specified		
Environment:	Operating system: Windows 11		
	Browser: Google Chrome		

Attachments:	 4.png
Sprint:	ACB Sprint 1

Description

Steps to reproduce: <ol style="list-style-type: none">1. Open https://academybugs.com2. Click the Find Bugs link on the navigation bar3. Open a product4. Scroll down to the Leave a Reply section
--

5/19/24, 12:26 AM

Jira

5. Fill out the comment form

6. Click "Post Comment"

Expected Result

The comment should be posted under the product

Actual Result


The page becomes unresponsive when clicking on "Post Comment"

[ACB-3] [Product Pages] The product image is not completely displayed

Created: 18/May/24 Updated: 18/May/24

Status:	To Do		
Project:	AcademyBugs		
Components:	None		
Affects versions:	None		
Fix versions:	Bugs_Release1		

Type:	Bug	Priority:	Medium
Reporter:	Catrinel Alexandra Rîpeanu	Assignee:	Catrinel Alexandra Rîpeanu
Resolution:	Unresolved	Votes:	0
Labels:	Visual		
Remaining Estimate:	Not Specified		
Time Spent:	Not Specified		
Original estimate:	Not Specified		
Environment:	Operating system: Windows 11 Browser: Google Chrome		

Attachments:	 3.png
Sprint:	ACB Sprint 1

Description

Steps to reproduce:

1. Open <https://academybugs.com>

2. Click the Find Bugs link on the navigation bar

3. Click on "Dark Grey Jeans" product

Expected Result

The product image should fill the box entirely

Actual Result

The image has a white space on the right

[ACB-2] [Product Details] The short description and the extended description of the product are not in English

Created: 18/May/24 Updated: 18/May/24

Status:	To Do
---------	-------

Project:	AcademyBugs
Components:	None
Affects versions:	None
Fix versions:	Bugs_Release1

Type:	Bug	Priority:	Medium
Reporter:	Catrinel Alexandra Rîpeanu	Assignee:	Catrinel Alexandra Rîpeanu
Resolution:	Unresolved	Votes:	0
Labels:	Content		
Remaining Estimate:	Not Specified		
Time Spent:	Not Specified		
Original estimate:	Not Specified		
Environment:	Operating system: Windows 11		
	Browser: Google Chrome		

Attachments:	 2.png
Sprint:	ACB Sprint 1

Description

Steps to reproduce:

1. Open <https://academybugs.com>

2. Click the Find Bugs link on the navigation bar

3. Open a product

Expected Result

The short description and description of the product should be in English

Actual Result

The short description and description of the product are not in English

--

[ACB-1] [Filter] Page becomes unresponsive when user clicks on the number of results shown

Created: 11/Mar/24

Updated: 18/May/24

Status:	To Do
Project:	AcademyBugs
Components:	None
Affects versions:	None
Fix versions:	Bugs_Release1

Type:	Bug	Priority:	High
Reporter:	Catrinel Alexandra Rîpeanu	Assignee:	Catrinel Alexandra Rîpeanu
Resolution:	Unresolved	Votes:	0
Labels:	CrashBug		
Remaining Estimate:	Not Specified		
Time Spent:	Not Specified		
Original estimate:	Not Specified		
Environment:	Operating system: Windows 11		
	Browser: Google Chrome		

Attachments:	 1.png
Sprint:	ACB Sprint 1

Description

Page becomes unresponsive when user clicks on the number of results/products shown

Steps to reproduce:

- 1. Open <https://academybugs.com>
- 2. Click the Find Bugs link on the navigation bar
- 3. Click on the buttons at the top left to show a certain number of results

Expected result: The selected number of results should be displayed according to the clicked buttons

Actual result: The page freezes when clicking on the numbers of results