

HailoRT User Guide

Release 4.21.0
30 March 2025




Table of Contents

I	User Guide	2
1	HailoRT Overview	3
1.1	Included in this Package	3
1.2	HailoRT Library (C/C++ API)	4
1.3	HailoRT Python API	4
1.4	HailoRT CLI	4
1.5	PCIe Driver	4
1.6	Yocto Layer	4
1.7	Hailo Firmware	4
1.8	Hailo GStreamer Plugin	4
2	Changelog	5
3	Installation	15
3.1	System Requirements	15
3.2	Installation on Ubuntu	16
3.3	Installation on Yocto-based Linux Distribution	19
3.4	Compiling from Sources	19
3.5	Validating that the PCIe Driver was Successfully Installed on Linux	22
3.6	Linux Installation Troubleshooting	22
3.7	Installation on Windows	23
4	Installation of HailoRT Inside a Docker Container	26
4.1	Docker Installation	26
4.2	Running HailoRT Container from Pre-Built Docker Image	26
5	Tutorials	28
5.1	C inference tutorial	28
5.2	C++ inference tutorial	43
5.3	Python Async Inference Tutorial - Single Model	62
5.4	Python Async Inference Tutorial - Multiple Models	63
5.5	Python Inference Tutorial - Single Model	65
5.6	Python Inference Tutorial - Multi Process Service and Model Scheduler	67
5.7	Python Power Measurement Tutorial	69
6	Running Inference	71
6.1	Inference Stages	71
6.2	Data Formats	72
6.3	Python Inference API	76
6.4	C/C++ Inference API	76
6.5	InferModel API	77
6.6	Device virtualization	78
6.7	Environment Variables	78
6.8	Model Scheduler and Compiling Models Together	79
6.9	Model Scheduler	79
6.10	Model Scheduler Optimizations	80
6.11	Stream Multiplexer	81
6.12	Multi-Process Service	82
7	Command Line Tools	85
7.1	Scan Tool	85
7.2	Parse-HEF Tool	85

7.3	Inference	86
7.4	Benchmarking Tool	87
7.5	Monitor	88
7.6	HailoRT Profiler	89
7.7	Firmware Tools	90
8	PCIe Driver	92
8.1	Manual Setup	92
8.2	Parameters	93
9	SoC Features	95
9.1	Temperature Monitoring	95
9.2	User Configuration	96
9.3	Power Modes	98
10	Yocto	99
10.1	The Meta-Hailo Layers	99
10.2	Recipes in Meta-Hailo-Libhailort	99
10.3	Recipes in Meta-Hailo-Accelerator	100
10.4	Recipes in Meta-Hailo-Vpu	100
10.5	Integrating with an Existing Yocto Environment	100
10.6	Validating the Integration's Success	101
10.7	Offline Builds	102
11	Integration With Frameworks	105
11.1	GStreamer	105
11.2	ONNX Runtime (Preview)	105
12	Development Guidelines	106
12.1	Common Errors	106
12.2	Tips and Best Practices	107
II	API Reference	109
13	HailoRT C API Reference	110
13.1	Device and control API functions	110
13.2	VDevice API functions	117
13.3	HEF API functions	119
13.4	Network group API functions	122
13.5	Virtual stream API functions	128
13.6	Stream API functions	135
13.7	Transformation API functions	140
13.8	Power measurement API functions	145
13.9	Multiple networks API functions	146
13.10	Other API definitions	147
14	HailoRT C++ API Reference	191
14.1	Device and control API functions	191
14.2	VDevice API functions	203
14.3	HEF API defines and functions	207
14.4	Network group API defines and functions	213
14.5	Stream API functions	219
14.6	Transformation API functions	228
14.7	InferModel API	236
14.8	Virtual Stream API functions	245
14.9	DMA Buffer Mapping API Functions	254
14.10	Common HailoRT Utility Functions	255
14.11	Runtime statistics	258
14.12	Error Handling	260
14.13	UDP Rate Limiter	261

14.14Type Definitions	262
15 HailoRT Python API Reference	263
15.1 hailo_platform.pyhailort.hw_object	263
15.2 hailo_platform.pyhailort.pyhailort	266
15.3 hailo_platform.pyhailort.control_object	302
15.4 hailo_platform.pyhailort.hailo_controller.i2c_slaves	303
15.5 hailo_platform.tools.udp_rate_limiter	305
Python Module Index	307

Disclaimer and Proprietary Information Notice

Copyright

© 2025 Hailo Technologies Ltd ("Hailo"). All Rights Reserved.

No part of this document may be reproduced or transmitted in any form without the expressed, written permission of Hailo. Nothing contained in this document should be construed as granting any license or right to use proprietary information for that matter, without the written permission of Hailo.

This version of the document supersedes all previous versions.

General Notice

Hailo, to the fullest extent permitted by law, provides this document "as-is" and disclaims all warranties, either express or implied, statutory or otherwise, including but not limited to the implied warranties of merchantability, non-infringement of third parties' rights, and fitness for particular purpose.

Although Hailo used reasonable efforts to ensure the accuracy of the content of this document, it is possible that this document may contain technical inaccuracies or other errors. Hailo assumes no liability for any error in this document, and for damages, whether direct, indirect, incidental, consequential or otherwise, that may result from such error, including, but not limited to loss of data or profits.

The content in this document is subject to change without prior notice and Hailo reserves the right to make changes to content of this document without providing a notification to its users.

Part I

User Guide

1. HailoRT Overview

Hailo SW products are set of frameworks and tools that enable you to compile, run and evaluate neural networks on Hailo devices. HailoRT is part of Hailo's **runtime environment**:

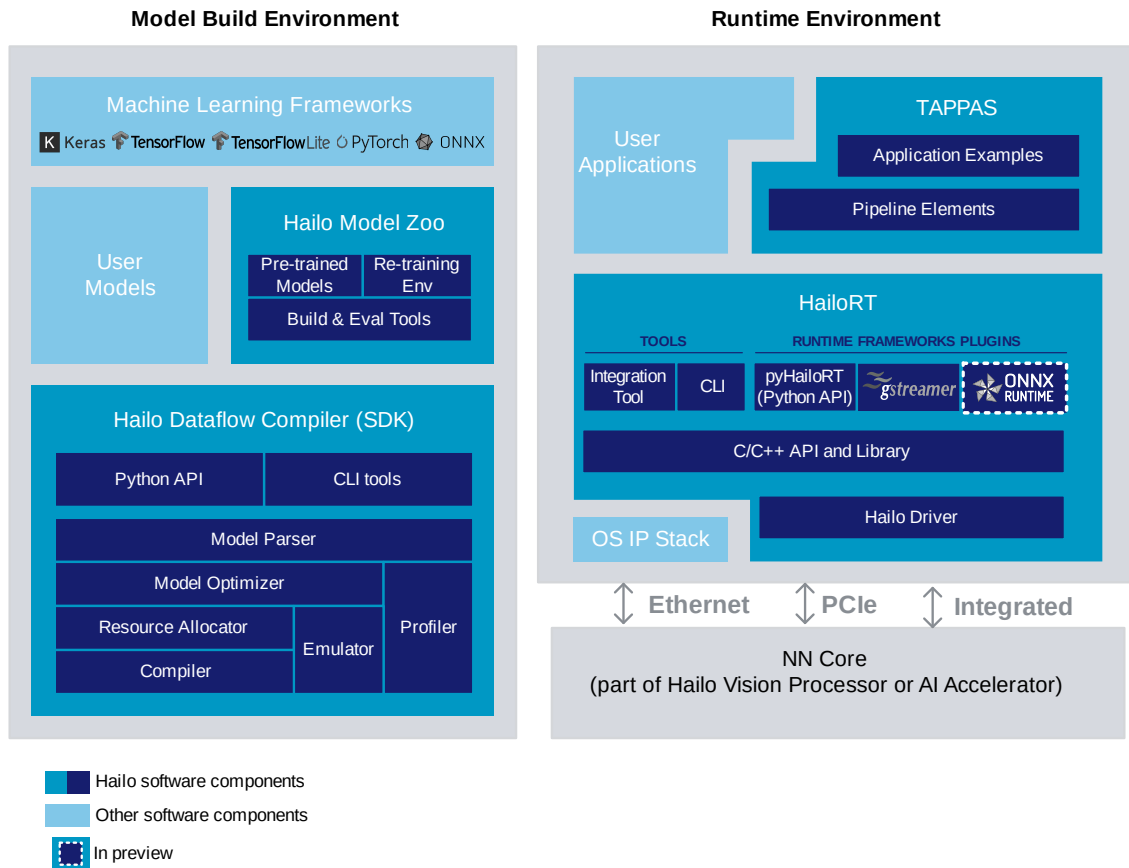


Figure 1. Detailed block diagram of Hailo software packages

Note: HailoRT supports all Hailo devices.

1.1. Included in this Package

This software package includes the following parts:

- HailoRT library to run inference from C/C++ programs
- HailoRT Python package
- HailoRT CLI
- PCIe driver
- Yocto layer
- Hailo Firmware
- Hailo GStreamer Plugin

- Additional files such as an installation script and a configuration file

1.2. HailoRT Library (C/C++ API)

The HailoRT library is a user-space run time library responsible for operating the Hailo device. It allows both to control the Hailo device and to transfer data to and from it. The HailoRT library implements robust and intuitive API's in C/C++ for optimized performance using the Hailo device.

1.3. HailoRT Python API

The HailoRT Python package wraps the library and exposes a Python interface that allows the loading of models to the device and to send and receive data from it.

1.4. HailoRT CLI

HailoRT CLI is the command line application used to control Hailo devices, use the devices for running inference as well as collecting inference statistics and device events, etc

1.5. PCIe Driver

The Hailo's PCIe driver is required when working via the PCIe interface, it links the HailoRT library and the device. It also loads the device's firmware when working through this interface. The device driver is used to manage the Hailo device, communicate with the device and transfer data to and from the device.

1.6. Yocto Layer

Hailo's Yocto layer allows the user to integrate Hailo's software into an existing Yocto environment. It includes recipes for the HailoRT library, Python package and the PCIe driver.

1.7. Hailo Firmware

The firmware that runs on the Hailo device. It manages the boot and the control of the Hailo device.

1.8. Hailo GStreamer Plugin

The Hailo's GStreamer plugin provides the `hailonet` element which can infer GStreamer frames according to the configured network. This element can be used multiple times in a GStreamer pipeline to infer multiple networks in parallel.

2. Changelog

HailoRT v4.21.0 (April 2025)

API

- HAILO_FORMAT_ORDER_HAILO_NMS format order is removed. Instead, use HAILO_FORMAT_ORDER_HAILO_NMS_BY_CLASS.
- Added the function `hailort::VDevice::create_shared()`
- It is now possible to configure an `hailort::InferModel` more than once. may be useful for creating multiple pipelines with the same model.
- Added the option to create `hailort::InferModel` from `std::shared_ptr` to a `hailort::Buffer`, pointing to the `hailort::Hef` data - `hailort::VDevice::create_infer_model()`.
- Added the option to create `hailort::Hef` from `std::shared_ptr` to a `hailort::Buffer` - `hailort::Hef::create()`.
- Added `gpio_mask` to `hailo_extended_device_information_t`.

PyHailoRT

- When using *Multi-Process Service* with `VDevice` being shared between processes, the user must set the environment variables `GRPC_ENABLE_FORK_SUPPORT=1` and `GRPC_POLL_STRATEGY=poll` before forking.

HailoRT v4.20.1 (January 2025)

Hailo-15

- Fixed a performance degradation when using DMA-BUF as raw pointers, which affected all usages of HailoNet in Hailo-15

HailoNet

- Fixed a bug which displayed warnings when HailoNet was run with the flag `pass-through` enabled

HailoRT v4.20.0 (January 2025)

LibHailoRT

- Rename some `::hailo_status` values
 - HAILO_DRIVER_FAIL -> `hailo_status::HAILO_DRIVER_OPERATION_FAILED`
 - HAILO_PCIE_DRIVER_NOT_INSTALLED -> `hailo_status::HAILO_DRIVER_NOT_INSTALLED`
- Device creation documentation updated to only support long format BDF (DDDD:BB:DD.F)

API

- HAILO_FORMAT_ORDER_HAILO_NMS format order is deprecated. Instead, use `hailo_format_order_t::HAILO_FORMAT_ORDER_HAILO_NMS_BY_CLASS`

Note: For networks which are currently using NMS, the default format order is `hailo_format_order_t::HAILO_FORMAT_ORDER_HAILO_NMS_BY_CLASS`

- Added `hailo_format_order_t::HAILO_FORMAT_ORDER_HAILO_NMS_BY_SCORE` format - which orders all detections together by their score (preview)

Note: `hailo_format_order_t::HAILO_FORMAT_ORDER_HAILO_NMS_BY_SCORE` is not supported in Sync infer, and is also not supported in pyhailort

Async API

- Improved stability of Asynchronous Inference API

CLI

- The `--no-power` option was removed from `hailortcli benchmark`
- Fixed a bug in temperature measurement when using `hailortcli run2`

PyHailoRT

- Fixed a bug in models with the format order `HAILO_NMS_WITH_BYTE_MASK`
- Fixed a compilation bug when using multi config generators.
- Edited *Python Sync Inference Tutorial for Multiple Models* to demonstrate `batch_size` setting, and utilize `VDevice` and *Multi-Process service*
- Removed deprecated `Device/Control.configure` from PyHailoRT (One can use `configure()` or `configure()` instead)

Multi-Process Service

- Fixed a bug in Windows permissions on user application side when working with *Multi-Process service*

HailoNet

- The `vdevice-key` property (which was previously deprecated) is now removed from `hailonet`. use `vdevice-group-id` instead

Note: For Windows based OS: In order for the `hailonet` to be detected as part of `gststreamer` plugins, both `gsthailo.lib` and `gsthailo.dll` must be manually copied from `C:\Program Files\HailoRT\HailoNet` to `C:\gststreamer\1.0\msvc_x86_64\lib\gststreamer-1.0`

Firmware

- Allows using Hailo-8 in virtualized environments (preview)

HailoRT PCIe Driver for Linux

- Add support for linux kernel 6.12
- Always reload the firmware on driver load
- Pass `O_CLOEXEC` flag to `open()` to avoid file descriptor inheritance (which may cause `hailo_status::HAILO_DEVICE_IN_USE` error)
- Allows working with DMA-BUF, even if the buffer was passed as raw pointer from user space

HailoRT v4.19.0 (October 2024)

HailoNet

- Added *HailoNet* Windows support

Multi-Process Service

- Performance improvements when using `hailort::InferModel` API

HailoRT Profiler

- *HailoRT Profiler* is now released

- Added 2 environment variables to control when will the HailoRT Profiler generate the report:
 - `HAILO_TRACE_TIME_IN_SECONDS_BOUNDED_DUMP`
 - `HAILO_TRACE_SIZE_IN_KB_BOUNDED_DUMP`

LibHailoRT

- Added performance optimizations for Hailo-15 use cases
- Fixed a bug in `OutputVStream` which made the `hailo_status::HAILO_TIMEOUT` error unrecoverable
- Added the option to use exceptions using `hailort::Expected::expect()`

Note: In order to use exceptions, it is required to compile libhailort with exceptions

InferModel Examples

- Changed *basic Async inference example* and *advanced Async inference example* to utilize exceptions using `hailort::Expected::expect()`
- Updated *advanced Async inference example* to use pre-mapping API

PyHailoRT

- Fixed a bug in `ConfiguredInferModel()` (Async) API for NMS models
- Updated package dependency to support more `numpy` versions
- Fixed a bug in the cross compilation flow of pyhailort using `setup.py`

InferModel API

- Fixed a bug in `hailort::ConfiguredInferModel::Bindings` that allows re-using the same bindings for multiple infer requests

Note: Starting this version, Hailo-8 Ethernet-based platforms support is deprecated, so communication between the host and Hailo-8 is supported only over PCIe. HailoRT 4.18.0 was the last version to support Hailo-8's Ethernet interface.

HailoRT v4.18.0 (July 2024)

Hailo-10H

- This version supports Hailo-10H (preview)

Async API

- The Asynchronous Inference API (Async API), which was released in version 4.17.0, is the new and recommended approach for running inference on Hailo devices For additional documentation and tutorials - we added an *Asynchronous Inference API* section
- Added support for Python Async API for VDevice (preview)

HailoRT post-processing support

- Added Yolov8 bbox only support

HailoRT Profiler (preview)

- Added a new *HailoRT profiler* visualization tool, which creates an html report for the HailoRT Model Scheduler behavior

Python Async API (preview)

- Added new classes:

- `InferModel()`
- `ConfiguredInferModel()`
- `AsyncInferJob()`
- `AsyncInferCompletionInfo()`
- Added new method in class `VDevice()` - `create_infer_model()`
- Added Async API support for when working with multi-process service
- Added *Python Async Inference Tutorial for a Single Model*, and *Python Async Inference Tutorial for Multiple Models*

Note: `InferModel()`, `ConfiguredInferModel()`, `AsyncInferJob()` should not be passed between processes

Note: When running multiple processes, multi-process service must be enabled before creating any `VDevice` object, and the `VDevice` parameters must be set correctly (see *Python Async Inference Tutorial for Multiple Models*).

Logger

- The user can now control the console HailoRT log level (HailoRT messages to the console) by setting the environment variable `HAILORT_CONSOLE_LOGGER_LEVEL` to one of the following values: `info`, `warning`, `error`, `critical` (from verbose to minimal). The default value is `warning`

API

Note: From now on, the HEF file (or HEF buffer) must be maintained until the completion of the configuration phase

- Async API (C++)
 - Added overload to `hailort::ConfiguredInferModel::run_async()` for batch inference see *advanced Async inference*
 - Changed `hailort::ConfiguredInferModel::run_async()` - if this function fails, the entire pipeline will shut down
 - `hailort::ConfiguredInferModel::deactivate()` and `hailort::ConfiguredInferModel::shutdown()` functions are now returning `hailo_status`

PyHailoRT

- Added a new member for `VDeviceParams` - `multi_process_service`:
 - This flag controls whether *Multi-Process service* is used
 - This flag can only be enabled when *Model Scheduler* is also enabled
 - In case the Python application uses multiple processes for multiple models - this flag needs to be enabled
 - Updated *Python Async Inference Tutorial for Multiple Models* to reflect this added member and usage
 - It is possible to use the Python API with *Model Scheduler* without *Multi-Process service* - it requires the application to use all models in the same process

Note: Existing Python applications behavior might change when enabling this flag - make sure it is enabled for the scenarios mentioned above

HailoRT v4.17.1 (May 2024)

Hailo-15

- Added a new environment variable `HAILO_DISABLE_IDLE_OPT` used to disable idle optimization on scheduler
- Fixed a sequencer issue for Hailo-15, for modules before preliminary ASAP

HailoRT v4.17.0 (April 2024)

Async API

- C++ support for VDevice is now released
- Added support for working with multi-process service
- Updated HailoNet to use Async API by default (no API changes needed)
- Updated and added new tutorials - [basic Async inference](#) and [advanced Async inference](#)
- Added support for passing a DMA buffer (preview for Hailo-15)
- Added the `force-writable` property in HailoNet to handle the case of a read-only buffer

Note: Changes in `hailo_pix_buffer_t` and `hailo_pix_buffer_plane_t` structures were made in order to support DMA buffer on multi plane.

HailoRT post-processing support

- Added Yolov5 bbox only support
- Fixed a bug in Yolov8 post-processing, which occurs when padded-shape is not equal to shape

CLI

- Renamed run modes in `hailortcli run2`:
 - `full` mode is replaced by `full_sync` and will keep being the default run mode
 - `raw` is replaced by `raw_sync`

Note: Default run mode will be changed to `full_async` in a future version.

Pre-Mapping Buffers for Async API

- Added new API for pre-mapping buffers, used with async API (which improves performance when the same buffer is used multiple times):
 - C++ API
 - * `hailort::DmaMappedBuffer`
 - * `hailort::VDevice::dma_map()`
 - * `hailort::VDevice::dma_unmap()`
 - * `hailort::Device::dma_map()`
 - * `hailort::Device::dma_unmap()`
 - C API
 - * `hailo_vdevice_dma_map_buffer()`
 - * `hailo_vdevice_dma_unmap_buffer()`
 - * `hailo_device_dma_map_buffer()`

* `hailo_device_dma_unmap_buffer()`

API

- Renamed `HAILO_STREAM_ABORTED_BY_USER` to `HAILO_STREAM_ABORT`
- Removed `HAILO_STREAM_INTERNAL_ABORT`
- Removed `HAILO_STREAM_ABORTED_BY_HW`

HailoRT v4.16.1 (January 2024)

Hailo-15

- Fixed a Bug in HailoNet GStreamer element

Multi-Process Service

- Fixed a stabilization issue

HailoRT v4.16.0 (January 2024)

Hailo-15

- This version is supported on Hailo-15M

HailoRT post-processing support

- Added Yolov8 support

Async API

- Added C++ Async API support for VDevice (preview)
- Added Zero Copy optimization (when using Async API) which improves memory consumption for certain input formats

Multi-Process Service

- Fixed various stabilization issues - the service now supports wider and more various scenarios

API

- Added support for multi-planar input frames (based on V4L format)
- Changed the argument `quantized` in `vStream` parameters creation to `bool unused` - and its usage will be ignored. Affected functions:

- C API

```
* hailo_hef_make_input_vstream_params()
* hailo_hef_make_output_vstream_params()
* hailo_make_input_vstream_params()
* hailo_make_output_vstream_params()
```

- C++ API

```
* hailort::Hef::make_input_vstream_params()
* hailort::Hef::make_output_vstream_params()
* hailort::ConfiguredNetworkGroup::make_input_vstream_params()
* hailort::ConfiguredNetworkGroup::make_output_vstream_params()
* hailort::ConfiguredNetworkGroup::make_output_vstream_params_groups()
* hailort::InputTransformContext::create()
```

- * `hailort::OutputTransformContext::create()`
 - PyHailoRT
 - * `make()`
 - * `make_from_network_group()`
 - * `make()`
 - * `make_from_network_group()`
 - * `make_groups()`
 - HailoNet - input-quantized, output-quantized are removed
- Added support for scheduler parameters configuration during inference:
 - C API
 - * `hailo_set_scheduler_timeout()`
 - * `hailo_set_scheduler_threshold()`
 - * `hailo_set_scheduler_priority()`
 - C++ API
 - * `hailort::ConfiguredNetworkGroup::set_scheduler_timeout()`
 - * `hailort::ConfiguredNetworkGroup::set_scheduler_threshold()`
 - * `hailort::ConfiguredNetworkGroup::set_scheduler_priority()`
 - PyHailoRT
 - * `set_scheduler_timeout()`
 - * `set_scheduler_threshold()`
 - * `set_scheduler_priority()`
- Added shutdown function for configured network group:
 - C API
 - * `hailo_shutdown_network_group()`
 - C++ API
 - * `hailort::ConfiguredNetworkGroup::shutdown()`

HailoRT v4.15.0 (October 2023)

HailoRT post-processing support

- Added Softmax, IoU and multiple-output models support

CLI

- New `hailortcli run2` (see [Multiple HEF Inference](#)) functionality:
 - Added `measure-fw-actions` option, which creates a json file for the Model Profiler *Compilation & Runtime Details* tab, see [Measure Firmware Actions for the Model Profiler](#)
- *Monitor*:
 - Updated Frames Queue metric, now it will include the average, maximum and minimum number of frames for each of the queues (in a 1-second window)

Windows

- Added a PowerShell example for working with [Multi-Process service](#) and PyHailoRT

Note: In case of restricted execution policy, either run the script with

```
PowerShell -NoProfile -ExecutionPolicy Bypass -File <FilePath>
```

or change the execution policy.

API

- Data quantization (or de-quantization) is determined by the input and output data types:
 - Deprecated `hailo_format_flags_t::HAILO_FORMAT_FLAGS_QUANTIZED` - its usage will be ignored
 - Deprecation of the argument `quantized` in `vstream-params` creation - its usage will be ignored
 - HailoNet - `input-quantized`, `output-quantized` are deprecated

Note: QP will be invalid in case HEF file was compiled with multiple QPs, and then the user will try to work with API for a single QP.

- Deprecated functions:

* C API

- `hailo_hef_make_input_vstream_params()`
- `hailo_hef_make_output_vstream_params()`
- `hailo_make_input_vstream_params()`
- `hailo_make_output_vstream_params()`

* C++ API

- `hailort::Hef::make_input_vstream_params()`
- `hailort::Hef::make_output_vstream_params()`
- `hailort::ConfiguredNetworkGroup::make_input_vstream_params()`
- `hailort::ConfiguredNetworkGroup::make_output_vstream_params()`
- `hailort::ConfiguredNetworkGroup::make_output_vstream_params_groups()`
- `hailort::InputTransformContext::create()`
- `hailort::OutputTransformContext::create()`

* PyHailoRT

- `make()`
- `make_from_network_group()`
- `make()`
- `make_from_network_group()`
- `make_groups()`

- Removed support for format type `hailo_format_type_t::HAILO_FORMAT_TYPE_UINT16` on NMS outputs
 - `hailo_format_type_t::HAILO_FORMAT_TYPE_AUTO` will be translated as `hailo_format_type_t::HAILO_FORMAT_TYPE_FLOAT32` instead of `hailo_format_type_t::HAILO_FORMAT_TYPE_UINT16`
- Updated API to prepare support for scaling by feature (currently not yet supported in Dataflow Compiler):

- C++ API

- ★ Added the C++ overload for:

```
· hailort::InputTransformContext::create()
· hailort::InputTransformContext::is_transformation_required()
· hailort::OutputTransformContext::create() and hailort::
  OutputTransformContext::is_transformation_required()
```

The overloads of these functions, which receive a single `hailo_quant_info_t` as a parameter, are deprecated. Instead, new overloads of these functions receive a vector of `hailo_quant_info_t`

- ★ Added `hailort::Quantization::is_qp_valid()` to check if a single `hailo_quant_info_t` is valid

- ★ Added the functions:

```
· hailort::InputStream::get_quant_infos()
· hailort::OutputStream::get_quant_infos()
· hailort::InputVStream::get_quant_infos()
· hailort::OutputVStream::get_quant_infos()
```

- C API

- ★ Deprecated:

```
· hailo_is_input_transformation_required()
· hailo_is_output_transformation_required()
```

- ★ Added `hailo_is_qp_valid()` to check if a single `hailo_quant_info_t` is valid

- ★ Added the functions:

```
· hailo_is_input_transformation_required2()
· hailo_is_output_transformation_required2()
```

which receive multiple `hailo_quant_info_t` instead of a single one

```
· hailo_get_input_stream_quant_infos()
· hailo_get_input_vstream_quant_infos()
· hailo_get_output_stream_quant_infos()
· hailo_get_output_vstream_quant_infos()
· hailo_create_output_transform_context_by_stream()
· hailo_create_input_transform_context_by_stream()
```

- Added support for NMS dynamic configuration when the model is compiled to run NMS on host CPU:

- C API

```
★ hailo_vstream_set_nms_score_threshold()
★ hailo_vstream_set_nms_iou_threshold()
★ hailo_vstream_set_nms_max_proposals_per_class()
```

- C++ API

```
★ hailort::OutputVStream::set_nms_score_threshold()
★ hailort::OutputVStream::set_nms_iou_threshold()
★ hailort::OutputVStream::set_nms_max_proposals_per_class()
```

```
* hailort::InferVStreams::set_nms_score_threshold()  
* hailort::InferVStreams::set_nms_iou_threshold()  
* hailort::InferVStreams::set_nms_max_proposals_per_class()
```

- PyHailoRT

```
* set_nms_score_threshold()  
* set_nms_iou_threshold()  
* set_nms_max_proposals_per_class()  
* set_nms_score_threshold()  
* set_nms_iou_threshold()  
* set_nms_max_proposals_per_class()
```

3. Installation

This chapter presents the system requirements and installation instructions per operating system/distribution.

if [system requirements](#) are met, Hailo provides several possible ways to install HailoRT, depends on the operating system:

- Installing on [Ubuntu](#)
- Installing on a [Yocto-based distribution](#)
- Installing on [other Linux distributions](#) by compiling from source code
- Installing on [Windows](#)

3.1. System Requirements

For the installation of HailoRT, the following minimum system requirements are necessary:

- Linux or Windows
- 2+ GB RAM (4+ GB RAM recommended)
- Physical connection, depending on the board:
 - PCIe interface




Figure 2. Hailo-8 Evaluation board

- M.2 connector for the M.2 board, see [Hailo-8 M.2 board](#)



Figure 3. Hailo-8 M.2 board

- mPCIe connector for the mPCIe board, see [Hailo-8 mPCIe board](#)



Figure 4. Hailo-8 mPCIe board

- Python 3.8, 3.9, 3.10 or 3.11 (optional)

Note: Additional requirements may be needed depending on the installation method, see below.

Note: The PCIe driver has been tested on several Linux kernel versions, including 4.15.0-39-generic, 5.0.16-050016-generic, 5.4.0-62-generic and 5.11.0-040.

Note: The RAM requirement depends on the number of the network's inputs and outputs, and on the data throughput.

3.2. Installation on Ubuntu

There are several ways to install HailoRT on Ubuntu:

- As part of the **Hailo Software Suite** – Please refer to the suite installation instructions inside the Hailo Dataflow Compiler User Guide.
- Using a **Docker container** (without the full suite) – Please refer to the [Docker instructions](#).
- Using the **Ubuntu installer**.

Note: Supported versions - Ubuntu 20.04/22.04, x86_64/aarch64.

The rest of this section focuses on the Ubuntu installer.

3.2.1. Ubuntu Installer Requirements

Note: These software requirements are additionally required [system requirements](#).

- build-essential package (needed for compiling the PCIe driver)
- (Optional) bison, flex, libelf-dev and dkms packages (needed to register the PCIe driver using DKMS)
- (Optional) curl (needed to download the firmware when installing without the PCIe driver)
- (Optional) cmake (needed for compiling the HailoRT examples)

- (Optional) pip and virtualenv (needed for pyhailort)
- (Optional) systemd (needed for [Multi-Process service](#))

3.2.2. Installing HailoRT on Ubuntu

The HailoRT Ubuntu offers several files, select the files according to your requirements:

1. **HailoRT PCIe driver** and FW - `hailort-pcie-driver_<version>_all.deb`
2. **HailoRT** for the platform architecture - one of the following:
 - `hailort_<version>_amd64.deb` - HailoRT for amd64
 - `hailort_<version>_arm64.deb` - HailoRT for arm64
 - `hailort_<version>_armel.deb` - HailoRT for armel
 - `hailort_<version>_armv4.deb` - HailoRT for armv4
3. **PyHailoRT** for the the platform architecture and installed Python version - one of the following:
 - `hailort-<version>-cp38-cp38-linux_x86_64.whl` - PyHailoRT for python3.8, x86_64
 - `hailort-<version>-cp39-cp39-linux_x86_64.whl` - PyHailoRT for python3.9, x86_64
 - `hailort-<version>-cp310-cp310-linux_x86_64.whl` - PyHailoRT for python3.10, x86_64
 - `hailort-<version>-cp311-cp311-linux_x86_64.whl` - PyHailoRT for python3.11, x86_64
 - `hailort-<version>-cp38-cp38-linux_aarch64.whl` - PyHailoRT for python3.8, aarch64
 - `hailort-<version>-cp39-cp39-linux_aarch64.whl` - PyHailoRT for python3.9, aarch64
 - `hailort-<version>-cp310-cp310-linux_aarch64.whl` - PyHailoRT for python3.10, aarch64
 - `hailort-<version>-cp311-cp311-linux_x86_64.whl` - PyHailoRT for python3.11, x86_64

Note: PyHailoRT is optional and is needed for using the Python API

Note: PyHailoRT supports numpy 1.x versions

Download

Download the relevant files for your environment from our [Developer Zone](#).

To install HailoRT `hailort_<version>_<arch>.deb` is required. Information about machine's architecture can be found using:

```
# .deb architecture
dpkg --print-architecture
```

To install the PCIe driver `hailort-pcie-driver_<version>_all.deb` is required.

Optional - To install PyHailoRT, you'll also need: `hailort-<version>-<python-tag>-<abi-tag>-<platform-tag>.whl`.

You can find your python version and architecture using:

```
# Python version major and minor digits
python -V | cut -d. -f1,2 | tr -dc '0-9.' | xargs
# .whl architecture
uname -m
```

Installation of the PCIe Driver Only

Run the following command to install only the PCIe driver:

```
sudo dpkg --install hailort-pcie-driver_<version>_all.deb
```

Note: A prompt regarding using DKMS (Dynamic Kernel Module Support) is expected and it is recommended to approve it.

Note: PC restart is required after driver installation.

Installation with the PCIe Driver

Run the following command to install HailoRT including the PCIe driver:

```
sudo dpkg --install hailort_<version>_$(dpkg --print-architecture).deb hailort-
->pcie-driver_<version>_all.deb
```

This command will install HailoRT. It will also compile the PCIe driver for the machine's kernel version and install the driver. The command needs root permissions (sudo).

Note: PC restart is required after driver installation.

After boot, you can use the [hailortcli tool](#) and run `hailortcli scan` to validate that the device is identified:

```
hailortcli scan
```

The scan command should find the device.

Note: The PCIe driver is not signed. In some systems it means that secure boot has to be disabled to load the driver. Users who wish to use secure boot while HailoRT PCIe driver is not signed, can use MOK (Machine-Owner Key), which can be used for (locally) signing third-party drivers. Please notice this is an advanced feature and is recommended for users who are familiar with the process of locally-signing drivers.

Identifying Device's Serial Number

Run the following command to obtain the serial number from the device:

```
hailortcli fw-control identify
```

Installation of pyHailoRT into a New Environment

Run the following command to install PyHailoRT into a new virtual environment:

```
virtualenv -p python<python_version> hailo_platform_venv && . hailo_platform_venv/
↪bin/activate && pip install ./hailort-<version>-<python_tag>-<abi_tag>-<platform_
↪tag>.whl
```

For example, for installing PyHailoRT **v4.17.0** to a **Python-3.10** environment on a **x86_64 platform**, the command would be:

```
virtualenv -p python3.10 hailo_platform_venv && . hailo_platform_venv/bin/activate &
↪& pip install ./hailort-4.17.0-cp310-cp310-linux_x86_64.whl
```

Installation of pyHailoRT into an Existing Environment

Run the following command to install PyHailoRT into existing virtual environment:

```
source <virtualenv>/bin/activate && pip install ./hailort-<version>-<python_tag>-
↪<abi_tag>-<platform_tag>.whl
```

3.2.3. Uninstalling HailoRT

- Remove the PCIe driver:

```
sudo dpkg --purge hailort-pcie-driver
```

- Remove HailoRT (excluding pyhailort):

```
sudo dpkg --purge hailort
```

- Remove pyhailort (if installed):

```
source hailo_platform_venv/bin/activate
pip uninstall hailort
```

3.3. Installation on Yocto-based Linux Distribution

See the [Yocto](#) page for details about Yocto integration.

3.4. Compiling from Sources

3.4.1. Compiling Hailo PCIe Driver from Sources

See the [PCIe driver](#) page for details about compiling the PCIe driver from sources.

3.4.2. Compiling HailoRT from Sources

Using HailoRT with other Linux distributions is possible via source compilation. On Ubuntu, it is even sometimes useful to compile from sources, for example in order to keep ABI integrity. HailoRT sources can be cloned from GitHub using:

```
git clone https://github.com/hailo-ai/hailort.git
```

Compiling the sources is done with the following command:

```
cmake -S. -Bbuild -DCMAKE_BUILD_TYPE=Release && cmake --build build --config release
```

The compilation will create two artifacts:

- Binary called `hailortcli` located in `build/hailort/hailortcli/`
- Library called `libhailort.so.<version>` located in `build/hailort/libhailort/src/`

Note: By adding `--target install` to the CMake command, HailoRT artifacts will be installed on the machine.

Linux:

```
cmake -S. -Bbuild -DCMAKE_BUILD_TYPE=Release && sudo cmake --build build --config release --target install
```

after installation (either by installer or CMake install) one can link with `libhailort` by using CMake's `find_package()`. See 'hailort/libhailort/examples/CMakeLists.txt' for reference.

Note: By adding `-DHAILO_BUILD_EXAMPLES=1` to the CMake command, examples targets will be added to the project (useful for debug build of C++ examples, instead of linking them with pre-installed HailoRT).

Note: When building from sources, some additional tools must be installed. For example, `gcc` for arm or `python-dev` if building `pyhailort`.

You can now run it with:

```
build/hailort/hailortcli/hailortcli
```

Note: To compile sources on Windows please see [Windows compile from sources](#)

3.4.3. Compiling Specific HailoRT Targets

Compiling a specific target is supported using CMake's API `--target`

Supported targets are: `libhailort`, `hailortcli`

```
cmake -S. -Bbuild -DCMAKE_BUILD_TYPE=Release && cmake --build build --config release --target libhailort
```

Some HailoRT targets require additional cmake flags to be built.

Compilation Of Hailort-Python-Binding (i.e. `hailo_platform` wheel):


```
# Run from hailort/libhailort/bindings/python/platform dir
python setup.py bdist_wheel
```

Note: The wheel depends on libhailort. Make sure libhailort is installed before building the (.whl) file.

Note: To change the build type (Release, Debug, etc.) of the pyhailort library, set the environment variable CMAKE_BUILD_TYPE. Default is Release.

Cross-Compilation Of Hailort-Python-Binding (i.e. hailo_platform wheel):

For cross-compilation, set the following environment variables to setup.py bdist_wheel:

- CMAKE_TOOLCHAIN_FILE - path to the toolchain file (defines the compiler and linker for cross-compilation)
- HAILORT_INCLUDE_DIR - path to the include directory of the HailoRT library
- LIBHAILORT_PATH - path to the HailoRT library
- PYTHON_EXECUTABLE - path to the python executable. See <https://pybind11.readthedocs.io/en/stable/compiling.html#findpython-mode>
- PYBIND11_FINDPYTHON - see pybind documentation <https://pybind11.readthedocs.io/en/stable/compiling.html#findpython-mode>

Note: Since the wheel architecture is set by default to the native architecture, the user is required to pass to bdist_wheel the argument --plat-name - which indicates the target architecture (e.g. linux_aarch64).

```
# Run from hailort/libhailort/bindings/python/platform dir
LIBHAILORT_PATH=<LIB_PATH> HAILORT_INCLUDE_DIR=<INC_PATH> CMAKE_TOOLCHAIN_FILE=
-><TOOLCHAIN_PATH> python setup.py bdist_wheel --plat-name=linux_aarch64
```

Compilation of hailort-gstreamer-binding:

```
cmake -S. -Bbuild -DCMAKE_BUILD_TYPE=Release -DHAILO_BUILD_GSTREAMER=1 && cmake --
->build build --config release --target gsthailo
```

Note: On Windows, by default, the gstreamer files are expected in the following path: C:/gstreamer/1.0/msvc_x86_64. This path can be changed by setting the CMake variable GSTREAMER_ROOT_DIR.

Compilation of hailort-examples:

```
cmake -S. -Bbuild -DCMAKE_BUILD_TYPE=Release -HAILO_BUILD_EXAMPLES=1 && cmake --
  ↳build build --config release --target hailort_examples
```

3.5. Validating that the PCIe Driver was Successfully Installed on Linux

Make sure your device is connected to a PCIe/M.2/mPCIe slot. Run the following command:

```
lspci | grep Co-processor
```

The expected output is one of the following:

```
65:00.0 Co-processor: Hailo Technologies Ltd. Hailo-8 AI Processor (rev 01)
```

Figure 5. Results if PCIe IDs are up to date

```
04:00.0 Co-processor: Device 1e60:2864 (rev 01)
```

Figure 6. Results if PCIe IDs are not up to date

If the second output is received, update the PCIe IDs file on your device by running:

```
sudo update-pciids
```

If the Hailo device does not appear in the result, please ensure the following:

- The device is connected properly to the slot.
- The PCIe driver installation did not output any error messages.
- The machine was rebooted after installing the PCIe driver.
- The PCIe slot is working properly.

3.6. Linux Installation Troubleshooting

This section contains common possible issues that you may encounter after connecting Hailo-8 and installing the driver and library.

3.6.1. Common Errors

Improper PCIe device enumeration

How to verify? From the terminal, run

```
lspci | grep hailo
```

The device should be listed in the terminal output, see [driver validation](#)

Possible root cause Improper mechanical installation

Possible solution Verify the module is properly attached and secured into the M.2 slot

Possible root cause Slot is not functional

Possible solution Verify the slot in use is a valid M.2 slot. Check to see if the slot is disabled in the platform BIOS

Device driver is not properly installed

How to verify? From the terminal, run

```
lsmod | grep hailo_pci
```

The device should be listed in the terminal output

Possible root cause Driver not installed

Possible solution Re-install the driver, see [driver installation only](#)

Device firmware not loaded

How to verify? From the terminal, run

```
dmesg | grep hailo
```

The firmware load process and events appear there - and if either the load process has ended with success or failure

Possible root cause Firmware not loaded

Possible solution If the firmware load has failed (during boot) - the reason may be specified in the log. Re-install the driver, see [driver installation only](#)

Module not identified by HailoRT

How to verify? From the terminal, run

```
hailortcli scan
```

The module should be listed in the terminal output

Possible root cause HailoRT library not installed correctly

Possible solution Re-install the library, see [HailoRT installation](#)

3.7. Installation on Windows

3.7.1. Windows Requirements

Note: These software installations are additionally required: [system requirements](#).

- Windows 10/11 64-bit
- (Optional) CMake and Visual Studio Build Tools – in order to compile applications that use HailoRT

Note: Validated on Visual Studio Build Tools 2019.

3.7.2. Windows Installation Instructions

1. Connect the Hailo device to the host.
2. Download the installer file `hailort_<version>_windows_installer.msi` from Hailo's website.

Note: It is recommended to remove old HailoRT versions before installing a new version.

3. Run the installer and follow the instructions. Check the `pyHailoRT` or `multi-process service` boxes if you wish to install these features.
4. Reboot the host.
5. After boot, you can use the [hailortcli tool](#) and run `hailortcli scan` to validate that the device is identified.
6. If `pyHailoRT - preview` was checked, the Python wheel will be found in the directory `C:\Program Files\HailoRT\python`. Refer to section [Installation of pyHailoRT into a new environment](#) to finish the installation of `pyHailoRT`.

Note: The `.whl` cannot be installed (via `pip`) from the Program Files folder.

Note: Gstreamer Support: In order for the `hailonet` to be detected as part of `gstreamer` plugins, both `gsthailo.lib` and `gsthailo.dll` must be manually copied from `C:\Program Files\HailoRT\HailoNet` to `C:\gstreamer\1.0\msvc_x86_64\lib\gstreamer-1.0`

3.7.3. Compiling HailoRT from Sources on Windows

Note: Compilation of HailoRT from sources is recommended, for example, in order to keep ABI integrity. See [clone HailoRT](#) and [compile HailoRT](#). Notice that when compiling the HailoRT library from sources, the library will not be signed.

To compile HailoRT on Windows, run:

```
cmake -S. -Bbuild -A=x64 -DCMAKE_BUILD_TYPE=Release && cmake --build build --config
↪release --target install
```

Compilation Notes:

- This section refers only to HailoRT library itself and not the PCIe driver. The PCIe driver should be installed using the `.msi` installation file (can be downloaded from our [Developer Zone](#)).
- When compiling for Windows, add the define `NOMINMAX` to prevent collisions.

The compilation will create three artifacts:

- Binary called `hailortcli.exe` located in `build\hailort\hailortcli\Release\`
- Library called `libhailort.lib` located in `build\hailort\libhailort\src\Release\`
- Library(DLL) called `libhailort.dll` located in `build\hailort\libhailort\src\Release\`

You can now run it with:

```
hailortcli.exe
```

Note: Windows Python API support is still in *preview* stage. Python applications are supported only through the `infer()` API. See the [Python API](#) section and the `InferVStreams` API reference for more information.

4. Installation of HailoRT Inside a Docker Container

For easier installation HailoRT can be installed via a Docker container. HailoRT Docker contains all of the HailoRT components, including `libhailort`, `hailortcli`, `pyhailort` and HailoRT GStreamer plugin. HailoRT PCIe driver must be installed separately on the system, prior to using HailoRT inside a Docker.

4.1. Docker Installation

To install Docker:

- Install curl

```
sudo apt-get install -y curl
```

- Install Docker

```
curl -fsSL https://get.docker.com -o get-docker.sh  
sh get-docker.sh
```

- Add your user (which has root privileges) to the Docker group

```
sudo usermod -aG docker $USER
```

- Reboot/log out in order to apply the changes to the group

4.2. Running HailoRT Container from Pre-Built Docker Image

Note: Requirements - Docker package, either `docker.io` 20.10.07 (from Ubuntu repo), or `docker-ce` 20.10.6 (from Docker website).

Using this method, the following intermediate steps are handled by the script:

- Installing relevant Linux kernel headers inside the container.
- Running the container with required arguments.

Note: The directory from which you use the Docker should contain following Hailo files:

- `hailo_docker_hailort_VERSION.tar`
 - `run_hailort_docker.sh`
-

4.2.1. Installing PCIe Driver on the Host

The following step is required if the PC does not have a working `hailo_pci` driver installed, or its version is different from the current one. Install the PCIe driver on the host. See [how to download the pcie driver](#) and [how to install PCIe driver](#)

Note: PC restart is required after driver installation. After PC restart, one should be able to resume to existing container or to create a new one and start working with Hailo device.

4.2.2. Running the Container

In order to use HailoRT release Docker image, one should run the following script:

```
./run_hailort_docker.sh <hailort_image_name> <hailort_container_name>
```

For example:

```
./run_hailort_docker.sh hailo_docker_hailort_4.0.tar hailort_01
```

4.2.3. Docker Flags

Useful Docker flags to utilize Hailo devices in an application docker:

```
-v /dev:/dev \
-v /lib/firmware:/lib/firmware \
-v /lib/udev/rules.d:/lib/udev/rules.d \
-v /lib/modules:/lib/modules \
--device=/dev/hailo0:/dev/hailo0 \
```

Note: When using several Hailo devices, define the additional devices accordingly. For example, for a 2nd device, add:

```
--device=/dev/hailo1:/dev/hailo1 \
```

5. Tutorials

The tutorials below go through the inference steps in C, C++ and Python and are aimed to demonstrate HailoRT API usage.

Note: These tutorials are part of the Hailo AI Software Suite.

Hailo offers an additional set of [Application Code Examples](#), which are more application-oriented.

To download the tutorials, clone the tutorials from GitHub:

```
git clone https://github.com/hailo-ai/hailort.git
```

Run the download script to download the HEFs used by the tutorials:

- Ubuntu

```
cd hailort/hailort/scripts/ && ./download_hefs.sh && cd -
```

- Windows:

Double-click `hailort\hailort\scripts\download_hefs.cmd`

Note: The C and C++ tutorials require HailoRT to be installed.

Note: If running only C and C++ tutorials, PyHailoRT installation can be skipped.

Note: Python tutorials require HailoRT and PyHailoRT to be installed, and the additional following packages:

1. jupyter
2. matplotlib

To install these packages, from the virtual environment PyHailoRT is installed into run:

```
pip install jupyter matplotlib
```

5.1. C inference tutorial

In this section we will provide various examples of the HailoRT API. The code mentioned below is included in the release under `hailort/libhailort/examples/c` in the github repository. In order to compile and run the examples, one should copy the examples into a machine with installed hailort, or install hailort from the github repository. See [documentation](#).

All functions calls are based on the header provided in `hailort/include/hailo/hailort.h`. See the [API documentation](#) for more details.

Note: Write permissions are required to compile the examples from their current directory. If this is not the case, copy the examples directory to another location with the required permissions.

5.1.1. Compilation and Execution

Compiling examples is done using the following commands from examples directory:

```
cmake -S. -Bbuild -DCMAKE_BUILD_TYPE=Release
cmake --build build --config release
```

In order to compile a specific example, either add the example name as target with a `c` prefix, or run the `cmake` command from the target example dir:

```
cmake -S. -Bbuild -DCMAKE_BUILD_TYPE=Release
cmake --build build --config release --target c_vstreams_example
```

```
cd c/vstreams_example
cmake -S. -Bbuild -DCMAKE_BUILD_TYPE=Release
cmake --build build --config release
```

Note: When copying an example to a different directory, make sure to copy the `common` directory as well.

Running examples:

Run the examples using the following command, from the examples directory:

```
build/c/<example_name>/c_<example_name> [params...]
```

Cross-Compile Tutorials

Add the following options while configuring the examples using CMake:

- `DCMAKE_TOOLCHAIN_FILE="<toolchain file>"`
- `DCMAKE_FIND_ROOT_PATH="<target dir>"`
- `DCMAKE_FIND_ROOT_PATH_MODE_PACKAGE=ONLY`

Note: For more details, see:

- [Cross Compiling With CMake](#)
 - [find_package — CMake 3.26.1 Documentation](#)
-

5.1.2. Inference using virtual streams – *vstreams_example*

See: `hailort/libhailort/examples/c/vstreams_example.c`

Summary

- Demonstrates basic inference of a shortcut network (i.e inputs are sent through the vdevice and right back out, without any changes made to the data).
- The program uses the Hailo virtual device with default values for initialization.
- The data is sent to the vdevice via input vstreams and received via output vstreams.
- The data is transformed before sent and after receiving in a different thread using the virtual stream pipeline.

Code structure

Device initialization We create the `VDevice` without passing any parameters, which means we use `hailo_vdevice_params_t` with default values. Because it is enabled by default, the model scheduler is enabled (with its default scheduling scheme - Round Robin). For that reason, we don't need to activate/deactivate the network groups in the user application, since when the scheduler is enabled, the activation and deactivation is done automatically.

Used APIs: `hailo_create_vdevice()`

Configuring the vdevice from HEF The next step is to create a `hailo_hef`, and to use it to configure the vdevice for inference. We init a `hailo_configure_params_t` with default values, configure the vdevice and gets a `hailo_configured_network_group` object.

Used APIs: `hailo_create_hef_file()`, `hailo_init_configure_params_by_vdevice()` and `hailo_configure_vdevice()`.

Creating vstreams First we need to initialize vstream params (both input and output), then we are ready to create the vstreams.

Used APIs: `hailo_make_input_vstream_params()`, `hailo_make_output_vstream_params()`, `hailo_create_input_vstreams()` and `hailo_create_output_vstreams()`

Inference In this example, we use `p_thread` for inference, with a sub-thread for each output vstream receiving data and a sub-thread for each input vstream sending data.

Write to device The write thread, will firstly initialize a buffer used for send. Then the thread will send all frames in a loop.

Used APIs: `hailo_get_input_vstream_frame_size()` and `hailo_vstream_write_raw_buffer()`.

Read from device The read function is analogical to the write. Firstly we initialize a recv buffer. Then we will recv all frames in a loop.

Used APIs: `hailo_get_output_vstream_frame_size()` and `hailo_vstream_read_raw_buffer()`.

5.1.3. Multiple Device inference, using vstreams – *multi_device_example*

See: `hailort/libhailort/examples/c/multi_device_example.c`

Note: This example is not supported on Hailo-15.

Summary

- Demonstrates inference of a single network group over multiple devices.
- The program scans for Hailo devices.
- Creates a virtual device from all Hailo devices that are connected to the computer.
- The program infers HEFs with multiple virtual input streams and multiple virtual output streams.
- The program creates a thread for each virtual output stream and a thread for each virtual input stream.

Code structure

The code is similar to `hailort/libhailort/examples/c/vstreams_example.c`, so be sure to read the *vstreams_example* first.

Device initialization First we scan for Hailo devices, then we initialize the `hailo_vdevice_params_t` with the device count we scanned before. The next step is to create the *VDevice*.

Used APIs: `hailo_create_vdevice()`, `hailo_init_vdevice_params()`
`hailo_scan_devices()`.

Pre infer stage

Configuring the vdevice from HEF (for each HEF) The next step is to create a `hailo_hef`, and to use it to configure the vdevice for inference. We init a `hailo_configure_params_t` with default values. Then we modify batch-size to 1 for each network group. This is the default batch-size value and will not have any effect (just to demonstrate API usage). We configure the vdevice and gets a `hailo_configured_network_group` object.

Used APIs: `hailo_create_hef_file()`, `hailo_init_configure_params_by_vdevice()`
and `hailo_configure_vdevice()`.

Build vstreams The next step is creating the input and output virtual streams for the configured network. First, we are making default virtual stream params for each virtual stream. Second, we create the virtual streams (inputs and outputs). Finally, we extract the vstream's frame size and allocating the host input and output buffers and initialize the source with random data to send to inference.

Used APIs: `hailo_make_input_vstream_params()`, `hailo_make_output_vstream_params()`,
`hailo_create_input_vstreams()`, `hailo_create_output_vstreams()`.
`hailo_get_input_vstream_frame_size()` and `hailo_get_output_vstream_frame_size()`.

Infer stage

Inference In this example, we create a new thread for each input vstream using the function `create_input_vstream_thread`. Each created thread sends data to the vdevice using the function `write_to_vdevice`.

Write to device The write thread gets as input the following:

- *input_vstream* – The virtual input stream.
- *src_data* – The actual data sent to the HW.
- *src_frame_size* – Size of the data to be sent to the HW.

The write thread will send all frames by writing the HW buffer to the vdevice.

Used APIs: `hailo_vstream_write_raw_buffer()`.

We also create a new thread for each output vstream using the function `create_output_vstream_thread`. Each created thread receives data from the vdevice using the function `read_from_vdevice`.

Read from device The read function gets as input the following:

- *output_vstream* – The virtual output stream.
- *dst_data* – The actual data sent by the HW back to the host.
- *dst_frame_size* – Size of the data expected to be received by the host.

The read function will receive all frames in the following flow:

- Reading data from the device.
- No post processing is made on the received data.

Used APIs: `hailo_vstream_read_raw_buffer()`.

In order to complete the inference on each network group, the main thread then waits for all the input vstream threads to finish via `hailo_join_thread`, and afterwards waits for all the output vstreams threads to finish before deactivating the current activated network group and continuing onto the next.

5.1.4. Multi network inference, using virtual streams – *multi_network_vstream_example*

See: `hailort/libhailort/examples/c/multi_network_vstream_example.c`

Summary

- Demonstrates how to work with multiple networks compiled together into the same network group (co-compilation), using virtual streams.
- Working with multiple networks allows to configure network-based parameters (such as different batch per network) and gives a more native approach to work with send/receive threads per network.
- The example works with an HEF containing one network group, and two networks in the network group.
- The example uses the first Hailo device found.
- Configure the network group and get the networks information to create the vstreams for each network.
- The data is sent to the device via input vstreams and received via output vstreams.
- The data is transformed before sent and after receiving in a different thread using the virtual stream pipeline.

Code structure

Device initialization The first step is to initialize the vdevice, we initialize the `hailo_vdevice_params_t` with default values, and then we create the `VDevice`.

Used APIs: `hailo_create_vdevice()`, `hailo_init_vdevice_params()`

Configuring the vdevice from HEF The next step is to create a `hailo_hef`, and to use it to configure the vdevice for inference. We init a `hailo_configure_params_t` with default values, and change the batch size for each network in the network_group. Then, configure the vdevice and get a `hailo_configured_network_group` object.

Used APIs: `hailo_create_hef_file()`, `hailo_init_configure_params_by_vdevice()` and `hailo_configure_vdevice()`.

Get the networks information We use the `hailo_configured_network_group` object we got in the previous step, to get the networks information, `hailo_network_info_t` objects.

Used APIs: `hailo_get_network_infos()`.

Creating vstreams For each network in the network group, we first need to initialize vstream params (both input and output). Then, we are ready to create the vstreams for each network. The vstreams will be ready for use only after activating the network group.

Note: To create the vstream for a specific network, one should pass the specific network's name when making the vstream's params. It is also possible to use the network group's name to create all vstreams for all networks together. For more information see the documentation for `hailo_make_input_vstream_params()` and `hailo_make_output_vstream_params()`.

Used APIs: `hailo_make_input_vstream_params()`, `hailo_make_output_vstream_params()`, `hailo_create_input_vstreams()` and `hailo_create_output_vstreams()`

Activating a network group Before starting inference, we need to activate the network group.

Used APIs: `hailo_activate_network_group()`.

Inference In this example, we use `p_thread` for inference, with a sub-thread for each output vstream receiving data and a sub-thread for each input vstream sending data.

Write to device The write thread, will firstly initialize a buffer used for send. Then the thread will send all frames in a loop.

Used APIs: `hailo_get_input_vstream_frame_size()` and `hailo_vstream_write_raw_buffer()`.

Read from device

The read function is analogical to the write. Firstly we initialize a recv buffer. Then we will recv all frames in a loop.

Used APIs: `hailo_get_output_vstream_frame_size()` and `hailo_vstream_read_raw_buffer()`.

Deactivating a network group After inference is done, we need to deactivate the network group.

Used APIs: `hailo_deactivate_network_group()`.

5.1.5. Automatic switch between multiple network groups using virtual streams – *switch_network_groups_example*

See: `hailort/libhailort/examples/c/switch_network_groups_example.c`

Summary

- Demonstrates inference of multiple network groups over a single device, using VDevice and Round-Robin scheduling algorithm.
- Multiple HEFs are configured into the VDevice, creating multiple network groups.
- For each network group, create virtual streams, send threads and recv threads.
- Wait for all threads to finish, and validate their results.

See also:

See the [comparison table](#) between context switching and network groups switching for more information about running multiple models.

Code structure

The code is similar to `hailort/libhailort/examples/c/vstreams_example.c`, so be sure to read the [vstreams_example](#) first.

Device initialization We initialize the `hailo_vdevice_params_t` with default values, and then we create the *VDevice*. The `hailo_vdevice_params_t::scheduling_algorithm` is set by default to `HAILO_SCHEDULING_ALGORITHM_ROUND_ROBIN`.

Used APIs: `hailo_create_vdevice()`.

Pre infer stage

Configuring the vdevice from HEF (for each HEF) The next step is to create a `hailo_hef`, and to use it to configure the vdevice for inference. We init a `hailo_configure_params_t` with default values, configure the vdevice and gets a `hailo_configured_network_group` object.

Used APIs: `hailo_create_hef_file()`, `hailo_init_configure_params_by_vdevice()` and `hailo_configure_vdevice()`.

Set scheduler's timeout threshold, and priority We set higher threshold and timeout for the first model scheduling. It will give priority to the scheduling of the second model. We also set `HAILO_SCHEDULER_PRIORITY_NORMAL+1` priority for the first model scheduling. The practical meaning is that the first network will be ready to run only if `SCHEDULER_THRESHOLD` send requests have been accumulated, or more than `SCHEDULER_TIMEOUT_MS` time has passed and at least one send request has been accumulated. However when both the first and the second networks are ready to run, the first network will be preferred over the second network.

Used APIs: `hailo_set_scheduler_timeout()`, `hailo_set_scheduler_threshold()` and `hailo_set_scheduler_priority()`.

Build vstreams (for each network group) The next step is creating the input and output virtual streams for each configured network. First, we are making default virtual stream params for each virtual stream. Second, we create the virtual streams (inputs and outputs). Finally, we extract the vstream's frame size and allocating the host input and output buffers and initialize the source with random data to send to inference.

Used APIs: `hailo_make_input_vstream_params()`, `hailo_make_output_vstream_params()`, `hailo_create_input_vstreams()`, `hailo_create_output_vstreams()`, `hailo_get_input_vstream_frame_size()` and `hailo_get_output_vstream_frame_size()`.

Inference In this example, we create a new thread for each input vstream using the function `create_input_vstream_thread`. Each created thread sends data to the device using the function `write_to_device`.

Write to device The write thread gets as input the following:

- *input_vstream* – The virtual input stream.
- *src_data* – The actual data sent to the HW.
- *src_frame_size* – Size of the data to be sent to the HW.

The write thread will send all frames by writing the HW buffer to the device.

Used APIs: `hailo_vstream_write_raw_buffer()`.

We also create a new thread for each output vstream using the function `create_output_vstream_thread`. Each created thread receives data from the device using the function `read_from_device`.

Read from device The read function gets as input the following:

- *output_vstream* – The virtual output stream.
- *dst_data* – The actual data sent by the HW back to the host.
- *dst_frame_size* – Size of the data expected to be received by the host.

The read function will receive all frames in the following flow:

- Reading data from the device.
- No post processing is made on the received data.

Used APIs: `hailo_vstream_read_raw_buffer()`.

In order to complete the inference on each network group, the main thread then waits for all the input vstream threads to finish via `hailo_join_thread`, and afterwards waits for all the output vstreams threads to finish.

5.1.6. User controlled switch between multiple HEFs using virtual streams – switch_network_groups_manually_example

See: `hailort/examples/c/switch_network_groups_manually_example.c`

Summary

- Demonstrates inference of multiple network groups over a single device, using VDevice.
- For simplicity, we use single input / single output network groups.
- Multiple HEFs are configured into the VDevice, creating multiple network groups.
- Create send thread and rcv thread. the vstreams for each network group will be created inside these threads.
- Wait for all threads to finish, and validate their results.

See also:

See the [comparison table](#) between context switching and network groups switching for more information about running multiple models.

Code structure

Device initialization We initialize the `hailo_vdevice_params_t` with default values, then we set the `hailo_vdevice_params_t::scheduling_algorithm` to be `HAILO_SCHEDULING_ALGORITHM_NONE` as we want to manually switch the network groups. We create the *VDevice*.

Used APIs: `hailo_create_vdevice()`.

Pre infer stage The next step is to create a `hailo_hef`, and to use it to configure the device for inference. We init a `hailo_configure_params_t` with default values, configure the device and get a `hailo_configured_network_group` object. Afterwards, we create `hailo_input_vstream_params_by_name_t` and `hailo_output_vstream_params_by_name_t` for the generated configured network group. We do this step `HEF_COUNT` times, and store all the configured network groups and vstream parameters in an array.

Used APIs: `hailo_create_hef_file()`, `hailo_init_configure_params_by_vdevice()`, `hailo_configure_vdevice()`, `hailo_make_input_vstream_params()`, and `hailo_make_output_vstream_params()`.

Creating VStream params and Vstream infos

The next step is to create the virtual stream params. We create the virtual stream params from the network group using the functions `hailo_make_input_vstream_params()` and `hailo_make_output_vstream_params()`. Then, we get all vstream infos from the HEF.

Used APIs: `hailo_make_input_vstream_params()`, `hailo_make_output_vstream_params()` and `hailo_hef_get_all_vstream_infos()`

Inference In this example, we create one thread for inputs, and one thread for outputs, assuming we have only one input and one output per network group. The threads are responsible for creating the VStreams, allocating buffers for send / rcv, and synchronizing the network group switches using `hailo_activate_network_group()` and `hailo_deactivate_network_group()` APIs. the first activation of the first network group is done in the main thread.

Used APIs: `hailo_activate_network_group()`.

Input vstream thread function The write thread gets as input the following:

- *configured_networks* – The `hailo_configured_network_group` array.
- *input_vstream_params* – The `hailo_input_vstream_params_by_name_t` array.

Both arrays are in the length of HEF_COUNT.

The write thread will first create `hailo_input_vstream`, and allocate a buffer (`src_data`) representing the input buffers.

Used APIs: `hailo_create_input_vstreams()` and `hailo_get_input_vstream_frame_size()`.

Afterwards the write thread will loop over the configured network group and wait for activation (which will take place in the read thread). Once activated, we loop for `INFER_FRAME_COUNT`, generating random data over `src_data`, and write it to the device.

Used APIs: `hailo_wait_for_network_group_activation()` and `hailo_vstream_write_raw_buffer()`.

Once finished, we release the created `hailo_input_vstream` using `hailo_release_input_vstreams()`.

Output vstream thread function The read thread gets as input the following:

- *configured_networks* – The `hailo_configured_network_group` array.
- *activated_network_group* – a `hailo_activated_network_group`, holding the first activated network group.
- *output_vstream_params* – The `hailo_output_vstream_params_by_name_t` array.

Both arrays are in the length of HEF_COUNT.

The read thread will first create `hailo_output_vstream`, and allocate a buffer (`dst_data`) representing the output buffers.

Used APIs: `hailo_create_output_vstreams()` and `hailo_get_output_vstream_frame_size()`

Afterwards the read thread will loop over the configured network group and wait for activation (which should return immediately, as the network group is already activated). Once activated, we loop for `INFER_FRAME_COUNT`, reading from the device.

Used APIs: `hailo_wait_for_network_group_activation()` and `hailo_vstream_read_raw_buffer()`.

When the reading is completed, we deactivate the current activated network group, and activate the next network group so that the input thread will be able to start sending again.

Used APIs: `hailo_deactivate_network_group()` and `hailo_activate_network_group()`.

Once finished, we release the created `hailo_output_vstream` using `hailo_release_output_vstreams()`.

In order to complete the inference on each network group, the main thread waits for all the threads to finish via `hailo_join_thread`, and release the resources.

Used APIs: `hailo_release_hef()` and `hailo_release_vdevice()`.

5.1.7. Quantization of inputs/outputs – *data_quantization_example*

See: `hailort/libhailort/examples/c/data_quantization_example.c`

Summary

Hailo devices require input data to be quantized/scaled before it is sent to the device via a `hailo_input_stream`. Similarly, data outputted from the device via a `hailo_output_stream` needs to be 'de-quantized'/rescaled as well.

When a neural network (NN from now on) is compiled by the Dataflow Compiler, each input/output layer in the NN is assigned two floating point values that are parameters to an input/output transformation: `qp_zp` (zero_point) and `qp_scale` (fields of the struct `hailo_quant_info_t`). These values are stored in the HEF.

- Input transformation: input data is divided by `qp_scale` and then `qp_zp` is added to the result.
- Output transformation: `qp_zp` is subtracted from output data and then the result is multiplied by `qp_scale`.

In the context of the HailoRT library, there are two options to quantize the data:

- Use a virtual stream, and mark it as non-quantized (`float32_t`) in the vstream params creation. The data sent to the virtual stream will be quantized as part as the transformation process. See the [vstreams example](#) for more info about virtual streams.
- Use a raw stream. In this case the data needs to be quantized using `hailo_input_transform_context` or `hailo_output_transform_context`. See the [raw streams example](#) for more info about streams and transformations.

In this tutorial we use virtual streams for the quantization process.

In this tutorial we use the following arguments:

- `in` – The input is quantized, hence HailoRT won't quantize the input.
- `out` – The output is to be left quantized, hence HailoRT won't de-quantize the output.
- `both` – The input is quantized and the output is to be left quantized, hence HailoRT won't do either.
- `none` – The input isn't quantized and the output is to be de-quantized, hence HailoRT will do both.

Code structure

The code is similar to `hailort/libhailort/examples/c/vstreams_example.c`, so be sure to read the [vstreams example](#) first.

Device initialization and configuration We create a vdevice and configure it using HEF. The code is similar to the one in the [vstreams example](#)

Creating virtual streams In the function `create_vstreams` we create both input and output virtual stream. At this point we can set the desired quantization behavior for input streams and de-quantization behavior for output streams via the `format_type` argument.

- Passing `HAILO_FORMAT_TYPE_AUTO` in the function `hailo_make_input_vstream_params()`, means that the input data sent to the stream (via `hailo_vstream_write_raw_buffer()`) is in the same `format_type` as used by the device, and therefor quantized to begin with. This will result in an input stream that doesn't quantize the input data. Passing `HAILO_FORMAT_TYPE_FLOAT32` will lead to input data being quantized.
- Passing `HAILO_FORMAT_TYPE_AUTO` in the function `hailo_make_output_vstream_params()`, means that the output data received from the stream (via `hailo_vstream_read_raw_buffer()`) is ins the same `format_type` as used by the device, and therefor to remain quantized (such as it is upon exiting the device). This will result in an output stream that doesn't de-quantize the output data. Passing `HAILO_FORMAT_TYPE_FLOAT32` will lead to output data being de-quantized.

Note: On some cases (such as NMS output) the output's `format_type` `HAILO_FORMAT_TYPE_AUTO` stands for `HAILO_FORMAT_TYPE_FLOAT32`, and therefor will result in output de-quantization.

The rest of the code After creating the virtual streams and activating the network group, we can get the stream handles and commence with the inference. This code is almost identical to the code used in `hailort/libhailort/examples/c/vstreams_example.c`. For an explanation, see the [vstreams example](#).

5.1.8. Inference using raw streams – *raw_streams_example*

See: `hailort/libhailort/examples/c/raw_streams_example.c`

Summary

- Demonstrates basic inference of a shortcut network using raw stream API.
- The program uses the first identified Hailo device.
- The data sent/received does not undergo the transformation process as required on raw streams. For a complete raw stream example with transformation, see [raw_streams_example](#).

Code structure

Device initialization We open the first enumerated Hailo device (by passing NULL as value for parameter *device_id* to `hailo_create_device_by_id()`)

Used APIs: `hailo_create_device_by_id()`.

Configuring the device from HEF The next step is to create a `hailo_hef`, and to use it to configure the device for inference. We init a `hailo_configure_params_t` with default values, configure the device and gets a `hailo_configured_network_group` object.

Used APIs: `hailo_create_hef_file()`, `hailo_init_configure_params_by_device()` and `hailo_configure_device()`.

Activating a network group Before starting inference, we need to activate the network group.

Used APIs: `hailo_activate_network_group()`.

Inference In this example, we use `p_thread` for inference, with a sub-thread for each output vstream receiving data and a sub-thread for each input vstream sending data.

Write to device The write thread, will firstly initialize any necessarily resources, including:

- *host_data* – Will contain the actual user data (for example - frame).
- *hw_data* – The actual data sent to the hw.
- *transform_context* – a `hailo_input_transform_context` - used to transform the data from host format to HW.

Used APIs: `hailo_network_group_get_input_stream_infos()`, `hailo_get_input_stream()`, `hailo_create_input_transform_context()` and `hailo_get_host_frame_size()`.

After initialization, the write thread will send all frames:

- First, transform the buffer from host format to HW format
- Then writing the HW buffer to the device.

Used APIs: `hailo_transform_frame_by_input_transform_context()` and `hailo_stream_write_raw_buffer()`.

Read from device The read thread, will firstly initialize any necessarily resources, including:

- *host_data* - Will contain the actual user data (The network result).
- *hw_data* - The actual data received from the hw.

- `transform_context` a `hailo_output_transform_contexts` - used to transform the data from HW format to host.

Used APIs: `hailo_network_group_get_output_stream_infos()`, `hailo_get_output_stream()`, `hailo_create_output_transform_context()` and `hailo_get_host_frame_size()`.

After initialization, the write thread will send all frames:

- First, reading data from the device.
- Then transform is from HW format to host format.

Used APIs: `hailo_stream_read_raw_buffer()` and `hailo_transform_frame_by_output_transform`

5.1.9. Async Inference Using Raw Streams – `raw_async_streams_single_thread_example`

See: `hailort/libhailort/examples/c/raw_async_streams_single_thread_example.c`

Summary

- Demonstrates basic async inference of a shortcut network using raw async stream API.
- Using single thread for the inference.
- The program uses the first Hailo device found.
- The data sent/received does not undergo the transformation process as required on raw streams. For a complete raw stream example with transformation, see [raw_streams_example](#).

Code Structure

Device Initialization We open the first enumerated Hailo device (by passing NULL as value for parameter `device_id` to `hailo_create_device_by_id()`)

Used APIs: `hailo_create_device_by_id()`.

Configuring The Device From HEF The next step is to create a `hailo_hef`, and use it to configure the device for inference. We initialize a `hailo_configure_params_t` with default values and to support async streams API we set the `HAILO_STREAM_FLAGS_ASYNC` flag inside `hailo_stream_parameters_t`. We configure the device using the `hailo_configure_device()` function which returns a `hailo_configured_network_group` object.

Used APIs: `hailo_create_hef_file()`, `hailo_init_configure_params_by_device()` and `hailo_configure_device()`.

Activating a network group Before starting inference, activate the network group.

Used APIs: `hailo_activate_network_group()`.

Prepare Async Inference Before launching async operations, some preparation is required.

Async streams are backed by limited-sized queue for pending async transfers. The max queue sizes are provided by `hailo_input_stream_get_async_max_queue_size()` and `hailo_output_stream_get_async_max_queue_size()`. In this example, the maximum number of ongoing transfers across all streams, denoted as *ongoing_transfers*, is calculated by taking the minimum value among the queues of all streams.

If a user attempts to perform more concurrent async operations than the value of *ongoing_transfers*, they may encounter an error with the code `HAILO_QUEUE_IS_FULL`.

Used APIs: `hailo_input_stream_get_async_max_queue_size()` and `hailo_output_stream_get_async_max_queue_size()`.

Async Inference

- For each output stream, *ongoing_transfers* async read requests are launched.
 1. For each transfer, allocate memory that is aligned to the system page size, as required by `hailo_stream_read_raw_buffer_async()`.
 2. The async read operation is initiated by calling `hailo_stream_read_raw_buffer_async()`, passing the allocated buffer.
 3. Once a read operation is finished, the associated async callback function is triggered. In this example, the callback function examines the `hailo_stream_read_async_completion_info_t::status` that is passed to it. If the status is `HAILO_SUCCESS`, indicating a successful transfer, a new async read request is initiated using the same buffer and callback.

In a real application the results obtained by the read operations can be passed for post-processing or display.
- For each input stream, *ongoing_transfers* async writes requests are launched.
 1. For each transfer, allocate memory that is aligned to the system page size, as required by `hailo_stream_write_raw_buffer_async()`. In this example, the buffer initially contains garbage data.
 2. Map each buffer allocated to the device by explicitly calling `hailo_device_dma_map_buffer()`. This stage is not mandatory, but it can improve performance when the same buffer is used several times.
 3. The async write operation is initiated by calling `hailo_stream_write_raw_buffer_async()`, passing the allocated buffer.
 4. Once a write operation is finished, the associated async callback function is triggered. In this example, the callback function examines the `hailo_stream_write_async_completion_info_t::status` that is passed to it. If the status is `HAILO_SUCCESS`, indicating a successful transfer, a new async write request is initiated using the same buffer and callback.

Real applications may choose to fill the buffer with a new frame, free it, or return it to some buffer pool for later use.
- Since further async operations are launched within each callback, the inference is executed in parallel to the main thread. In this example, the main thread remains idle and sleeps for 5 seconds, allowing the inference to run in the background.
- To stop the inference process, we call `hailo_shutdown_network_group()`. Any transfers that have not been completed will be called with the status `HAILO_STREAM_ABORT`. After all callbacks have been called, the buffers can be safely released together with any other variable passed in the callback opaque.

Used APIs: `hailo_device_dma_map_buffer()`, `hailo_device_dma_unmap_buffer()`, `hailo_stream_read_raw_buffer_async()`, `hailo_stream_write_raw_buffer_async()`,

Note: It is important to ensure that the buffers passed to the inference and any variables passed in the async callback opaque remains valid until all callbacks are called. Failure to do so may result in the callback being called with invalid variables, leading to undefined behavior.

5.1.10. Inference using inference pipeline – *infer_pipeline_example*

See: `hailort/examples/c/infer_pipeline_example.c`

Summary

- Demonstrates basic inference of a shortcut network (i.e inputs are sent through the device and right back out, without any changes made to the data).
- The program uses the Hailo virtual device with default values for initialization.
- The data is both sent to the device and received using the inference pipeline.

Code structure

Device initialization We create the `VDevice` without passing any parameters, which means we use `hailo_vdevice_params_t` with default values. Because it is enabled by default, the model scheduler is enabled (with its default scheduling scheme - Round Robin). For that reason, we don't need to activate/deactivate the network groups in the user application, since when the scheduler is enabled, the activation and deactivation is done automatically.

Used APIs: `hailo_create_vdevice()`

Configuring the vdevice from HEF The next step is to create a `hailo_hef`, and to use it to configure the vdevice for inference. We init a `hailo_configure_params_t` with default values, configure the vdevice and gets a `hailo_configured_network_group` object.

Used APIs: `hailo_create_hef_file()`, `hailo_init_configure_params_by_vdevice()` and `hailo_configure_vdevice()`.

Creating Vstream params and Vstream infos The next step is creating the virtual stream params. We create the virtual stream params from the network group using the functions `hailo_make_input_vstream_params()` and `hailo_make_output_vstream_params()`. Then, we get all vstream infos from the HEF.

Used APIs: `hailo_make_input_vstream_params()`, `hailo_make_output_vstream_params()` and `hailo_hef_get_all_vstream_infos()`

Preparing buffers before inference We need to prepare the input data buffers, and also the buffers for the inference output.

Used APIs: `hailo_get_vstream_frame_size()`.

Inference Finally, we run inference on the input data using the inference pipeline.

Used APIs: `hailo_infer()`.

5.1.11. Power measurement – *power_measurement_example*

See: `hailort/libhailort/examples/c/power_measurement_example.c`

Note: This example is not supported on Hailo-15.

Summary

- Demonstrates how to perform a continuous power measurement on the chip.
- The program uses a VDevice created from all the Hailo devices that are connected to the computer.
- In this tutorial we use the following arguments to control the measurement type:
 - *power* – measure power consumption in W.
 - *current* – measure current in mA.

Note: For instantaneous power measurement, see `hailo_power_measurement()`.

For instantaneous temperature measurement, see `hailo_get_chip_temperature()`.

Code structure

VDevice initialization First we scan for devices, then we initialize the `hailo_vdevice_params_t` with the device count we scanned before. The next step is to create the *VDevice*.

Used APIs: `hailo_create_vdevice()`, `hailo_init_vdevice_params()`
`hailo_scan_devices()`.

Power measurement

Initialization For sending controls to a `hailo_device`, we need to get the underlying physical devices from the `hailo_vdevice`, using the function `hailo_get_physical_devices()`. For each physical device, we first call the function `hailo_stop_power_measurement()` to make sure there aren't any former measurements currently running. The next step is to set power measurement arguments using the function `hailo_set_power_measurement()`, and to start the measurement using the function `hailo_start_power_measurement()`

Used APIs: `hailo_get_physical_devices()`, `hailo_stop_power_measurement()`, `hailo_set_power_measurement()` and `hailo_start_power_measurement()`.

Stopping measurement and fetching the results After starting the measurement, we sleep for a constant period of time (5 seconds). Once we finish sleeping, we go over all physical devices and do the following:

- Stopping the current measurement using the function `hailo_stop_power_measurement()`.
- Getting the measurement results using the function `hailo_get_power_measurement()`.
- Printing measurement results.

Used APIs: `hailo_stop_power_measurement()`, `hailo_get_power_measurement()`.

5.1.12. Notification Callback – *notification_callback_example*

See: `hailort/libhailort/examples/c/notification_callback_example.c`

Summary

- Demonstrates the basic usage of notification callbacks.
- The program creates a device and then sets and removes a notification callback on it.

Code structure

Device initialization

First we scan for a Hailo device using `hailo_scan_devices()`. Then, we use the `hailo_device_id_t` we got from the scan to create the device by calling `hailo_create_device_by_id()` with it.

Used APIs: `hailo_scan_devices()`, `hailo_create_device_by_id()`.

Creating the callback We create a `hailo_notification_callback` and assign it to the address of the callback function `void callback(hailo_device device, const hailo_notification_t *notification, void *opaque)`, that prints an overcurrent alarm message.

Set the callback notification

By calling `hailo_set_notification_callback()` with the following notification id: `hailo_notification_id_t::HAILO_NOTIFICATION_ID_HEALTH_MONITOR_OVERCURRENT_ALARM`, the callback function will be called when we will get this notification.

Used APIs: `hailo_set_notification_callback()`.

Remove the callback notification

By calling `hailo_remove_notification_callback()` with the same `hailo_notification_id_t` as in the `hailo_set_notification_callback()`, we remove this notification callback.

Used APIs: `hailo_remove_notification_callback()`.

5.2. C++ inference tutorial

In this section we will provide various examples of the HailoRT API. The code mentioned below is included in the release under `hailort/libhailort/examples/cpp` in the github repository. In order to compile and run the examples, one should clone the repository, and install hailort from the github repository. See [documentation](#).

Note: (for C++ API users) In order to maintain ABI Integrity between libhailort and the examples code that uses the C++ API, you should *compile libhailort* instead of using the pre-compiled binaries.

All functions calls are based on the headers provided in the directory `hailort/include/hailo/`. One can include `hailort/include/hailo/hailort.hpp` to access all functions. See the [API documentation](#) for more details.

5.2.1. Compilation and Execution

Compiling examples is done using the following commands from examples directory:

```
cmake -S. -Bbuild -DCMAKE_BUILD_TYPE=Release
cmake --build build --config release
```

In order to compile a specific example, either add the example name as target with a `cpp` prefix, or run the `cmake` command from the target example dir:

```
cmake -S. -Bbuild -DCMAKE_BUILD_TYPE=Release
cmake --build build --config release --target cpp_vstreams_example
```

```
cd cpp/vstreams_example
cmake -S. -Bbuild -DCMAKE_BUILD_TYPE=Release
cmake --build build --config release
```

Note: For debug builds of C++ examples, it is recommended to build the examples as part of *source compilation of HailoRT*.

Running examples:

Run the examples using the following command, from the examples directory:

```
build/cpp/<example_name>/cpp_<example_name> [params...]
```

Cross-Compile Tutorials

Add the following options while configuring the examples using CMake:

- `DCMAKE_TOOLCHAIN_FILE="<toolchain file>"`
- `DCMAKE_FIND_ROOT_PATH="<target dir>"`
- `DCMAKE_FIND_ROOT_PATH_MODE_PACKAGE=ONLY`

Note: For more details, see:

- [Cross Compiling With CMake](#)
- [find_package — CMake 3.26.1 Documentation](#)

5.2.2. Inference using virtual streams – *vstreams_example*

See: `hailort/libhailort/examples/cpp/vstreams_example.cpp`

Summary

- Demonstrates basic inference of a shortcut network using the virtual stream C++ API.
- The program uses the Hailo vdevice.
- The program infers hefs with multiple virtual input streams and multiple virtual output streams.
- The program creates a thread for each virtual output stream and a thread for each virtual input stream.

Code structure

Device initialization We create the `VDevice` without passing any parameters, which means we use `hailo_vdevice_params_t` with default values. Because it is enabled by default, the model scheduler is enabled (with its default scheduling scheme - Round Robin). For that reason, we don't need to activate/deactivate the network groups in the user application, since when the scheduler is enabled, the activation and deactivation is done automatically.

Used APIs: `hailort::VDevice::create()`

Configuring the vdevice from HEF The next step is to create a `hailort::Hef`, and to use it to configure the vdevice for inference. We init a `hailort::NetworkGroupsParamsMap` with default values, configure the vdevice using the `VDevice` class function `hailort::VDevice::configure()` and gets a `hailort::ConfiguredNetworkGroupVector` object.

Used APIs: `hailort::Hef::create()`, `hailort::Hef::create_configure_params()` and `hailort::VDevice::configure()`.

Build VStreams The next step is creating the virtual streams. First we initialize vstream params (both input and output), then we create the virtual streams from the network group.

Used APIs: `hailort::NetworkGroup::make_input_vstream_params()`, `hailort::VStreamsBuilder::make_input_vstream_params()`, `hailort::NetworkGroup::make_output_vstream_params()` and `hailort::VStreamsBuilder::create_output_vstreams()`.

Inference In this example, we use `std::thread` for inference, with a sub-thread for each output thread receiving data from the device calling the `read_all()` function, and another sub-thread for each input thread calling the `write_all()` function for sending data to the device.

Read all The `read_all()` function, will firstly create and initialize a vector of data to recv data from the device. Then the `read_all` thread will receive all of the frames from the device.

Used APIs: `hailort::OutputVStream::read()`.

Write all The `write_all()` function, will firstly create and initialize a vector of data to send to the device. Then the `write_all` thread will send all of the frames to the device.

Used APIs: `hailort::InputVStream::write()`.

5.2.3. Multiple Device inference using vstreams – multi_device_example

See: `hailort/libhailort/examples/cpp/multi_device_example.cpp`

Note: This example is not supported on Hailo-15.

Summary

- Demonstrates inference of a single network group over multiple devices.
- The program scans for Hailo devices.
- Creates a virtual device from all Hailo devices that are connected to the computer.
- The program infers HEFs with multiple virtual input streams and multiple virtual output streams.
- The program creates a thread for each virtual output stream and a thread for each virtual input stream.

Code structure

The code is similar to `hailort/libhailort/examples/cpp/vstream_example.cpp`, so be sure to read the *vstreams_example* first.

VDevice initialization First we scan for Hailo devices, then we initialize the `hailo_vdevice_params_t` with the device count we scanned before. The next step is to create the vdevice.

Used APIs: `hailort::Device::scan()`, `hailort::VDevice::create()`.

Configuring the vdevice from HEF The next step is to create a `hailort::Hef`, and to use it to configure the vdevice for inference. We init a `hailort::NetworkGroupsParamsMap` with default values. Then we modify batch-size to 1 for each network group. This is the default batch-size value and will not have any effect (just to demonstrate API usage). We configure the vdevice using the VDevice class function `hailort::VDevice::configure()` and gets a `hailort::ConfiguredNetworkGroupVector` object.

Used APIs: `hailort::Hef::create()`, `hailort::Hef::create_configure_params()` and `hailort::VDevice::configure()`.

Build VStreams The next step is creating the virtual streams. We create the virtual streams from the network group using the function `hailort::VStreamsBuilder::create_vstreams()`.

Used APIs: `hailort::VStreamsBuilder::create_vstreams()`

Inference In this example, we use `std::thread` for inference, with a sub-thread for each output thread receiving data from the vdevice calling the `read_all()` function, and another sub-thread for each input thread calling the `write_all()` function for sending data to the device.

Read all The `read_all()` function, will firstly create and initialize a vector of data to recv data from the vdevice. Then the `read_all` thread will receive all of the frames from the device.

Used APIs: `hailort::OutputVStream::read()`.

Write all The `write_all()` function, will firstly create and initialize a vector of data to send to the device. Then the `write_all` thread will send all of the frames to the device.

Used APIs: `hailort::InputVStream::write()`.

5.2.4. Multi network inference, using virtual streams – *multi_network_vstream_example*

See: `hailort/libhailort/examples/cpp/multi_network_vstream_example.cpp`

Summary

- Demonstrates how to work with multiple networks compiled together into the same network group (co-compilation), using virtual streams.
- Working with multiple networks allows to configure network-based parameters (such as different batch per network) and gives a more native approach to work with send/receive threads per network.
- The example works with an HEF containing one network group, and two networks in the network group.
- The example uses the first Hailo device found.
- Configure the network group and get the networks information to create the vstreams for each network.
- The data is sent to the device via input vstreams and received via output vstreams.
- The data is transformed before sent and after receiving in a different thread using the virtual stream pipeline.

Code structure

Device initialization We initialize the `hailo_vdevice_params_t` with default values, and then we create the `VDevice`.

Used APIs: `hailort::VDevice::create()`

Configuring the vdevice from HEF The next step is to create a `hailort::Hef`, and to use it to configure the vdevice for inference. We init a `hailort::NetworkGroupsParamsMap` with default values, and change the batch size for each network in the `network_group`. Then, we configure the vdevice using the `VDevice` class function `hailort::VDevice::configure()` and get a `hailort::ConfiguredNetworkGroupVector` object.

Used APIs: `hailort::Hef::create()`, `hailort::Hef::create_configure_params()` and `hailort::VDevice::configure()`.

Get the networks information The next step is to get the networks information. The function `get_network_infos` in the example uses the (shared ptr to a) `hailort::ConfiguredNetworkGroup` object to get the networks information, a vector of `hailo_network_info_t` objects is returned.

Used APIs: `hailort::ConfiguredNetworkGroup::get_network_infos()`

Build VStreams The next step is creating the virtual streams. The function `create_vstreams_per_network` is creating the vstreams for each network using the network group and the networks information.

Note: To create the vstream for a specific network, one should pass the specific network's name. It is also possible to use the network group's name to create all vstreams for all networks together. For more information see the documentation for `hailort::VStreamsBuilder::create_vstreams()`.

Used APIs: `hailort::VStreamsBuilder::create_vstreams()`

Activating a network group Before starting inference, we need to activate the network group.

Used APIs: `hailort::ConfiguredNetworkGroup::activate()`.

Inference In this example, we use `std::thread` for inference, with a sub-thread for each output thread receiving data from the device calling the `read_all()` function, and another sub-thread for each input thread calling the `write_all()` function for sending data to the device.

Read all The `read_all()` function, will firstly create and initialize a vector of data to recv data from the device. Then the `read_all` thread will receive all of the frames from the device.

Used APIs: `hailort::OutputVStream::read()`.

Write all The `write_all()` function, will firstly create and initialize a vector of data to send to the device. Then the `write_all` thread will send all of the frames to the device.

Used APIs: `hailort::InputVStream::write()`.

5.2.5. Automatic switch between multiple network groups using virtual streams – *switch_network_groups_example*

See: `hailort/libhailort/examples/cpp/switch_network_groups_example.cpp`

Summary

- Demonstrates inference of multiple network groups over a single device, using VDevice and Round-Robin scheduling algorithm.
- Multiple HEFs are configured into the VDevice, creating multiple network groups.
- For each network group, create virtual streams, send threads and rcv threads.
- Wait for all threads to finish, and validate their results.

See also:

See the [comparison table](#) between context switching and network groups switching for more information about running multiple models.

Code structure

Device initialization We initialize the `hailo_vdevice_params_t` with default values, and then we create the `VDevice`. The `hailo_vdevice_params_t::scheduling_algorithm` is set by default to `HAILO_SCHEDULING_ALGORITHM_ROUND_ROBIN`.

Used APIs: `hailort::VDevice::create()`

Pre infer stage

Configuring the vdevice from HEF (for each HEF) The next step is to create a `hailort::Hef`, and to use it to configure the vdevice for inference. We configure the vdevice using the `VDevice` class function `hailort::VDevice::configure()`, and getting a `hailort::ConfiguredNetworkGroupVector` object. We store all the configured network groups in a vector.

Used APIs: `hailort::Hef::create()` and `hailort::VDevice::configure()`.

Set scheduler's timeout, threshold and priority We set higher threshold `SCHEDULER_THRESHOLD` and higher timeout `SCHEDULER_TIMEOUT_MS` for the first model scheduling. It will give priority to the scheduling of the second model. We also set `HAILO_SCHEDULER_PRIORITY_NORMAL+1` priority for the first model scheduling. The practical meaning is that the first network will be ready to run only if `SCHEDULER_THRESHOLD` send requests have been accumulated, or more than `SCHEDULER_TIMEOUT_MS` time has passed and at least one send request has been accumulated. However when both the first and the second networks are ready to run, the first network will be preferred over the second network.

Used APIs: `hailort::ConfiguredNetworkGroup::set_scheduler_timeout()`, `hailort::ConfiguredNetworkGroup::set_scheduler_threshold()` and `hailort::ConfiguredNetworkGroup::set_scheduler_priority()`.

Build vstreams (for each network group) The next step is creating the input and output virtual streams for each configured network group. We create the vstreams using the function `hailort::VStreamsBuilder::create_vstreams()`.

Used APIs: `hailort::VStreamsBuilder::create_vstreams()`

Inference In this example, we create a new thread for each input vstream using the function `create_write_threads`. Each created thread sends data to the device using the function `write_all`.

Write all The `write_all()` function, will firstly create and initialize a vector of data to send to the device, using the function `hailort::InputVStream::get_frame_size()`. The main loop of this function sends the allocated frame to the device.

Used APIs: `hailort::InputVStream::get_frame_size()` and `hailort::InputVStream::write()`.

We also create a new thread for each output vstream using the function `create_read_threads`. Each created thread receives data from the device using the function `read_all`.

Read all The `read_all()` function, will firstly create and initialize a vector of data to recv data from the device, using the function `hailort::OutputVStream::get_frame_size()`. The main loop of this function read frames from the device.

Used APIs: `hailort::OutputVStream::get_frame_size()` and `hailort::OutputVStream::read()`.

After joining the read and write threads, we iterate over all returned results to validate success.

5.2.6. User controlled switch between multiple HEFs using virtual streams – *switch_network_groups_manually_example*

See: `hailort/libhailort/examples/cpp/switch_network_groups_manually_example.cpp`

Summary

- Demonstrates inference of multiple network groups over a single device.
- The program uses the first Hailo device found.
- Random input data is generated.
- Multiple HEFs are configured into the device.
- For each network group, create virtual streams, send threads and rcv threads. those threads will be re-used.
- For each network group, virtual streams are created.
- The main loop runs over several network groups. It activates a single network group each time.
- For each activated network group, The data is sent to the device via input vstreams and received via output vstreams.

See also:

See the [comparison table](#) between context switching and network groups switching for more information about running multiple models.

Code structure

Device initialization We initialize the `hailo_vdevice_params_t` with default values, then we set the `hailo_vdevice_params_t::scheduling_algorithm` to be `HAILO_SCHEDULING_ALGORITHM_NONE` as we want to manually switch the network groups. We create the *VDevice*.

Used APIs: `hailort::VDevice::create()`

Pre infer stage

Configuring the vdevice from HEF (for each HEF) The next step is to create a `hailort::Hef`, and to use it to configure the vdevice for inference. We configure the vdevice using the *VDevice* class function `hailort::VDevice::configure()`, and getting a `hailort::ConfiguredNetworkGroupVector` object. We store all the configured network groups in a vector.

Used APIs: `hailort::Hef::create()` and `hailort::VDevice::configure()`.

SyncObject SyncObject is a simple barrier-like synchronization mechanism, which allows re-usage of the same threads over several iterations. We create SyncObject per network group, initializing it with the number of vstreams (threads) in that network group. After activating a network group from main thread, we wait for its I/O threads to finish the iteration. When I/O threads finish the iteration, they signal the main thread to 'switch' network group.

Build vstreams - main thread per network group The next step is creating the virtual streams and I/O threads. We create the virtual using the function `hailort::VStreamsBuilder::create_vstreams()`. In this example, we use `std::thread` per network group. In this thread we create the virtual streams and I/O threads. We create the virtual streams using the function `hailort::VStreamsBuilder::create_vstreams()`. We also create sub-thread for each output vstream responsible for receiving data from the device calling the `read_all()` function, and another sub-thread for each input vstream calling the `write_all()` function for sending data to the device.

Used APIs: `hailort::VStreamsBuilder::create_vstreams()`

Infer stage This stage is done multiple times for each HEF loaded into the device, to simulate multiple network group changes.

Activating a network group Before starting inference, we need to activate the network group. We iterate over all configured network groups, activating one at a time. After the activation, we wait on its matching synchronization object until I/O threads will finish the iteration.

Used APIs: `hailort::ConfiguredNetworkGroup::activate()`.

Write all The `write_all()` function, will firstly create and initialize a vector of data to send to the device. The main loop of this function check first that its network group is activated, using the function `hailort::ConfiguredNetworkGroup::wait_for_activation()`. After making sure the network group is activated, write frames to the device. When finishes, signal the synchronization object and wait for next iteration.

Used APIs: `hailort::InputVStream::get_frame_size()`, `hailort::ConfiguredNetworkGroup::wait_for_activation()` and `hailort::InputVStream::write()`.

Read all The `read_all()` function, will firstly create and initialize a vector of data to recv data from the device. The main loop of this function check first that its network group is activated, using the function `hailort::ConfiguredNetworkGroup::wait_for_activation()`. After making sure the network group is activated, read frames from the device. When finishes, signal the synchronization object and wait for next iteration.

Used APIs: `hailort::OutputVStream::get_frame_size()`, `hailort::ConfiguredNetworkGroup::wait_for_activation()` and `hailort::OutputVStream::read()`.

5.2.7. Inference using raw streams – raw_streams_example

See: `hailort/libhailort/examples/cpp/raw_streams_example.cpp`

Summary

- Demonstrates basic inference of a shortcut network using the raw stream C++ API.
- The program uses the Hailo device.
- The program infers hefs with multiple input streams and multiple output streams.
- The program creates a thread for each input stream and a thread for each output stream.
- The data is transformed using the transformation API when sent / received to / from the device in the same thread that sends / receives the data to/from the device.

Code structure

Device initialization

We use the first device found on the system using the function `hailort::Device::create()`.

Used APIs: `hailort::Device::create()`.

Configuring the device from HEF The next step is to create a `hailort::Hef`, and to use it to configure the device for inference. We init a `hailort::NetworkGroupsParamsMap` with default values, configure the device using the Device class function `hailort::Device::configure()` and gets a `hailort::ConfiguredNetworkGroupVector` object.

Used APIs: `hailort::Hef::create()`, `hailort::Hef::create_configure_params()` and `hailort::Device::configure()`.

Get Input/Output streams

The next step we get the input streams and output streams from the network group.

Used APIs: `hailort::ConfiguredNetworkGroup::get_input_streams()` and `hailort::ConfiguredNetworkGroup::get_output_streams()`.

Activating a network group Before starting inference, we need to activate the network group.

Used APIs: `hailort::ConfiguredNetworkGroup::activate()`.

Inference In this example, we use `std::thread` for inference, with a sub-thread for each output thread receiving data from the device calling the `read_all()` function, and another sub-thread for each input thread calling the `write_all()` function for sending data to the device.

Read all The `read_all()` thread, will firstly initialize any necessary resources, including:

- `transform_context` a `hailort::OutputTransformContext` - used to transform the data from HW format to host.
- `hw_data` - The actual data received from the hw.
- `host_data` - Will contain the actual user data (The network result).

Used APIs: `hailort::OutputTransformContext::create()`,

After initialization, the read thread will recv all frames:

- First, reading data from the device.
- Then transform it from HW format to host format.

Used APIs: `hailort::OutputStream::read()` and `hailort::OutputTransformContext::transform()`.

Write all The `write_all()` function, will firstly create and initialize any necessary resources, including:

- `transform_context` - a `hailort::InputTransformContext` - used to transform the data from host format to HW.
- `host_data` - Will contain the actual user data (for example - frame).
- `hw_data` - The actual data sent to the hw.

Used APIs: `hailort::InputTransformContext::create()`,

After initialization, the write_all thread will send all frames:

- First, transform the buffer from host format to HW format
- Then writing the HW buffer to the device.

Used APIs: `hailort::InputStream::write()` and `hailort::InputTransformContext::transform()`.

5.2.8. Async Inference Using Raw Streams With Single Thread – *raw_async_streams_single_thread_example*

See: `hailort/libhailort/examples/cpp/raw_async_streams_single_thread_example.cpp`

Summary

- Demonstrates basic async inference of a shortcut network using raw async stream API.
- Using a single thread for the inference.
- The program uses the first Hailo device found.
- The data sent/received does not undergo pre-processing/post-processing. For a complete raw stream example with pre-processing/post-processing, see [raw_streams_example](#)

Code Structure

Device Initialization

We use the first device found on the system using the function `hailort::Device::create()`.

Used APIs: `hailort::Device::create()`.

Configuring The Device From HEF The next step is to create a `hailort::Hef` and to use it to configure the device for inference. We initialize a `hailort::NetworkGroupsParamsMap` with default values. To support async streams API the `HAILO_STREAM_FLAGS_ASYNC` flag is set inside `hailo_stream_parameters_t`. We configure the device using the `hailort::Device::configure()` function which returns a `hailort::ConfiguredNetworkGroup` object.

Used APIs: `hailort::Hef::create()`, `hailort::Hef::create_configure_params()` and `hailort::Device::configure()`.

Activating a network group Before starting inference, activate the network group.

Used APIs: `hailort::ConfiguredNetworkGroup::activate()`.

Async Inference

- For the output stream, `hailort::OutputStream::get_async_max_queue_size()` async read requests are launched. Launching more async read requests may fill the stream's queue, resulting in subsequent async read operations failing with `HAILO_QUEUE_IS_FULL`.
 1. For each transfer, allocate memory that is aligned to the system page size, as required by `hailort::OutputStream::read_async()`.
 2. The async read operation is initiated by calling `hailort::OutputStream::read_async()`, passing the allocated buffer.
 3. Once a read operation has finished, the associated async callback function is triggered. In this example, the callback function examines the `hailort::OutputStream::CompletionInfo::status` that is passed to it. If the status is `HAILO_SUCCESS`, indicating a successful transfer, a new async read request is initiated using the same buffer and callback.

Real applications may pass the results obtained by the read operations for post-processing or display.
- For the input stream, `hailort::InputStream::get_async_max_queue_size()` async write requests are launched. Launching more async write requests may fill the stream's queue, resulting in subsequent async write operations failing with `HAILO_QUEUE_IS_FULL`.

1. First for each transfer, allocate memory that is aligned to the system page size, as required by `hailort::InputStream::write_async()`.
2. The async write operation is initiated by calling `hailort::InputStream::write_async()`, passing the allocated buffer.
3. Once a write operation has finished, the associated async callback function is triggered. In this example, the callback function examines the `hailort::InputStream::CompletionInfo::status` that is passed to it. If the status is `HAILO_SUCCESS`, indicating a successful transfer, a new async write request is initiated using the same buffer and callback.

Real applications may choose to fill the buffer with a new frame, free it, or return it to some buffer pool for later use.

- Since further async operations are launched within each callback, the inference is executed in parallel to the main thread. In this example, the main thread remains idle and sleeps for 5 seconds, allowing the inference to run in the background.
- To stop the inference process, call `hailort::ConfiguredNetworkGroup::shutdown()`. Any transfers that have not been completed will be called with the status `HAILO_STREAM_ABORT`. After all callbacks have been called, the buffers can be safely released together with any other variable capture in the callback lambda.

Used APIs: `hailort::OutputStream::read_async()`, `hailort::InputStream::write_async()`, and `hailort::ConfiguredNetworkGroup::shutdown()`.

Note: It is important to ensure that the buffers passed to the inference and any variables captured in the async operations callback remain valid until all callbacks are called. Failure to do so may result in the callback being called with invalid variables, leading to undefined behavior.

5.2.9. Async Inference Using Raw Streams With Multiple Threads – *raw_async_streams_multi_thread_example*

See: `hailort/libhailort/examples/cpp/raw_async_streams_multi_thread_example.cpp`

Summary

- Demonstrates basic async inference of a shortcut network using raw async stream API.
- Using thread for each stream.
- The program uses the first Hailo device found.
- The data sent/received does not undergo pre-processing/post-processing. For a complete raw stream example with pre-processing/post-processing, see [raw_streams_example](#)
- The input/output buffers are mapped to the device to improve performance.

Code Structure

Device Initialization

We use the first device found on the system using the function `hailort::Device::create()`.

Used APIs: `hailort::Device::create()`.

Configuring The Device From HEF The next step is to create a `hailort::Hef` and to use it to configure the device for inference. We initialize a `hailort::NetworkGroupsParamsMap` with default values. To support async streams API the `HAILO_STREAM_FLAGS_ASYNC` flag is set inside `hailo_stream_parameters_t`. We configure the device using the `hailort::Device::configure()` function which returns a `hailort::ConfiguredNetworkGroup` object.

Used APIs: `hailort::Hef::create()`, `hailort::Hef::create_configure_params()` and `hailort::Device::configure()`.

Activating a network group Before starting inference, activate the network group.

Used APIs: `hailort::ConfiguredNetworkGroup::activate()`.

Async Inference

- First for each transfer, allocate memory that is aligned to the system page size, as required by the `hailort::OutputStream::read_async()` and `hailort::InputStream::write_async()`. For simplicity, in this example, for each stream we maintain a single buffer that it is used for all transfers. In real applications, it may be problematic in output since the buffer will be overridden on each read.
- Since the same buffers are used for inference, the buffers can be mapped to the device by constructing a `hailort::DmaMappedBuffer` object. The buffers will be mapped until the object is destroyed.
- Create a thread for the output stream that continuously initiate async read operations. The thread will:
 - Wait until the `hailort::OutputStream` is ready to initiate a new async read operation by calling `hailort::OutputStream::wait_for_async_ready()`.
 - Then, it will initiate the async operation by calling `hailort::OutputStream::read_async()`. The callback pass to the async operation will only examine the `hailort::OutputStream::CompletionInfo::status` and print on failure.

Real applications may pass the results obtained by the read operations for post-processing or display.

 - The loop ends when the network becomes deactivated. All pending read will be completed with the status `HAILO_STREAM_ABORT`. Either `hailort::OutputStream::wait_for_async_ready()` or `hailort::OutputStream::read_async()` will return `HAILO_STREAM_NOT_ACTIVATED`.
- We create a thread for the input stream that continuously initiate async write operations. The thread will:
 - Wait until the `hailort::InputStream` is ready to initiate a new async write operation by calling `hailort::InputStream::wait_for_async_ready()`.
 - Then, it will initiate the async operation by calling `hailort::InputStream::write_async()`. The callback passed to the async operation will only examine the `hailort::InputStream::CompletionInfo::status` and print error message on failure.

Real applications may choose to fill the buffer with a new frame, free it, or return it to some buffer pool for later use.

 - The loop ends when the network becomes deactivated. All pending read will be completed with the status `HAILO_STREAM_ABORT`. Either `hailort::InputStream::wait_for_async_ready()` or `hailort::InputStream::write_async()` will return `HAILO_STREAM_NOT_ACTIVATED`.

- The inference is executed in parallel to the main thread. In this example, the main thread remains idle and sleeps for 5 seconds, allowing the inference to run in the background.
- To stop the inference process, call `hailort::ConfiguredNetworkGroup::shutdown()`. Any transfers that have not been completed will be called with the status `HAILO_STREAM_ABORT`. After all callbacks have been called, the buffers can be safely released together with any other variable captured in the callback lambda.

Used APIs: `hailort::OutputStream::wait_for_async_ready()`, `hailort::OutputStream::read_async()`, `hailort::InputStream::wait_for_async_ready()`, `hailort::InputStream::write_async()`, `hailort::DmaMappedBuffer` and `hailort::ConfiguredNetworkGroup::shutdown()`.

Note: It is important to ensure that the buffers passed to the inference and any variables captured in the async operations callback remain valid until all callbacks are called. Failure to do so may result in the callback being called with invalid variables, leading to undefined behavior.

5.2.10. Multi-process inference using HailoRT multi-process service – *multi_process_example*

See: `hailort/libhailort/examples/cpp/multi_process_example.cpp` and `hailort/libhailort/examples/cpp/multi_process_example.sh -h` and `hailort/libhailort/examples/cpp/multi_process_example.ps1 -h`

Note: To use *Multi-Process service* with libhailort when compiling from sources, use the compilation flag `HAILO_BUILD_SERVICE`.

Note: In case of restricted execution policy, either change the policy, or run the script with PowerShell - `NoProfile -ExecutionPolicy Bypass -File <FilePath>`

Summary

- Demonstrates how to work with HailoRT multi-process service over a single device, using VDevice and Round-Robin scheduling algorithm for network group switching.
- The program uses the Hailo vdevice with *multi_process_service* flag.
- For each network group, the program creates a thread for each input vstream and a thread for each output vstream.
- The program waits for all threads to finish, and validate their results.

Prerequisites to Run the Example

In order to run the example, one should first enable and start the HailoRT service as follow:

- To enable and start the service, run: `sudo systemctl enable --now hailort.service`
- If service is enabled but not active, run: `sudo systemctl start hailort.service`
- To see the service status and make sure it is active, run: `sudo systemctl status hailort.service`

Running the Multi-Process Example

Options for running with multiple processes:

- 1) **From the examples directory, in each terminal run the following command:** `./build/cpp/cpp_multi_process_example <hef_path>``
- 2) **Using the script** `hailort/libhailort/examples/cpp/multi_process_example.sh` or `hailort/`
The script is running the example in multiple processes, its default is to run two processes:
 - 1) Inference on shortcut network hef
 - 2) Inference on multi shortcut network hef

In the script options, one can specify how many processes to run inference on each hef. See `hailort/libhailort/examples/cpp/multi_process_example.sh -h` or `hailort/libhailort/examples/cpp/multi_process_example.ps1 -h` for more information.

Code Structure

Device Initialization We initialize the `hailo_vdevice_params_t` with default values, and then we create the `VDevice`. We set the `hailo_vdevice_params_t::scheduling_algorithm` to be `HAILO_SCHEDULING_ALGORITHM_ROUND_ROBIN` and `hailo_vdevice_params_t::multi_process_service` to be true.

Used APIs: `hailort::VDevice::create()`

Pre-infer Stage

Configuring the vdevice from HEF The next step is to create a `hailort::Hef`, and to use it to configure the vdevice for inference. We configure the vdevice using the `pcie Device` class function `hailort::VDevice::configure()`, and getting a `hailort::ConfiguredNetworkGroupVector` object. We store all the configured network groups in a vector.

Build VStreams The next step is creating the virtual streams. We create the virtual streams from the network group using the function `hailort::VStreamsBuilder::create_vstreams()`.

Used APIs: `hailort::VStreamsBuilder::create_vstreams()`

Inference In this example, we use `std::thread` for inference, with a sub-thread for each output thread receiving data from the device calling the `read_all()` function, and another sub-thread for each input thread calling the `write_all()` function for sending data to the device.

Read all The `read_all()` function, will firstly create and initialize a vector of data to recv data from the device. Then the `read_all` thread will receive all of the frames from the device.

Used APIs: `hailort::OutputVStream::read()`.

Write all The `write_all()` function, will firstly create and initialize a vector of data to send to the device. Then the `write_all` thread will send all of the frames to the device.

Used APIs: `hailort::InputVStream::write()`.

After joining the read and write threads, we iterate over all returned results to validate success.

5.2.11. Inference using virtual streams – *infer_pipeline_example*

See: `hailort/libhailort/examples/cpp/infer_pipeline_example.cpp`

Summary

- Demonstrates basic inference of a shortcut network (i.e inputs are sent through the device and right back out, without any changes made to the data).
- The program uses the Hailo vdevice.
- The data is both sent to the device and received using the inference pipeline.

Code structure

Device initialization We create the `VDevice` without passing any parameters, which means we use `hailo_vdevice_params_t` with default values. Because it is enabled by default, the model scheduler is enabled (with its default scheduling scheme - Round Robin). For that reason, we don't need to activate/deactivate the network groups in the user application, since when the scheduler is enabled, the activation and deactivation is done automatically.

Used APIs: `hailort::VDevice::create()`

Configuring the vdevice from HEF The next step is to create a `hailort::Hef`, and to use it to configure the vdevice for inference. We init a `hailort::NetworkGroupsParamsMap` with default values, configure the vdevice using the `VDevice` class function `hailort::VDevice::configure()` and gets a `hailort::ConfiguredNetworkGroupVector` object.

Used APIs: `hailort::Hef::create()`, `hailort::Hef::create_configure_params()` and `hailort::VDevice::configure()`.

Creating Vstream params and Vstream infos The next step is creating the virtual stream params. We create the virtual stream params from the network group using the functions `hailort::ConfiguredNetworkGroup::make_input_vstream_params()` and `hailort::ConfiguredNetworkGroup::make_output_vstream_params()`.

Used APIs: `hailort::ConfiguredNetworkGroup::make_input_vstream_params()` and `hailort::ConfiguredNetworkGroup::make_output_vstream_params()`

Creating a pipeline

We can now create the inference pipeline object using `hailort::InferVStreams::create()`.

Used APIs: `hailort::InferVStreams::create()`.

Preparing buffers before inference We need to prepare the input data buffers, and also the buffers for the inference output.

Used APIs: `hailort::InferVStreams::get_input_vstreams()`, `hailort::InputVStream::get_frame_size()`, `hailort::InferVStreams::get_output_vstreams()`, and `hailort::OutputVStream::get_frame_size()`.

Inference Finally, we run inference on the input data using the inference pipeline.

Used APIs: and `hailort::InferVStreams::infer()`.

5.2.12. Power measurement – *power_measurement_example*

See: `hailort/libhailort/examples/cpp/power_measurement_example.cpp`

Note: This example is not supported on Hailo-15.

Summary

- Demonstrates how to perform a continuous power measurement on the chip.
- The program uses a `VDevice` created from all the Hailo devices that are connected to the computer.
- In this tutorial we use the following arguments to control the measurement type:
 - *power* – measure power consumption in W.
 - *current* – measure current in mA.

Note: For instantaneous power measurement, see `hailort::Device::power_measurement()`.

For instantaneous temperature measurement, see `hailort::Device::get_chip_temperature()`.

Code structure

VDevice initialization First we scan for PCIe devices, then we initialize the `hailo_vdevice_params_t` with the device count we scanned before. The next step is to create the `VDevice`.

Used APIs: `hailort::VDevice::create()`, `hailo_init_vdevice_params()`
`hailort::Device::scan_pcie()`.

Power measurement

Initialization In order to send controls to a `hailort::Device`, it is necessary to obtain the underlying physical devices from the `hailort::VDevice`, using the function `hailort::VDevice::get_physical_devices()`. For each physical device, we first call the function `hailort::Device::stop_power_measurement()` to make sure there aren't any former measurements currently running. The next step is to set power measurement arguments using the function `hailort::Device::set_power_measurement()`, and to start the measurement using the function `hailort::Device::start_power_measurement()`

Used APIs: `hailort::VDevice::get_physical_devices()`, `hailort::Device::stop_power_measurement()`, `hailort::Device::set_power_measurement()` and `hailort::Device::start_power_measurement()`.

Stopping measurement and fetching the results After starting the measurement, we sleep for a constant period of time (5 seconds). Once we finish sleeping, we go over all physical devices and do the following:

- Stopping the current measurement using the function `hailort::Device::stop_power_measurement()`.
- Getting the measurement results using the function `hailort::Device::get_power_measurement()`.
- Printing measurement results.

Used APIs: `hailort::Device::stop_power_measurement()`, `hailort::Device::get_power_measurement()`.

5.2.13. Notification Callback – *notification_callback_example*

See: `hailort/libhailort/examples/cpp/notification_callback_example.cpp`

Summary

- Demonstrates the basic usage of notification callbacks.
- The program creates a device and then sets and removes a notification callback on it.

Code structure

Device initialization

First we scan for Hailo devices using `hailort::Device::scan()`, then we use the first device_id we found for creating the device, using the function `hailort::Device::create()`.

Used APIs: `hailort::Device::create()`, `hailort::Device::scan()`.

Set the callback notification

By calling `Device::set_notification_callback()` with a lambda function that prints an overcurrent alarm message, and the following notification id `:hailo_notification_id_t::HAILO_NOTIFICATION_ID_HEALTH_MONITOR_OVERCURRENT_ALARM`, the callback function will be called when we will get this notification.

Used APIs: `Device::set_notification_callback()`.

Remove the callback notification

By calling `Device::remove_notification_callback()` with the same `hailo_notification_id_t` as in the `Device::set_notification_callback()`, we remove this notification callback.

Used APIs: `Device::remove_notification_callback()`.

5.2.14. Async Inference – *async_infer_basic_example*

See: `hailort/libhailort/examples/cpp/async_infer_basic_example.cpp`

Summary

- Demonstrates the basic usage of async inference.
- The program creates a virtual device and runs async inference on a model.
- This example utilizes exceptions with the function `hailort::Expected::expect()`, so it requires compiling with exception support enabled. In order to change this example to work without exceptions, remove the `hailort::Expected::expect()` usage, and replace it with `hailort::Expected::has_value()`, `hailort::Expected::value()` and `hailort::Expected::release()` - see *Infer pipeline example* for reference.

Code Structure

Virtual Device Initialization

The example creates a virtual device, using the function `hailort::VDevice::create()`.

Used APIs: `hailort::VDevice::create()`.

Inference Model Initialization and Configuration

The example creates an inference model based on the given HEF file, using the function `hailort::VDevice::create_infer_model()`. Then the example configures the inference model using the function `hailort::InferModel::configure()`.

Used APIs: `hailort::VDevice::create_infer_model()`, `hailort::InferModel::configure()`.

Input and Output Buffers Assignment

The example creates input and output buffers and sets them as `hailort::MemoryView` buffers for the inference model, using the function `hailort::ConfiguredInferModel::Bindings::InferStream::set_buffer()`

Used APIs: `hailort::ConfiguredInferModel::Bindings::InferStream::set_buffer()`.

Note: Buffer guards are used to ensure the buffers won't be deleted during inference.

Running Async Inference

The example runs async inference and waits for the job to finish using the functions `hailort::ConfiguredInferModel::run_async()`, and `hailort::AsyncInferJob::wait()`.

Used APIs: `hailort::ConfiguredInferModel::run_async()`, `hailort::AsyncInferJob::wait()`.

5.2.15. Async Inference – *async_infer_advanced_example*

See: `hailort/libhailort/examples/cpp/async_infer_advanced_example.cpp`

Summary

- Demonstrates advanced functionality for async inference.
- The program creates a virtual device and runs async inference on a multi-planar network.
- This example utilizes exceptions with the function `hailort::Expected::expect()`, so it requires compiling with exception support enabled. In order to change this example to work without exceptions, remove the `hailort::Expected::expect()` usage, and replace it with `hailort::Expected::has_value()`, `hailort::Expected::value()` and `hailort::Expected::release()` - see *Infer pipeline example* for reference.

Code Structure

Device Initialization

The example creates a virtual device, using the function `hailort::VDevice::create()`.

Used APIs: `hailort::VDevice::create()`.

Inference Model Initialization And Configuration

The example creates an inference model based on the given HEF file, using the function `hailort::VDevice::create_infer_model()`. The example then sets the output format type to `HAILO_FORMAT_TYPE_FLOAT32` using `hailort::InferModel::InferStream::set_format_type()`, sets the batch size to `BATCH_SIZE` (defined at the top of this example) using `hailort::InferModel::InferStream::set_batch_size()` and following this the example configures the inference model using the function `hailort::InferModel::configure()`.

Used APIs: `hailort::VDevice::create_infer_model()`, `hailort::InferModel::InferStream::set_format_type()`, `hailort::InferModel::InferStream::set_batch_size()`, `hailort::InferModel::configure()`.

Input And Output Buffers - Pre Mapping And Assignment

The example creates input and output buffers and sets them as `hailo_pix_buffer_t` input buffers and `hailort::MemoryView` output buffers for the inference model, using the functions `hailort::ConfiguredInferModel::Bindings::InferStream::set_pix_buffer()` and `hailort::ConfiguredInferModel::Bindings::InferStream::set_buffer()`.

Since the same buffers are used for inference, the buffers can be pre-mapped to the `hailort::VDevice` by constructing a `hailort::DmaMappedBuffer` object. Pre-mapping can increase performance and reduce the latency of each frame. The buffers will be mapped until the object is destroyed.

Used APIs: `hailort::DmaMappedBuffer::create()`, `hailort::ConfiguredInferModel::Bindings::InferStream::set_pix_buffer()`, `hailort::ConfiguredInferModel::Bindings::InferStream::set_buffer()`.

Note: Buffer-guards are used to ensure the buffers won't be deleted during inference, and buffer-map-guards are used to ensure the buffers won't be un-mapped after they are deleted.

Running Async Inference

The example runs async inference on all the frames and waits for the last async inference job to finish using the functions `hailort::ConfiguredInferModel::run_async()`, and `hailort::AsyncInferJob::wait()`.

Used APIs: `hailort::ConfiguredInferModel::run_async()`, `hailort::AsyncInferJob::wait()`.

5.3. Python Async Inference Tutorial - Single Model

This tutorial describes how to run an inference process using `InferModel` (Async) API, which is the recommended option

Requirements:

- Run the notebook inside the Python virtual environment: `source hailo_virtualenv/bin/activate`

When inside the `virtualenv`, use the command `hailo tutorial` to open a Jupyter server that contains the tutorials.

A few things to note:

5.3.1. HEF

An HEF is Hailo's binary format for neural networks. The HEF files contain:

- Target HW configuration
- Weights
- Metadata for HailoRT (e.g. input/output scaling)

5.3.2. Model Scheduler

The Model Scheduler is an HailoRT component that enhances and simplifies the usage of the same Hailo device by multiple networks. The responsibility for activating/deactivating the network groups is done **automatically** without user application intervention. Enabling the Model Scheduler is best practice, but it is not necessary for single model inference.

```
[ ]: import numpy as np
from hailo_platform import VDevice, HailoSchedulingAlgorithm

timeout_ms = 1000

params = VDevice.create_params()
params.scheduling_algorithm = HailoSchedulingAlgorithm.ROUND_ROBIN

# The vdevice is used as a context manager ("with" statement) to ensure it's released on
↳time.
with VDevice(params) as vdevice:

    # Create an infer model from an HEF:
    infer_model = vdevice.create_infer_model('../hefs/resnet_v1_18.hef')

    # Configure the infer model and create bindings for it
    with infer_model.configure() as configured_infer_model:
        bindings = configured_infer_model.create_bindings()

        # Set input and output buffers
        buffer = np.empty(infer_model.input().shape).astype(np.uint8)
        bindings.input().set_buffer(buffer)

        buffer = np.empty(infer_model.output().shape).astype(np.uint8)
        bindings.output().set_buffer(buffer)

        # Run synchronous inference and access the output buffers
        configured_infer_model.run([bindings], timeout_ms)
        buffer = bindings.output().get_buffer()
```

(continues on next page)

(continued from previous page)

```
# Run asynchronous inference
job = configured_infer_model.run_async([bindings])
job.wait(timeout_ms)
```

5.4. Python Async Inference Tutorial - Multiple Models

This tutorial describes how to run an inference process with multiple models using InferModel (Async) API, which is the recommended option

Requirements:

- Run the notebook inside the Python virtual environment: `source hailo_virtualenv/bin/activate`
- Enable HailoRT Multi-Process Service before running inference. For instructions, see [Multi Process Service](#).

When inside the `virtualenv`, use the command `hailo tutorial` to open a Jupyter server that contains the tutorials.

```
[ ]: # Optional: define a callback function that will run after the inference job is done
# The callback must have a keyword argument called "completion_info".
# That argument will be passed by the framework.
def example_callback(completion_info, bindings):
    if completion_info.exception:
        # handle exception
        pass

    _ = bindings.output().get_buffer()
```

```
[ ]: import numpy as np
from functools import partial
from hailo_platform import VDevice, HailoSchedulingAlgorithm, FormatType

number_of_frames = 4
timeout_ms = 10000

def infer(should_use_multi_process_service):
    # Create a VDevice
    params = VDevice.create_params()
    params.scheduling_algorithm = HailoSchedulingAlgorithm.ROUND_ROBIN
    params.group_id = "SHARED"
    if should_use_multi_process_service:
        params.multi_process_service = should_use_multi_process_service

    with VDevice(params) as vdevice:

        # Create an infer model from an HEF:
        infer_model = vdevice.create_infer_model('../hefs/resnet_v1_18.hef')

        # Set optional infer model parameters
        infer_model.set_batch_size(2)

        # For a single input / output model, the input / output object
        # can be accessed with a name parameter ...
        infer_model.input("resnet_v1_18/input_layer1").set_format_type(FormatType.FLOAT32)
        # ... or without
        infer_model.output().set_format_type(FormatType.FLOAT32)
```

(continues on next page)

(continued from previous page)

```
# Once the infer model is set, configure the infer model
with infer_model.configure() as configured_infer_model:
    for _ in range(number_of_frames):
        # Create bindings for it and set buffers
        bindings = configured_infer_model.create_bindings()
        bindings.input().set_buffer(np.empty(infer_model.input().shape).
↳astype(np.float32))
        bindings.output().set_buffer(np.empty(infer_model.output().shape).
↳astype(np.float32))

        # Wait for the async pipeline to be ready, and start an async inference job
        configured_infer_model.wait_for_async_ready(timeout_ms=10000)

        # Any callable can be passed as callback (lambda, function, functools.
↳partial), as long
        # as it has a keyword argument "completion_info"
        job = configured_infer_model.run_async([bindings], partial(example_
↳callback, bindings=bindings))

        # Wait for the last job
        job.wait(timeout_ms)
```

5.4.1. Running Multiple Models Concurrently

The models can be run concurrently using either multiple Thread objects or multiple Process objects

- Using Threads does not require activating the hailort_service

```
[ ]: from threading import Thread

pool = [
    Thread(target=infer, args=(False,)),
    Thread(target=infer, args=(False,))
]

print('Starting async inference on multiple models using threads')

for job in pool:
    job.start()
for job in pool:
    job.join()

print('Done inference')
```

If the models are run in different processes, the multi-process service must be enabled first.

```
[ ]: from multiprocessing import Process

pool = [
    Process(target=infer, args=(True,)),
    Process(target=infer, args=(True,))
]

print('Starting async inference on multiple models using processes')

job_failed = False
for job in pool:
    job.start()
for job in pool:
```

(continues on next page)

(continued from previous page)

```

job.join()

# Using Process instead of Thread allows accessing the exitcode of the job
if job.exitcode:
    job_failed = True

if job_failed:
    raise Exception("job failed")
print('Done inference')

```

5.5. Python Inference Tutorial - Single Model

This tutorial describes how to run an inference process using InferPipeline API (sync API), which is an alternative to the recommended Async API

Requirements:

- Run the notebook inside the Python virtual environment: `source hailo_virtualenv/bin/activate`

When inside the `virtualenv`, use the command `hailo tutorial` to open a Jupyter server that contains the tutorials.

```

[ ]: import numpy as np
from multiprocessing import Process
from hailo_platform import (HEF, VDevice, HailoStreamInterface, InferVStreams,
    ↳ ConfigureParams,
    ↳ InputVStreamParams, OutputVStreamParams, InputVStreams, OutputVStreams,
    ↳ FormatType)

# The target can be used as a context manager ("with" statement) to ensure it's released
    ↳ on time.
# Here it's avoided for the sake of simplicity
target = VDevice()

# Loading compiled HEFs to device:
model_name = 'resnet_v1_18'
hef_path = '../hefs/{}.hef'.format(model_name)
hef = HEF(hef_path)

# Configure network groups
configure_params = ConfigureParams.create_from_hef(hef=hef,
    ↳ interface=HailoStreamInterface.PCIe)
network_groups = target.configure(hef, configure_params)
network_group = network_groups[0]
network_group_params = network_group.create_params()

# Create input and output virtual streams params
input_vstreams_params = InputVStreamParams.make(network_group, format_
    ↳ type=FormatType.FLOAT32)
output_vstreams_params = OutputVStreamParams.make(network_group, format_
    ↳ type=FormatType.UINT8)

# Define dataset params
input_vstream_info = hef.get_input_vstream_infos()[0]
output_vstream_info = hef.get_output_vstream_infos()[0]
image_height, image_width, channels = input_vstream_info.shape
num_of_images = 10
low, high = 2, 20

```

(continues on next page)

(continued from previous page)

```
# Generate random dataset
dataset = np.random.randint(low, high, (num_of_images, image_height, image_width,
→channels)).astype(np.float32)
```

5.5.1. Running hardware inference

Infer the model and then display the output shape:

```
[ ]: # Infer
with InferVStreams(network_group, input_vstreams_params, output_vstreams_params)
→as infer_pipeline:
    input_data = {input_vstream_info.name: dataset}
    with network_group.activate(network_group_params):
        infer_results = infer_pipeline.infer(input_data)
        print('Stream output shape is {}'.format(infer_results[output_vstream_info.
→name].shape))
```

Streaming inference

This section shows how to run streaming inference using multiple processes in Python.

Note: This flow is not supported on Windows.

We will not use infer. Instead we will use a send and receive model. The send function and the receive function will run in different processes.

Define the send and receive functions:

```
[ ]: def send(configured_network, num_frames):
    configured_network.wait_for_activation(1000)
    vstreams_params = InputVStreamParams.make(configured_network)
    with InputVStreams(configured_network, vstreams_params) as vstreams:
        vstream_to_buffer = {vstream: np.ndarray([1] + list(vstream.shape),
→dtype=vstream.dtype) for vstream in vstreams}
        for _ in range(num_frames):
            for vstream, buff in vstream_to_buffer.items():
                vstream.send(buff)

def recv(configured_network, vstreams_params, num_frames):
    configured_network.wait_for_activation(1000)
    with OutputVStreams(configured_network, vstreams_params) as vstreams:
        for _ in range(num_frames):
            for vstream in vstreams:
                data = vstream.recv()

def recv_all(configured_network, num_frames):
    vstreams_params_groups = OutputVStreamParams.make_groups(configured_network)
    recv_procs = []
    for vstreams_params in vstreams_params_groups:
        proc = Process(target=recv, args=(configured_network, vstreams_params, num_
→frames))
        proc.start()
        recv_procs.append(proc)
    recv_failed = False
    for proc in recv_procs:
        proc.join()
        if proc.exitcode:
            recv_failed = True
```

(continues on next page)

(continued from previous page)

```
if recv_failed:
    raise Exception("recv failed")
```

Define the amount of frames to stream, define the processes, create the target and run processes:

```
[ ]: # Define the amount of frames to stream
num_of_frames = 1000

send_process = Process(target=send, args=(network_group, num_of_frames))
recv_process = Process(target=recv_all, args=(network_group, num_of_frames))
recv_process.start()
send_process.start()
print('Starting streaming (hef=\'{}\'\', num_of_frames={})'.format(model_name, num_
    of_frames))
with network_group.activate(network_group_params):
    send_process.join()
    recv_process.join()

    if send_process.exitcode:
        raise Exception("send process failed")
    if recv_process.exitcode:
        raise Exception("recv process failed")

print('Done')

target.release()
```

5.6. Python Inference Tutorial - Multi Process Service and Model Scheduler

This tutorial describes how to run an inference process using InferPipeline API (sync API), which is an alternative to the recommended Async API with, multi-process service and the Model Scheduler

Requirements:

- Enable HailoRT Multi-Process Service before running inference. For instructions, see [Multi Process Service](#).
- Run the notebook inside the Python virtual environment: `source hailo_virtualenv/bin/activate`

When inside the virtualenv, use the command `hailo tutorial` to open a Jupyter server that contains the tutorials.

```
[ ]: import numpy as np
from multiprocessing import Process
from hailo_platform import (HEF, VDevice, HailoStreamInterface, InferVStreams,
    ConfigureParams,
    InputVStreamParams, OutputVStreamParams, InputVStreams, OutputVStreams,
    FormatType, HailoSchedulingAlgorithm)

# Define the function to run inference on the model
def infer(network_group, input_vstreams_params, output_vstreams_params, input_
    data):
    rep_count = 100
    with InferVStreams(network_group, input_vstreams_params, output_vstreams_
        params) as infer_pipeline:
        for i in range(rep_count):
```

(continues on next page)

(continued from previous page)

```
infer_results = infer_pipeline.infer(input_data)

def create_vdevice_and_infer(hef_path):
    # Creating the VDevice target with scheduler enabled
    params = VDevice.create_params()
    params.scheduling_algorithm = HailoSchedulingAlgorithm.ROUND_ROBIN
    params.multi_process_service = True
    params.group_id = "SHARED"
    with VDevice(params) as target:
        configure_params = ConfigureParams.create_from_hef(hef=hef,
        interface=HailoStreamInterface.PCIe)
        model_name = hef.get_network_group_names()[0]
        batch_size = 2
        configure_params[model_name].batch_size = batch_size

        network_groups = target.configure(hef, configure_params)
        network_group = network_groups[0]

        # Create input and output virtual streams params
        input_vstreams_params = InputVStreamParams.make(network_group, format_
        type=FormatType.FLOAT32)
        output_vstreams_params = OutputVStreamParams.make(network_group, format_
        type=FormatType.UINT8)

        # Define dataset params
        input_vstream_info = hef.get_input_vstream_infos()[0]
        image_height, image_width, channels = input_vstream_info.shape
        num_of_frames = 10
        low, high = 2, 20

        # Generate random dataset
        dataset = np.random.randint(low, high, (num_of_frames, image_height, image_
        width, channels)).astype(np.float32)
        input_data = {input_vstream_info.name: dataset}

        infer(network_group, input_vstreams_params, output_vstreams_params, input_
        data)

# Loading compiled HEFs:
first_hef_path = '../hefs/resnet_v1_18.hef'
second_hef_path = '../hefs/shortcut_net.hef'
first_hef = HEF(first_hef_path)
second_hef = HEF(second_hef_path)
hefs = [first_hef, second_hef]
infer_processes = []

# Configure network groups
for hef in hefs:
    # Create infer process
    infer_process = Process(target=create_vdevice_and_infer, args=(hef,))
    infer_processes.append(infer_process)

print(f'Starting inference on multiple models using scheduler')

infer_failed = False
for infer_process in infer_processes:
    infer_process.start()
for infer_process in infer_processes:
    infer_process.join()
    if infer_process.exitcode:
```

(continues on next page)

(continued from previous page)

```
infer_failed = True

if infer_failed:
    raise Exception("infer process failed")
print('Done inference')
```

5.7. Python Power Measurement Tutorial

This tutorial shows how to perform a power measurement on the chip.

The Hailo-8 chip supports power measurement which is done via the control protocol, if an INA231 is assembled on the board.

Requirements:

- Run the notebook inside the Python virtual environment: `source hailo_virtualenv/bin/activate`

Attention:

- These examples should run in a different process than the one that performs the actual inference.

When inside the `virtualenv`, run `hailo tutorial` to open a Jupyter server that contains the tutorials.

5.7.1. Single Power Measurement

```
[ ]: %matplotlib inline
import time

from hailo_platform import Device, DvmTypes, PowerMeasurementTypes, SamplingPeriod,
↳ AveragingFactor, MeasurementBufferIndex # noqa F401
```

Initialize the hardware object:

```
[ ]: target = Device()
```

When using the `power_measurement()` function with no parameters, the function tries to detect which Hailo-8 board is connected (evaluation board, M.2 or mPCIe) and determine the DVM accordingly (at the moment only the boards referred to in this section have INA231 assembled and are supported).

The parameter `dvm` (of type `DvmTypes`) defines which DVM will be measured. The user can choose a specific DVM or choose the default DVM. The meaning of the default DVM changes according to the board or module in use.

The default for the evaluation board is the sum of three DVMs: `DvmTypes.VDD_CORE`, `DvmTypes.MIPI_AVDD` and `DvmTypes.AVDD_H`. The sum of these three DVMs approximates of the total power consumption of the chip in PCIe setups. Only power can be measured using this default option, as voltage and current cannot be totaled (or calculated) this way.

The default for platforms supporting current monitoring, such as M.2 and mPCIe modules, is `DvmTypes.OVERCURRENT_PROTECTION`, which measures the power consumption of the whole module.

See the API documentation for further details about the supported DVMs and measurement types.

```
[ ]: single_power_measurement = target.control.power_measurement()
print('Power from single measurement: {} W'.format(single_power_measurement))
```

5.7.2. Periodic power measurement

In the following example, a periodic power measurement is taken.

A measurement index is selected. It is a member of the enum class MeasurementBufferIndex (between 0 and 3). The DVM is not given so the default DVM will be used, as explained above.

```
[ ]: buffer_index = MeasurementBufferIndex.MEASUREMENT_BUFFER_INDEX_0
target.control.set_power_measurement(buffer_index=buffer_index)
```

The following call to `start_power_measurement()` allows to configure the power sampling frequency. In this case we keep the default configuration. The API documentation provides more details.

```
[ ]: target.control.start_power_measurement()
```

Clear the old samples and statistics (min, max, average) each time the measurement is taken from the chip.

```
[ ]: should_clear = True
```

The power measurement is read every second, for 10 seconds.

The firmware calculates the min, max, and average of all the values from the sensor. Note that the average calculated by the firmware is the “average of averages”. This is the average of all values that have already been averaged by the sensor. The host then requests these values from the firmware every second by calling the `get_power_measurement()` function. The host can also read the average time interval between new sensor values.

```
[ ]: for _ in range(10):
    time.sleep(1)
    # Get saved power measurement values from the firmware.
    measurements = target.control.get_power_measurement(buffer_index=buffer_index,
    ↳should_clear=should_clear)
    print('Average power is {} W. Min power is {} W. Max power is {} W.\nAverage time
    ↳between power samples is {} mS\n'.format(measurements.average_value, measurements.
    ↳min_value, measurements.max_value, measurements.average_time_value_
    ↳milliseconds))

# Stop performing periodic power measurement
target.control.stop_power_measurement()

target.release()
```

6. Running Inference

The following section covers several use cases of the inference process. Inference is the process in which the host sends the data to the Hailo device (and its NN Core) and receives the output from it.

6.1. Inference Stages

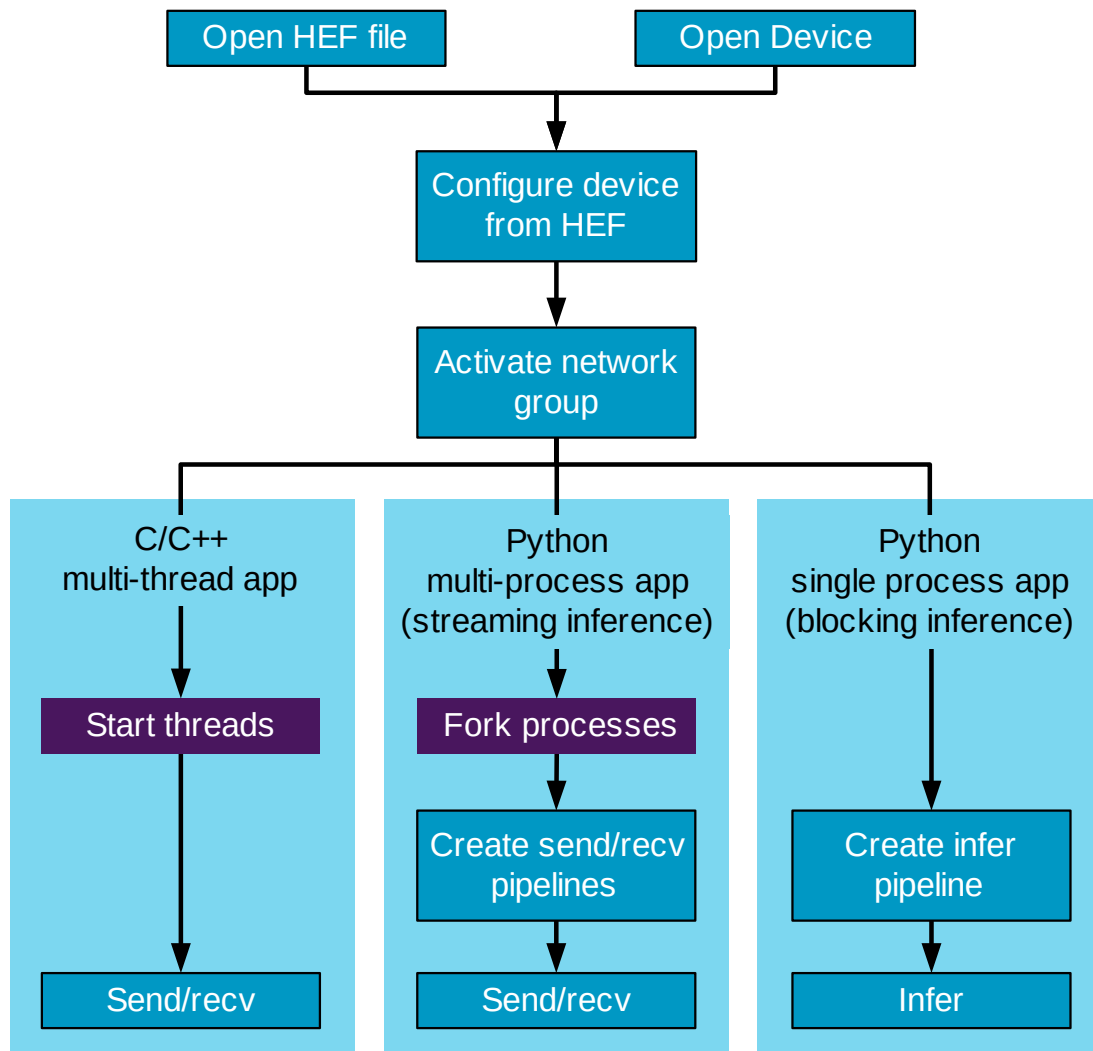


Figure 7. Illustration of an inference flow with the Hailo device. The first stages are common to all application architectures. The last stages, with the light blue background, are architecture dependent. Three architectures are shown: C/C++ application, multi-process Python application and single process Python application.

6.1.1. Preparation

In order to start working with the device, the user opens the device and the HEF file (or files). The user then configures the device from the HEF and activates one of the network groups.

Note: In most simple use cases, there is a single network group. When there are multiple network groups, for example when multiple HEFs are loaded, the user can choose which one to load.

6.1.2. Sending and Receiving Data

Once the HEF files are downloaded to the Hailo chip and a network group is activated, the device is ready to start running data. To start running data the following steps are required:

Pre-Inference Prepare the data to be sent to the chip (For example quantizing the images).

Send Send the input data to the Hailo chip.

Receive Receive the output data from the Hailo chip.

Post-Inference Ensure the data is returned in the format expected by the host.

6.2. Data Formats

In this section we discuss the data formats used by the inference process. The data format is selected by the user to be used for input/output to/from HailoRT. This section covers popular data formats supported by HailoRT (for the full list of formats - see [hailo_format_order_t](#)). Input and output tensors are represented as `numpy` arrays in Python and as raw buffers in C/C++.

6.2.1. NHWC

The NHWC format is a common data format used in deep learning, for example, by [Tensorflow](#). It stands for **N** number of elements in the batch, with shape **H**eight, **W**idth and **C**hannels.

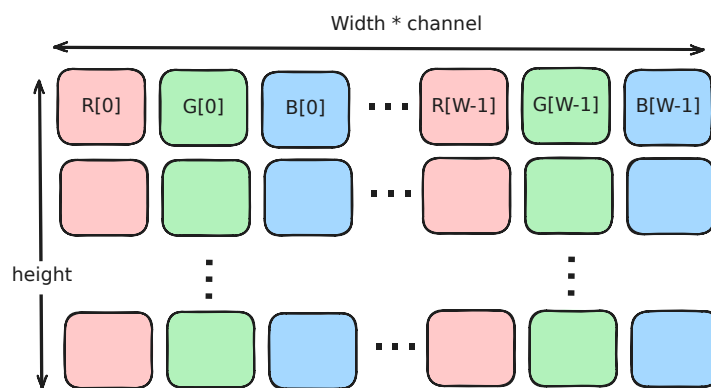


Figure 8. Data format NHWC

6.2.2. NCHW

The NCHW format is a common data format used in deep learning, for example, by [Pytorch](#). It stands for **N** number of elements in the batch, with shape **C**hannels, **H**eight and **W**idth.

Note: It is not recommended to use this format with the Hailo hardware, as it requires a format conversion operation - so either NHWC or NHCW are preferred.

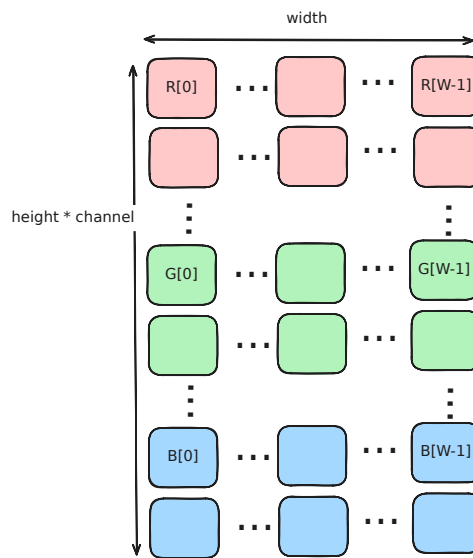


Figure 9. Data format NCHW

6.2.3. NHCW

Note: NHCW format is the default format used by the Hailo hardware.

The NHCW format is the default format used by the Hailo hardware (some exceptions include NMS, Argmax, or other special operations). Therefore, using any other format would necessitate a format conversion operation. The format conversion can be done either by HailoRT or by the NN Core, and therefore, can affect either the host or the NN Core utilization and the overall throughput. Additional format conversion may also be required to pad the data to 8 bytes. To verify which format conversions are required by the specific compiled model you are using, please refer to the [Parse-HEF](#) tool.

Note: Changing the conversions inside the NN Core requires a new compilation by the Hailo Dataflow Compiler.

The order of this format is **N** number of elements in the batch, with shape **H**eight, **C**hannels and **W**idth.

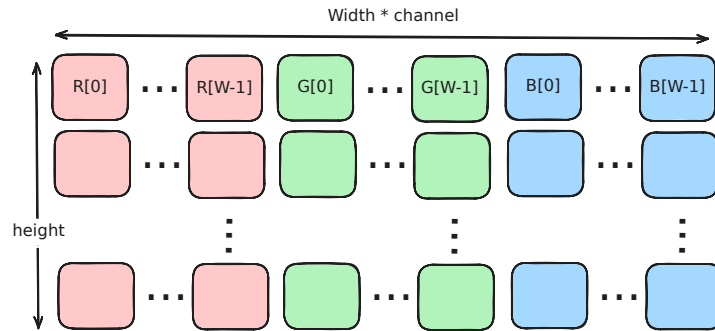


Figure 10. Data format NHCW

6.2.4. NV12

The NV12 format is a common format used in video processing. It is a planar format with the **Y** plane followed by the **UV** plane as described in the following figure. The two planes can be used in a single buffer or in two separate buffers for each plane.

Note: This format, with two separated planes, is used by default by Hailo-15 vision pipeline - and it is recommended by Hailo to use it for optimized performance.

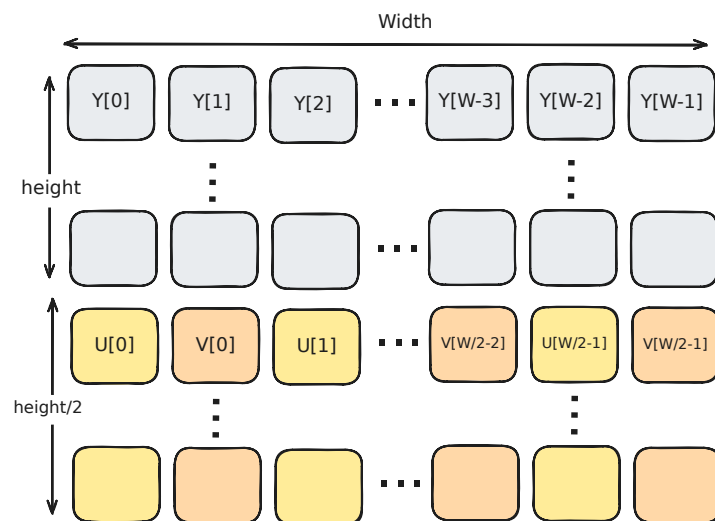


Figure 11. Data format NV12

6.2.5. NV21

The NV21 format is a common format used in video processing. It is a planar format with the **Y** plane followed by the **VU** plane as described in the following figure.

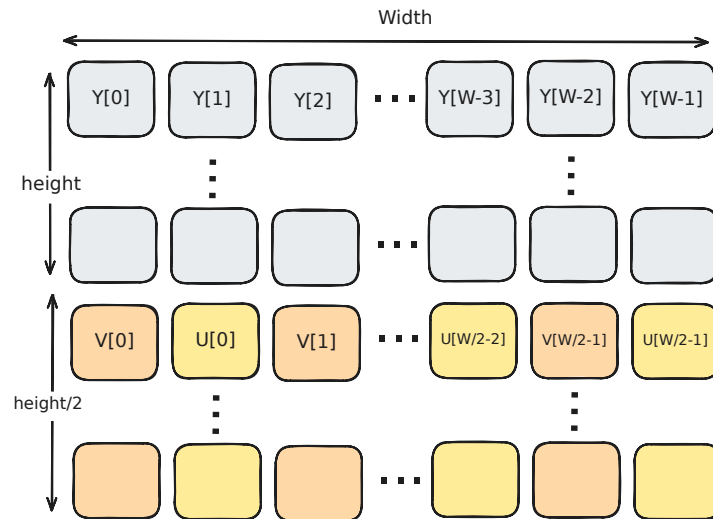


Figure 12. Data format NV21

6.2.6. YUY2

The YUY2 format is a common format used in video processing. It is a packed format with the **Y** plane followed by the **U** and **V** planes as described in the following figure.

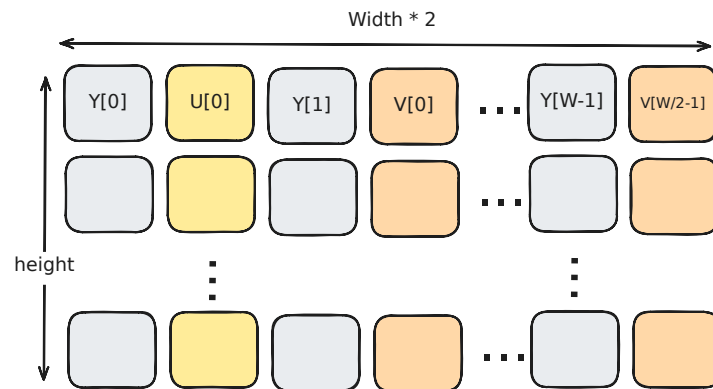


Figure 13. Data format YUY2

6.2.7. NMS_BY_SCORE

The NMS_BY_SCORE format is used when Non-Maximum Suppression (NMS) operation is performed. Data is arranged so that the first element is the number of detections, followed by the detections themselves ordered by their score. Each detection is represented by 6 elements: y_min, x_min, y_max, x_max, class_id, score.

6.2.8. NMS_BY_CLASS

The NMS_BY_CLASS format is used when Non-Maximum Suppression (NMS) operation is performed. Data is arranged so that for each class, the first element is the number of detections for that class, followed by the detections themselves ordered by their score. Each detection is represented by 5 elements: y_min, x_min, y_max, x_max, score.

6.3. Python Inference API

There are two different methods for working with the inference in Python:

Infer (Blocking) A blocking function that wraps all the four steps mentioned.

Send/recv (Streaming) In this case the user has two processes, each one in charge of the two steps mentioned above:

- **Send** - in charge of pre-inference and sending the data from the host to the Hailo chip.
- **Recv** - in charge of receiving the data from the Hailo chip and post-inference.

A single process should be used to receive the outputs from the device, even if there are multiple output tensors.

See also:

The [Python inference tutorial](#) demonstrates how to run blocking and streaming inference in Python.

6.4. C/C++ Inference API

Note: In this section we explain the common use case which is multi-thread. For multi-process please refer to [Multi-Process Service](#).

In C/C++ there is usually no need to open multiple processes. Multiple threads are used instead. Use a thread per input to commence pre-inference and sending the data. A thread per output is used to receive the data from the Hailo device and for post-inference.

Two levels of API are provided in C/C++:

- **Raw streams** – Allow low level interactions with the device. They are used to send and receive data in the same format expected by the hardware. Pre and post-inference stages are done separately by calling dedicated transformation functions.
- **Virtual streams** (vstreams) – Provide high level interface that is used to interact with the device. The virtual streams manage the data transformation (pre and post-inference).

See also:

The [C inference tutorial](#) shows how to run inference in C. It demonstrates how to use both raw streams and virtual streams.

See also:

The [C++ inference tutorial](#) shows how to run inference in C++. It demonstrates how to use both raw streams and virtual streams.

6.5. InferModel API

The InferModel API is the new and recommended approach for running inference on Hailo devices. Designed for flexibility and easy integration, the InferModel API allows both Synchronous and Asynchronous Inference. The Asynchronous (async) API is designed for performance, and enables the inference of multiple frames without requiring multiple threads, thereby simplifying the process and improving efficiency. Supported in both C++ and Python, the InferModel API allows zero-copy pipelines whenever possible, optimizing its performance and making its memory usage more efficient.

The InferModel API introduces several new instances of HailoRT's API:

- `InferModel` (C++, Python)
 - Can be created using a `VDevice` (C++, Python), and an `HEF` (C++, Python).
 - This instance holds the necessary information for configuring the model for inference and includes methods for setting and getting the model parameters.
 - By calling the `configure` (C++, Python) function, the user can create a `ConfiguredInferModel` (C++, Python), which is used to run inference.
- `InferModel::InferStream` (C++, Python)
 - Represents the parameters of a stream.
 - By default, the stream parameters are set to the default values of the model (e.g. format-type, format-order, etc).
 - The user can change the stream parameters by calling the `set_` functions.
- `ConfiguredInferModel` (C++, Python)
 - Represents the pipeline, and can be used to perform an asynchronous (C++, Python) or synchronous (C++, Python) transfers.
 - This pipeline should be created once, and can be used multiple times for inference.
 - In order to trigger a new inference operation, verify that the pipeline can accept a new job - by using `wait_for_async_ready()` (C++, Python).
- `ConfiguredInferModel::Bindings` (C++, Python)
 - Represents an inference request for a single frame - holds the input and output buffers of the request.
 - This instance holds a **reference** to the input and output buffers, so it's the user's responsibility to keep the buffers intact until the end of the inference operation.

Note: When using the Async API (via the `run_async()` function), the end of the `run_async()` function call does **not** mark the completion of the transfer operation. The transfer operation is considered complete either when the callback function provided by the user to `run_async()` is invoked, or when the `wait()` function is called on the `AsyncInferJob` object returned by `run_async()`. It is crucial to ensure that any resources used during the inference (such as input and output buffers) remain valid until the transfer operation is fully complete.

- `AsyncInferJob` (C++, Python)
 - The return value of `run_async()`, represents an asynchronous inference job, used to manage and control an inference job that is running asynchronously.
 - When creating an `AsyncInferJob`, the user can pass a callback, which will be called when the async operation is done.
 - Information about the async operation can be found in the `AsyncInferCompletionInfo` (C++, Python) (in-parameter for the callback).

Note: The InferModel API is a new API and therefore current existing applications which already use the VStreams API - need to be updated (both functions and structure) in order to use this API.

6.5.1. C++ InferModel API

For tutorials, see [basic Async inference](#) and [advanced Async inference](#).

For documentation - see [C++ InferModel API documentation](#).

6.5.2. Python InferModel API

For tutorials, see [Python single model inference tutorial](#) and [Python multi models inference tutorial](#).

For further documentation, refer the the class `InferModel` and below, under the [Python API documentation](#).

6.6. Device virtualization

HailoRT supports a Virtual Device - `hailort::VDevice` interface which encapsulates multiple devices into one instance. Controlling the underlying physical-devices of a VDevice is done using `hailo_vdevice_params_t::device_count` and `hailo_vdevice_params_t::device_ids`.

Using the VDevice interface enables other HailoRT features such as [Model Scheduler](#), [Multi-Process Service](#) and [Stream Multiplexer](#), and therefore it is recommended to use this interface also with just one physical device.

6.7. Environment Variables

The HailoRT environment variables are used to enable/disable different features.

Environment Variable name	Default Value	Description
HAILORT_LOGGER_PATH	""	<ul style="list-style-type: none"> Not setting this variable, or setting it to an empty string, will set the log file path to the current directory Setting the value to NONE will disable the log file
HAILORT_CONSOLE_LOGGER_LEVEL	"warning"	<ul style="list-style-type: none"> Controlling the message level that will be prompted to the console Possible values: "info", "warning", "error" and "critical"
HAILO_MONITOR	0	see Monitor
HAILO_MONITOR_TIME_INTERVAL	""	see Monitor
HAILO_TRACE	""	see HailoRT profiler
HAILO_TRACE_PATH	0	see HailoRT profiler
HAILO_TRACE_TIME_IN_SECONDS_BOUNDED_DUMP	0	see HailoRT profiler
HAILO_TRACE_SIZE_IN_KB_BOUNDED_DUMP	0	see HailoRT profiler

6.8. Model Scheduler and Compiling Models Together

HailoRT provides several mechanisms that allow to run multiple models:

- The **Network groups switching using HailoRT Model Scheduler** – The Model scheduler is a HailoRT component that comes to enhance and simplify the usage of the same Hailo device by multiple networks. The responsibility for activating/deactivating the network groups is now under HailoRT, and done **automatically** without user application intervention. In order to use the Model Scheduler, create the VDevice with scheduler enabled, configure all models to the device, and let HailoRT do the rest.

Example usage - [C example](#) and [C++ example](#).

- The manual **user controlled switching** mechanism which allows the user to switch between several models manually. In order to do it, first both models are configured and the first one is activated. When the switch should take place, the first model is de-activated and the second model is activated.

Example usage - [C++ example](#).

The following table compares between these two methods:

	Automatic Model Scheduler	Manual Switching Between Models
Purpose	For most multiple models scenarios.	When the app needs full (low-level) control on when to run each model.
How to compile the model?	No special compilation flow. Any HEF can be used.	No special compilation flow. Any HEF can be used.
How to deploy the model?	Create VDevice with the scheduler enabled. Then the switching will be done automatically behind the scenes.	Use the activate() and deactivate() APIs to switch models.

- The **compiling models together** mechanism allows to run multiple models by **automatically** switching between models that were compiled together using the [DFC join\(\) API](#), which constitute the full model.

6.9. Model Scheduler

The **Model Scheduler's** behavior and performance is controlled using the following parameters:

- Configured network group **batch-size** affects the size of the networks group's input and output queues. The larger the batch-size parameter, the larger the queues. For multi context models the the actual infer batch will be up to the batch-size.

To modify this parameter, change the `batch_size` memeber of `hailo_configure_network_group_params_t`.

- Model scheduler **Scheduling Scheme** determines how the next network to be activated is selected. Currently, the only scheme is Round-Robin, which maintains fairness across different networks so each network in turn will be checked to be identified as ready for activation
- Model Scheduler **threshold** is the minimum required number of inference requests, before the network group is eligible to be scheduled (unless the timeout has passed). Default is 0. Once the scheduler switches to the new model, it will infer all available frames in its queues, even if they are more than the threshold.

To modify this parameter, use `hailo_set_scheduler_threshold()` (C) or `hailort::ConfiguredNetworkGroup::set_scheduler_threshold()` (C++).

- Model Scheduler **timeout** is the maximum time period [ms] that may pass before a configured network group is scheduled. This counter is reset when the network group is activated, and at least one frame is sent to it. Default is 0ms.

To modify this parameter, use `hailo_set_scheduler_timeout()` (C) or `hailort::ConfiguredNetworkGroup::set_scheduler_timeout()` (C++).

- Model Scheduler **priority** determines the relative importance of the network. When the scheduler comes to select the next network to run it first looks at the the priority of the network. That means that, the scheduler will first evaluate all the networks that have the same highest priority, and if non can be selected then it will move to consider lower priority networks. By default, the priority level is set to HAILO_SCHEDULER_PRIORITY_NORMAL.

To modify this parameter, use `hailo_set_scheduler_priority()` (C) or `hailort::ConfiguredNetworkGroup::set_scheduler_priority()` (C++).

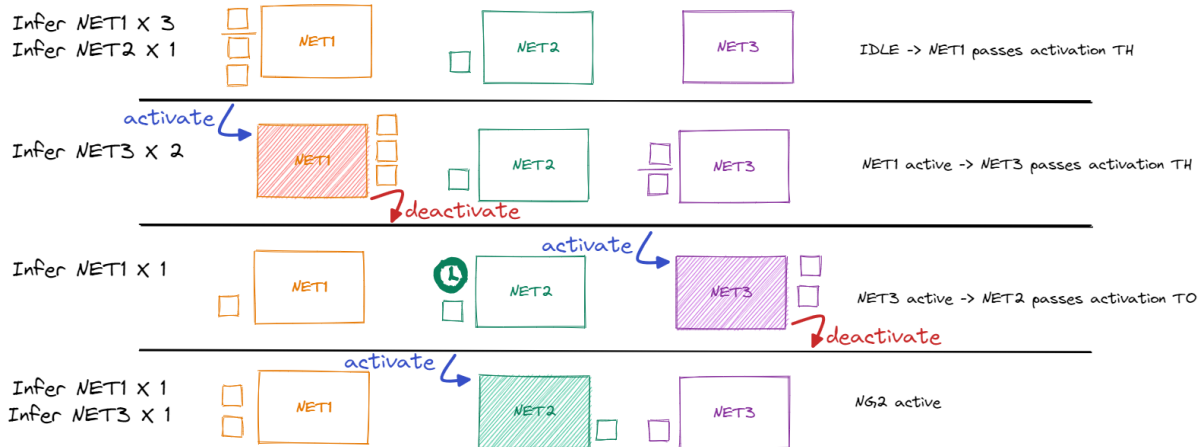


Figure 14. Model Scheduler Example

Note: The Model Scheduler default behavior is using round-robin scheduling scheme with default values of threshold (0) and timeout (0ms). These defaults will schedule each network as soon as it receives a single frame.

6.10. Model Scheduler Optimizations

When examining the scheduler behavior and performance we always need to keep in mind that it is all about tradeoffs: **Memory vs Performance** and **FPS vs Latency**.

The scheduler monitors the fullness of each network's low-level input and output queues (these queues are the buffer queues that reside just before and after the HW) and determine if the associated network needs and can be activated. The scheduler also monitors how much time has passed from the last time it was activated. The network is considered ready for activation if one of its activation criteria is reached. The network is considered able for activation if it has enough free space in its output queues.

Batch-size: The first step that will improve performance and make the other configurations more effective is to make the input and output queues larger by increasing the batch-size. Large queues improve performance by performing any of the following steps:

1. Pre and post processing can run in parallel to the actual HW inference.
2. Pre and post processing can run while the network is deactivated.
3. Once the network is activated more frames are ready to be inferred immediately, so the inference is more effective.
4. Large queues can flatten jitters in FPS rate.

The tradeoff of having larger queues is:

1. HailoRT consumes more host memory (in particular DMA-able memory which may be limited in some platforms).
2. Increase the overall latency.

The following parameters are activation parameters that take effect when the network needs to be activated:

Threshold (TH): The TH controls the number of frames that will be accumulated inside the input queue before the network should be activated. Since the TH is measured against the queue's fullness then the larger the input queue the more configuration options we have.

The TH is affecting the performance by:

1. A network with a lower TH will be activated more often.
2. The higher the TH the more frames will be accumulated so each time the network is activated the inference will be more effective.
3. The higher the TH the more frames will be accumulated so the latency will be higher.

Timeout (TO): The TO controls the maximum time from the last time the network was activated. Even if there are not enough frames in the input queue (a minimum of 1 frame is required) but enough time has passed the network will be activated in order to limit the latency, which may increase as a result of high TH.

Priority: The priority reflects the relative importance of each network. Networks with a higher priority will be given priority during selection, resulting in better performance and longer running time for these networks.

The priority is affecting the performance by:

1. Network with higher priority will get more running time.
2. Giving higher priority will enhance both the latency and the FPS rates.
3. Increasing the priority of a network will impact the performance of other networks.
4. When the priority of a network is increased, it may cause starvation to other networks if the higher-priority networks are always ready to run (reach their TH or TO).

The general rule of thumb should be:

1. For multi model scheduling we can set the TH to aggregate more frames before the network is scheduled, doing this will make the inference more effective but will raise the overall latency.
2. Using the TH we can perform "soft" prioritization, a smaller TH value will cause the network to be scheduled more often.
3. To limit the latency of the network inference the TO parameter can be set to ensure that a network will be scheduled for running if it has at least a single frame in its input queue and enough time has passed from its previous activation.
4. To enable the schedule to be more effective, we need to make the input and output queues larger so more frames can be accumulated and thus we can parallel the host's pre and post processing to the actual inference. The tradeoff of this is consuming more memory.

6.11. Stream Multiplexer

The Model Scheduler enables **Stream Multiplexer** which automatically aggregates different streams of the same model, and saves the model's activation/deactivation times.

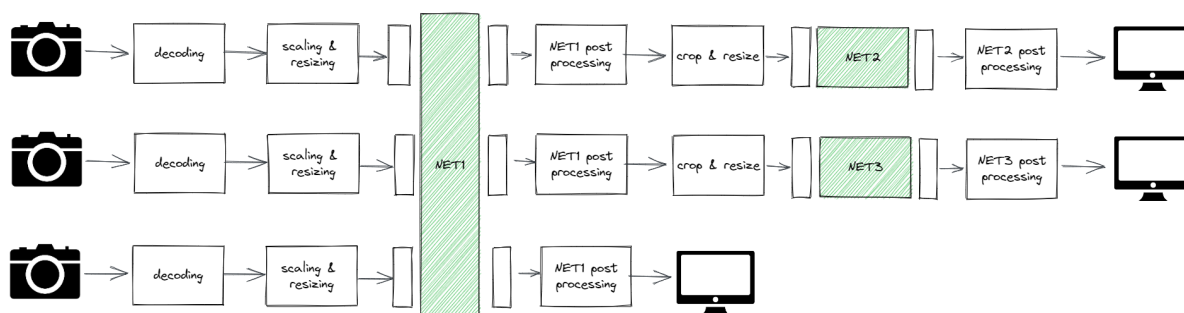


Figure 15. Stream Multiplexer

6.12. Multi-Process Service

The **Multi-Process Service** enables the ability to manage and share a Hailo device between multiple processes, thus providing the ability to use multi-process inference.

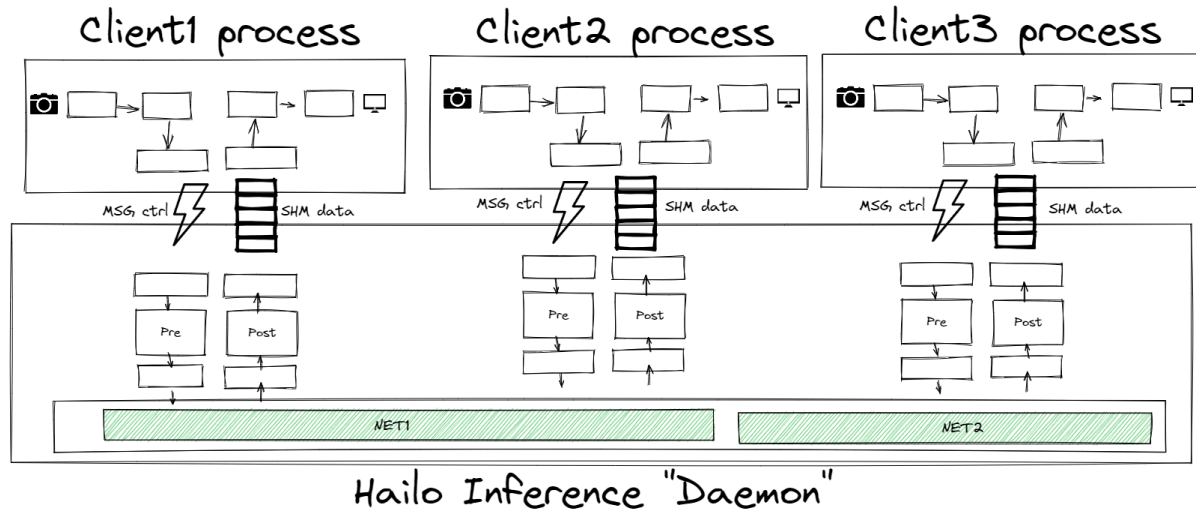


Figure 16. Multi-Process Service

6.12.1. Usage

- To create a shared VDevice with the service, use the same `hailo_vdevice_params_t::group_id` and enable `hailo_vdevice_params_t::multi_process_service`
- When using `hailortcli run` for inference with multi-process service, use the `--multi-process-service` flag
- When using HailoNet GStreamer element, use the `multi-process-service` property
- In addition to the client's hailort log, the service creates a hailort log file, under `/var/log/hailo` (Linux) or `%PROGRAMDATA%\HailoRT_Service\logs` (Windows).

6.12.2. Multi-Process Service on Linux

Installation

When using the Ubuntu installer or a Docker Container, the multi-process service is installed by default with `libhailort`.

Source Compilation

To compile the multi-process service with `libhailort`, use the compilation flag `HAILO_BUILD_SERVICE`:

```
cmake -S. -Bbuild -DCMAKE_BUILD_TYPE=Release -DHAILO_BUILD_SERVICE=1 && sudo cmake --build build --config release --target install
```

Note: Some Linux distributions are delivered without the init system `systemd`, which is required for the multi-process service. In such a case, it is possible to run the service using the compiled executable `hailort_service`.

Enable Service

Once the multi-process service is installed, to enable it, run (`--now` starts the service)

```
sudo systemctl enable --now hailort.service
```

The service can be disabled accordingly.

Setting environment variables when working with HailoRT service

The environment variables for HailoRT service are defined in the file `/etc/default/hailort_service`:

To change an environment variable value, do the following:

- 1) Change the desired environment variable in `/etc/default/hailort_service`
- 2) Reload systemd unit files by running: `sudo systemctl daemon-reload`
- 3) Enable and start service: `sudo systemctl enable --now hailort.service`

Setting environment variables for HailoRT service when working with a Docker Container

To see the options for enabling environment variables in HailoRT service, run:

```
./run_hailort_docker.sh --help
```

Or when using the Hailo SW Suite:

```
./hailo_sw_suite_docker_run.sh --help
```

Example for enabling environment variables inside the HailoRT Docker Container:

```
./run_hailort_docker.sh --hailort-enable-service --service-enable-monitor
```

6.12.3. Multi-Process Service on Windows

Service Installation with Windows Installer

When running the installer, check the `multi-process service` box.

Service Installation with Source Compilation

To compile the multi-process service with `libhailort`, use the compilation flag `HAILO_BUILD_SERVICE`:

```
cmake -S. -Bbuild -A=x64 -DCMAKE_BUILD_TYPE=Release -DHAILO_BUILD_SERVICE=1 &&
↪ cmake --build build --config release --target install
```

Note: For more information about how to compile sources on Windows please see [Windows compile from sources](#)

To install the multi-process service run the `hailort_service` executable with the flag `install`.

```
bin\windows.AMD64.Release\Release\hailort_service.exe install
```

Start Service

To start the service run:

```
sc start hailort_service
```

The service can be stopped accordingly.

Setting environment variables when working with HailoRT service

The HailoRT environment variables are used to enable/disable different features. The environment variables for HailoRT Windows service are defined in the script `hailort\hailort_service\windows\hailort_service_env_vars.bat`.

To change an environment variable value, do the following:

- 1) Change the desired environment variable in `hailort\hailort_service\windows\hailort_service_env_vars.bat`
- 2) Run the script `hailort\hailort_service\windows\hailort_service_env_vars.bat`
- 3) Restart the service

7. Command Line Tools

The HailoRT package offers several command line tools related to the device and its firmware, providing measurement, configuration and update capabilities. They can be executed from the Linux shell.

Two families of tools are provided:

1. Under the `hailo` command – Python based tools that require a Python environment. When using a Python virtual environment, it should be activated before running any of the `hailo` tools.
2. Under the `hailortcli` command – Native (C++ based) tools that don't depend on Python.

To list the available `hailortcli` tools, run:

```
hailortcli --help
```

To list the available `hailo` tools, run:

```
hailo --help
```

The examples below are given for both families.

Note: For additional information and parameters of the sub-commands, use `--help`.

7.1. Scan Tool

The `scan` tool is used to scan all the devices that are connected to the host. It scans the PCIe hierarchy for connected Hailo devices. If found, it will retrieve the bus/device/ function of the device.

```
hailortcli scan
```

```
hailo scan
```

Note: The `--interface-ip` flag of this command refers to the IP address of the *host's* interface that is connected to the Hailo device. It does not refer to the address of the Hailo device itself.

7.2. Parse-HEF Tool

The `parse-hef` tool is used for parsing an existing HEF file and getting information about its content, such as input/output formats and type, single/multi context, and so on.

```
hailortcli parse-hef example.hef
```

7.3. Inference

The `run` tool is used for inference. It loads a given HEF to the device and then sends and receives data. While running, it performs several measurements such as FPS and power. It can also control the running mode:

- `streaming` - Streaming inference with random data.
- `hw-only` - Similar to the full streaming mode, but skips pre-infer and post-infer steps on host.

```
hailortcli run example.hef
```

```
hailo run example.hef
```

The `--batch-size` option of this tool sets the batch size in case of context switch, which means after how many frames a context switch will take place. It should not be confused with the `--frames-count` option that sets the total frame count to be sent to the device.

Note: `--frames-count` sets the total frame count, and must be dividable by `--batch-size`.

Note: When using `--measure-latency`, the HW Latency value measured is the time period between when the frame started to be sent to device until the frame was received on the host.

When using `--measure-latency --measure-overall-latency`, the value measure is the time period between when the application started to send the frame, and when the application finished receiving the frame (including format reordering, quantization if needed, etc.).

For most use cases and benchmarks, it is recommended to use `--measure-latency --measure-overall-latency`.

7.3.1. Multiple HEF Inference

`run2` is a new subcommand used to run inference over multiple networks simultaneously using the model scheduler.

The advantage of `run2` over `run` is in its parameters - `run2` allows to individually control the parameters per network and per vStream within the network (see `hailortcli run2 --help`), for example:

```
hailortcli run2 set-net hefs/ssd_mobilenet_v1.hef --batch-size 60 set-net hefs/
→yolov5l.hef --batch-size 10
```

7.3.2. Measure Firmware Actions for the Model Profiler

Note: This command replaces `collect-runtime-data` which is used with `hailortcli run` for collecting runtime data for the previous Model profiler version.

The `measure-fw-actions` option of the inference tool creates a JSON file, `run-time_data_<hef_name>.json`, which can be used by the Model Profiler, in order to augment it with runtime data (see Dataflow Compiler documentation).

for example:

```
hailortcli run2 --mode raw set-net example.hef measure-fw-actions
```

Notes:

- `measure-fw-actions` is a subcommand (same as `set-net`, for example), and therefore it cannot be set while another command is open. This command should appear last in the command line.
- In a case where no `--batch-size` was provided, the command will run inference and measure on the batch sizes 1,2,4,8,16 - all of them in a single json file
- Since the `measure-fw-actions` option includes also FPS measurement, it excludes the options `--measure-latency` and `--measure-overall-latency`

7.3.3. Pipeline Graph Visualization

The `dot` option (DOT - graph description language), if set, prints the pipeline graph as a `.dot` file at the specified path, which can be used to analyze the current pipeline. This format is textual, and can be converted to an image (e.g. `.png/.svg`) using DOT, an executable provided by [Graphviz](#), which is available on Ubuntu.

```
hailortcli run example.hef --dot output_path.dot
```

To get the full-detailed pipeline graph, run an example HEF with the measurements flag:

```
hailortcli run example.hef --dot output_path.dot measure-stats --elem-fps
```

This runs inference on `example.hef` using VStreams (by default). After the inference is complete, a `.csv` file containing the gathered statistics collected from the VStream pipeline elements is created, and a `.dot` file containing the pipeline graph is written to `output_path.dot`.

An example output for a selected HEF:

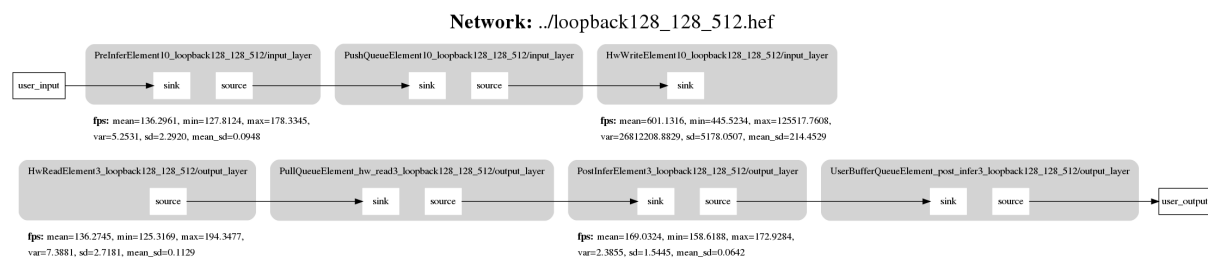


Figure 17. Pipeline Graph Visualization example

7.4. Benchmarking Tool

The `hailortcli benchmark` tool measures performance on a compiled network. This tool wraps the `hailortcli run` tool and makes it easier to perform the full set of measurements for a given HEF. While running, it performs several measurements such as FPS, latency and power. The FPS measurement is performed twice: first, when taking only the Hailo device into account ("hardware only") and second, when taking the full system into account - including the host.

```
hailortcli benchmark example.hef
```

Note: Benchmark HEFs can be compiled using [Model Zoo](#).

- The `--batch-size` option of this tool sets the batch size in case of context switch, which means after how many frames a context switch will take place.

- In some cases, the benchmarking results might slightly vary depending on input data. To generate your own data, see [Using Datasets from the Hailo Model Zoo](#). The `--input-files` flag is used to provide the data-file path.

7.5. Monitor

The `monitor` command prints to the screen information about the models and devices which are currently running. The information is updated every second and is presented in three tables:

1. The first table shows information about the running devices:
 - Device Id – Identification string of the device, BDF for PCIe devices
 - Utilization (%) – Device utilization of the scheduler's runtime
 - Architecture – Device Architecture
2. The second table shows general information about the running models:
 - FPS – Frames per second
 - Utilization (%) – Model utilization of the scheduler's runtime
 - PID – Process id
3. The third table shows the frames state for each stream of each model:
 - For host-to-device stream it will show the number of frames that can be queued, and the number of frames pending to be written to the device.
 - For device-to-host stream it will show the number of frames that can be queued, and the number of frames that were read from the device and are pending to be read by the user.

Usage steps:

- 1) In the app's process, set environment variable: `HAILO_MONITOR=1`
- 2) Run the inference application
- 3) In a different process run:

```
hailortcli monitor
```

Note: Monitor will only work when the scheduler is active (i.e., when using `VDevice`).

Note: In order to use monitor while using the multi-process service, update the file `/etc/default/hailort_service` as specified in [Multi-Process Service](#).

Note: Monitor is running in a 1 second interval by default. If the user wants to change the interval, it can be done by setting the environment variable `HAILO_MONITOR_TIME_INTERVAL` to the desired interval in milliseconds.

Note: Monitor is currently not supported on Windows.

7.6. HailoRT Profiler

The HailoRT profiler is an html-based visualization tool, designed to allow users to see how the Model Scheduler behaves in their pipeline, and therefore allowing users to identify pipeline bottlenecks.

The intention is to allow better ease of use for HailoRT - with a quicker visual feedback when building and optimizing pipelines.

Note: In order to generate the HailoRT Profiler report - the Dataflow Compiler must be installed on the same machine. Therefore, it is recommended to generate the HailoRT profiler report with the Hailo AI Software Suite. It is not recommended to generate the HailoRT profiler report on weak or embedded hosts. However - it is entirely possible (and recommended), when using weak hosts - to gather the tracing data on the weaker host (including Hailo-15), and generate the report on a different (stronger) host after copying the trace file.

Usage steps:

- 1) Enable the HailoRT tracer to gather events: `export HAILO_TRACE=scheduler`. The tracer can be configured to generate the trace file either after a certain amount of KB or after a certain amount of time [seconds]. This can be configured using Environment Variables.

To generate the trace file after reaching N seconds use: `export HAILO_TRACE_TIME_IN_SECONDS_BOUNDED_DUMP=<N>`.

To generate the trace file after reaching N KB use: `export HAILO_TRACE_SIZE_IN_KB_BOUNDED_DUMP=<N>`.

These two options are mutually exclusive, attempting to set both will raise a warning and the profiler will ignore both options.

If not configured, the profiler will generate the trace file when the application exists.

Note: This might affect pipeline performance. Considering that a high number of events are being gathered, enabling tracing for short pipelines (less than a minute) is recommended.

After enabling the tracer and running a pipeline, a file of the type `.hrtt` will be created, e.g. `hailort_2024-07-08_16-58-30.hrtt`.

To change the location to which the trace file will be saved, use `HAILO_TRACE_PATH`, e.g. `export HAILO_TRACE_PATH=<path/to/directory/>`.

Note: When using "`HAILO_TRACE_PATH`", the defined directory must already exist.

- 2) With the Dataflow Compiler installed, run `hailo runtime-profiler <.hrtt file>` - and an html profiler report file will be opened.

Note: HailoRT Profiler is currently not supported on Windows.

7.7. Firmware Tools

7.7.1. Firmware Configuration Tool

The `fw-config` tool allows reading and writing the firmware configuration. For more information please see [User configuration documentation](#).

Run one of the following commands in the Linux terminal to display the tool's help message:

```
hailortcli fw-config --help
```

```
hailo fw-config --help
```

Reading the Firmware Configuration

Reading the firmware configuration can be done by executing one of the following:

```
hailortcli fw-config read
```

```
hailo fw-config read
```

This will return a JSON string that contains the current configuration. The output can be written to a file, for example:

```
hailortcli fw-config read --output-file config.json
```

```
hailo fw-config read --output-file config.json
```

Modifying the Firmware Configuration

In the case where a user config is already loaded, the easiest method is to change the configuration, that is to read it, modify it, and then write the updated JSON file. Use the following steps:

1. Read the configuration:

```
hailortcli fw-config read --output-file config.json
```

```
hailo fw-config read --output-file config.json
```

If the configs are not already loaded, the reading will fail. In that case, a sample user config at `hailort/hailortcli/example_config.json`, or its symbolic link `platform/hailo_platform/tools/hailocli/example_config.json`, can be used as a reference. Further instructions will refer to the given json as `config.json` but are relevant for the `example_config.json` as well. For further information about the user config optional fields, please refer to the [User configuration documentation](#).

2. Modify `config.json` as needed.
3. Write the updated configuration:

```
hailortcli fw-config write config.json
```

```
hailo fw-config write config.json
```

The changes are only written to the Flash or EEPROM so a restart is required for the changes to take effect.

7.7.2. Firmware Logger Tool

The `fw-logger` tool allows to write the fw-logs to a binary file , which can be later parsed with Hailo costumer support. This operation is supported only via PCIe interface.

Writing the firmware logs can be done by executing the following:

```
hailortcli fw-logger fw_logs.txt
```

```
hailortcli fw-logger fw_logs.txt --overwrite
```

By default, the command appends the log entries to the end of the file. For overwriting the file, use the `--overwrite` flag.

7.7.3. Firmware Control Tool

The `fw-control` tool provides useful firmware control operations.

Note: For running control operations on all existing devices over PCIe interface, use `-s *`.

Identify

The `identify` operation is used to present details about a device.

```
hailortcli fw-control identify
```

```
hailo fw-control identify
```

8. PCIe Driver

Note: This section refers only to Hailo-8. Hailo-10H information will be added during 2025.

In order to work with Hailo device over PCIe, a kernel driver must be installed. The PCIe driver for Linux is an external kernel module (also known as out-of-tree kernel module).

Normally, the driver is installed from the [hailort-pcie-driver.deb](#) or the [Yocto recipes](#) (for embedded platforms).

Note: By default, the PCIe driver is installed using the DKMS framework (if installed). This framework automatically rebuilds the driver when a new kernel is installed.

8.1. Manual Setup

Manual setup may be required on other platforms (For example - embedded environment without Hailo Yocto layer).

8.1.1. Software Requirements

- `wget` (needed to download the firmware)
- `CMake` (needed to compile the driver)

8.1.2. Download

HailoRT PCIe driver sources can be cloned from GitHub using:

```
git clone https://github.com/hailo-ai/hailort-drivers.git
```

8.1.3. Compilation

Note: In order to compile the driver, a pre-built Linux kernel, including all configuration and headers is required.

To compile the driver locally, run the following commands from the driver source path:

```
cd linux/pcie
make all
```

The compiled driver binary will be created in the same directory as `hailo_pci.ko`.

8.1.4. Cross-Compilation

When cross-compiling the driver, it must be compiled with the exact kernel installed on the target host, including:

1. Same kernel commit or added patches.
2. Same compiler.
3. Same kernel configuration file. The configuration file is named `.config`, under the kernel source directory.

To ensure these conditions, it is recommended to enable the `CONFIG_MODVERSIONS` kernel configuration option. The option ensures that any driver loaded into the kernel is compiled with the exact same kernel version.

8.1.5. Installation

In order to install the driver, run the following:

```
# Install the driver in /lib/modules
sudo make install

# Load the driver (needs to be done once, after installation the driver will be loaded
  ↳ on boot)
sudo modprobe hailo_pci
```

After installation, run the following:

```
./download_firmware.sh
sudo mkdir -p /lib/firmware/hailo
sudo mv hailo8_fw.<VERSION>.bin /lib/firmware/hailo/hailo8_fw.bin
```

Then update the device manager:

- Copy the udev rules

```
sudo cp ./linux/pcie/51-hailo-udev.rules /etc/udev/rules.d/
```

- To apply the changes, either reboot or run:

```
sudo udevadm control --reload-rules && sudo udevadm trigger
```

8.2. Parameters

The PCIe driver supports parameters that can change the driver's behavior:

- **no_power_mode**
 - Disables automatic PCIe D0->D3 transition.
- **force_desc_page_size**
 - Determines the maximum DMA descriptor page size.
 - Must be a power of 2.
 - Needs to be set on platforms that do not support large PCIe transactions.

There are two options for changing the parameters:

1. Edit/create the file `/etc/modprobe.d/hailo_pci.conf`
 - A template file (with the same name) is provided in the driver's source directory.
 - Reloading the driver is required.
2. Define the desired parameters upon loading the driver via `modprobe`. For example:

```
sudo modprobe hailo_pci force_desc_page_size=128
```

9. SoC Features

9.1. Temperature Monitoring

During operation, the system continuously monitors the chip's internal temperature and verifies that the device is operating within the safe temperature range by executing the following mechanisms:

- Temperature throttling (may be disabled)
- Over-temperature protection (always on, kicks in when reaching the temperature AMR)

When the temperature throttling feature is enabled, the FW is monitoring the chip's junction temperature (T_{junction}), performing frequency throttling (as required) to avoid exceeding the temperature AMR.

To that end the chip's junction temperature range has been divided to three zones:

- Green Zone - Normal operation (no throttling). The Green Zone's temperature range is determined by `temperature_orange_threshold` and `temperature_orange_hysteresis_threshold`.
- Orange Zone - Throttling is active (if enabled) to supervise the chip's temperature. The Orange Zone's temperature range is determined by `temperature_orange_threshold`, `temperature_orange_hysteresis_threshold`, `temperature_red_threshold` and `temperature_red_hysteresis_threshold`.
- Red Zone - Not safe for operation. The Red Zone's temperature range is determined by `temperature_red_threshold` and `temperature_red_hysteresis_threshold`.

As long as T_{junction} remains below the `temperature_orange_threshold`, the FW remains in the Green Zone and continues normal operation. After exceeding the `temperature_orange_threshold`, the FW enters the Orange Zone and decreases the internal clock frequency gradually, from a performance of 100% down to a performance of 50% and recovers as explained below. In case the `temperature_red_threshold` is exceeded, the chip enters the Red Zone, in which the over-temperature protection kicks in, and the input and output streams will be shut down. Any attempt to open new streams when the device is still on the Red Zone will fail.

In case the chip is cooling down, the FW increases the internal clock frequency gradually, recovering the performance degradation caused by the thermal throttling. Performance recovery is based on a hysteresis threshold for each of the corresponding thresholds mentioned above, this is intended to stabilize the throttling process and prevent frequent clock and zones changes.

The chip changes from the Orange Zone to the Red Zone when T_{junction} exceeds `temperature_red_threshold` and returns to the Orange Zone when T_{junction} is lower than `temperature_red_hysteresis_threshold`. The same logic applies when returning from the Orange Zone to the Green Zone, with `temperature_orange_threshold` and `temperature_orange_hysteresis_threshold` respectively.

The parameters `temperature_orange_threshold`, `temperature_orange_hysteresis_threshold`, `temperature_red_threshold` and `temperature_red_hysteresis_threshold` can be overwritten by the [User configuration](#), although adjusting them is not recommended.

Table 1. Temperature Thresholds

Threshold Type	Description	Default value (in degree Celsius)
<code>temperature_orange_threshold</code>	Exceeding this threshold triggers entrance to the Orange Zone, which activates the throttling mechanism	104
<code>temperature_orange_hysteresis_threshold</code>	After being in the Orange Zone, moving back below this threshold returns the chip back to the Green Zone, where it is functioning normally	99

Continued on next page

Table 1 – continued from previous page

Threshold Type	Description	Default value (in degree Celsius)
temperature_red_threshold	Exceeding this threshold triggers entrance to the Red Zone, which is considered not safe for operation	120
temperature_red_hysteresis_threshold	After being in the Red Zone, moving back below this threshold returns the chip back to the Orange Zone	116

Note: Current is also monitored continuously, and overcurrent throttling is enabled by default and should not be disabled.

9.2. User Configuration

The firmware has various settings that can be managed by the user. This configuration is stored on the board's flash or EEPROM memory. It is read during boot time and contains several entries such as board name and max neural network core clock rate. The configuration consists of several sections, for example:

- **System** – includes fields related to power, frequency, and maintenance:
 - **name** – contains the board name. This name is used for identification.
 - **max_neural_network_core_clock_rate** – sets the clock rate of the neural network core. The supported values for this field are 100, 200 and 400 MHz, but it cannot raise the clock rate above the maximum supported value for each board or module.
 - **overcurrent_parameters_source** – can be set to `USER_CONFIG_VALUES` to let the values in the other over current configuration fields to take effect. Note that over current protection is only available on the mPCIe and M.2 modules.
 - **overcurrent_monitoring_red_threshold** – sets the maximum current threshold. This field supports any integer. It is given in mA units.
 - **overcurrent_conversion_time_microseconds** – sets the current sensor averaging period. It supports the following values: 140, 204, 332, 588, 1100, 2116, 4156, 8244. All values are given in microseconds.
 - **overcurrent_throttling_enable** – enables the overcurrent throttling option of the overcurrent monitoring component. Note that overcurrent throttling is not available on the mPCIe module.
 - **temperature_parameters_source** – can be set to `USER_CONFIG_VALUES` to let the values in the other temperature configuration fields to take effect.
 - **temperature_red_threshold** – sets the red threshold of the temperature monitoring component. When $T_{junction}$ reaches above this threshold, all PCIe streams are forcefully closed. All values are given in degree Celsius. Adjusting this parameter is not recommended.
 - **temperature_red_hysteresis_threshold** – sets the red hysteresis threshold of the temperature monitoring component. $T_{junction}$ has to decrease below this threshold (while being in the Red Zone) in order to return for the device to return back to the Orange Zone. All values are given in degree Celsius. Adjusting this parameter is not recommended.
 - **temperature_orange_threshold** – sets the orange threshold of the temperature monitoring component. When $T_{junction}$ reaches above this threshold, the temperature throttling begins (in case all other conditions are met). All values are given in degree Celsius. Adjusting this parameter is not recommended.

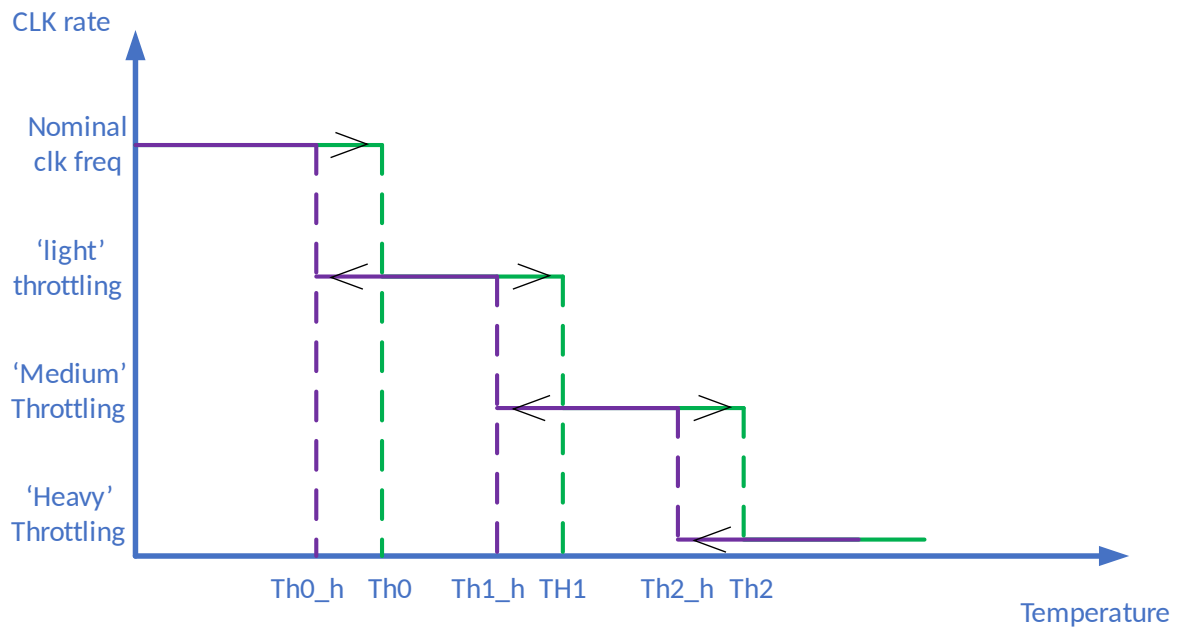


Figure 18. A qualitative frequency/temperature graph

- `temperature_orange_hysteresis_threshold` - sets the orange hysteresis threshold of the temperature monitoring component. Tjunction has to decrease below this threshold (while being in the Orange Zone) in order for the device to return back to the Green Zone. All values are given in degree Celsius. Adjusting this parameter is not recommended.
- `temperature_throttling_enable` - enables the temperature throttling option of the temperature monitoring component. Note that temperature throttling is not available on the mPCIe module.

Warning: Temperature and overcurrent throttling should remain enabled, disabling the features should occur only in special cases.

9.2.1. Example Configuration

The configuration uses the JSON format. For example:

```
{
  "system": {
    "name": "Hailo-8 Test",
    "max_neural_network_core_clock_rate": "100MHZ",
    "overcurrent_parameters_source": "USER_CONFIG_VALUES",
    "overcurrent_monitoring_red_threshold": 1100,
    "overcurrent_conversion_time_microseconds": 140
  }
}
```

This configuration example reduces the maximum clock rate of the neural network core to 100 MHz in order to consume less power. This example also changes the parameters of the mPCIe and M.2 modules over current protection.

For additional information regarding reading or editing the user config please refer to the [Firmware configuration tool doc](#).

9.3. Power Modes

Hailo-8 supports two power modes (via `hailo_power_mode_t`):

- Performance power mode (default)
- Ultra-performance power mode

The difference between these two modes is the PCIe data-transfer size. In performance power mode - each PCIe data transfer is larger, allowing the PCIe data lanes to remain quiet for a longer duration and as a result switch to deeper PCIe power states in case the PCIe ASPM (Active-State Power Management) mode is enabled (leads to lower power consumption). This is the default working mode. In contrast to that, in ultra-performance power mode, each PCIe data transfer is smaller, and therefore might not be long enough to allow switching to a lower power state.

Note that in some cases, working in the ultra-performance power mode might lead to increased performance (at the cost of power) when compared to the default performance power mode. This might be the result of other system flows, such as the CPU entering a C-state low power mode due to the transfer size changes. To maximize performance it is possible to enable ultra-performance power mode.

10. Yocto

10.1. The Meta-Hailo Layers

This section will guide through the integration of Hailo's Yocto layers into your own Yocto environment.

The layers are stored in [Meta-Hailo GitHub](#), with a branch for each supported yocto release:

- Dunfell 3.1 (kernel 5.4.85)
- Kirkstone 4.0 (kernel 5.15)
- Mickledore 4.2 (kernel 6.1)

The instructions were written after being tested on the [DART-MX8M](#) embedded platform.

There are 3 exported layers:

10.1.1. HailoRT

- `meta-hailo-libhailort` - contains HailoRT usermode library, binaries, python, etc.
- `meta-hailo-accelerator` - contains HailoRT PCIe driver, and Hailo firmware.
- `meta-hailo-vpu` - contains HailoRT NNC driver, and Hailo-15M firmware.

10.1.2. TAPPAS

- `meta-hailo-tappas` - contains *TAPPAS* recipes including *libgsthailotools* and *tappas-apps*. More details about these recipes, how to setup and integrate them, can be found on the *TAPPAS* documentation.

10.2. Recipes in Meta-Hailo-Libhailort

10.2.1. Libhailort

Hailo's API for running inference on the Hailo chip. The recipe compiles libhailort shared-object into the target device's root file system (`/usr/bin`)

10.2.2. Hailortcli

Hailortcli is a command line utility wrapper for libhailort operations, including inference fw controls, measurements and more.

10.2.3. Pyhailort

Hailo's python API. The recipe compiles pyhailort shared object, unpacks the python directory, and uses `setup-tools` to install into `python/site-packages` on the target device's root file system.

The recipe depends on all the python recipes under `meta-hailo/recipes-python/`.

Note: pyhailort is not supported on Hardknott and later versions.

Python dependencies:

```
python3-argcomplete, python3-cppheaderparser, python3-netifaces, python3-tqdm,
python3-aspy.yaml,
python3-distlib, python3-pyzmq, python3-cfgv, python3-future,
python3-zipp.python3-contextlib2, python3-identify, python3-textutils, python3-zmq
```

10.2.4. Libgsthailo

Hailo's GStreamer plugin for running inference on the Hailo chip. Depends on `libhailort` and GStreamer. The recipe compiles and copies the `libgsthailo.so` file to `/usr/lib/gstreamer-1.0` on the target device's root file system, enabling it to be loaded by GStreamer as a plugin.

10.3. Recipes in Meta-Hailo-Accelerator

10.3.1. Hailo-Firmware

Hailo-8 firmware (`hailo8_fw.bin`). The recipe copies the file to the `/lib/firmware/hailo` directory on the target device's root file system.

10.3.2. Hailo Pcie Driver

Recipe name: `hailo-pci`

Compiles Hailo-8's PCIe driver and installs it. The source files can be found on [GitHub](#).

10.4. Recipes in Meta-Hailo-Vpu

10.4.1. Hailo15-Nnc-Fw

Hailo-15 NNC (neural network core) firmware (`hailo15_nnc_fw.bin`). The recipe copies the file to the `/lib/firmware/hailo` directory on the target device's root file system.

10.4.2. Hailo-Integrated-Nnc

Compiles Hailo-15's NNC (neural network core) driver and installs it. The source files can be found at [GitHub](#).

10.5. Integrating with an Existing Yocto Environment

1. Meta-Hailo sources can be cloned from GitHub using:

```
git clone https://github.com/hailo-ai/meta-hailo.git
```

Note: It is recommended to clone meta-hailo into the sources directory.

2. After cloning meta_hailo, checkout a specific branch, for example (for Dunfell)


```
cd meta-hailo
git checkout dunfell
```

3. The Yocto directory of all supported Yocto releases includes the meta-hailo layers. Open the directory of your required Yocto release and copy the meta-hailo layer directory to your sources directory (same directory as poky, meta-openembedded etc.). Then add it to your `conf/bblayers.conf` like so:

```
BBLAYERS += " ${BSPDIR}/sources/meta-hailo/meta-hailo-accelerator \
${BSPDIR}/sources/meta-hailo/meta-hailo-libhailort"
```

4. Add the recipes to your image in `conf/local.conf`:

```
IMAGE_INSTALL_append = "libhailort hailortcli pyhailort libgsthailo hailo-
→pci hailo-firmware"
```

An example of the expected directory structure:

```
/local
  yocto-dunfell/
    build_xwayland/
      conf/
        local.conf
        bblayers.conf
      cache/
      tmp/
      workspace/
    setup-environment
    README
    sources/
      poky/
      meta-hailo/
        meta-hailo-libhailort/
        meta-hailo-accelerator/
      meta-openembedded/
```

10.6. Validating the Integration's Success

Make sure that the following conditions have been met on the target device:

Recipe	Details
libhailort	Libhailort exists at: <code>/usr/lib/libhailort.so</code>
hailortcli	<code>hailortcli</code> command works from the global environment. After connecting the hailo8 chip – <code>scan</code> and <code>run</code> commands should communicate with the board.
pyhailort	Python3 includes the <code>hailo_platform</code> module and all dependent modules. <code>hailo</code> command works from the global environment. After connecting the hailo8 chip – <code>fw-control identify</code> recognizes it and prints information.
libgsthailo	Running <code>gst-inspect-1.0 grep hailo</code> returns hailo elements: <code>hailo: hailonet: hailonet element</code> <code>hailodevicestats: hailodevicestats element</code>
hailo-firmware	Hailo's firmware exists at: <code>/lib/firmware/hailo/hailo_fw.bin</code>
hailo-pci	Running <code>modinfo hailo-pci</code> should return a successful result and info about the driver.

10.7. Offline Builds

Recipes in Yocto may be built offline, if the source code was previously collected on a machine that was connected to a network. The sources collected for the desired recipes will be found at `$DL_DIR` and they are suitable for mirroring (see `DL_DIR` and [source mirrors](#) for more information).

It is assumed that a Yocto environment exists on a machine with network access, which will be used to collect sources for the desired recipes. These sources will be copied to an offline machine with a Yocto environment, which will be used to build the aforementioned recipes. See [Usage Example](#) for detailed instructions.

10.7.1. Prepare HailoRT External Dependencies

The `prepare_hailort_external_dependencies` task will collect the recipe's sources and external dependencies, packaging them in a `.tar` file in `$DL_DIR`. The following recipes implement this task:

- `libhailort`
- `libgsthailo`
- `hailortcli`
- `pyhailort-shared`

10.7.2. Environment Variables

Two environment variables control the offline build flow of HailoRT recipes:

- `HAILORT_OFFLINE_BUILD_ENABLE` - Set to "1" to run the offline build flow, both on the machine with network access (that is used to collect sources) and the offline machine (that is used for building).

Note: If this variable is set to "1", the `$DL_DIR` isn't suitable for sharing between parallel builds of HailoRT recipes.

- `HAILORT_OFFLINE_BUILD_USE_EXISTING_TAR` - Set to "1" on the offline machine. The recipe will search for the `.tar` file previously created by `prepare_hailort_external_dependencies`.

These variables are set in `conf/local.conf`.

10.7.3. Usage Example

The steps outlined in [Integrating with an Existing Yocto Environment](#) are to be run prior to this example. It is assumed that we are operating with the [directory structure](#) described above.

- On a machine with network connection:

1. Add the following lines to `conf/local.conf`:

- `HAILORT_OFFLINE_BUILD_ENABLE="1"` - Required for collecting and packing sources and external dependencies for HailoRT recipes.
- `BB_GENERATE_MIRROR_TARBALLS = "1"` - This is required to make the `$DL_DIR` safe for mirroring or copying (see `BB_GENERATE_MIRROR_TARBALLS` for more information).

2. From the `sources` directory run:

```
source poky/oe-init-build-env
```

3. Collect sources for the the desired hailort recipes. In this example, sources for the `libhailort` and `hailortcli` recipes are collected.

1. Collect sources for the desired hailort recipes using `--runall=fetch`:

```
bitbake libhailort --runall=fetch
bitbake hailortcli --runall=fetch
```

2. Run the `prepare_hailort_external_dependencies` task on the desired hailort recipes:

```
bitbake -c prepare_hailort_external_dependencies libhailort hailortcli
```

3. Collect any other sources needed for the image. Sources for `core-image-minimal` are collected in this example:

```
bitbake core-image-minimal --runall=fetch
```

- The contents of `$DL_DIR` can now be copied to a machine without network access, where they can be built. For example, building the `libhailort` and `hailortcli` recipes is done as follows on a machine without network access:

1. From the `sources` directory run:

```
source poky/oe-init-build-env
```

2. Clean artifacts from previous runs:

```
bitbake libhailort --runall=clean
bitbake hailortcli --runall=clean
```

3. Copy the `$DL_DIR` created on the machine with network connection to the `$DL_DIR` used on the offline machine.

4. Add the following lines to `conf/local.conf`:

- `HAILORT_OFFLINE_BUILD_ENABLE = "1"` - Required for unpacking the HailoRT recipe's sources and external dependencies.

- `HAILORT_OFFLINE_BUILD_USE_EXISTING_TAR = "1"` - The recipe will search for the `.tar` file previously created by `prepare_hailort_external_dependencies`, that was copied to the offline machine's `$DL_DIR`.

Note: The following may also be added to `conf/local.conf`:

- `BB_NO_NETWORK = "1"` - In order to validate that no network access is made by bitbake (see [BB_NO_NETWORK](#)).
 - `BB_SRCREV_POLICY = "cache"` - Might be required in order to stop `git update` from being called during some tasks (see [BB_SRCREV_POLICY](#)).
-

5. Build the desired hailort recipes:

```
bitbake -c build libhailort hailortcli
```

11. Integration With Frameworks

11.1. GStreamer

[GStreamer multimedia framework](#) is a framework for creating streaming media applications. GStreamer's development framework makes it possible to write any type of streaming multimedia application. The GStreamer framework is designed to make it easy to write applications that handle audio or video or both. It isn't restricted to audio and video and can process any kind of data flow. The framework is based on plugins that will provide various codecs and other functionality. The plugins can be linked and arranged in a pipeline. This pipeline defines the flow of the data. The GStreamer core function is to provide a framework for plugins, data flow, and media type handling/negotiation. It also provides an API to write applications using the various plugins.

Hailo's application framework for optimized execution of video-processing pipelines ([TAPPAS](#)) is GStreamer based.

11.1.1. HailoNet

HailoNet is a GStreamer element which enables inference over a Hailo device.

The HailoNet element will read the output buffers from the device and attach them as metadata - to the source frame that inferred them. Therefore, HailoNet **has only one source**, even in cases where the HEF has more than one output layer. For the full element documentation, run `gst-inspect-1.0 hailonet`.

Important Parameters

- The data is inferred according to the selected HEF (`hef-path`).
- Selecting a specific device can be done with the `device-id` property.
- In order to share resources between multiple HailoNet elements, use the same `vdevice-group-id` on each HailoNet element.

Note: In order to share resources between different processes, `multi-process-service` needs to be enabled.

- If the pipeline contains a single HailoNet element, then that single HailoNet will be activated by default. Otherwise, each HailoNet element must explicitly specify if it is active or not by setting the `is_active` property. This property can also be used for switching the activated networks on a specific device during runtime.

Note: When [Model Scheduler](#) is enabled, the `is_active` property should not be passed.

- For multi-context networks - the `batch-size` property can be used to specify the batch size.

11.2. ONNX Runtime (Preview)

[ONNX Runtime](#) is a cross-platform inference and training machine-learning accelerator, which allows to inference ONNX models on various supported platforms.

[Hailo ONNX Runtime](#) is a fork of ONNX Runtime modified to work on Hailo devices.

12. Development Guidelines

This section contains information which will help with setting up, working and debugging with HailoRT.

12.1. Common Errors

When encountering an error, it can be initially challenging to understand the issue by relying only on the hailort log. The section below will provide detailed explanations on some common errors, their possible root cause, and recommended debug directions. For a full list of all possible HailoRT errors see [hailo_status](#).

HAILO_RPC_FAILED

- This error indicates a communication issue between the client and the server. Possible root cause - version mismatches between libhailort and hailort_service, the hailo_service process not being active or incorrectly initialized, or a previous system error that caused hailort_service to terminate unexpectedly.
- Start by verifying that the hailort_service process is running. Refer to [Multi-Process service](#) for instructions on starting or restarting the service. Additionally, review the hailort logs (both client and server logs) to identify the underlying cause of the communication failure.

HAILO_TIMEOUT

- This error occurs when a function exceeds its specified timeout duration. The hailort log provides details about the specific timeout that was triggered and its duration.
- Send/Write operation timeout:
 - If the system isn't receiving or reading data from the device quickly enough, back-pressure in the pipeline can cause the send operation to block and eventually timeout.
 - Consider extending the input's timeout duration or ensuring that the application processes the outputs faster.
- Receive/Read operation timeout:
 - A timeout can occur if the read and write operations are out of sync (e.g., writing 3 frames but attempting to read 4).
 - Implement a synchronization mechanism between read and write operations to prevent this issue.
- `wait_for_async_ready()` (C++, Python) timeout:
 - This timeout suggests that the pipeline wasn't ready to handle new transfer requests.
 - This can happen if the timeout duration is too short relative to the pipeline's latency or if the frames_count passed to the function exceeds the `get_async_queue_size()` (C++, Python).

HAILO_UNSUPPORTED_OPCODE

- This error indicates the device received a non-recognized opcode. Possible root cause - version mismatches between libhailort and the firmware. happen because of an unsuccessful update, try to re-install.

HAILO_DRIVER_OPERATION_FAILED

- This error indicates a failure running some driver operation (i.e IOCTL). For more info, read the driver log (On linux, check the dmesg log)

HAILO_INTERNAL_FAILURE

- This error indicates an unexpected internal failure. Please contact Hailo for further assistance.

12.2. Tips and Best Practices

The section below contains tips and best-practices when developing an application which utilizes HailoRT.

Reading hailort log

- The hailort log directory is determined by the environment variable `HAILORT_LOGGER_PATH` - see [Environment Variables](#).
- The hailort log provides valuable insights into the internal workings of the libhailort. By adjusting the trace levels (refer to [Environment Variables](#)), users can obtain more detailed logs, enabling easier troubleshooting and debugging.
- Errors in libhailort are typically interdependent, meaning that a single underlying issue can lead to multiple error messages in the log. When diagnosing a problem, it's crucial to identify the first error message in the sequence, as it usually points to the root cause of the issue.

Debugging Performance

- Debugging performance can be complex. In this section, we will provide initial guidance on how to better understand and address performance issues.
- Single Model Performance:
 - Identifying performance bottlenecks is crucial. These bottlenecks can originate either from the host CPU or from the Hailo device's NN-core.
 - Review the model pipeline description in the HailoRT log to ensure it aligns with your expectations. Misconfiguration may introduce unnecessary elements, leading to degraded performance and increased CPU utilization.
 - Use `hailortcli` to evaluate the maximum performance of your model on the system, testing both full and raw modes:
 - * `full_async` mode runs the entire inference pipeline, including pre-inference and post-inference steps (e.g., data preparation like quantization or frame re-ordering). These stages typically execute on the host CPU.

```
hailortcli run2 --mode full_async set-net your_model.hef
```

- * `raw_async` mode only runs the core inference on the Hailo device, bypassing the pre-inference and post-inference stages.

```
hailortcli run2 --mode raw_async set-net your_model.hef
```

- Multiple Models Pipeline:
 - When debugging performance of a multiple-models pipeline with [Model Scheduler](#), it is possible to follow the scheduler's decision-making using the [HailoRT profiler](#).

Creation and Destruction Order

- Whenever creating HailoRT instances in your app (e.g. `VDevice`, `InferModel`, `ConfiguredInferModel`), it is important to release them in the reverse order of creation (release `VDevice` last) - those instances have an internal connection between them, and releasing them in any other order may lead to undefined behavior

Note: When working with PyHailoRT, it is recommended to use `context manager` when possible to ensure the order of destruction.

Compiling from sources

- The CMake-based build system will try to use cached values from previous runs. When changing build configurations, such as target architecture, or build type, delete `CMakeCache.txt`

PyHailoRT and multi-process best practices

- The *Multi-Process Service* enables resource-sharing, such as the `VDevice` and *Model Scheduler*, across multiple processes. Note that a `VDevice` is only accessible within the process in which it was created. To share the `VDevice` between processes, assign the same `VDeviceParams.group_id` across all relevant processes and set the following environment variables before forking: `GRPC_ENABLE_FORK_SUPPORT=1` and `GRPC_POLL_STRATEGY=poll`. However, this approach is not recommended. Instead, we recommend creating a separate instance of `VDevice` in each process.
 - *InferModel API*: See the *Python Async Inference Tutorial for Multiple Models*.
 - *VStreams API*: See the *Python Sync Inference Tutorial for Multiple Models*.

Note: When using the *Multi-Process Service*, each model must be managed within a single process. The recommended practice is to use the asynchronous approach with the *InferModel API*. Using multiple processes to handle the same model (e.g., by utilizing `InputVStream` and `OutputVStream`) can lead to undefined behavior.

Part II

API Reference

13. HailoRT C API Reference

HailoRT is Hailo's runtime library. The C API is used for running inference over compiled models (HEFs) in a C/C++ program.

13.1. Device and control API functions

hailo_status hailo_scan_devices(*hailo_scan_devices_params_t* *params, *hailo_device_id_t* *device_ids, ...)
Returns information on all available devices in the system.

Note: ethernet devices are not considered "devices in the system", so they are not scanned in this function. use :hailo_scan_ethernet_devices for ethernet devices.

Parameters

- **params** - **[in]** Scan params, used for future compatibility, only NULL is allowed.
- **device_ids** - **[out]** Array of *hailo_device_id_t* to be fetched from vdevice.
- **device_ids_length** - **[inout]** As input - the size of *device_ids* array. As output - the number of device scanned.

Returns Upon success, returns *HAILO_SUCCESS*. Otherwise, returns a *hailo_status* error.

hailo_status hailo_create_device_by_id(const *hailo_device_id_t* *device_id, *hailo_device* *device)
Creates a device by the given device id.

Note: To release a device, call the *hailo_release_device* function with the returned *hailo_device*.

Parameters

- **device_id** - **[in]** Device id, can represent several device types: [-] for pcie devices - pcie bdf (XXX:XX:XX.X) [-] for ethernet devices - ip address (xxx.xxx.xxx.xxx) If NULL is given, uses an arbitrary device found on the system.
- **device** - **[out]** A pointer to a *hailo_device* that receives the allocated PCIe device.

Returns Upon success, returns Expected of a unique_ptr to Device object. Otherwise, returns Unexpected of *hailo_status* error.

hailo_status hailo_scan_pcie_devices(*hailo_pcie_device_info_t* *pcie_device_infos, size_t ...)
Returns information on all available pcie devices in the system.

Parameters

- **pcie_device_infos** - **[out]** A pointer to a buffer of *hailo_pcie_device_info_t* that receives the information.
- **pcie_device_infos_length** - **[in]** The number of *hailo_pcie_device_info_t* elements in the buffer pointed to by *pcie_device_infos*.
- **number_of_devices** - **[out]** This variable will be filled with the number of devices. If the buffer is insufficient to hold the information a *HAILO_INSUFFICIENT_BUFFER* error is returned.

Returns Upon success, returns *HAILO_SUCCESS*. Otherwise, returns a *hailo_status* error.

hailo_status hailo_parse_pcie_device_info(const char *device_info_str, *hailo_pcie_device_info_t* ...)
Parse PCIe device BDF string into hailo device info structure.

Note: Call *hailo_scan_pcie_devices* to get all available hailo pcie devices.

Parameters

- *device_info_str* - **[in]** BDF device info, format <domain>.<bus>.<device>.<func>.
- *device_info* - **[out]** A pointer to a *hailo_pcie_device_info_t* that receives the parsed device info.

Returns Upon success, returns *HAILO_SUCCESS*. Otherwise, returns an *hailo_status* error.

hailo_status hailo_create_pcie_device(*hailo_pcie_device_info_t* *device_info, *hailo_device* *device)
Creates a PCIe device.

Note: To release a device, call the *hailo_release_device* function with the returned *hailo_device*.

Parameters

- *device_info* - **[in]** Information about the device to open. If NULL is given, uses an arbitrary device found on the system.
- *device* - **[out]** A pointer to a *hailo_device* that receives the allocated PCIe device.

Returns Upon success, returns *HAILO_SUCCESS*. Otherwise, returns an *hailo_status* error.

hailo_status hailo_scan_ethernet_devices(const char *interface_name, *hailo_eth_device_info_t* ...)
Returns information on all available ethernet devices in the system.

Parameters

- *interface_name* - **[in]** The name of the network interface to scan.
- *eth_device_infos* - **[out]** A pointer to a buffer of *hailo_eth_device_info_t* that receives the information.
- *eth_device_infos_length* - **[in]** The number of *hailo_eth_device_info_t* elements in the buffer pointed to by *eth_device_infos*.
- *number_of_devices* - **[out]** This variable will be filled with the number of devices. If the buffer is insufficient to hold the information a *HAILO_INSUFFICIENT_BUFFER* error is returned.
- *timeout_ms* - **[in]** The time in milliseconds to scan devices.

Returns Upon success, returns *HAILO_SUCCESS*. Otherwise, returns a *hailo_status* error.

hailo_status hailo_create_ethernet_device(*hailo_eth_device_info_t* *device_info, *hailo_device* *device)
Creates an ethernet device.

Note: To release a device, call the *hailo_release_device* function with the returned *hailo_device*.

Parameters

- *device_info* - **[in]** Information about the device to open.
- *device* - **[out]** A pointer to a *hailo_device* that receives the allocated ethernet device corresponding to the given information.

Returns Upon success, returns *HAILO_SUCCESS*. Otherwise, returns a *hailo_status* error.

hailo_status hailo_release_device(*hailo_device* device)
Release an open device.

Parameters device - **[in]** A *hailo_device* object to be released.

Returns Upon success, returns *HAILO_SUCCESS*. Otherwise, returns a *hailo_status* error.

hailo_status hailo_device_get_type_by_device_id(const *hailo_device_id_t* *device_id, ...)
Returns the device type of the given device id string.

Parameters

- device_id - **[in]** A *hailo_device_id_t* device id to check.
- device_type - **[out]** A *hailo_device_type_t* returned device type.

Returns Upon success, returns *HAILO_SUCCESS*. Otherwise, returns a *hailo_status* error.

hailo_status hailo_identify(*hailo_device* device, *hailo_device_identity_t* *device_identity)
Sends identify control to a Hailo device.

Parameters

- device - **[in]** A *hailo_device* to be identified.
- device_identity - **[out]** Information about the device.

Returns Upon success, returns *HAILO_SUCCESS*. Otherwise, returns an *hailo_status* error.

hailo_status hailo_core_identify(*hailo_device* device, *hailo_core_information_t* *core_information)
Receive information about the core cpu.

Parameters

- device - **[in]** A *hailo_device* object.
- core_information - **[out]** Information about the device.

Returns Upon success, returns *HAILO_SUCCESS*. Otherwise, returns an *hailo_status* error.

hailo_status hailo_get_extended_device_information(*hailo_device* device, ...)
Get extended device information from a Hailo device.

Parameters

- device - **[in]** A *hailo_device* to get extended device info from.
- extended_device_information - **[out]** Extended information about the device.

Returns Upon success, returns *HAILO_SUCCESS*. Otherwise, returns an *hailo_status* error.

hailo_status hailo_set_fw_logger(*hailo_device* device, *hailo_fw_logger_level_t* level, uint32_t interface_mask)
Configure fw logger level and interface of sending.

Parameters

- device - **[in]** A *hailo_device* object.
- level - **[in]** The minimum logger level.
- interface_mask - **[in]** Output interfaces (mix of *hailo_fw_logger_interface_t*).

Returns Upon success, returns *HAILO_SUCCESS*. Otherwise, returns an *hailo_status* error.

hailo_status hailo_set_throttling_state(*hailo_device* device, bool should_activate)
Change throttling state of temperature protection and overcurrent protection components. In case that change throttling state of temperature protection didn't succeed, the change throttling state of overcurrent protection is executed.

Parameters

- device - **[in]** A *hailo_device* object.
- should_activate - **[in]** Should be true to enable or false to disable.

Returns Upon success, returns *HAILO_SUCCESS*. Otherwise, returns an *hailo_status* error.

hailo_status hailo_get_throttling_state(*hailo_device* device, bool *is_active)

Get current throttling state of temperature protection and overcurrent protection components. If any throttling is enabled, the function return true.

Parameters

- device - **[in]** A *hailo_device* object.
- is_active - **[out]** A pointer to the temperature protection or overcurrent protection components throttling state: true if active, false otherwise.

Returns Upon success, returns *HAILO_SUCCESS*. Otherwise, returns an *hailo_status* error.

hailo_status hailo_wd_enable(*hailo_device* device, *hailo_cpu_id_t* cpu_id)

Enable firmware watchdog.

Note: Advanced API. Please use with care.

Parameters

- device - **[in]** A *hailo_device* object.
- cpu_id - **[in]** A *hailo_cpu_id_t* indicating which CPU WD to enable.

Returns Upon success, returns *HAILO_SUCCESS*. Otherwise, returns an *hailo_status* error.

hailo_status hailo_wd_disable(*hailo_device* device, *hailo_cpu_id_t* cpu_id)

Disable firmware watchdog.

Note: Advanced API. Please use with care.

Parameters

- device - **[in]** A *hailo_device* object.
- cpu_id - **[in]** A *hailo_cpu_id_t* indicating which CPU WD to disable.

Returns Upon success, returns *HAILO_SUCCESS*. Otherwise, returns an *hailo_status* error.

hailo_status hailo_wd_config(*hailo_device* device, *hailo_cpu_id_t* cpu_id, uint32_t wd_cycles, ...)

Configure firmware watchdog.

Note: Advanced API. Please use with care.

Parameters

- device - **[in]** A *hailo_device* object.
- cpu_id - **[in]** A *hailo_cpu_id_t* indicating which CPU WD to configure.
- wd_cycles - **[in]** Number of cycles until watchdog is triggered.
- wd_mode - **[in]** A *hailo_watchdog_mode_t* indicating which WD mode to configure.

Returns Upon success, returns *HAILO_SUCCESS*. Otherwise, returns an *hailo_status* error.

hailo_status hailo_get_previous_system_state(*hailo_device* device, *hailo_cpu_id_t* cpu_id, uint32_t ...)

Read the FW previous system state.

Note: Advanced API. Please use with care.

Parameters

- `device` - **[in]** A *hailo_device* object.
- `cpu_id` - **[in]** A *hailo_cpu_id_t* indicating which CPU to state to read.
- `previous_system_state` - **[out]** A *uint32_t* to be filled with the previous system state. 0 indicating external reset, 1 indicating WD HW reset, 2 indicating WD SW reset, 3 indicating SW control reset.

Returns Upon success, returns *HAILO_SUCCESS*. Otherwise, returns an *hailo_status* error.

hailo_status `hailo_set_pause_frames(hailo_device device, bool rx_pause_frames_enable)`
Enable/Disable Pause frames.

Parameters

- `device` - **[in]** A *hailo_device* object.
- `rx_pause_frames_enable` - **[in]** Indicating whether to enable or disable pause frames.

Returns Upon success, returns *HAILO_SUCCESS*. Otherwise, returns an *hailo_status* error.

hailo_status `hailo_get_device_id(hailo_device device, hailo_device_id_t *id)`
Get device id which is the identification string of the device. BDF for PCIe devices, IP address for Ethernet devices, "Core" for core devices.

Parameters

- `device` - **[in]** A *hailo_device* object.
- `id` - **[out]** The returned device id.

Returns Upon success, returns *HAILO_SUCCESS*. Otherwise, returns a *hailo_status* error.

hailo_status `hailo_get_chip_temperature(hailo_device device, hailo_chip_temperature_info_t *temp_info)`
Get temperature information on the device

Note: Temperature in Celsius of the 2 internal temperature sensors (TS).

Parameters

- `device` - **[in]** A *hailo_device* object.
- `temp_info` - **[out]** A *hailo_chip_temperature_info_t* to be filled.

Returns Upon success, returns *HAILO_SUCCESS*. Otherwise, returns a *hailo_status* error.

hailo_status `hailo_reset_device(hailo_device device, hailo_reset_device_mode_t mode)`
Reset device

Parameters

- `device` - **[in]** A *hailo_device* object.
- `mode` - **[in]** The mode of the reset.

Returns Upon success, returns *HAILO_SUCCESS*. Otherwise, returns a *hailo_status* error.

hailo_status `hailo_update_firmware(hailo_device device, void *firmware_buffer, uint32_t ...)`
Updates firmware to device flash.

Note: Check `hailo_extended_device_information_t.boot_source` returned from `hailo_get_extended_device_information` to verify if the fw is booted from flash.

Parameters

- `device` - **[in]** A `hailo_device` object.
- `firmware_buffer` - **[in]** A pointer to a buffer that contains the firmware to be updated on the `device`.
- `firmware_buffer_size` - **[in]** The size in bytes of the buffer pointed by `firmware_buffer`.

Returns Upon success, returns `HAILO_SUCCESS`. Otherwise, returns a `hailo_status` error.

`hailo_status` `hailo_update_second_stage`(`hailo_device` device, void *second_stage_buffer, uint32_t ...) Updates second stage to device flash.

Note: Check `hailo_extended_device_information_t.boot_source` returned from `hailo_get_extended_device_information` to verify if the fw is booted from flash.

Parameters

- `device` - **[in]** A `hailo_device` object.
- `second_stage_buffer` - **[in]** A pointer to a buffer that contains the second_stage to be updated on the `device`.
- `second_stage_buffer_size` - **[in]** The size in bytes of the buffer pointed by `second_stage_buffer`.

Returns Upon success, returns `HAILO_SUCCESS`. Otherwise, returns a `hailo_status` error.

`hailo_status` `hailo_set_notification_callback`(`hailo_device` device, `hailo_notification_callback` ...) Sets a callback to be called when a notification with ID `notification_id` will be received

Parameters

- `device` - **[in]** A `hailo_device` to register the callback to.
- `callback` - **[in]** The callback function to be called.
- `notification_id` - **[in]** The ID of the notification.
- `opaque` - **[in]** User specific data.

Returns Upon success, returns `HAILO_SUCCESS`. Otherwise, returns a `hailo_status` error.

`hailo_status` `hailo_remove_notification_callback`(`hailo_device` device, `hailo_notification_id_t` ...) Removes a previously set callback with ID `notification_id`

Parameters

- `device` - **[in]** A `hailo_device` to register the callback to.
- `notification_id` - **[in]** The ID of the notification to remove.

Returns Upon success, returns `HAILO_SUCCESS`. Otherwise, returns a `hailo_status` error.

`hailo_status` `hailo_reset_sensor`(`hailo_device` device, uint8_t section_index) Reset the sensor that is related to the section index config.

Parameters

- `device` - **[in]** A `hailo_device` object.
- `section_index` - **[in]** Flash section index to load config from. [0-6]

Returns Upon success, returns *HAILO_SUCCESS*. Otherwise, returns a *hailo_status* error.

hailo_status hailo_set_sensor_i2c_bus_index(*hailo_device* device, *hailo_sensor_types_t* ...) Set the I2C bus to which the sensor of the specified type is connected.

Parameters

- device - **[in]** A *hailo_device* object.
- sensor_type - **[in]** The sensor type.
- bus_index - **[in]** The I2C bus index of the sensor.

Returns Upon success, returns *HAILO_SUCCESS*. Otherwise, returns a *hailo_status* error.

hailo_status hailo_load_and_start_sensor(*hailo_device* device, uint8_t section_index) Load the configuration with I2C in the section index.

Parameters

- device - **[in]** A *hailo_device* object.
- section_index - **[in]** Flash section index to load config from. [0-6]

Returns Upon success, returns *HAILO_SUCCESS*. Otherwise, returns a *hailo_status* error.

hailo_status hailo_i2c_read(*hailo_device* device, const *hailo_i2c_slave_config_t* *slave_config, uint32_t ...) Read data from an I2C slave over a hailo device.

Parameters

- device - **[in]** A *hailo_device* object.
- slave_config - **[in]** The *hailo_i2c_slave_config_t* configuration of the slave.
- register_address - **[in]** The address of the register from which the data will be read.
- data - **[in]** Pointer to a buffer that would store the read data.
- length - **[in]** The number of bytes to read into the buffer pointed by *data*.

Returns Upon success, returns *HAILO_SUCCESS*. Otherwise, returns an *hailo_status* error.

hailo_status hailo_i2c_write(*hailo_device* device, const *hailo_i2c_slave_config_t* *slave_config, uint32_t ...) Write data to an I2C slave over a hailo device.

Parameters

- device - **[in]** A *hailo_device* object.
- slave_config - **[in]** The *hailo_i2c_slave_config_t* configuration of the slave.
- register_address - **[in]** The address of the register to which the data will be written.
- data - **[in]** A pointer to a buffer that contains the data to be written to the slave.
- length - **[in]** The size of *data* in bytes.

Returns Upon success, returns *HAILO_SUCCESS*. Otherwise, returns an *hailo_status* error.

hailo_status hailo_dump_sensor_config(*hailo_device* device, uint8_t section_index, const char ...) Dump config of given section index into a csv file.

Parameters

- device - **[in]** A *hailo_device* object.
- section_index - **[in]** Flash section index to load config from. [0-7]
- config_file_path - **[in]** File path to dump section configuration into.

Returns Upon success, returns *HAILO_SUCCESS*. Otherwise, returns a *hailo_status* error.

hailo_status hailo_store_sensor_config(*hailo_device* device, uint32_t section_index, ...) Store sensor configuration to Hailo chip flash memory.

Parameters

- device - **[in]** A *hailo_device* object.
- section_index - **[in]** Flash section index to write to. [0-6]
- sensor_type - **[in]** Sensor type.
- reset_config_size - **[in]** Size of reset configuration.
- config_height - **[in]** Configuration resolution height.
- config_width - **[in]** Configuration resolution width.
- config_fps - **[in]** Configuration FPS.
- config_file_path - **[in]** Sensor configuration file path.
- config_name - **[in]** Sensor configuration name.

Returns Upon success, returns *HAILO_SUCCESS*. Otherwise, returns a *hailo_status* error.

hailo_status hailo_store_isp_config(*hailo_device* device, uint32_t reset_config_size, uint16_t ...) Store sensor ISP configuration to Hailo chip flash memory.

Parameters

- device - **[in]** A *hailo_device* object.
- reset_config_size - **[in]** Size of reset configuration.
- config_height - **[in]** Configuration resolution height.
- config_width - **[in]** Configuration resolution width.
- config_fps - **[in]** Configuration FPS.
- isp_static_config_file_path - **[in]** ISP static configuration file path.
- isp_runtime_config_file_path - **[in]** ISP runtime configuration file path.
- config_name - **[in]** Sensor configuration name.

Returns Upon success, returns *HAILO_SUCCESS*. Otherwise, returns a *hailo_status* error.

hailo_status hailo_test_chip_memories(*hailo_device* device) Test chip memories using smart BIST mechanism.

Parameters device - **[in]** - A *hailo_device* object.

Returns Upon success, returns *HAILO_SUCCESS*. Otherwise, returns an *hailo_status* error.

13.2. VDevice API functions

hailo_status hailo_init_vdevice_params(*hailo_vdevice_params_t* *params) Init vdevice params with default values.

Parameters params - **[out]** A *hailo_vdevice_params_t* to be filled.

Returns Upon success, returns *HAILO_SUCCESS*. Otherwise, returns a *hailo_status* error.

hailo_status hailo_create_vdevice(*hailo_vdevice_params_t* *params, *hailo_vdevice* *vdevice) Creates a vdevice.

Note: To release a vdevice, call the *hailo_release_vdevice* function with the returned *hailo_vdevice*.

Parameters

- `params` - **[in]** A `hailo_vdevice_params_t` (may be NULL). Can be initialized to default values using `hailo_init_vdevice_params`.
- `vdevice` - **[out]** A pointer to a `hailo_vdevice` that receives the allocated vdevice.

Returns Upon success, returns `HAILO_SUCCESS`. Otherwise, returns an `hailo_status` error.

`hailo_status` `hailo_configure_vdevice` (`hailo_vdevice` vdevice, `hailo_hef` hef, `hailo_configure_params_t` ...)
Configure the vdevice from an hef.

Parameters

- `vdevice` - **[in]** A `hailo_vdevice` object to be configured.
- `hef` - **[in]** A `hailo_hef` object to configure the vdevice by.
- `params` - **[in]** A `hailo_configure_params_t` (may be NULL). Can be initialized to default values using `hailo_init_configure_params_by_vdevice`.
- `network_groups` - **[out]** Array of network_groups that were loaded from the HEF file.
- `number_of_network_groups` - **[inout]** As input - the size of network_groups array. As output - the number of network_groups loaded.

Returns Upon success, returns `HAILO_SUCCESS`. Otherwise, returns a `hailo_status` error.

`hailo_status` `hailo_get_physical_devices` (`hailo_vdevice` vdevice, `hailo_device` *devices, size_t ...)
Gets the underlying physical devices from a vdevice.

Note: The returned physical devices are held in the scope of `vdevice`.

Parameters

- `vdevice` - **[in]** A `hailo_vdevice` object to fetch physical devices from.
- `devices` - **[out]** Array of `hailo_device` to be fetched from vdevice.
- `number_of_devices` - **[inout]** As input - the size of `devices` array. As output - the number of physical devices under vdevice.

Returns Upon success, returns `HAILO_SUCCESS`. Otherwise, returns a `hailo_status` error.

`hailo_status` `hailo_vdevice_get_physical_devices_ids` (`hailo_vdevice` vdevice, `hailo_device_id_t` ...)
Gets the physical devices' ids from a vdevice.

Note: The returned physical devices are held in the scope of `vdevice`.

Parameters

- `vdevice` - **[in]** A `hailo_vdevice` object to fetch physical devices from.
- `devices_ids` - **[out]** Array of `hailo_device_id_t` to be fetched from vdevice.
- `number_of_devices` - **[inout]** As input - the size of `devices_ids` array. As output - the number of physical devices under vdevice.

Returns Upon success, returns `HAILO_SUCCESS`. Otherwise, returns a `hailo_status` error.

`hailo_status` `hailo_release_vdevice` (`hailo_vdevice` vdevice)
Release an open vdevice.

Parameters `vdevice` - **[in]** A `hailo_vdevice` object to be released.

Returns Upon success, returns `HAILO_SUCCESS`. Otherwise, returns a `hailo_status` error.

13.3. HEF API functions

hailo_status hailo_create_hef_file(*hailo_hef* *hef, const char *file_name)
Creates an HEF from file.

Note: To release an HEF, call the *hailo_release_hef* function with the returned *hef*.

Parameters

- *hef* - **[out]** A pointer to a *hailo_hef* that receives the allocated HEF.
- *file_name* - **[in]** The name of the hef file.

Returns Upon success, returns *HAILO_SUCCESS*. Otherwise, returns a *hailo_status* error.

hailo_status hailo_create_hef_buffer(*hailo_hef* *hef, const void *buffer, size_t size)
Creates an HEF from buffer.

Note: To release an HEF, call the *hailo_release_hef* function with the returned *hef*.

Parameters

- *hef* - **[out]** A pointer to a *hailo_hef* that receives the allocated HEF.
- *buffer* - **[in]** A pointer to a buffer that contains the HEF content.
- *size* - **[in]** The size in bytes of the HEF content pointed by *buffer*.

Returns Upon success, returns *HAILO_SUCCESS*. Otherwise, returns a *hailo_status* error.

hailo_status hailo_release_hef(*hailo_hef* hef)
Release an open HEF.

Parameters *hef* - **[in]** A *hailo_hef* object to be released.

Returns Upon success, returns *HAILO_SUCCESS*. Otherwise, returns a *hailo_status* error.

hailo_status hailo_hef_get_all_stream_infos(*hailo_hef* hef, const char *name, *hailo_stream_info_t* ...)
Gets all stream infos.

Parameters

- *hef* - **[in]** A *hailo_hef* object that contains the information.
- *name* - **[in]** The name of the network or network_group which contains the stream_infos. In case network_group name is given, the function returns all stream infos of all the networks of the given network_group. In case network name is given (provided by *hailo_hef_get_network_infos*), the function returns all stream infos of the given network. If NULL is passed, the function returns all the stream infos of all the networks of the first network_group.
- *stream_infos* - **[out]** A pointer to a buffer of *hailo_stream_info_t* that receives the informations.
- *stream_infos_length* - **[in]** The number of *hailo_stream_info_t* elements in the buffer pointed by *stream_infos*
- *number_of_streams* - **[out]** This variable will be filled with the number of stream_infos if the function returns with *HAILO_SUCCESS* or *HAILO_INSUFFICIENT_BUFFER*.

Returns Upon success, returns *HAILO_SUCCESS*. Otherwise, if the buffer is insufficient to hold the information a *HAILO_INSUFFICIENT_BUFFER* would be returned. In any other case, returns a *hailo_status* error.

hailo_status hailo_hef_get_stream_info_by_name(*hailo_hef* hef, const char ...)
Gets stream info by name.

Parameters

- hef - **[in]** A *hailo_hef* object that contains the information.
- network_group_name - **[in]** The name of the network_group which contains the stream_infos. If NULL is passed, the first network_group in the HEF will be addressed.
- stream_name - **[in]** The name of the stream as presented in the hef.
- stream_direction - **[in]** Indicates the stream direction.
- stream_info - **[out]** A pointer to a *hailo_stream_info_t* that receives the stream information.

Returns Upon success, returns *HAILO_SUCCESS*. Otherwise, returns a *hailo_status* error.

hailo_status hailo_hef_get_all_vstream_infos(*hailo_hef* hef, const char *name, ...)
Gets all virtual stream infos.

Parameters

- hef - **[in]** A *hailo_hef* object that contains the information.
- name - **[in]** The name of the network or network_group which contains the virtual stream infos. In case network group name is given, the function returns all virtual stream infos of all the networks of the given network group. In case network name is given (provided by *hailo_hef_get_network_infos*), the function returns all stream infos of the given network. If NULL is passed, the function returns all the stream infos of all the networks of the first network group.
- vstream_infos - **[out]** A pointer to a buffer of *hailo_stream_info_t* that receives the informations.
- vstream_infos_count - **[inout]** As input - the maximum amount of entries in *vstream_infos* array. As output - the actual amount of entries written if the function returns with *HAILO_SUCCESS* or the amount of entries needed if the function returns *HAILO_INSUFFICIENT_BUFFER*.

Returns Upon success, returns *HAILO_SUCCESS*. Otherwise, returns a *hailo_status* error.

hailo_status hailo_hef_get_vstream_name_from_original_name(*hailo_hef* hef, const char ...)
Gets vstream name from original layer name.

Parameters

- hef - **[in]** A *hailo_hef* object that contains the information.
- network_group_name - **[in]** The name of the network_group which contains the stream_infos. If NULL is passed, the first network_group in the HEF will be addressed.
- original_name - **[in]** The original layer name as presented in the hef.
- vstream_name - **[out]** The name of the vstream for the provided original name, ends with NULL terminator.

Returns Upon success, returns *HAILO_SUCCESS*. Otherwise, returns a *hailo_status* error.

hailo_status hailo_hef_get_original_names_from_vstream_name(*hailo_hef* hef, const char ...)
Gets all original layer names from vstream name.

Parameters

- hef - **[in]** A *hailo_hef* object that contains the information.

- `network_group_name` - **[in]** The name of the `network_group` which contains the `stream_infos`. If NULL is passed, the first `network_group` in the HEF will be addressed.
- `vstream_name` - **[in]** The name of the stream as presented in the hef.
- `original_names` - **[out]** Array of `hailo_layer_name_t`, all original names linked to the provided stream (each name ends with NULL terminator).
- `original_names_length` - **[inout]** As input - the size of `original_names` array. As output - the number of original layers names.

Returns Upon success, returns `HAILO_SUCCESS`. Otherwise, returns a `hailo_status` error.

`hailo_status` `hailo_hef_get_vstream_names_from_stream_name(hailo_hef hef, const char ...)`
Gets all vstream names from stream name.

Parameters

- `hef` - **[in]** A `hailo_hef` object that contains the information.
- `network_group_name` - **[in]** The name of the `network_group` which contains the `stream_infos`. If NULL is passed, the first `network_group` in the HEF will be addressed.
- `stream_name` - **[in]** The name of the stream as presented in the hef.
- `vstream_names` - **[out]** Array of `hailo_layer_name_t`, all vstream names linked to the provided stream (each name ends with NULL terminator).
- `vstream_names_length` - **[inout]** As input - the size of `vstream_names` array. As output - the number of vstream names.

Returns Upon success, returns `HAILO_SUCCESS`. Otherwise, returns a `hailo_status` error.

`hailo_status` `hailo_hef_get_stream_names_from_vstream_name(hailo_hef hef, const char ...)`
Gets all stream names from vstream name.

Parameters

- `hef` - **[in]** A `hailo_hef` object that contains the information.
- `network_group_name` - **[in]** The name of the `network_group` which contains the `stream_infos`. If NULL is passed, the first `network_group` in the HEF will be addressed.
- `vstream_name` - **[in]** The name of the vstream as presented in the hef.
- `stream_names` - **[out]** Array of `hailo_layer_name_t`, all stream names linked to the provided vstream (each name ends with NULL terminator).
- `stream_names_length` - **[inout]** As input - the size of `stream_names` array. As output - the number of stream names.

Returns Upon success, returns `HAILO_SUCCESS`. Otherwise, returns a `hailo_status` error.

`hailo_status` `hailo_hef_get_sorted_output_names(hailo_hef hef, const char ...)`
Gets sorted output names from network group name.

Parameters

- `hef` - **[in]** A `hailo_hef` object that contains the information.
- `network_group_name` - **[in]** The name of the `network_group`. If NULL is passed, the first `network_group` in the HEF will be addressed.
- `sorted_output_names` - **[out]** List of sorted outputs names.
- `sorted_output_names_count` - **[inout]** As input - the expected size of `sorted_output_names` list. As output - the number of `sorted_output_names`.

Returns Upon success, returns `HAILO_SUCCESS`. Otherwise, returns a `hailo_status` error.

`hailo_status` `hailo_hef_get_bottleneck_fps(hailo_hef hef, const char *network_group_name, ...)`
Gets bottleneck fps from network group name.

Parameters

- `hef` – **[in]** A `hailo_hef` object that contains the information.
- `network_group_name` – **[in]** The name of the `network_group`. If NULL is passed, the first `network_group` in the HEF will be addressed.
- `bottleneck_fps` – **[out]** Bottleneck FPS. Note: This is not relevant in the case of multi context.

Returns Upon success, returns `HAILO_SUCCESS`. Otherwise, returns a `hailo_status` error.

`hailo_status` `hailo_calculate_eth_input_rate_limits(hailo_hef hef, const char ...)`

Calculate the inputs bandwidths supported by the network described by `hef`. Rate limiting of this manner is to be used for ethernet `hailo_input_stream`.

Note: There are two options to limit the rate of an ethernet input stream to the desired bandwidth:

- Set `hailo_eth_input_stream_params_t.rate_limit_bytes_per_sec` inside `hailo_configure_params_t` before passing it to `hailo_configure_device`.
- On Unix platforms:
 - You may use the command line tool `hailortcli udp-rate-limiter` instead of using this API

Note: The resulting rates calculated assures that `HAILO_DEFAULT_MAX_ETHERNET_BANDWIDTH_BYTES_PER_SEC` will not be exceeded. The actual fps must be lower than given, and appropriate log will be printed.

Parameters

- `hef` – **[in]** A `hailo_hef` object that contains the stream's information.
- `network_group_name` – **[in]** The name of the `network_group` which contains the `stream_infos`. If NULL is passed, the first `network_group` in the HEF will be addressed.
- `fps` – **[in]** The desired fps.
- `rates` – **[out]** A pointer to an array of `hailo_rate_limit_t` that receives the rates.
- `rates_length` – **[inout]** As input - the length of `rates` array. As output - the number of H2D streams.

Returns Upon success, returns `HAILO_SUCCESS`. Otherwise, returns a `hailo_status` error.

13.4. Network group API functions

`hailo_status` `hailo_init_configure_params(hailo_hef hef, hailo_stream_interface_t stream_interface, ...)`

Init configure params with default values for a given hef.

Parameters

- `hef` – **[in]** A `hailo_hef` object to configure the `device` by.
- `stream_interface` – **[in]** A `hailo_stream_interface_t` indicating which `hailo_stream_parameters_t` to create.
- `params` – **[out]** A `hailo_configure_params_t` to be filled.

Returns Upon success, returns `HAILO_SUCCESS`. Otherwise, returns a `hailo_status` error.

`hailo_status` `hailo_init_configure_params_by_vdevice(hailo_hef hef, hailo_vdevice vdevice, ...)`

Init configure params with default values for a given hef by virtual device.

Parameters

- **hef** – **[in]** A [hailo_hef](#) object to configure the *device* by.
- **vdevice** – **[in]** A [hailo_vdevice](#) for which we init the params for.
- **params** – **[out]** A [hailo_configure_params_t](#) to be filled.

Returns Upon success, returns [HAILO_SUCCESS](#). Otherwise, returns a [hailo_status](#) error.

[hailo_status](#) [hailo_init_configure_params_by_device](#)([hailo_hef](#) hef, [hailo_device](#) device, ...)
Init configure params with default values for a given hef by device.

Parameters

- **hef** – **[in]** A [hailo_hef](#) object to configure the *device* by.
- **device** – **[in]** A [hailo_device](#) for which we init the params for.
- **params** – **[out]** A [hailo_configure_params_t](#) to be filled.

Returns Upon success, returns [HAILO_SUCCESS](#). Otherwise, returns a [hailo_status](#) error.

[hailo_status](#) [hailo_init_configure_params_mipi_input](#)([hailo_hef](#) hef, [hailo_stream_interface_t](#) ...)
Init configure params with default values for a given hef, where all input_streams_params are init to be MIPI type.

Parameters

- **hef** – **[in]** A [hailo_hef](#) object to configure the *device* by.
- **output_interface** – **[in]** A [hailo_stream_interface_t](#) indicating which [hailo_stream_parameters_t](#) to create for the output streams.
- **mipi_params** – **[in]** A [hailo_mipi_input_stream_params_t](#) object which contains the MIPI params for the input streams.
- **params** – **[out]** A [hailo_configure_params_t](#) to be filled.

Returns Upon success, returns [HAILO_SUCCESS](#). Otherwise, returns a [hailo_status](#) error.

[hailo_status](#) [hailo_init_configure_network_group_params](#)([hailo_hef](#) hef, ...)
Init configure params with default values for a given hef.

Parameters

- **hef** – **[in]** A [hailo_hef](#) object to configure the *device* by.
- **stream_interface** – **[in]** A [hailo_stream_interface_t](#) indicating which [hailo_stream_parameters_t](#) to create.
- **network_group_name** – **[in]** The name of the network_group to make configure params for. If NULL is passed, the first network_group in the HEF will be addressed.
- **params** – **[out]** A [hailo_configure_params_t](#) to be filled.

Returns Upon success, returns [HAILO_SUCCESS](#). Otherwise, returns a [hailo_status](#) error.

[hailo_status](#) [hailo_init_configure_network_group_params_mipi_input](#)([hailo_hef](#) hef, ...)
Init configure params with default values for a given hef, where all input_streams_params are init to be MIPI type.

Parameters

- **hef** – **[in]** A [hailo_hef](#) object to configure the *device* by.
- **output_interface** – **[in]** A [hailo_stream_interface_t](#) indicating which [hailo_stream_parameters_t](#) to create for the output streams.
- **mipi_params** – **[in]** A [hailo_mipi_input_stream_params_t](#) object which contains the MIPI params for the input streams.
- **network_group_name** – **[in]** The name of the network_group to make configure params for. If NULL is passed, the first network_group in the HEF will be addressed.

- `params` - **[out]** A `hailo_configure_params_t` to be filled.

Returns Upon success, returns `HAILO_SUCCESS`. Otherwise, returns a `hailo_status` error.

`hailo_status` `hailo_configure_device`(`hailo_device` device, `hailo_hef` hef, `hailo_configure_params_t` ...) Configure the device from an hef.

Parameters

- `device` - **[in]** A `hailo_device` object to be configured.
- `hef` - **[in]** A `hailo_hef` object to configure the `device` by.
- `params` - **[in]** A `hailo_configure_params_t` (may be NULL). Can be initialized to default values using `hailo_init_configure_params_by_device`.
- `network_groups` - **[out]** Array of `network_groups` that were loaded from the HEF file.
- `number_of_network_groups` - **[inout]** As input - the size of `network_groups` array. As output - the number of `network_groups` loaded.

Returns Upon success, returns `HAILO_SUCCESS`. Otherwise, returns a `hailo_status` error.

`hailo_status` `hailo_wait_for_network_group_activation`(`hailo_configured_network_group` ...) Block until `network_group` is activated, or until `timeout_ms` is passed.

Parameters

- `network_group` - **[in]** A `hailo_configured_network_group` to wait for activation.
- `timeout_ms` - **[in]** The timeout in milliseconds. If `timeout_ms` is zero, the function returns immediately. If `timeout_ms` is `HAILO_INFINITE`, the function returns only when the event is signaled.

Returns Upon success, returns `HAILO_SUCCESS`. Otherwise, returns a `hailo_status` error.

`hailo_status` `hailo_get_network_groups_infos`(`hailo_hef` hef, `hailo_network_group_info_t` *infos, ...) Get network group infos from an hef.

Parameters

- `hef` - **[in]** A `hailo_hef` object.
- `infos` - **[out]** Array of `hailo_network_group_info_t` to be filled.
- `number_of_infos` - **[inout]** As input - the size of `infos` array. As output - the number of `infos` loaded.

Returns Upon success, returns `HAILO_SUCCESS`. Otherwise, returns a `hailo_status` error.

`hailo_status` `hailo_network_group_get_all_stream_infos`(`hailo_configured_network_group` ...) Gets all stream infos from a configured network group

Parameters

- `network_group` - **[in]** A `hailo_configured_network_group` object.
- `stream_infos` - **[out]** A pointer to a buffer of `hailo_stream_info_t` that receives the informations.
- `stream_infos_length` - **[in]** The number of `hailo_stream_info_t` elements in the buffer pointed by `stream_infos`
- `number_of_streams` - **[out]** This variable will be filled with the number of `stream_infos` if the function returns with `HAILO_SUCCESS` or `HAILO_INSUFFICIENT_BUFFER`.

Returns Upon success, returns `HAILO_SUCCESS`. Otherwise, if the buffer is insufficient to hold the information a `HAILO_INSUFFICIENT_BUFFER` would be returned. In any other case, returns a `hailo_status` error.

`hailo_status` `hailo_network_group_get_input_stream_infos`(`hailo_configured_network_group` ...) Gets all input stream infos from a configured network group

Parameters

- `network_group` - **[in]** A *hailo_configured_network_group* object.
- `stream_infos` - **[out]** A pointer to a buffer of *hailo_stream_info_t* that receives the informations.
- `stream_infos_length` - **[in]** The number of *hailo_stream_info_t* elements in the buffer pointed by *stream_infos*
- `number_of_streams` - **[out]** This variable will be filled with the number of stream_infos if the function returns with `HAILO_SUCCESS` or `HAILO_INSUFFICIENT_BUFFER`.

Returns Upon success, returns *HAILO_SUCCESS*. Otherwise, if the buffer is insufficient to hold the information a *HAILO_INSUFFICIENT_BUFFER* would be returned. In any other case, returns a *hailo_status* error.

hailo_status `hailo_network_group_get_output_stream_infos(hailo_configured_network_group ...)`
Gets all output stream infos from a configured network group

Parameters

- `network_group` - **[in]** A *hailo_configured_network_group* object.
- `stream_infos` - **[out]** A pointer to a buffer of *hailo_stream_info_t* that receives the informations.
- `stream_infos_length` - **[in]** The number of *hailo_stream_info_t* elements in the buffer pointed by *stream_infos*
- `number_of_streams` - **[out]** This variable will be filled with the number of stream_infos if the function returns with `HAILO_SUCCESS` or `HAILO_INSUFFICIENT_BUFFER`.

Returns Upon success, returns *HAILO_SUCCESS*. Otherwise, if the buffer is insufficient to hold the information a *HAILO_INSUFFICIENT_BUFFER* would be returned. In any other case, returns a *hailo_status* error.

hailo_status `hailo_shutdown_network_group(hailo_configured_network_group network_group)`
Shutdown a given network group. Makes sure all ongoing async operations are canceled. All async callbacks of transfers that have not been completed will be called with status *HAILO_STREAM_ABORT*. Any resources attached to the network group may be released after function returns.

Note: Calling this function is optional, and it is used to shutdown network group while there is still ongoing inference.

Parameters `network_group` - **[in]** NetworkGroup to be shutdown.

Returns Upon success, returns *HAILO_SUCCESS*. Otherwise, returns a *hailo_status* error.

hailo_status `hailo_activate_network_group(hailo_configured_network_group network_group, ...)`
Activates `hailo_device` inner-resources for inference.

Parameters

- `network_group` - **[in]** NetworkGroup to be activated.
- `activation_params` - **[in]** Optional parameters for the activation (may be NULL).
- `activated_network_group_out` - **[out]** Handle for the activated network_group.

Returns Upon success, returns *HAILO_SUCCESS*. Otherwise, returns a *hailo_status* error.

hailo_status `hailo_deactivate_network_group(hailo_activated_network_group ...)`
De-activates `hailo_device` inner-resources for inference.

Parameters `activated_network_group` - **[in]** NetworkGroup to deactivate.

Returns Upon success, returns `HAILO_SUCCESS`. Otherwise, returns a `hailo_status` error.

`hailo_status` `hailo_get_input_stream(hailo_configured_network_group configured_network_group, ...)`
Return input stream from configured network_group by stream name.

Parameters

- `configured_network_group` - **[in]** NetworkGroup to get stream from.
- `stream_name` - **[in]** The name of the input stream to retrieve.
- `stream` - **[out]** The returned input stream.

Returns Upon success, returns `HAILO_SUCCESS`. Otherwise, returns a `hailo_status` error.

`hailo_status` `hailo_get_output_stream(hailo_configured_network_group configured_network_group, ...)`
Return output stream from configured network_group by stream name.

Parameters

- `configured_network_group` - **[in]** NetworkGroup to get stream from.
- `stream_name` - **[in]** The name of the output stream to retrieve.
- `stream` - **[out]** The returned output stream.

Returns Upon success, returns `HAILO_SUCCESS`. Otherwise, returns a `hailo_status` error.

`hailo_status` `hailo_get_latency_measurement(hailo_configured_network_group ...)`
Returns the network latency (only available if latency measurement was enabled).

Parameters

- `configured_network_group` - **[in]** NetworkGroup to get the latency measurement from.
- `network_name` - **[in]** Network name of the requested latency measurement. If NULL is passed, all the networks in the network group will be addressed, and the resulted measurement is average latency of all networks.
- `result` - **[out]** Output latency result.

Returns Upon success, returns `HAILO_SUCCESS`. Otherwise, returns a `hailo_status` error.

`hailo_status` `hailo_set_scheduler_timeout(hailo_configured_network_group ...)`
Sets the maximum time period that may pass before receiving run time from the scheduler. This will occur providing at least one send request has been sent, there is no minimum requirement for send requests, (e.g. threshold - see `set_scheduler_threshold()`).

Note: The new time period will be measured after the previous time the scheduler allocated run time to this network group.

Note: Using this function is only allowed when `scheduling_algorithm` is not `HAILO_SCHEDULING_ALGORITHM_NONE`.

Note: The default timeout is 0ms.

Note: Currently, setting the timeout for a specific network is not supported.

Note: The timeout may be ignored to prevent idle time from the device.

Parameters

- `configured_network_group` - **[in]** NetworkGroup for which to set the scheduler timeout.
- `timeout_ms` - **[in]** Timeout in milliseconds.
- `network_name` - **[in]** Network name for which to set the timeout. If NULL is passed, the timeout will be set for all the networks in the network group.

Returns Upon success, returns `HAILO_SUCCESS`. Otherwise, returns a `hailo_status` error.

hailo_status `hailo_set_scheduler_threshold(hailo_configured_network_group ...)`

Sets the minimum number of send requests required before the network is considered ready to get run time from the scheduler. If at least one send request has been sent, but the threshold is not reached within a set time period (e.g. `timeout` - see `hailo_set_scheduler_timeout()`), the scheduler will consider the network ready regardless.

Note: Using this function is only allowed when `scheduling_algorithm` is not `HAILO_SCHEDULING_ALGORITHM_NONE`.

Note: The default threshold is 0, which means HailoRT will apply an automatic heuristic to choose the threshold.

Note: Currently, setting the threshold for a specific network is not supported.

Note: The threshold may be ignored to prevent idle time from the device.

Parameters

- `configured_network_group` - **[in]** NetworkGroup for which to set the scheduler threshold.
- `threshold` - **[in]** Threshold in number of frames.
- `network_name` - **[in]** Network name for which to set the threshold. If NULL is passed, the threshold will be set for all the networks in the network group.

Returns Upon success, returns `HAILO_SUCCESS`. Otherwise, returns a `hailo_status` error.

hailo_status `hailo_set_scheduler_priority(hailo_configured_network_group ...)`

Sets the priority of the network. When the network group scheduler will choose the next network, networks with higher priority will be prioritized in the selection. bigger number represent higher priority.

Note: Using this function is only allowed when `scheduling_algorithm` is not `HAILO_SCHEDULING_ALGORITHM_NONE`.

Note: The default priority is `HAILO_SCHEDULER_PRIORITY_NORMAL`.

Note: Currently, setting the priority for a specific network is not supported.

Parameters

- `configured_network_group` - **[in]** NetworkGroup for which to set the scheduler priority.
- `priority` - **[in]** Priority as a number between `HAILO_SCHEDULER_PRIORITY_MIN` - `HAILO_SCHEDULER_PRIORITY_MAX`.
- `network_name` - **[in]** Network name for which to set the priority. If NULL is passed, the priority will be set for all the networks in the network group.

Returns Upon success, returns `HAILO_SUCCESS`. Otherwise, returns a `hailo_status` error.

13.5. Virtual stream API functions

`hailo_status hailo_hef_make_input_vstream_params(hailo_hef hef, const char *name, bool ...)`
Creates input virtual stream params linked to a network or a network group.

Parameters

- `hef` - **[in]** A `hailo_hef` object that contains the information.
- `name` - **[in]** The name of the network group or network which contains the input virtual streams. In case network group name is given, the function returns input virtual stream params of all the networks of the given network group. In case network name is given (provided by `hailo_hef_get_network_infos`), the function returns input virtual stream params of the given network. If NULL is passed, the function returns the input virtual stream params of all the networks of the first network group.
- `unused` - **[in]** Unused.
- `format_type` - **[in]** The default format type for all input virtual streams.
- `input_params` - **[out]** List of params for input virtual streams.
- `input_params_count` - **[inout]** On input: Amount of `input_params` array. On output: Will be filled with the detected amount of input vstreams on the `network` or `network_group`.

Returns Upon success, returns `HAILO_SUCCESS`. Otherwise, returns a `hailo_status` error.

`hailo_status hailo_hef_make_output_vstream_params(hailo_hef hef, const char *name, bool ...)`
Creates output virtual stream params linked to a network or a network group.

Parameters

- `hef` - **[in]** A `hailo_hef` object that contains the information.
- `name` - **[in]** The name of the network group or network which contains the output virtual streams. In case network group name is given, the function returns output virtual stream params of all the networks of the given network group. In case network name is given (provided by `hailo_hef_get_network_infos`), the function returns output virtual stream params of the given network. If NULL is passed, the function returns the output virtual stream params of all the networks of the first network group.
- `unused` - **[in]** Unused.
- `format_type` - **[in]** The default format type for all output virtual streams.
- `output_params` - **[out]** List of params for output virtual streams.

- `output_params_count` - **[inout]** On input: Amount of `output_params` array. On output: Will be filled with the detected amount of output vstreams on the `network` or `network_group`.

Returns Upon success, returns `HAILO_SUCCESS`. Otherwise, returns a `hailo_status` error.

`hailo_status` `hailo_make_input_vstream_params(hailo_configured_network_group network_group, ...)`
Creates input virtual stream params for a given `network_group`.

Parameters

- `network_group` - **[in]** Network group that owns the streams.
- `unused` - **[in]** Unused.
- `format_type` - **[in]** The default format type for all input virtual streams.
- `input_params` - **[out]** List of params for input virtual streams.
- `input_params_count` - **[inout]** On input: Amount of `input_params` array. On output: Will be filled with the detected amount of input vstreams on the `network_group`.

Returns Upon success, returns `HAILO_SUCCESS`. Otherwise, returns a `hailo_status` error.

`hailo_status` `hailo_make_output_vstream_params(hailo_configured_network_group network_group, ...)`
Creates output virtual stream params for given `network_group`.

Parameters

- `network_group` - **[in]** Network group that owns the streams.
- `unused` - **[in]** Unused.
- `format_type` - **[in]** The default format type for all output virtual streams.
- `output_params` - **[out]** List of params for output virtual streams.
- `output_params_count` - **[inout]** On input: Amount of `output_params` array. On output: Will be filled with the detected amount of output vstreams on the `network_group`.

Returns Upon success, returns `HAILO_SUCCESS`. Otherwise, returns a `hailo_status` error.

`hailo_status` `hailo_get_output_vstream_groups(hailo_configured_network_group network_group, ...)`
Gets output virtual stream groups for given `network_group`. The groups are splitted with respect to their low-level streams.

Parameters

- `network_group` - **[in]** Network group that owns the streams.
- `output_name_by_group` - **[out]** List of params for output virtual streams.
- `output_name_by_group_count` - **[inout]** On input: Amount of `output_name_by_group` array. On output: Will be filled with the detected amount of output vstreams on the `network_group`.

Returns Upon success, returns `HAILO_SUCCESS`. Otherwise, returns a `hailo_status` error.

`hailo_status` `hailo_create_input_vstreams(hailo_configured_network_group ...)`
Creates input virtual streams.

Note: To release input virtual streams, call the `hailo_release_input_vstreams` function with the returned `input_vstreams` and `inputs_count`.

Parameters

- `configured_network_group` - **[in]** Network group that owns the streams.
- `inputs_params` - **[in]** List of input virtual stream params to create input virtual streams from.

- `inputs_count` - **[in]** How many members in `input_params`.
- `input_vstreams` - **[out]** List of input virtual streams.

Returns Upon success, returns `HAILO_SUCCESS`. Otherwise, returns a `hailo_status` error.

`hailo_status hailo_create_output_vstreams(hailo_configured_network_group ...)`
Creates output virtual streams.

Note: If not creating all output vstreams together, one should make sure all vstreams from the same group are created together. See `hailo_get_output_vstream_groups`

Note: To release output virtual streams, call the `hailo_release_output_vstreams` function with the returned `output_vstreams` and `outputs_count`.

Parameters

- `configured_network_group` - **[in]** Network group that owns the streams.
- `outputs_params` - **[in]** List of output virtual stream params to create output virtual streams from.
- `outputs_count` - **[in]** How many members in `outputs_params`.
- `output_vstreams` - **[out]** List of output virtual streams.

Returns Upon success, returns `HAILO_SUCCESS`. Otherwise, returns a `hailo_status` error.

`hailo_status hailo_get_input_vstream_frame_size(hailo_input_vstream input_vstream, size_t ...)`
Gets the size of a virtual stream's frame on the host side in bytes (the size could be affected by the format type - for example using UINT16, or by the data not being quantized yet)

Parameters

- `input_vstream` - **[in]** A `hailo_input_vstream` object.
- `frame_size` - **[out]** The size of the frame on the host side in bytes.

Returns Upon success, returns `HAILO_SUCCESS`. Otherwise, returns a `hailo_status` error.

`hailo_status hailo_get_input_vstream_info(hailo_input_vstream input_vstream, hailo_vstream_info_t ...)`
Gets the `hailo_vstream_info_t` struct for the given vstream.

Parameters

- `input_vstream` - **[in]** A `hailo_input_vstream` object.
- `vstream_info` - **[out]** Will be filled with `hailo_vstream_info_t`.

Returns Upon success, returns `HAILO_SUCCESS`. Otherwise, returns a `hailo_status` error.

`hailo_status hailo_get_input_vstream_user_format(hailo_input_vstream input_vstream, ...)`
Gets the user buffer format struct for the given vstream.

Parameters

- `input_vstream` - **[in]** A `hailo_input_vstream` object.
- `user_buffer_format` - **[out]** Will be filled with `hailo_format_t`.

Returns Upon success, returns `HAILO_SUCCESS`. Otherwise, returns a `hailo_status` error.

`hailo_status hailo_get_input_vstream_quant_infos(hailo_input_vstream vstream, ...)`
Gets quant infos for a given input vstream.

Note: In case a single qp is present - the returned list will be of size 1. Otherwise - the returned list will be of the same length as the number of the frame's features.

Parameters

- `vstream` - **[in]** A `hailo_input_vstream` object.
- `quant_infos` - **[out]** A pointer to a buffer of `hailo_quant_info_t` that will be filled with quant infos.
- `quant_infos_count` - **[inout]** As input - the maximum amount of entries in `quant_infos` array. As output - the actual amount of entries written if the function returns with `HAILO_SUCCESS` or the amount of entries needed if the function returns `HAILO_INSUFFICIENT_BUFFER`.

Returns Upon success, returns `HAILO_SUCCESS`. Otherwise, returns an `hailo_status` error.

`hailo_status hailo_get_output_vstream_quant_infos(hailo_output_vstream vstream, ...)`
Gets quant infos for a given output vstream.

Note: In case a single qp is present - the returned list will be of size 1. Otherwise - the returned list will be of the same length as the number of the frame's features.

Parameters

- `vstream` - **[in]** A `hailo_output_vstream` object.
- `quant_infos` - **[out]** A pointer to a buffer of `hailo_quant_info_t` that will be filled with quant infos.
- `quant_infos_count` - **[inout]** As input - the maximum amount of entries in `quant_infos` array. As output - the actual amount of entries written if the function returns with `HAILO_SUCCESS` or the amount of entries needed if the function returns `HAILO_INSUFFICIENT_BUFFER`.

Returns Upon success, returns `HAILO_SUCCESS`. Otherwise, returns an `hailo_status` error.

`hailo_status hailo_get_output_vstream_frame_size(hailo_output_vstream output_vstream, ...)`
Gets the size of a virtual stream's frame on the host side in bytes (the size could be affected by the format type - for example using UINT16, or by the data not being quantized yet)

Parameters

- `output_vstream` - **[in]** A `hailo_output_vstream` object.
- `frame_size` - **[out]** The size of the frame on the host side in bytes.

Returns Upon success, returns `HAILO_SUCCESS`. Otherwise, returns a `hailo_status` error.

`hailo_status hailo_get_output_vstream_info(hailo_output_vstream output_vstream, ...)`
Gets the `hailo_vstream_info_t` struct for the given vstream.

Parameters

- `output_vstream` - **[in]** A `hailo_output_vstream` object.
- `vstream_info` - **[out]** Will be filled with `hailo_vstream_info_t`.

Returns Upon success, returns `HAILO_SUCCESS`. Otherwise, returns a `hailo_status` error.

`hailo_status hailo_get_output_vstream_user_format(hailo_output_vstream output_vstream, ...)`
Gets the user buffer format struct for the given vstream.

Parameters

- `output_vstream` - **[in]** A *hailo_output_vstream* object.
- `user_buffer_format` - **[out]** Will be filled with *hailo_format_t*.

Returns Upon success, returns *HAILO_SUCCESS*. Otherwise, returns a *hailo_status* error.

hailo_status `hailo_get_vstream_frame_size(hailo_vstream_info_t *vstream_info, hailo_format_t ...)`
Gets the size of a virtual stream's frame in bytes (the size could be affected by the format type - for example using UINT16, or by the data not being quantized yet)

Parameters

- `vstream_info` - **[in]** A *hailo_vstream_info_t* object.
- `user_buffer_format` - **[in]** A *hailo_format_t* object.
- `frame_size` - **[out]** The size of the frame on the host side in bytes.

Returns Upon success, returns *HAILO_SUCCESS*. Otherwise, returns a *hailo_status* error.

hailo_status `hailo_vstream_write_raw_buffer(hailo_input_vstream input_vstream, const void ...)`
Writes buffer to hailo device via input virtual stream *input_vstream*.

Parameters

- `input_vstream` - **[in]** A *hailo_input_vstream* object.
- `buffer` - **[in]** A pointer to a buffer to be sent. The buffer format comes from the vstream's *format* (Can be obtained using *hailo_get_input_vstream_user_format*) and the shape comes from *shape* inside *hailo_vstream_info_t* (Can be obtained using *hailo_get_input_vstream_info*).
- `buffer_size` - **[in]** *buffer* buffer size in bytes. The size is expected to be the size returned from *hailo_get_input_vstream_frame_size*.

Returns Upon success, returns *HAILO_SUCCESS*. Otherwise, returns a *hailo_status* error.

hailo_status `hailo_vstream_write_pix_buffer(hailo_input_vstream input_vstream, const ...)`
Writes the buffer to hailo device via input virtual stream *input_vstream*.

Note: Currently only support `memory_type` field of buffer to be *HAILO_PIX_BUFFER_MEMORY_TYPE_USERPTR*.

Parameters

- `input_vstream` - **[in]** A *hailo_input_vstream* object.
- `buffer` - **[in]** A pointer to the buffer containing pointers to the planes to where the data to be sent to the device is stored.

Returns Upon success, returns *HAILO_SUCCESS*. Otherwise, returns a *hailo_status* error.

hailo_status `hailo_flush_input_vstream(hailo_input_vstream input_vstream)`
Blocks until the pipeline buffers of *input_vstream* are flushed.

Parameters `input_vstream` - **[in]** The input vstream to flush.

Returns Upon success, returns *HAILO_SUCCESS*. Otherwise, returns a *hailo_status* error.

hailo_status `hailo_vstream_read_raw_buffer(hailo_output_vstream output_vstream, void *buffer, ...)`
Reads data from hailo device via *output_vstream* into *dst*.

Parameters

- `output_vstream` - **[in]** A *hailo_output_vstream* object.
- `buffer` - **[in]** A pointer to the received buffer. The buffer format comes from the vstream's *format* (Can be obtained using *hailo_get_output_vstream_user_format*) and the shape comes from *shape* or *nms_shape* inside *hailo_vstream_info_t* (Can be obtained using *hailo_get_output_vstream_info*).

- `buffer_size` - [in] dst buffer size in bytes. The size is expected to be the size returned from `hailo_get_output_vstream_frame_size`.

Returns Upon success, returns `HAILO_SUCCESS`. Otherwise, returns a `hailo_status` error.

`hailo_status` `hailo_vstream_set_nms_score_threshold(hailo_output_vstream output_vstream, ...)`
Set NMS score threshold, used for filtering out candidates. Any box with score < TH is suppressed.

Note: This function will fail in cases where the output vstream has no NMS operations on the CPU.

Parameters

- `output_vstream` - [in] A `hailo_output_vstream` object.
- `threshold` - [in] NMS score threshold to set.

Returns Upon success, returns `HAILO_SUCCESS`. Otherwise, returns a `hailo_status` error.

`hailo_status` `hailo_vstream_set_nms_iou_threshold(hailo_output_vstream output_vstream, ...)`
Set NMS intersection over union overlap Threshold, used in the NMS iterative elimination process where potential duplicates of detected items are suppressed.

Note: This function will fail in cases where the output vstream has no NMS operations on the CPU.

Parameters

- `output_vstream` - [in] A `hailo_output_vstream` object.
- `threshold` - [in] NMS IoU threshold to set.

Returns Upon success, returns `HAILO_SUCCESS`. Otherwise, returns a `hailo_status` error.

`hailo_status` `hailo_vstream_set_nms_max_proposals_per_class(hailo_output_vstream ...)`
Set a limit for the maximum number of boxes per class.

Note: This function will fail in cases where the output vstream has no NMS operations on the CPU.

Parameters

- `output_vstream` - [in] A `hailo_output_vstream` object.
- `max_proposals_per_class` - [in] NMS max proposals per class to set.

Returns Upon success, returns `HAILO_SUCCESS`. Otherwise, returns a `hailo_status` error.

`hailo_status` `hailo_release_input_vstreams(const hailo_input_vstream *input_vstreams, size_t ...)`
Release input virtual streams.

Parameters

- `input_vstreams` - [in] List of input virtual streams to be released.
- `inputs_count` - [in] The amount of elements in `input_params`.

Returns Upon success, returns `HAILO_SUCCESS`. Otherwise, returns a `hailo_status` error.

`hailo_status` `hailo_release_output_vstreams(const hailo_output_vstream *output_vstreams, size_t ...)`
Release output virtual streams.

Parameters

- `output_vstreams` - [in] List of output virtual streams to be released.
- `outputs_count` - [in] The amount of elements in `output_vstreams`.

Returns Upon success, returns *HAILO_SUCCESS*. Otherwise, returns a *hailo_status* error.

hailo_status hailo_clear_input_vstreams (const *hailo_input_vstream* *input_vstreams, size_t ...)
Clears the pipeline buffers of each vstream in *input_vstreams*.

Parameters

- *input_vstreams* - **[in]** List of input virtual streams to be cleared.
- *inputs_count* - **[in]** The amount of elements in *input_params*.

Returns Upon success, returns *HAILO_SUCCESS*. Otherwise, returns a *hailo_status* error.

hailo_status hailo_clear_output_vstreams (const *hailo_output_vstream* *output_vstreams, size_t ...)
Clears the pipeline buffers of each vstream in *output_vstreams*.

Note: If not all output vstreams from the same group are passed together, it will cause an **undefined behavior**. See *hailo_get_output_vstream_groups*, to get the output vstreams' groups.

Parameters

- *output_vstreams* - **[in]** List of output virtual streams to be cleared.
- *outputs_count* - **[in]** The amount of elements in *output_vstreams*.

Returns Upon success, returns *HAILO_SUCCESS*. Otherwise, returns a *hailo_status* error.

hailo_status hailo_infer (*hailo_configured_network_group* configured_network_group, ...)
Run simple inference using vstreams pipelines.

Note: *configured_network_group* should be activated before calling this function.

Note: the size of each element in *input_buffers* and *output_buffers* should match the product of *frames_count* and the frame size of the matching *hailo_input_vstream* / *hailo_output_vstream*.

Parameters

- *configured_network_group* - **[in]** A *hailo_configured_network_group* to run the inference on.
- *inputs_params* - **[in]** Array of input virtual stream params, indicates *input_buffers* format.
- *input_buffers* - **[in]** Array of *hailo_stream_raw_buffer_by_name_t*. This input dataset of the inference.
- *inputs_count* - **[in]** The amount of elements in *inputs_params* and *input_buffers*.
- *outputs_params* - **[in]** Array of output virtual stream params, indicates *output_buffers* format.
- *output_buffers* - **[out]** Array of *hailo_stream_raw_buffer_by_name_t*. This results of the inference.
- *outputs_count* - **[in]** The amount of elements in *outputs_params* and *output_buffers*.
- *frames_count* - **[in]** The amount of inferred frames.

Returns Upon success, returns *HAILO_SUCCESS*. Otherwise, returns a *hailo_status* error.

13.6. Stream API functions

hailo_status hailo_set_input_stream_timeout(*hailo_input_stream* stream, uint32_t timeout_ms)
Set new timeout value to an input stream

Parameters

- stream - **[in]** A *hailo_input_stream* object to get the new timeout value.
- timeout_ms - **[in]** the new timeout value to be set.

Returns Upon success, returns *HAILO_SUCCESS*. Otherwise, returns a *hailo_status* error.

hailo_status hailo_set_output_stream_timeout(*hailo_output_stream* stream, uint32_t timeout_ms)
Set new timeout value to an output stream

Parameters

- stream - **[in]** A *hailo_output_stream* object to get the new timeout value.
- timeout_ms - **[in]** the new timeout value to be set.

Returns Upon success, returns *HAILO_SUCCESS*. Otherwise, returns a *hailo_status* error.

size_t hailo_get_input_stream_frame_size(*hailo_input_stream* stream)
Gets the size of a stream's frame on the host side in bytes

Parameters stream - **[in]** A *hailo_input_stream* object.

Returns The size of the frame on the host side in bytes

size_t hailo_get_output_stream_frame_size(*hailo_output_stream* stream)
Gets the size of a stream's frame on the host side in bytes

Parameters stream - **[in]** A *hailo_output_stream* object.

Returns The size of the frame on the host side in bytes

hailo_status hailo_get_input_stream_info(*hailo_input_stream* stream, *hailo_stream_info_t* ...)
Gets stream info from the given input stream

Parameters

- stream - **[in]** A *hailo_input_stream* object.
- stream_info - **[out]** An output *hailo_stream_info_t*.

Returns The size of the frame on the host side in bytes

hailo_status hailo_get_output_stream_info(*hailo_output_stream* stream, *hailo_stream_info_t* ...)
Gets stream info from the given output stream

Parameters

- stream - **[in]** A *hailo_input_stream* object.
- stream_info - **[out]** An output *hailo_stream_info_t*.

Returns The size of the frame on the host side in bytes

hailo_status hailo_get_input_stream_quant_infos(*hailo_input_stream* stream, *hailo_quant_info_t* ...)
Gets quant infos for a given input stream.

Note: In case a single qp is present - the returned list will be of size 1. Otherwise - the returned list will be of the same length as the number of the frame's features.

Parameters

- stream - **[in]** A *hailo_input_stream* object.

- `quant_infos` - **[out]** A pointer to a buffer of `hailo_quant_info_t` that will be filled with quant infos.
- `quant_infos_count` - **[inout]** As input - the maximum amount of entries in `quant_infos` array. As output - the actual amount of entries written if the function returns with `HAILO_SUCCESS` or the amount of entries needed if the function returns `HAILO_INSUFFICIENT_BUFFER`.

Returns Upon success, returns `HAILO_SUCCESS`. Otherwise, returns an `hailo_status` error.

`hailo_status` `hailo_get_output_stream_quant_infos(hailo_output_stream stream, ...)`
Gets quant infos for a given output stream.

Note: In case a single qp is present - the returned list will be of size 1. Otherwise - the returned list will be of the same length as the number of the frame's features.

Parameters

- `stream` - **[in]** A `hailo_output_stream` object.
- `quant_infos` - **[out]** A pointer to a buffer of `hailo_quant_info_t` that will be filled with quant infos.
- `quant_infos_count` - **[inout]** As input - the maximum amount of entries in `quant_infos` array. As output - the actual amount of entries written if the function returns with `HAILO_SUCCESS` or the amount of entries needed if the function returns `HAILO_INSUFFICIENT_BUFFER`.

Returns Upon success, returns `HAILO_SUCCESS`. Otherwise, returns an `hailo_status` error.

`hailo_status` `hailo_stream_read_raw_buffer(hailo_output_stream stream, void *buffer, size_t size)`
Synchronously reads data from a stream.

Note: The output buffer format comes from the `format` field inside `hailo_stream_info_t` and the shape comes from the `hw_shape` field inside `hailo_stream_info_t`.

Note: `size` is expected to be `stream_info.hw_frame_size`.

Parameters

- `stream` - **[in]** A `hailo_output_stream` object.
- `buffer` - **[in]** A pointer to a buffer that receives the data read from `stream`.
- `size` - **[in]** The amount of bytes to read, should be the frame size.

Returns Upon success, returns `HAILO_SUCCESS`. Otherwise, returns a `hailo_status` error.

`hailo_status` `hailo_stream_write_raw_buffer(hailo_input_stream stream, const void *buffer, size_t ...)`
Synchronously writes all data to a stream.

Note: The input buffer format comes from the `format` field inside `hailo_stream_info_t` and the shape comes from the `hw_shape` field inside `hailo_stream_info_t`.

Note: `size` is expected to be `stream_info.hw_frame_size`.

Parameters

- **stream** – [in] A *hailo_input_stream* object.
- **buffer** – [in] A pointer to a buffer that contains the data to be written to *stream*.
- **size** – [in] The amount of bytes to write.

Returns Upon success, returns *HAILO_SUCCESS*. Otherwise, returns a *hailo_status* error.

hailo_status *hailo_stream_wait_for_async_output_ready*(*hailo_output_stream* stream, size_t ...) Waits until the stream is ready to launch a new *hailo_stream_read_raw_buffer_async* operation. Each stream has a limited-size queue for ongoing transfers. You can retrieve the queue size for the given stream by calling *hailo_output_stream_get_async_max_queue_size*.

Parameters

- **stream** – [in] A *hailo_output_stream* object.
- **transfer_size** – [in] Must be the result of *hailo_get_output_stream_frame_size* for the given stream.
- **timeout_ms** – [in] Amount of time to wait until the stream is ready in milliseconds.

Returns Upon success, returns *HAILO_SUCCESS*. Otherwise:

- If *timeout_ms* has passed and the stream is not ready, returns *HAILO_TIMEOUT*.
- In any other error case, returns *hailo_status* error.

hailo_status *hailo_stream_wait_for_async_input_ready*(*hailo_input_stream* stream, size_t ...) Waits until the stream is ready to launch a new *hailo_stream_write_raw_buffer_async* operation. Each stream has a limited-size queue for ongoing transfers. You can retrieve the queue size for the given stream by calling *hailo_input_stream_get_async_max_queue_size*.

Parameters

- **stream** – [in] A *hailo_input_stream* object.
- **transfer_size** – [in] Must be the result of *hailo_get_input_stream_frame_size* for the given stream.
- **timeout_ms** – [in] Amount of time to wait until the stream is ready in milliseconds.

Returns Upon success, returns *HAILO_SUCCESS*. Otherwise:

- If *timeout_ms* has passed and the stream is not ready, returns *HAILO_TIMEOUT*.
- In any other error case, returns *hailo_status* error.

hailo_status *hailo_output_stream_get_async_max_queue_size*(*hailo_output_stream* stream, ...) Returns the maximum amount of frames that can be simultaneously read from the stream (by *hailo_stream_read_raw_buffer_async* calls) before any one of the read operations is complete, as signified by *user_callback* being called.

Parameters

- **stream** – [in] A *hailo_output_stream* object.
- **queue_size** – [out] Returns value of the queue

Returns Upon success, returns *HAILO_SUCCESS*. Otherwise, returns a *hailo_status* error.

hailo_status *hailo_input_stream_get_async_max_queue_size*(*hailo_input_stream* stream, ...) Returns the maximum amount of frames that can be simultaneously written to the stream (by *hailo_stream_write_raw_buffer_async* calls) before any one of the write operations is complete, as signified by *user_callback* being called.

Parameters

- **stream** – [in] A *hailo_input_stream* object.
- **queue_size** – [out] Returns value of the queue

Returns Upon success, returns `HAILO_SUCCESS`. Otherwise, returns a `hailo_status` error.

`hailo_status hailo_stream_read_raw_buffer_async(hailo_output_stream stream, void *buffer, ...)`
Reads into `buffer` from the stream asynchronously, initiating a deferred operation that will be completed later.

- If the function call succeeds (i.e., `hailo_stream_read_raw_buffer_async` returns `HAILO_SUCCESS`), the deferred operation has been initiated. Until `user_callback` is called, the user cannot change or delete `buffer`.
- If the function call fails (i.e., `hailo_stream_read_raw_buffer_async` returns a status other than `HAILO_SUCCESS`), the deferred operation will not be initiated and `user_callback` will not be invoked. The user is free to change or delete `buffer`.
- `user_callback` is triggered upon successful completion or failure of the deferred operation. The callback receives a `hailo_stream_read_async_completion_info_t` object containing a pointer to the transferred buffer (`buffer_addr`) and the transfer status (`status`). If the operation has completed successfully, the contents of `buffer` will have been updated by the read operation.

Note: `user_callback` should execute as quickly as possible.

Note: The output buffer format comes from the `format` field inside `hailo_stream_info_t` and the shape comes from the `hw_shape` field inside `hailo_stream_info_t`.

Note: The address provided must be aligned to the system's page size, and the rest of the page should not be in use by any other part of the program to ensure proper functioning of the DMA operation. Memory for the provided address can be allocated using `mmap` on Unix-like systems or `VirtualAlloc` on Windows.

Parameters

- `stream` - **[in]** A `hailo_output_stream` object.
- `buffer` - **[in]** The buffer to be read into. The buffer must be aligned to the system page size.
- `size` - **[in]** The size of the given buffer, expected to be the result of `hailo_get_output_stream_frame_size`.
- `user_callback` - **[in]** The callback that will be called when the transfer is complete or has failed.
- `opaque` - **[in]** Optional pointer to user-defined context (may be NULL if not desired).

Returns Upon success, returns `HAILO_SUCCESS`. Otherwise:

- If the stream queue is full, returns `HAILO_QUEUE_IS_FULL`. In this case, please wait until `user_callback` is called on previous reads, or call `hailo_stream_wait_for_async_output_ready`. The size of the queue can be determined by calling `hailo_output_stream_get_async_max_queue_size`.
- In any other error case, returns a `hailo_status` error.

`hailo_status hailo_stream_write_raw_buffer_async(hailo_input_stream stream, const void ...)`
Writes the contents of `buffer` to the stream asynchronously, initiating a deferred operation that will be completed later.

- If the function call succeeds (i.e., `hailo_stream_write_raw_buffer_async` returns `HAILO_SUCCESS`), the deferred operation has been initiated. Until `user_callback` is called, the user cannot change or delete `buffer`.
- If the function call fails (i.e., `hailo_stream_write_raw_buffer_async` returns a status other than `HAILO_SUCCESS`), the deferred operation will not be initiated and `user_callback` will not be invoked. The user is free to change or delete `buffer`.

- *user_callback* is triggered upon successful completion or failure of the deferred operation. The callback receives a *hailo_stream_write_async_completion_info_t* object containing a pointer to the transferred buffer (*buffer_addr*) and the transfer status (*status*).

Note: *user_callback* should run as quickly as possible.

Note: The input buffer format comes from the *format* field inside *hailo_stream_info_t* and the shape comes from the *hw_shape* field inside *hailo_stream_info_t*.

Note: The address provided must be aligned to the system's page size, and the rest of the page should not be in use by any other part of the program to ensure proper functioning of the DMA operation. Memory for the provided address can be allocated using *mmap* on Unix-like systems or *VirtualAlloc* on Windows.

Parameters

- *stream* - **[in]** A *hailo_input_stream* object.
- *buffer* - **[in]** The buffer to be written. The buffer must be aligned to the system page size.
- *size* - **[in]** The size of the given buffer, expected to be the result of *hailo_get_input_stream_frame_size*.
- *user_callback* - **[in]** The callback that will be called when the transfer is complete or has failed.
- *opaque* - **[in]** Optional pointer to user-defined context (may be NULL if not desired).

Returns Upon success, returns *HAILO_SUCCESS*. Otherwise:

- If the stream queue is full, returns *HAILO_QUEUE_IS_FULL*. In this case please wait until *user_callback* is called on previous writes, or call *hailo_stream_wait_for_async_input_ready*. The size of the queue can be determined by calling *hailo_input_stream_get_async_max_queue_size*.
- In any other error case, returns a *hailo_status* error.

`size_t hailo_get_host_frame_size(const hailo_stream_info_t *stream_info, const ...)`

Gets the size of a stream's frame on the host side in bytes (the size could be affected by the format type - for example using UINT16, or by the data not being quantized yet)

Parameters

- *stream_info* - **[in]** The stream's info represented by *hailo_stream_info_t*
- *transform_params* - **[in]** Host side transform parameters

Returns The size of the frame on the host side in bytes

13.7. Transformation API functions

hailo_status `hailo_create_input_transform_context (const hailo_stream_info_t *stream_info, ...)`
Creates an input transform_context object. Allocates all necessary buffers used for the transformation (pre-process).

Note: To release the transform_context, call the *hailo_release_input_transform_context* function with the returned *hailo_input_transform_context*.

Parameters

- `stream_info` - [in] - A *hailo_stream_info_t* object
- `transform_params` - [in] - A *hailo_transform_params_t* user transformation parameters.
- `transform_context` - [out] - A *hailo_input_transform_context*

Returns Upon success, returns *HAILO_SUCCESS*. Otherwise, returns an *hailo_status* error.

hailo_status `hailo_create_input_transform_context_by_stream (hailo_input_stream ...)`
Creates an input transform_context object. Allocates all necessary buffers used for the transformation (pre-process).

Note: To release the transform_context, call the *hailo_release_input_transform_context* function with the returned *hailo_input_transform_context*.

Parameters

- `stream` - [in] A *hailo_input_stream* object
- `transform_params` - [in] A *hailo_transform_params_t* user transformation parameters.
- `transform_context` - [out] A *hailo_input_transform_context*

Returns Upon success, returns *HAILO_SUCCESS*. Otherwise, returns an *hailo_status* error.

hailo_status `hailo_release_input_transform_context (hailo_input_transform_context ...)`
Releases a transform_context object including all allocated buffers.

Parameters `transform_context` - [in] - A *hailo_input_transform_context* object.

Returns Upon success, returns *HAILO_SUCCESS*. Otherwise, returns an *hailo_status* error.

hailo_status `hailo_is_input_transformation_required2 (const hailo_3d_image_shape_t ...)`
Check whether or not a transformation is needed - for quant_info per feature case.

Note: In case *transformation_required* is false, the src frame is ready to be sent to HW without any transformation.

Parameters

- `src_image_shape` - [in] The shape of the src buffer (host shape).
- `src_format` - [in] The format of the src buffer (host format).
- `dst_image_shape` - [in] The shape of the dst buffer (hw shape).
- `dst_format` - [in] The format of the dst buffer (hw format).

- `quant_infos` - **[in]** A pointer to an array of `hailo_quant_info_t` object containing quantization information.
- `quant_infos_count` - **[in]** The number of `hailo_quant_info_t` elements pointed by `quant_infos`. `quant_infos_count` should be equals to either 1, or `src_image_shape.features`
- `transformation_required` - **[out]** Indicates whether or not a transformation is needed.

Returns Upon success, returns `HAILO_SUCCESS`. Otherwise, returns an `hailo_status` error.

`hailo_status` `hailo_transform_frame_by_input_transform_context(hailo_input_transform_context ...)`
Transforms an input frame pointed to by `src` directly to the buffer pointed to by `dst`.

Warning: The buffers must not overlap.

Parameters

- `transform_context` - **[in]** A `hailo_input_transform_context`.
- `src` - **[in]** A pointer to a buffer to be transformed.
- `src_size` - **[in]** The number of bytes to transform. This number must be equal to the input `host_frame_size`, and less than or equal to the size of `src` buffer.
- `dst` - **[out]** A pointer to a buffer that receives the transformed data.
- `dst_size` - **[in]** The number of bytes in `dst` buffer. This number must be equal to the input `hw_frame_size`, and less than or equal to the size of `dst` buffer.

Returns Upon success, returns `HAILO_SUCCESS`. Otherwise, returns an `hailo_status` error.

`hailo_status` `hailo_is_output_transformation_required2(const hailo_3d_image_shape_t ...)`
Check whether or not a transformation is needed - for `quant_info` per feature case.

Note: In case `transformation_required` is false, the `src` frame is already in the required format without any transformation.

Parameters

- `src_image_shape` - **[in]** The shape of the `src` buffer (`hw` shape).
- `src_format` - **[in]** The format of the `src` buffer (`hw` format).
- `dst_image_shape` - **[in]** The shape of the `dst` buffer (`host` shape).
- `dst_format` - **[in]** The format of the `dst` buffer (`host` format).
- `quant_infos` - **[in]** A pointer to an array of `hailo_quant_info_t` object containing quantization information.
- `quant_infos_count` - **[in]** The number of `hailo_quant_info_t` elements pointed by `quant_infos`. `quant_infos_count` should be equals to either 1, or `dst_image_shape.features`.
- `transformation_required` - **[out]** Indicates whether or not a transformation is needed.

Returns Upon success, returns `HAILO_SUCCESS`. Otherwise, returns an `hailo_status` error.

`hailo_status` `hailo_create_output_transform_context(const hailo_stream_info_t *stream_info, ...)`
Creates an output `transform_context` object. Allocates all necessary buffers used for the transformation (post-process).

Note: To release the transform_context, call the `hailo_release_output_transform_context` function with the returned `hailo_output_transform_context`.

Parameters

- `stream_info` - **[in]** - A `hailo_stream_info_t` object
- `transform_params` - **[in]** - A `hailo_transform_params_t` user transformation parameters.
- `transform_context` - **[out]** - A `hailo_output_transform_context`

Returns Upon success, returns `HAILO_SUCCESS`. Otherwise, returns an `hailo_status` error.

`hailo_status` `hailo_create_output_transform_context_by_stream(hailo_output_stream ...)`
Creates an output transform_context object. Allocates all necessary buffers used for the transformation (post-process).

Note: To release the transform_context, call the `hailo_release_output_transform_context` function with the returned `hailo_output_transform_context`.

Parameters

- `stream` - **[in]** A `hailo_output_stream` object
- `transform_params` - **[in]** A `hailo_transform_params_t` user transformation parameters.
- `transform_context` - **[out]** A `hailo_output_transform_context`

Returns Upon success, returns `HAILO_SUCCESS`. Otherwise, returns an `hailo_status` error.

`hailo_status` `hailo_release_output_transform_context(hailo_output_transform_context ...)`
Releases a transform_context object including all allocated buffers.

Parameters `transform_context` - **[in]** - A `hailo_output_transform_context` object.

Returns Upon success, returns `HAILO_SUCCESS`. Otherwise, returns an `hailo_status` error.

`hailo_status` `hailo_transform_frame_by_output_transform_context(hailo_output_transform_context ...)`
Transforms an output frame pointed to by `src` directly to the buffer pointed to by `dst`.

Warning: The buffers must not overlap.

Parameters

- `transform_context` - **[in]** A `hailo_output_transform_context`.
- `src` - **[in]** A pointer to a buffer to be transformed.
- `src_size` - **[in]** The number of bytes to transform. This number must be equal to the output `hw_frame_size`, and less than or equal to the size of `src` buffer.
- `dst` - **[out]** A pointer to a buffer that receives the transformed data.
- `dst_size` - **[in]** The number of bytes in `dst` buffer. This number must be equal to the output `host_frame_size`, and less than or equal to the size of `dst` buffer.

Returns Upon success, returns `HAILO_SUCCESS`. Otherwise, returns an `hailo_status` error.

hailo_status hailo_is_qp_valid(const *hailo_quant_info_t* quant_info, bool *is_qp_valid)
Returns whether or not qp is valid

Note: QP will be invalid in case HEF file was compiled with multiple QPs, and then the user will try working with API for single QP. For example - if HEF was compiled with multiple QPs and then the user calls hailo_get_input_stream_info, The *hailo_quant_info_t* object of the *hailo_stream_info_t* object will be invalid.

Parameters

- quant_info - **[in]** A *hailo_quant_info_t* object.
- is_qp_valid - **[out]** Indicates whether or not qp is valid.

Returns Upon success, returns *HAILO_SUCCESS*. Otherwise, returns an *hailo_status* error.

hailo_status hailo_create_demuxer_by_stream(*hailo_output_stream* stream, const ...)
Creates an demuxer for the given mux stream. Allocates all necessary buffers used for the demux process.

Note: To release the demuxer, call the *hailo_release_output_demuxer* function with the returned *hailo_output_demuxer*.

Parameters

- stream - **[in]** - A *hailo_output_stream* object
- demux_params - **[in]** - A *hailo_demux_params_t* user demux parameters.
- demuxer - **[out]** - A *hailo_output_demuxer*, used to transform output frames

Returns Upon success, returns *HAILO_SUCCESS*. Otherwise, returns an *hailo_status* error.

hailo_status hailo_release_output_demuxer(*hailo_output_demuxer* demuxer)
Releases a demuxer object.

Parameters demuxer - **[in]** - A *hailo_output_demuxer* object.

Returns Upon success, returns *HAILO_SUCCESS*. Otherwise, returns an *hailo_status* error.

hailo_status hailo_demux_raw_frame_by_output_demuxer(*hailo_output_demuxer* demuxer, ...)
Demultiplexing an output frame pointed to by *src* directly to the buffers pointed to by *raw_buffers*.

Note: The order of *raw_buffers* should be the same as returned from the function '*hailo_get_mux_infos_by_output_demuxer()*'.

Parameters

- demuxer - **[in]** A *hailo_output_demuxer* object used for the demuxing.
- src - **[in]** A pointer to a buffer to be demultiplexed.
- src_size - **[in]** The number of bytes to demultiplexed. This number must be equal to the *hw_frame_size*, and less than or equal to the size of *src* buffer.
- raw_buffers - **[inout]** A pointer to an array of *hailo_stream_raw_buffer_t* that receives the demultiplexed data read from the *stream*.
- raw_buffers_count - **[in]** The number of *hailo_stream_raw_buffer_t* elements in the array pointed to by *raw_buffers*.

Returns Upon success, returns *HAILO_SUCCESS*. Otherwise, returns a *hailo_status* error.

hailo_status hailo_demux_by_name_raw_frame_by_output_demuxer(*hailo_output_demuxer* ...)
 Demultiplexing an output frame pointed to by *src* directly to the buffers pointed to by *raw_buffers_by_name*.

Parameters

- *demuxer* - **[in]** A *hailo_output_demuxer* object used for the demuxing.
- *src* - **[in]** A pointer to a buffer to be demultiplexed.
- *src_size* - **[in]** The number of bytes to demultiplexed. This number must be equal to the *hw_frame_size*, and less than or equal to the size of *src* buffer.
- *raw_buffers_by_name* - **[inout]** A pointer to an array of *hailo_stream_raw_buffer_by_name_t* that receives the demultiplexed data read from the *stream*. *hailo_stream_raw_buffer_by_name_t::name* should be filled with the demuxes names.
- *raw_buffers_count* - **[in]** The number of *hailo_stream_raw_buffer_by_name_t* elements in the array pointed to by *raw_buffers_by_name*.

Returns Upon success, returns *HAILO_SUCCESS*. Otherwise, returns a *hailo_status* error.

hailo_status hailo_get_mux_infos_by_output_demuxer(*hailo_output_demuxer* *demuxer*, ...)
 Gets all multiplexed stream infos.

Parameters

- *demuxer* - **[in]** A *hailo_output_demuxer* object.
- *stream_infos* - **[out]** A pointer to a buffer of *hailo_stream_info_t* that receives the information.
- *number_of_streams* - **[inout]** The maximum amount of *streams_info* to fill. This variable will be filled with the actual number of multiplexed *stream_infos*. If the buffer is insufficient to hold the information this variable will be set to the requested value, *HAILO_INSUFFICIENT_BUFFER* would be returned.

Returns Upon success, returns *HAILO_SUCCESS*. Otherwise, returns a *hailo_status* error.

hailo_status hailo_fuse_nms_frames(const *hailo_nms_fuse_input_t* **nms_fuse_inputs*, *uint32_t* ...)
 Fuse multiple defused NMS buffers pointed by *nms_fuse_inputs* to the buffer pointed to by *fused_buffer*. This function should be called on *nms_fuse_inputs* after receiving them from HW, and before transformation. This function expects *nms_fuse_inputs* to be ordered by their *class_group_index* (lowest to highest).

Parameters

- *nms_fuse_inputs* - **[in]** Array of *hailo_nms_fuse_input_t* structs which contain the buffers to be fused.
- *inputs_count* - **[in]** How many members in *nms_fuse_inputs*.
- *fused_buffer* - **[out]** A pointer to a buffer which will contain the fused buffer.
- *fused_buffer_size* - **[in]** The fused buffer size.

Returns Upon success, returns *HAILO_SUCCESS*. Otherwise, returns a *hailo_status* error.

13.8. Power measurement API functions

hailo_status hailo_power_measurement(*hailo_device* device, *hailo_dvm_options_t* dvm, ...)
Perform a single power measurement.

Parameters

- device – [in] A *hailo_device* object.
- dvm – [in] Which DVM will be measured. Default (*HAILO_DVM_OPTIONS_AUTO*) will be different according to the board:
 - Default (*HAILO_DVM_OPTIONS_AUTO*) for EVB is an approximation to the total power consumption of the chip in PCIe setups. It sums *HAILO_DVM_OPTIONS_VDD_CORE*, *HAILO_DVM_OPTIONS_MIP1_AVDD* and *HAILO_DVM_OPTIONS_AVDD_H*. Only *HAILO_POWER_MEASUREMENT_TYPES_POWER* can be measured with this option.
 - Default (*HAILO_DVM_OPTIONS_AUTO*) for platforms supporting current monitoring (such as M.2 and mPCIe): *OVERCURRENT_PROTECTION*.
- measurement_type – [in] The type of the measurement. Choosing *HAILO_POWER_MEASUREMENT_TYPES_AUTO* will select the default value according to the supported features.
- measurement – [out] The measured value. Measured units are determined due to *hailo_power_measurement_types_t*.

Returns Upon success, returns *HAILO_SUCCESS*. Otherwise, returns a *hailo_status* error.

hailo_status hailo_start_power_measurement(*hailo_device* device, *hailo_averaging_factor_t* ...)
Start performing a long power measurement.

Parameters

- device – [in] A *hailo_device* object.
- averaging_factor – [in] Number of samples per time period, sensor configuration value.
- sampling_period – [in] Related conversion time, sensor configuration value. The sensor samples the power every sampling_period {us} and averages every averaging_factor samples. The sensor provides a new value every: (2 * sampling_period * averaging_factor) {ms}. The firmware wakes up every interval_milliseconds {ms} and checks the sensor. If there is a new value to read from the sensor, the firmware reads it. Note that the average calculated by the firmware is 'average of averages', because it averages values that have already been averaged by the sensor.

Returns Upon success, returns *HAILO_SUCCESS*. Otherwise, returns a *hailo_status* error.

hailo_status hailo_set_power_measurement(*hailo_device* device, *hailo_measurement_buffer_index_t* ...)
Set parameters for long power measurement.

Parameters

- device – [in] A *hailo_device* object.
- buffer_index – [in] A *hailo_measurement_buffer_index_t* represents the buffer on the firmware the data would be saved at. Should match the one passed to *hailo_get_power_measurement*.
- dvm – [in] Which DVM will be measured. Default (*HAILO_DVM_OPTIONS_AUTO*) will be different according to the board:
 - Default (*HAILO_DVM_OPTIONS_AUTO*) for EVB is an approximation to the total power consumption of the chip in PCIe setups. It sums *HAILO_DVM_OPTIONS_VDD_CORE*, *HAILO_DVM_OPTIONS_MIP1_AVDD* and *HAILO_DVM_OPTIONS_AVDD_H*. Only *HAILO_POWER_MEASUREMENT_TYPES_POWER* can be measured with this option.

- Default (*HAILO_DVM_OPTIONS_AUTO*) for platforms supporting current monitoring (such as M.2 and mPCIe): *OVERCURRENT_PROTECTION*.
- *measurement_type* - **[in]** The type of the measurement. Choosing *HAILO_POWER_MEASUREMENT_TYPES_AUTO* will select the default value according to the supported features.

Returns Upon success, returns *HAILO_SUCCESS*. Otherwise, returns a *hailo_status* error.

hailo_status *hailo_get_power_measurement* (*hailo_device* device, *hailo_measurement_buffer_index_t* ...)
Read measured power from a long power measurement

Parameters

- *device* - **[in]** A *hailo_device* object.
- *buffer_index* - **[in]** A *hailo_measurement_buffer_index_t* represents the buffer on the firmware the data would be saved at. Should match the one passed to *hailo_set_power_measurement*.
- *should_clear* - **[in]** Flag indicating if the results saved at the firmware will be deleted after reading.
- *measurement_data* - **[out]** The measurement data, *hailo_power_measurement_data_t*. Measured units are determined due to *hailo_power_measurement_types_t* passed to *hailo_set_power_measurement*

Returns Upon success, returns *HAILO_SUCCESS*. Otherwise, returns a *hailo_status* error.

hailo_status *hailo_stop_power_measurement* (*hailo_device* device)
Stop performing a long power measurement.

Parameters *device* - **[in]** A *hailo_device* object.

Returns Upon success, returns *HAILO_SUCCESS*. Otherwise, returns a *hailo_status* error.

13.9. Multiple networks API functions

hailo_status *hailo_hef_get_network_infos* (*hailo_hef* hef, const char *network_group_name, ...)
Gets all network infos under a given network group

Parameters

- *hef* - **[in]** A *hailo_hef* object that contains the information.
- *network_group_name* - **[in]** Name of the network_group to get the network infos by. If NULL is passed, the first network_group in the HEF will be addressed.
- *networks_infos* - **[out]** A pointer to a buffer of *hailo_network_info_t* that receives the informations.
- *number_of_networks* - **[inout]** As input - the maximum amount of entries in *hailo_network_info_t* array. As output - the actual amount of entries written if the function returns with *HAILO_SUCCESS* or the amount of entries needed if the function returns *HAILO_INSUFFICIENT_BUFFER*.

Returns Upon success, returns *HAILO_SUCCESS*. Otherwise, if the buffer is insufficient to hold the information a *HAILO_INSUFFICIENT_BUFFER* would be returned. In any other case, returns a *hailo_status* error.

hailo_status *hailo_get_network_infos* (*hailo_configured_network_group* network_group, ...)
Gets all network infos under a given network group

Parameters

- *network_group* - **[in]** A *hailo_configured_network_group* object to get the network infos from.

- **networks_infos** - **[out]** A pointer to a buffer of *hailo_network_info_t* that receives the informations.
- **number_of_networks** - **[inout]** As input - the maximum amount of entries in *hailo_network_info_t* array. As output - the actual amount of entries written if the function returns with *HAILO_SUCCESS* or the amount of entries needed if the function returns *HAILO_INSUFFICIENT_BUFFER*.

Returns Upon success, returns *HAILO_SUCCESS*. Otherwise, if the buffer is insufficient to hold the information a *HAILO_INSUFFICIENT_BUFFER* would be returned. In any other case, returns a *hailo_status* error.

13.10. Other API definitions

```
enum hailo_status
```

Values:

```
enumerator HAILO_SUCCESS
    Success - No error
```

```
enumerator HAILO_UNINITIALIZED
    No error code was initialized
```

```
enumerator HAILO_INVALID_ARGUMENT
    Invalid argument passed to function
```

```
enumerator HAILO_OUT_OF_HOST_MEMORY
    Cannot allocate more memory at host
```

```
enumerator HAILO_TIMEOUT
    Received a timeout
```

```
enumerator HAILO_INSUFFICIENT_BUFFER
    Buffer is insufficient
```

```
enumerator HAILO_INVALID_OPERATION
    Invalid operation
```

```
enumerator HAILO_NOT_IMPLEMENTED
    Code has not been implemented
```

```
enumerator HAILO_INTERNAL_FAILURE
    Unexpected internal failure
```

```
enumerator HAILO_DATA_ALIGNMENT_FAILURE
    Data is not aligned
```

```
enumerator HAILO_CHUNK_TOO_LARGE
    Chunk too large
```

```
enumerator HAILO_INVALID_LOGGER_LEVEL
    Used non-compiled level
```

```
enumerator HAILO_CLOSE_FAILURE
    Failed to close fd
```

enumerator HAILO_OPEN_FILE_FAILURE
Failed to open file

enumerator HAILO_FILE_OPERATION_FAILURE
File operation failure

enumerator HAILO_UNSUPPORTED_CONTROL_PROTOCOL_VERSION
Unsupported control protocol version

enumerator HAILO_UNSUPPORTED_FW_VERSION
Unsupported firmware version

enumerator HAILO_INVALID_CONTROL_RESPONSE
Invalid control response

enumerator HAILO_FW_CONTROL_FAILURE
Control failed in firmware

enumerator HAILO_ETH_FAILURE
Ethernet operation has failed

enumerator HAILO_ETH_INTERFACE_NOT_FOUND
Ethernet interface not found

enumerator HAILO_ETH_RECV_FAILURE
Ethernet failed at recv operation

enumerator HAILO_ETH_SEND_FAILURE
Ethernet failed at send operation

enumerator HAILO_INVALID_FIRMWARE
Firmware bin is invalid

enumerator HAILO_INVALID_CONTEXT_COUNT
Host build too many contexts

enumerator HAILO_INVALID_FRAME
Part or all of the result data is invalid

enumerator HAILO_INVALID_HEF
Invalid HEF

enumerator HAILO_PCIE_NOT_SUPPORTED_ON_PLATFORM
PCIe not supported on platform

enumerator HAILO_INTERRUPTED_BY_SIGNAL
Blocking syscall was interrupted by a signal

enumerator HAILO_START_VDMA_CHANNEL_FAIL
Starting VDMA channel failure

enumerator HAILO_SYNC_VDMA_BUFFER_FAIL
Synchronizing VDMA buffer failure

- enumerator `HAILO_STOP_VDMA_CHANNEL_FAIL`
Stopping VDMA channel failure
- enumerator `HAILO_CLOSE_VDMA_CHANNEL_FAIL`
Closing VDMA channel failure
- enumerator `HAILO_ATR_TABLES_CONF_VALIDATION_FAIL`
Validating address translation tables failure, for FW control use
- enumerator `HAILO_EVENT_CREATE_FAIL`
Creating event failure
- enumerator `HAILO_READ_EVENT_FAIL`
Reading event failure
- enumerator `HAILO_DRIVER_OPERATION_FAILED`
Driver operation (i.e ioctl) returned failure. Read driver log for more info (dmesg for linux)
- enumerator `HAILO_INVALID_FIRMWARE_MAGIC`
Invalid FW magic
- enumerator `HAILO_INVALID_FIRMWARE_CODE_SIZE`
Invalid FW code size
- enumerator `HAILO_INVALID_KEY_CERTIFICATE_SIZE`
Invalid key certificate size
- enumerator `HAILO_INVALID_CONTENT_CERTIFICATE_SIZE`
Invalid content certificate size
- enumerator `HAILO_MISMATCHING_FIRMWARE_BUFFER_SIZES`
FW buffer sizes mismatch
- enumerator `HAILO_INVALID_FIRMWARE_CPU_ID`
Invalid CPU ID in FW
- enumerator `HAILO_CONTROL_RESPONSE_MD5_MISMATCH`
MD5 of control response does not match expected MD5
- enumerator `HAILO_GET_CONTROL_RESPONSE_FAIL`
Get control response failed
- enumerator `HAILO_GET_D2H_EVENT_MESSAGE_FAIL`
Reading device-to-host message failure
- enumerator `HAILO_MUTEX_INIT_FAIL`
Mutex initialization failure
- enumerator `HAILO_OUT_OF_DESCRIPTOR`
Cannot allocate more descriptors
- enumerator `HAILO_UNSUPPORTED_OPCODE`
Unsupported opcode was sent to device

enumerator HAILO_USER_MODE_RATE_LIMITER_NOT_SUPPORTED
User mode rate limiter not supported on platform

enumerator HAILO_RATE_LIMIT_MAXIMUM_BANDWIDTH_EXCEEDED
Rate limit exceeded HAILO_DEFAULT_MAX_ETHERNET_BANDWIDTH_BYTES_PER_SEC

enumerator HAILO_ANSI_TO_UTF16_CONVERSION_FAILED
Failed converting ANSI string to UNICODE

enumerator HAILO_UTF16_TO_ANSI_CONVERSION_FAILED
Failed converting UNICODE string to ANSI

enumerator HAILO_UNEXPECTED_INTERFACE_INFO_FAILURE
Failed retrieving interface info

enumerator HAILO_UNEXPECTED_ARP_TABLE_FAILURE
Failed retrieving arp table

enumerator HAILO_MAC_ADDRESS_NOT_FOUND
MAC address not found in the arp table

enumerator HAILO_NO_IPV4_INTERFACES_FOUND
No interfaces found with an IPv4 address

enumerator HAILO_SHUTDOWN_EVENT_SIGNED
A shutdown event has been signaled

enumerator HAILO_THREAD_ALREADY_ACTIVATED
The given thread has already been activated

enumerator HAILO_THREAD_NOT_ACTIVATED
The given thread has not been activated

enumerator HAILO_THREAD_NOT_JOINABLE
The given thread is not joinable

enumerator HAILO_NOT_FOUND
Could not find element

enumerator HAILO_COMMUNICATION_CLOSED
The communication between endpoints is closed

enumerator HAILO_STREAM_ABORT
Stream recv/send was aborted

enumerator HAILO_DRIVER_NOT_INSTALLED
Driver is not installed/running on the system.

enumerator HAILO_NOT_AVAILABLE
Component is not available

enumerator HAILO_TRAFFIC_CONTROL_FAILURE
Traffic control failure

enumerator HAILO_INVALID_SECOND_STAGE
Second stage bin is invalid

enumerator HAILO_INVALID_PIPELINE
Pipeline is invalid

enumerator HAILO_NETWORK_GROUP_NOT_ACTIVATED
Network group is not activated

enumerator HAILO_VSTREAM_PIPELINE_NOT_ACTIVATED
VStream pipeline is not activated

enumerator HAILO_OUT_OF_FW_MEMORY
Cannot allocate more memory at fw

enumerator HAILO_STREAM_NOT_ACTIVATED
Stream is not activated

enumerator HAILO_DEVICE_IN_USE
The device is already in use

enumerator HAILO_OUT_OF_PHYSICAL_DEVICES
There are not enough physical devices

enumerator HAILO_INVALID_DEVICE_ARCHITECTURE
Invalid device architecture

enumerator HAILO_INVALID_DRIVER_VERSION
Invalid driver version

enumerator HAILO_RPC_FAILED
RPC failed

enumerator HAILO_INVALID_SERVICE_VERSION
Invalid service version

enumerator HAILO_NOT_SUPPORTED
Not supported operation

enumerator HAILO_NMS_BURST_INVALID_DATA
Invalid data in NMS burst

enumerator HAILO_OUT_OF_HOST_CMA_MEMORY
Cannot allocate more CMA memory at host

enumerator HAILO_QUEUE_IS_FULL
Cannot push more items into the queue

enumerator HAILO_DMA_MAPPING_ALREADY_EXISTS
DMA mapping already exists

enumerator HAILO_CANT_MEET_BUFFER_REQUIREMENTS
can't meet buffer requirements

enumerator HAILO_DRIVER_INVALID_RESPONSE

Driver returned invalid response. Make sure the driver version is the same as libhailort

enumerator HAILO_DRIVER_INVALID_IOCTL

Driver cannot handle ioctl. Can happen on libhailort vs driver version mismatch or when ioctl function is not supported

enumerator HAILO_DRIVER_TIMEOUT

Driver operation returned a timeout. Device reset may be required.

enumerator HAILO_DRIVER_INTERRUPTED

Driver operation interrupted by system request (i.e can happen on application exit)

enumerator HAILO_CONNECTION_REFUSED

Connection was refused by other side

enumerator HAILO_DRIVER_WAIT_CANCELED

Driver operation was canceled

enumerator HAILO_HEF_FILE_CORRUPTED

HEF file is corrupted

enumerator HAILO_HEF_NOT_SUPPORTED

HEF file is not supported. Make sure the DFC version is compatible.

enumerator HAILO_HEF_NOT_COMPATIBLE_WITH_DEVICE

HEF file is not compatible with device.

enumerator HAILO_STATUS_COUNT

Must be last!

enumerator HAILO_STATUS_MAX_ENUM

Max enum value to maintain ABI Integrity

enum hailo_dvm_options_e

Enum that represents the type of devices that would be measured

Values:

enumerator HAILO_DVM_OPTIONS_VDD_CORE

VDD_CORE DVM

enumerator HAILO_DVM_OPTIONS_VDD_IO

VDD_IO DVM

enumerator HAILO_DVM_OPTIONS_MIPI_AVDD

MIPI_AVDD DVM

enumerator HAILO_DVM_OPTIONS_MIPI_AVDD_H

MIPI_AVDD_H DVM

enumerator HAILO_DVM_OPTIONS_USB_AVDD_IO

USB_AVDD_IO DVM

enumerator HAILO_DVM_OPTIONS_VDD_TOP

VDD_TOP DVM

enumerator HAILO_DVM_OPTIONS_USB_AVDD_IO_HV
USB_AVDD_IO_HV DVM

enumerator HAILO_DVM_OPTIONS_AVDD_H
AVDD_H DVM

enumerator HAILO_DVM_OPTIONS_SDIO_VDD_IO
SDIO_VDD_IO DVM

enumerator HAILO_DVM_OPTIONS_OVERCURRENT_PROTECTION
OVERCURRENT_PROTECTION DVM

enumerator HAILO_DVM_OPTIONS_COUNT
Must be last!

enumerator HAILO_DVM_OPTIONS_AUTO
Select the default DVM option according to the supported features

enumerator HAILO_DVM_OPTIONS_MAX_ENUM
Max enum value to maintain ABI Integrity

enum hailo_power_measurement_types_e
Enum that represents what would be measured on the selected device

Values:

enumerator HAILO_POWER_MEASUREMENT_TYPES__SHUNT_VOLTAGE
SHUNT_VOLTAGE measurement type, measured in mV

enumerator HAILO_POWER_MEASUREMENT_TYPES__BUS_VOLTAGE
BUS_VOLTAGE measurement type, measured in mV

enumerator HAILO_POWER_MEASUREMENT_TYPES__POWER
POWER measurement type, measured in W

enumerator HAILO_POWER_MEASUREMENT_TYPES__CURRENT
CURRENT measurement type, measured in mA

enumerator HAILO_POWER_MEASUREMENT_TYPES__COUNT
Must be last!

enumerator HAILO_POWER_MEASUREMENT_TYPES__AUTO
Select the default measurement type according to the supported features

enumerator HAILO_POWER_MEASUREMENT_TYPES__MAX_ENUM
Max enum value to maintain ABI Integrity

enum hailo_sampling_period_e
Enum that represents all the bit options and related conversion times for each bit setting for Bus Voltage and Shunt Voltage

Values:

enumerator HAILO_SAMPLING_PERIOD_140US

enumerator HAILO_SAMPLING_PERIOD_204US

enumerator HAILO_SAMPLING_PERIOD_332US

```

enumerator HAILO_SAMPLING_PERIOD_588US
enumerator HAILO_SAMPLING_PERIOD_1100US
enumerator HAILO_SAMPLING_PERIOD_2116US
enumerator HAILO_SAMPLING_PERIOD_4156US
enumerator HAILO_SAMPLING_PERIOD_8244US
enumerator HAILO_SAMPLING_PERIOD_MAX_ENUM
    Max enum value to maintain ABI Integrity

```

enum `hailo_averaging_factor_e`

Enum that represents all the AVG bit settings and related number of averages for each bit setting

Values:

```

enumerator HAILO_AVERAGE_FACTOR_1
enumerator HAILO_AVERAGE_FACTOR_4
enumerator HAILO_AVERAGE_FACTOR_16
enumerator HAILO_AVERAGE_FACTOR_64
enumerator HAILO_AVERAGE_FACTOR_128
enumerator HAILO_AVERAGE_FACTOR_256
enumerator HAILO_AVERAGE_FACTOR_512
enumerator HAILO_AVERAGE_FACTOR_1024
enumerator HAILO_AVERAGE_FACTOR_MAX_ENUM
    Max enum value to maintain ABI Integrity

```

enum `hailo_measurement_buffer_index_e`

Enum that represents buffers on the device for power measurements storing

Values:

```

enumerator HAILO_MEASUREMENT_BUFFER_INDEX_0
enumerator HAILO_MEASUREMENT_BUFFER_INDEX_1
enumerator HAILO_MEASUREMENT_BUFFER_INDEX_2
enumerator HAILO_MEASUREMENT_BUFFER_INDEX_3
enumerator HAILO_MEASUREMENT_BUFFER_INDEX_MAX_ENUM
    Max enum value to maintain ABI Integrity

```

enum `hailo_device_type_t`

Hailo device type

Values:

```

enumerator HAILO_DEVICE_TYPE_PCIE
enumerator HAILO_DEVICE_TYPE_ETH
enumerator HAILO_DEVICE_TYPE_INTEGRATED
enumerator HAILO_DEVICE_TYPE_MAX_ENUM
    Max enum value to maintain ABI Integrity

```

enum hailo_scheduling_algorithm_e
Scheduler algorithm

Values:

enumerator HAILO_SCHEDULING_ALGORITHM_NONE
Scheduling disabled

enumerator HAILO_SCHEDULING_ALGORITHM_ROUND_ROBIN
Round Robin

enumerator HAILO_SCHEDULING_ALGORITHM_MAX_ENUM
Max enum value to maintain ABI Integrity

enum hailo_device_architecture_e
Device architecture

Values:

enumerator HAILO_ARCH_HAILO8_A0

enumerator HAILO_ARCH_HAILO8

enumerator HAILO_ARCH_HAILO8L

enumerator HAILO_ARCH_HAILO15H

enumerator HAILO_ARCH_HAILO15L

enumerator HAILO_ARCH_HAILO15M

enumerator HAILO_ARCH_HAILO10H

enumerator HAILO_ARCH_MARS

enumerator HAILO_ARCH_MAX_ENUM
Max enum value to maintain ABI Integrity

enum hailo_cpu_id_t
Values:

enumerator HAILO_CPU_ID_0

enumerator HAILO_CPU_ID_1

enumerator HAILO_CPU_ID_MAX_ENUM
Max enum value to maintain ABI Integrity

enum hailo_device_boot_source_t
Values:

enumerator HAILO_DEVICE_BOOT_SOURCE_INVALID

enumerator HAILO_DEVICE_BOOT_SOURCE_PCIE

enumerator HAILO_DEVICE_BOOT_SOURCE_FLASH

enumerator HAILO_DEVICE_BOOT_SOURCE_MAX
Max enum value to maintain ABI Integrity

enum hailo_endianness_t
Endianness (byte order)

Values:

enumerator HAILO_BIG_ENDIAN

enumerator HAILO_LITTLE_ENDIAN

enumerator HAILO_ENDIANNESSESS_MAX_ENUM
Max enum value to maintain ABI Integrity

enum hailo_format_type_t
Data format types

Values:

enumerator HAILO_FORMAT_TYPE_AUTO
Chosen automatically to match the format expected by the device, usually UINT8. Can be checked using [hailo_stream_info_t](#) format.type.

enumerator HAILO_FORMAT_TYPE_UINT8
Data format type uint8_t - 1 byte per item, host/device side

enumerator HAILO_FORMAT_TYPE_UINT16
Data format type uint16_t - 2 bytes per item, host/device side

enumerator HAILO_FORMAT_TYPE_FLOAT32
Data format type float32_t - used only on host side (Translated in the quantization process)

enumerator HAILO_FORMAT_TYPE_MAX_ENUM
Max enum value to maintain ABI Integrity

enum hailo_format_order_t
Data format orders, i.e. how the rows, columns and features are ordered:

- N: Number of images in the batch
- H: Height of the image
- W: Width of the image
- C: Number of channels of the image (e.g. 3 for RGB, 1 for grayscale...)

Values:

enumerator HAILO_FORMAT_ORDER_AUTO
Chosen automatically to match the format expected by the device.

enumerator HAILO_FORMAT_ORDER_NHWC

- Host side: [N, H, W, C]
- Device side: [N, H, W, C], where width is padded to 8 bytes

enumerator HAILO_FORMAT_ORDER_NHCW

- Not used for host side
- Device side: [N, H, C, W], where width is padded to 8 bytes

enumerator HAILO_FORMAT_ORDER_FCR
FCR means first channels (features) are sent to HW:

- Host side: [N, H, W, C]
- Device side: [N, H, W, C]:
 - Input - channels are expected to be aligned to 8 bytes

- Output - width is padded to 8 bytes

enumerator `HAILO_FORMAT_ORDER_F8CR`

F8CR means first 8-channels X width are sent to HW:

- Host side: [N, H, W, C]
- Device side: [N, H, W, 8C], where channels are padded to 8 elements:
- ROW1:
 - W X 8C₁, W X 8C₂, ... , W X 8C_n
- ROW2:
 - W X 8C₁, W X 8C₂, ... , W X 8C_n ...

enumerator `HAILO_FORMAT_ORDER_NHW`

Output format of argmax layer:

- Host side: [N, H, W, 1]
- Device side: [N, H, W, 1], where width is padded to 8 bytes

enumerator `HAILO_FORMAT_ORDER_NC`

Channels only:

- Host side: [N,C]
- Device side: [N, C], where channels are padded to 8 bytes

enumerator `HAILO_FORMAT_ORDER_BAYER_RGB`

Bayer format:

- Host side: [N, H, W, 1]
- Device side: [N, H, W, 1], where width is padded to 8 bytes

enumerator `HAILO_FORMAT_ORDER_12_BIT_BAYER_RGB`

Bayer format, same as [HAILO_FORMAT_ORDER_BAYER_RGB](#) where Channel is 12 bit

enumerator `HAILO_FORMAT_ORDER_HAILO_NMS`

Deprecated. Should use `HAILO_FORMAT_ORDER_HAILO_NMS_BY_CLASS`, `HAILO_FORMAT_ORDER_HAILO_NMS_BY_SCORE` (user formats) or `HAILO_FORMAT_ORDER_HAILO_NMS_ON_CHIP` (device format) instead.

enumerator `HAILO_FORMAT_ORDER_RGB888`

- Not used for host side
- Device side: [N, H, W, C], where channels are 4 (RGB + 1 padded zero byte) and width is padded to 8 elements

enumerator `HAILO_FORMAT_ORDER_NCHW`

- Host side: [N, C, H, W]
- Not used for device side

enumerator `HAILO_FORMAT_ORDER_YUY2`

YUV format, encoding 2 pixels in 32 bits [Y0, U0, Y1, V0] represents [Y0, U0, V0], [Y1, U0, V0]

- Host side: [Y0, U0, Y1, V0]
- Device side: [Y0, U0, Y1, V0]

enumerator `HAILO_FORMAT_ORDER_NV12`

YUV format, encoding 8 pixels in 96 bits [Y0, Y1, Y2, Y3, Y4, Y5, Y6, Y7, U0, V0, U1, V1] represents [Y0, U0, V0], [Y1, U0, V0], [Y2, U0, V0], [Y3, U0, V0], [Y4, U1, V1], [Y5, U1, V1], [Y6, U1, V1], [Y7, U1, V1]

- Not used for device side

enumerator `HAILO_FORMAT_ORDER_NV21`

YUV format, encoding 8 pixels in 96 bits [Y0, Y1, Y2, Y3, Y4, Y5, Y6, Y7, V0, U0, V1, U1] represents [Y0, V0, U0], [Y1, V0, U0], [Y2, V0, U0], [Y3, V0, U0], [Y4, V1, U1], [Y5, V1, U1], [Y6, V1, U1], [Y7, V1, U1]

- Not used for device side

enumerator `HAILO_FORMAT_ORDER_HAILO_YYUV`

Internal implementation for `HAILO_FORMAT_ORDER_NV12` format [Y0, Y1, Y2, Y3, Y4, Y5, Y6, Y7, U0, V0, U1, V1] is represented by [Y0, Y1, Y2, Y3, U0, V0, Y4, Y5, Y6, Y7, U1, V1]

- Not used for host side

enumerator `HAILO_FORMAT_ORDER_HAILO_YYVU`

Internal implementation for `HAILO_FORMAT_ORDER_NV21` format [Y0, Y1, Y2, Y3, Y4, Y5, Y6, Y7, V0, U0, V1, U1] is represented by [Y0, Y1, Y2, Y3, V0, U0, Y4, Y5, Y6, Y7, V1, U1]

- Not used for host side

enumerator `HAILO_FORMAT_ORDER_RGB4`

RGB, where every row is padded to 4.

- Host side: [N, H, W, C], where width*channels are padded to 4.
- Not used for device side

enumerator `HAILO_FORMAT_ORDER_I420`

YUV format, encoding 8 pixels in 96 bits [Y0, Y1, Y2, Y3, Y4, Y5, Y6, Y7, U0, U1, V0, V1] represents [Y0, U0, V0], [Y1, U0, V0], [Y2, U0, V0], [Y3, U0, V0], [Y4, U1, V1], [Y5, U1, V1], [Y6, U1, V1], [Y7, U1, V1]

- Not used for device side

enumerator `HAILO_FORMAT_ORDER_HAILO_YYYYUV`

Internal implementation for `HAILO_FORMAT_ORDER_I420` format [Y0, Y1, Y2, Y3, Y4, Y5, Y6, Y7, U0, U1, V0, V1] is represented by [Y0, Y1, Y2, Y3, U0, V0, Y4, Y5, Y6, Y7, U1, V1]

- Not used for host side

enumerator `HAILO_FORMAT_ORDER_HAILO_NMS_WITH_BYTE_MASK`

NMS_WITH_BYTE_MASK format

- Host side

```
struct (packed) {
    uint16_t detections_count;
    hailo_detection_with_byte_mask_t[detections_count];
};
```

The host format type supported [HAILO_FORMAT_TYPE_FLOAT32](#).

- Not used for device side

enumerator `HAILO_FORMAT_ORDER_HAILO_NMS_ON_CHIP`

NMS bbox

- Device side
Result of NMS layer on chip (Internal implementation)
- Not used for host side

enumerator HAILO_FORMAT_ORDER_HAILO_NMS_BY_CLASS

NMS bbox

- Host side
For each class (*hailo_nms_shape_t.number_of_classes*), the layout is

```
struct (packed) {
    float32_t bbox_count;
    hailo_bbox_float32_t bbox[bbox_count];
};
```

Maximum amount of bboxes per class is `::hailo_nms_shape_t.max_bboxes_per_class`.

- Not used for device side

enumerator HAILO_FORMAT_ORDER_HAILO_NMS_BY_SCORE

NMS bbox

- Host side
For all classes the layout is

```
struct (packed) {
    uint16_t bbox_count;
    hailo_detection_t bbox[bbox_count];
};
```

Maximum amount of bboxes is `::hailo_nms_shape_t.max_bboxes_total`.
It is possible to use `::hailo_detections_t` to parse the data.

- Not used for device side

enumerator HAILO_FORMAT_ORDER_MAX_ENUM

Max enum value to maintain ABI Integrity

enum hailo_format_flags_t

Data format flags

Values:

enumerator HAILO_FORMAT_FLAGS_NONE

enumerator HAILO_FORMAT_FLAGS_QUANTIZED

If not set, HailoRT performs the quantization (scaling) step. If set:

- Input data: HailoRT assumes that the data is already quantized (scaled) by the user, so it does not perform the quantization (scaling) step.

- Output data: The data will be returned to the user without rescaling (i.e., the data won't be rescaled by HailoRT).

Note: This flag is deprecated and its usage is ignored. Determine whether to quantize (or de-quantize) the data will be decided by the src-data and dst-data types.

enumerator HAILO_FORMAT_FLAGS_TRANSPOSED

If set, the frame height/width are transposed. Supported orders:

- [HAILO_FORMAT_ORDER_NHWC](#)
- [HAILO_FORMAT_ORDER_NHW](#)
- [HAILO_FORMAT_ORDER_BAYER_RGB](#)
- [HAILO_FORMAT_ORDER_12_BIT_BAYER_RGB](#)
- [HAILO_FORMAT_ORDER_FCR](#)
- [HAILO_FORMAT_ORDER_F8CR](#)

When set on host side, [hailo_stream_info_t](#) shape of the stream will be a transposed version of the host buffer (The height and width will be swapped)

enumerator HAILO_FORMAT_FLAGS_MAX_ENUM

Max enum value to maintain ABI Integrity

enum hailo_stream_transform_mode_t

Indicates how transformations on the data should be done

Values:

enumerator HAILO_STREAM_NO_TRANSFORM

The vstream will not run the transformation (The data will be in hw format)

enumerator HAILO_STREAM_TRANSFORM_COPY

The transformation process will be part of the vstream send/recv (The data will be in host format).

enumerator HAILO_STREAM_MAX_ENUM

Max enum value to maintain ABI Integrity

enum hailo_stream_direction_t

Stream direction - host to device or device to host

Values:

enumerator HAILO_H2D_STREAM

enumerator HAILO_D2H_STREAM

enumerator HAILO_STREAM_DIRECTION_MAX_ENUM

Max enum value to maintain ABI Integrity

enum hailo_stream_flags_t

Stream flags

Values:

enumerator HAILO_STREAM_FLAGS_NONE

No flags

enumerator HAILO_STREAM_FLAGS_ASYNC
Async stream

enumerator HAILO_STREAM_FLAGS_MAX_ENUM
Max enum value to maintain ABI Integrity

enum hailo_dma_buffer_direction_t
Hailo dma buffer direction

Values:

enumerator HAILO_DMA_BUFFER_DIRECTION_H2D
Buffers sent from the host (H) to the device (D). Used for input streams

enumerator HAILO_DMA_BUFFER_DIRECTION_D2H
Buffers received from the device (D) to the host (H). Used for output streams

enumerator HAILO_DMA_BUFFER_DIRECTION_BOTH
Buffers can be used both send to the device and received from the device

enumerator HAILO_DMA_BUFFER_DIRECTION_MAX_ENUM
Max enum value to maintain ABI Integrity

enum hailo_buffer_flags_t
Hailo buffer flags

Values:

enumerator HAILO_BUFFER_FLAGS_NONE
No flags - heap allocated buffer

enumerator HAILO_BUFFER_FLAGS_DMA
Buffer is mapped to DMA (will be page aligned implicitly)

enumerator HAILO_BUFFER_FLAGS_CONTINUOUS
Buffer is physically continuous (will be page aligned implicitly)

enumerator HAILO_BUFFER_FLAGS_SHARED_MEMORY
Buffer is shared memory (will be page aligned implicitly)

enumerator HAILO_BUFFER_FLAGS_MAX_ENUM
Max enum value to maintain ABI Integrity

enum hailo_mipi_pixels_per_clock_t
Indicates amount of pixels per clock on a MIPI stream

Values:

enumerator HAILO_MIPI_PIXELS_PER_CLOCK_1

enumerator HAILO_MIPI_PIXELS_PER_CLOCK_2

enumerator HAILO_MIPI_PIXELS_PER_CLOCK_4

enumerator HAILO_MIPI_PIXELS_PER_CLOCK_MAX_ENUM
Max enum value to maintain ABI Integrity

enum hailo_mipi_clock_selection_t
Indicates Range of MIPI clock selection for a MIPI stream

Values:

```

enumerator HAILO_MIPI_CLOCK_SELECTION_80_TO_100_MBPS
enumerator HAILO_MIPI_CLOCK_SELECTION_100_TO_120_MBPS
enumerator HAILO_MIPI_CLOCK_SELECTION_120_TO_160_MBPS
enumerator HAILO_MIPI_CLOCK_SELECTION_160_TO_200_MBPS
enumerator HAILO_MIPI_CLOCK_SELECTION_200_TO_240_MBPS
enumerator HAILO_MIPI_CLOCK_SELECTION_240_TO_280_MBPS
enumerator HAILO_MIPI_CLOCK_SELECTION_280_TO_320_MBPS
enumerator HAILO_MIPI_CLOCK_SELECTION_320_TO_360_MBPS
enumerator HAILO_MIPI_CLOCK_SELECTION_360_TO_400_MBPS
enumerator HAILO_MIPI_CLOCK_SELECTION_400_TO_480_MBPS
enumerator HAILO_MIPI_CLOCK_SELECTION_480_TO_560_MBPS
enumerator HAILO_MIPI_CLOCK_SELECTION_560_TO_640_MBPS
enumerator HAILO_MIPI_CLOCK_SELECTION_640_TO_720_MBPS
enumerator HAILO_MIPI_CLOCK_SELECTION_720_TO_800_MBPS
enumerator HAILO_MIPI_CLOCK_SELECTION_800_TO_880_MBPS
enumerator HAILO_MIPI_CLOCK_SELECTION_880_TO_1040_MBPS
enumerator HAILO_MIPI_CLOCK_SELECTION_1040_TO_1200_MBPS
enumerator HAILO_MIPI_CLOCK_SELECTION_1200_TO_1350_MBPS
enumerator HAILO_MIPI_CLOCK_SELECTION_1350_TO_1500_MBPS
enumerator HAILO_MIPI_CLOCK_SELECTION_1500_TO_1750_MBPS
enumerator HAILO_MIPI_CLOCK_SELECTION_1750_TO_2000_MBPS
enumerator HAILO_MIPI_CLOCK_SELECTION_2000_TO_2250_MBPS
enumerator HAILO_MIPI_CLOCK_SELECTION_2250_TO_2500_MBPS
enumerator HAILO_MIPI_CLOCK_SELECTION_AUTOMATIC
    The clock selection is calculated from the data rate.

```

```

enumerator HAILO_MIPI_CLOCK_SELECTION_MAX_ENUM
    Max enum value to maintain ABI Integrity

```

```

enum hailo_mipi_data_type_rx_t
    Indicates MIPI Rx data type

```

Values:

```

enumerator HAILO_MIPI_RX_TYPE_RGB_444
enumerator HAILO_MIPI_RX_TYPE_RGB_555
enumerator HAILO_MIPI_RX_TYPE_RGB_565
enumerator HAILO_MIPI_RX_TYPE_RGB_666
enumerator HAILO_MIPI_RX_TYPE_RGB_888
enumerator HAILO_MIPI_RX_TYPE_RAW_6
enumerator HAILO_MIPI_RX_TYPE_RAW_7

```

```

enumerator HAILO_MIPI_RX_TYPE_RAW_8
enumerator HAILO_MIPI_RX_TYPE_RAW_10
enumerator HAILO_MIPI_RX_TYPE_RAW_12
enumerator HAILO_MIPI_RX_TYPE_RAW_14
enumerator HAILO_MIPI_RX_TYPE_MAX_ENUM
    Max enum value to maintain ABI Integrity

```

```

enum hailo_mipi_isp_image_in_order_t
    Indicates ISP input bayer pixel order

```

Values:

```

enumerator HAILO_MIPI_ISP_IMG_IN_ORDER_B_FIRST
enumerator HAILO_MIPI_ISP_IMG_IN_ORDER_GB_FIRST
enumerator HAILO_MIPI_ISP_IMG_IN_ORDER_GR_FIRST
enumerator HAILO_MIPI_ISP_IMG_IN_ORDER_R_FIRST
enumerator HAILO_MIPI_ISP_IMG_IN_ORDER_MAX_ENUM
    Max enum value to maintain ABI Integrity

```

```

enum hailo_mipi_isp_image_out_data_type_t
    Indicates ISP output data type

```

Values:

```

enumerator HAILO_MIPI_IMG_OUT_DATA_TYPE_RGB_888
enumerator HAILO_MIPI_IMG_OUT_DATA_TYPE_YUV_422
enumerator HAILO_MIPI_IMG_OUT_DATA_TYPE_MAX_ENUM
    Max enum value to maintain ABI Integrity

```

```

enum hailo_mipi_isp_light_frequency_t
    Values:

```

```

enumerator HAILO_MIPI_ISP_LIGHT_FREQUENCY_60HZ
enumerator HAILO_MIPI_ISP_LIGHT_FREQUENCY_50HZ
enumerator ISP_LIGHT_FREQUENCY_MAX_ENUM
    Max enum value to maintain ABI Integrity

```

```

enum hailo_stream_interface_t
    Values:

```

```

enumerator HAILO_STREAM_INTERFACE_PCIE
enumerator HAILO_STREAM_INTERFACE_ETH
enumerator HAILO_STREAM_INTERFACE_MIPI
enumerator HAILO_STREAM_INTERFACE_INTEGRATED
enumerator HAILO_STREAM_INTERFACE_MAX_ENUM
    Max enum value to maintain ABI Integrity

```

```

enum hailo_vstream_stats_flags_t
    Virtual stream statistics flags

```

Values:

enumerator HAILO_VSTREAM_STATS_NONE
No stats

enumerator HAILO_VSTREAM_STATS_MEASURE_FPS
Measure vstream FPS

enumerator HAILO_VSTREAM_STATS_MEASURE_LATENCY
Measure vstream latency

enumerator HAILO_VSTREAM_STATS_MAX_ENUM
Max enum value to maintain ABI Integrity

enum hailo_pipeline_elem_stats_flags_t
Pipeline element statistics flags

Values:

enumerator HAILO_PIPELINE_ELEM_STATS_NONE
No stats

enumerator HAILO_PIPELINE_ELEM_STATS_MEASURE_FPS
Measure element FPS

enumerator HAILO_PIPELINE_ELEM_STATS_MEASURE_LATENCY
Measure element latency

enumerator HAILO_PIPELINE_ELEM_STATS_MEASURE_QUEUE_SIZE
Measure element queue size

enumerator HAILO_PIPELINE_ELEM_STATS_MAX_ENUM
Max enum value to maintain ABI Integrity

enum hailo_pix_buffer_memory_type_t

Values:

enumerator HAILO_PIX_BUFFER_MEMORY_TYPE_USERPTR

enumerator HAILO_PIX_BUFFER_MEMORY_TYPE_DMABUF

enum hailo_nms_burst_type_t

Values:

enumerator HAILO_BURST_TYPE_H8_BBOX

enumerator HAILO_BURST_TYPE_H15_BBOX

enumerator HAILO_BURST_TYPE_H8_PER_CLASS

enumerator HAILO_BURST_TYPE_H15_PER_CLASS

enumerator HAILO_BURST_TYPE_H15_PER_FRAME

enumerator HAILO_BURST_TYPE_COUNT

enum hailo_power_mode_t

Power modes

Values:

enumerator HAILO_POWER_MODE_PERFORMANCE

enumerator HAILO_POWER_MODE_ULTRA_PERFORMANCE

enumerator HAILO_POWER_MODE_MAX_ENUM
Max enum value to maintain ABI Integrity

enum hailo_latency_measurement_flags_t
Latency measurement flags

Values:

enumerator HAILO_LATENCY_NONE

enumerator HAILO_LATENCY_MEASURE

enumerator HAILO_LATENCY_CLEAR_AFTER_GET

enumerator HAILO_LATENCY_MAX_ENUM
Max enum value to maintain ABI Integrity

enum hailo_notification_id_t
Notification IDs and structures section start Notification IDs, for each notification, one of the [hailo_notification_message_parameters_t](#) union will be set.

Values:

enumerator HAILO_NOTIFICATION_ID_ETHERNET_RX_ERROR
Matches [hailo_notification_message_parameters_t::rx_error_notification](#).

enumerator HAILO_NOTIFICATION_ID_HEALTH_MONITOR_TEMPERATURE_ALARM
Matches [hailo_notification_message_parameters_t::health_monitor_temperature_alarm_notification](#)

enumerator HAILO_NOTIFICATION_ID_HEALTH_MONITOR_DATAFLOW_SHUTDOWN
Matches [hailo_notification_message_parameters_t::health_monitor_dataflow_shutdown_notification](#)

enumerator HAILO_NOTIFICATION_ID_HEALTH_MONITOR_OVERCURRENT_ALARM
Matches [hailo_notification_message_parameters_t::health_monitor_overcurrent_alert_notification](#)

enumerator HAILO_NOTIFICATION_ID_LCU_ECC_CORRECTABLE_ERROR
Matches [hailo_notification_message_parameters_t::health_monitor_lcu_ecc_error_notification](#)

enumerator HAILO_NOTIFICATION_ID_LCU_ECC_UNCORRECTABLE_ERROR
Matches [hailo_notification_message_parameters_t::health_monitor_lcu_ecc_error_notification](#)

enumerator HAILO_NOTIFICATION_ID_CPU_ECC_ERROR
Matches [hailo_notification_message_parameters_t::health_monitor_cpu_ecc_notification](#)

enumerator HAILO_NOTIFICATION_ID_CPU_ECC_FATAL
Matches [hailo_notification_message_parameters_t::health_monitor_cpu_ecc_notification](#)

enumerator HAILO_NOTIFICATION_ID_DEBUG
Matches [hailo_notification_message_parameters_t::debug_notification](#)

enumerator HAILO_NOTIFICATION_ID_CONTEXT_SWITCH_BREAKPOINT_REACHED
Matches [hailo_notification_message_parameters_t::context_switch_breakpoint_reached_notification](#)

enumerator HAILO_NOTIFICATION_ID_HEALTH_MONITOR_CLOCK_CHANGED_EVENT
Matches [hailo_notification_message_parameters_t::health_monitor_clock_changed_notification](#)

enumerator HAILO_NOTIFICATION_ID_HW_INFER_MANAGER_INFER_DONE
Matches `hailo_notification_message_parameters_t::hailo_hw_infer_manager_infer_done_notification`

enumerator HAILO_NOTIFICATION_ID_CONTEXT_SWITCH_RUN_TIME_ERROR_EVENT
Matches `hailo_notification_message_parameters_t::context_switch_run_time_error`

enumerator HAILO_NOTIFICATION_ID_START_UPDATE_CACHE_OFFSET
Matched `hailo_notification_message_parameters_t::start_update_cache_offset_notification`

enumerator HAILO_NOTIFICATION_ID_COUNT
Must be last!

enumerator HAILO_NOTIFICATION_ID_MAX_ENUM
Max enum value to maintain ABI Integrity

enum `hailo_temperature_protection_temperature_zone_t`
Values:

enumerator HAILO_TEMPERATURE_PROTECTION_TEMPERATURE_ZONE__GREEN

enumerator HAILO_TEMPERATURE_PROTECTION_TEMPERATURE_ZONE__ORANGE

enumerator HAILO_TEMPERATURE_PROTECTION_TEMPERATURE_ZONE__RED

enum `hailo_overcurrent_protection_overcurrent_zone_t`
Values:

enumerator HAILO_OVERCURRENT_PROTECTION_OVERCURRENT_ZONE__GREEN

enumerator HAILO_OVERCURRENT_PROTECTION_OVERCURRENT_ZONE__RED

enum `hailo_reset_device_mode_t`
Hailo device reset modes

Values:

enumerator HAILO_RESET_DEVICE_MODE_CHIP

enumerator HAILO_RESET_DEVICE_MODE_NN_CORE

enumerator HAILO_RESET_DEVICE_MODE_SOFT

enumerator HAILO_RESET_DEVICE_MODE_FORCED_SOFT

enumerator HAILO_RESET_DEVICE_MODE_MAX_ENUM

enum `hailo_watchdog_mode_t`
Values:

enumerator HAILO_WATCHDOG_MODE_HW_SW

enumerator HAILO_WATCHDOG_MODE_HW_ONLY

enumerator HAILO_WATCHDOG_MODE_MAX_ENUM

enum `hailo_sensor_types_t`
Values:

enumerator HAILO_SENSOR_TYPES_GENERIC

enumerator HAILO_SENSOR_TYPES_ONSEMI_AR0220AT

enumerator HAILO_SENSOR_TYPES_RASPICAM

enumerator HAILO_SENSOR_TYPES_ONSEMI_AS0149AT

```
enumerator HAILO_SENSOR_TYPES_HAILO8_ISP
```

```
enumerator HAILO_SENSOR_TYPES_MAX_ENUM  
Max enum value to maintain ABI Integrity
```

```
enum hailo_fw_logger_interface_t  
Values:
```

```
enumerator HAILO_FW_LOGGER_INTERFACE_PCIE
```

```
enumerator HAILO_FW_LOGGER_INTERFACE_UART
```

```
enumerator HAILO_FW_LOGGER_INTERFACE_MAX_ENUM  
Max enum value to maintain ABI Integrity
```

```
enum hailo_fw_logger_level_t  
Values:
```

```
enumerator HAILO_FW_LOGGER_LEVEL_TRACE
```

```
enumerator HAILO_FW_LOGGER_LEVEL_DEBUG
```

```
enumerator HAILO_FW_LOGGER_LEVEL_INFO
```

```
enumerator HAILO_FW_LOGGER_LEVEL_WARN
```

```
enumerator HAILO_FW_LOGGER_LEVEL_ERROR
```

```
enumerator HAILO_FW_LOGGER_LEVEL_FATAL
```

```
enumerator HAILO_FW_LOGGER_LEVEL_MAX_ENUM  
Max enum value to maintain ABI Integrity
```

```
typedef float float32_t
```

```
typedef double float64_t
```

```
typedef uint16_t nms_bbox_counter_t
```

```
typedef struct _hailo_device *hailo_device  
Represents the device (chip)
```

```
typedef struct _hailo_vdevice *hailo_vdevice  
Represents a virtual device which manages several physical devices
```

```
typedef struct _hailo_hef *hailo_hef  
Compiled HEF model that can be loaded to Hailo devices
```

```
typedef struct _hailo_input_stream *hailo_input_stream  
Input (host to device) stream representation
```

```
typedef struct _hailo_output_stream *hailo_output_stream  
Output (device to host) stream representation
```

```
typedef struct _hailo_configured_network_group *hailo_configured_network_group  
Loaded network_group that can be activated
```

```
typedef struct _hailo_activated_network_group *hailo_activated_network_group  
Activated network_group that can be used to send/receive data
```

```
typedef struct _hailo_input_transform_context *hailo_input_transform_context  
Object used for input stream transformation, store all necessary allocated buffers
```

```
typedef struct _hailo_output_transform_context *hailo_output_transform_context
    Object used for output stream transformation, store all necessary allocated buffers

typedef struct _hailo_output_demuxer *hailo_output_demuxer
    Object used to demux muxed stream

typedef struct _hailo_input_vstream *hailo_input_vstream
    Input virtual stream

typedef struct _hailo_output_vstream *hailo_output_vstream
    Output virtual stream

typedef enum hailo\_dvm\_options\_e hailo_dvm_options_t
    Enum that represents the type of devices that would be measured

typedef enum hailo\_power\_measurement\_types\_e hailo_power_measurement_types_t
    Enum that represents what would be measured on the selected device

typedef enum hailo\_sampling\_period\_e hailo_sampling_period_t
    Enum that represents all the bit options and related conversion times for each bit setting for Bus Voltage and Shunt Voltage

typedef enum hailo\_averaging\_factor\_e hailo_averaging_factor_t
    Enum that represents all the AVG bit settings and related number of averages for each bit setting

typedef enum hailo\_measurement\_buffer\_index\_e hailo_measurement_buffer_index_t
    Enum that represents buffers on the device for power measurements storing

typedef struct _hailo_scan_devices_params_t hailo_scan_devices_params_t
    Additional scan params, for future compatibility

typedef enum hailo\_scheduling\_algorithm\_e hailo_scheduling_algorithm_t
    Scheduler algorithm

typedef enum hailo\_device\_architecture\_e hailo_device_architecture_t
    Device architecture

typedef void (*hailo_stream_write_async_callback_t)(const
hailo\_stream\_write\_async\_completion\_info\_t *info)
    Async stream write complete callback prototype.

typedef void (*hailo_stream_read_async_callback_t)(const
hailo\_stream\_read\_async\_completion\_info\_t *info)
    Async stream read complete callback prototype.

typedef void (*hailo_notification_callback_t)(hailo\_device device, const hailo\_notification\_t *notification,
void *opaque)
    Notification IDs and structures section end A notification callback. See hailo\_set\_notification\_callback
```

Warning: Throwing exceptions in the callback is not supported!

Param device [in] The [hailo_device](#) that got the notification.

Param notification [in] The notification data.

Param opaque [in] User specific data.

```
hailo_status hailo_get_library_version(hailo_version_t *version)
```

Retrieves hailort library version.

Parameters *version* - [out] Will be filled with hailort library version.

Returns Upon success, returns *HAILO_SUCCESS*. Otherwise, returns a *hailo_status* error.

```
const char *hailo_get_status_message(hailo_status status)
```

Returns a string format of @ status.

Parameters *status* - [in] A *hailo_status* to be converted to string format.

Returns Upon success, returns @ status as a string format. Otherwise, returns *nullptr*.

HAILO_MAX_ENUM

HAILO_INFINITE

HAILO_DEFAULT_ETH_SCAN_TIMEOUT_MS

HAILO_DEFAULT_ETH_CONTROL_PORT

HAILO_DEFAULT_ETH_DEVICE_PORT

HAILO_DEFAULT_ETH_MAX_PAYLOAD_SIZE

HAILO_DEFAULT_ETH_MAX_NUMBER_OF_RETRIES

HAILO_ETH_ADDRESS_ANY

HAILO_ETH_PORT_ANY

HAILO_MAX_NAME_SIZE

HAILO_MAX_STREAM_NAME_SIZE

HAILO_MAX_BOARD_NAME_LENGTH

HAILO_MAX_DEVICE_ID_LENGTH

HAILO_MAX_SERIAL_NUMBER_LENGTH

HAILO_MAX_PART_NUMBER_LENGTH

HAILO_MAX_PRODUCT_NAME_LENGTH

HAILO_DEFAULT_INIT_SAMPLING_PERIOD_US

HAILO_DEFAULT_INIT_AVERAGING_FACTOR

HAILO_DEFAULT_BUFFERS_THRESHOLD

HAILO_DEFAULT_MAX_ETHERNET_BANDWIDTH_BYTES_PER_SEC

HAILO_MAX_STREAMS_COUNT

HAILO_DEFAULT_BATCH_SIZE

HAILO_MAX_NETWORK_GROUPS

HAILO_MAX_NETWORK_GROUP_NAME_SIZE

HAILO_MAX_NETWORK_NAME_SIZE

HAILO_MAX_NETWORKS_IN_NETWORK_GROUP

HAILO_PCIE_ANY_DOMAIN

HAILO_DEFAULT_VSTREAM_QUEUE_SIZE

HAILO_DEFAULT_VSTREAM_TIMEOUT_MS

HAILO_DEFAULT_ASYNC_INFER_TIMEOUT_MS

HAILO_DEFAULT_ASYNC_INFER_QUEUE_SIZE

```

HAILO_DEFAULT_DEVICE_COUNT
HAILO_SOC_ID_LENGTH
HAILO_ETH_MAC_LENGTH
HAILO_UNIT_LEVEL_TRACKING_BYTES_LENGTH
HAILO_SOC_PM_VALUES_BYTES_LENGTH
HAILO_GPIO_MASK_VALUES_LENGTH
HAILO_MAX_TEMPERATURE_THROTTLING_LEVELS_NUMBER
HAILO_UNIQUE_VDEVICE_GROUP_ID
HAILO_DEFAULT_VDEVICE_GROUP_ID
HAILO_SCHEDULER_PRIORITY_NORMAL
HAILO_SCHEDULER_PRIORITY_MAX
HAILO_SCHEDULER_PRIORITY_MIN
MAX_NUMBER_OF_PLANES
NUMBER_OF_PLANES_NV12_NV21
NUMBER_OF_PLANES_I420
HAILO_STATUS_VARIABLES
    HailoRT return codes

```

```

HAILO_STREAM_ABORTED_BY_USER
HAILO_DRIVER_FAIL
HAILO_PCIE_DRIVER_NOT_INSTALLED
HAILO_DEFAULT_TRANSFORM_PARAMS
HAILO_DEFAULT_SOCKADDR
HAILO_ETH_INPUT_STREAM_PARAMS_DEFAULT
HAILO_ETH_OUTPUT_STREAM_PARAMS_DEFAULT
HAILO_PCIE_STREAM_PARAMS_DEFAULT
HAILO_MIPI_INPUT_STREAM_PARAMS_DEFAULT
HAILO_ACTIVATE_NETWORK_GROUP_PARAMS_DEFAULT

```

```

struct hailo_version_t
    #include <hailort.h> HailoRT library version

```

Public Members

```

    uint32_t major
    uint32_t minor
    uint32_t revision

struct hailo_power_measurement_data_t
    #include <hailort.h> Data of the power measurement samples

```

Public Members

float32_t average_value
float32_t average_time_value_milliseconds
float32_t min_value
float32_t max_value
uint32_t total_number_of_samples

struct hailo_eth_device_info_t
#include <hailort.h> Ethernet device information

Public Members

struct sockaddr_in host_address
struct sockaddr_in device_address
uint32_t timeout_millis
uint8_t max_number_of_attempts
uint16_t max_payload_size

struct hailo_pcie_device_info_t
#include <hailort.h> PCIe device information

Public Members

uint32_t domain
uint32_t bus
uint32_t device
uint32_t func

struct hailo_device_id_t
#include <hailort.h> Hailo device ID string - BDF for PCIe devices, IP address for Ethernet devices.

Public Members

char id[(32)]

struct hailo_vdevice_params_t
#include <hailort.h> Virtual device parameters

Public Members

uint32_t device_count
Requested number of physical devices. if *device_ids* is not NULL represents the number of *hailo_device_id_t* in *device_ids*.

hailo_device_id_t *device_ids
Specific device ids to create the vdevice from. If NULL, the vdevice will try to occupy devices from the available pool.

hailo_scheduling_algorithm_t scheduling_algorithm
The scheduling algorithm to use for network group scheduling

const char *group_id
Key for using a shared VDevice. To create a unique VDevice, use HAILO_UNIQUE_VDEVICE_GROUP_ID

```
bool multi_process_service
    Flag specifies whether to create the VDevice in HailoRT service or not. Defaults to false
```

```
struct hailo_firmware_version_t
    #include <hailort.h> Hailo firmware version
```

Public Members

```
uint32_t major
uint32_t minor
uint32_t revision
```

```
struct hailo_device_identity_t
    #include <hailort.h> Hailo device identity
```

Public Members

```
uint32_t protocol_version
hailo\_firmware\_version\_t fw_version
uint32_t logger_version
uint8_t board_name_length
char board_name[(32)]
bool is_release
bool extended_context_switch_buffer
hailo\_device\_architecture\_t device_architecture
uint8_t serial_number_length
char serial_number[(16)]
uint8_t part_number_length
char part_number[(16)]
uint8_t product_name_length
char product_name[(42)]
```

```
struct hailo_core_information_t
```

Public Members

```
bool is_release
bool extended_context_switch_buffer
hailo\_firmware\_version\_t fw_version
```

```
struct hailo_device_supported_features_t
    #include <hailort.h> Hailo device supported features
```


Public Members

bool ethernet
Is ethernet supported

bool mipi
Is mipi supported

bool pcie
Is pcie supported

bool current_monitoring
Is current monitoring supported

bool mdio
Is current mdio supported

struct hailo_extended_device_information_t
#include <hailort.h> Hailo extended device information

Public Members

uint32_t neural_network_core_clock_rate
The core clock rate

[*hailo_device_supported_features_t*](#) supported_features
Hailo device supported features

[*hailo_device_boot_source_t*](#) boot_source
Device boot source

uint8_t soc_id[(32)]
SOC id

uint8_t lcs
Device lcs

uint8_t eth_mac_address[(6)]
Device Ethernet Mac address

uint8_t unit_level_tracking_id[(12)]
Hailo device unit level tracking id

uint8_t soc_pm_values[(24)]
Hailo device pm values

uint16_t gpio_mask
Hailo device GPIO mask values

struct hailo_i2c_slave_config_t
#include <hailort.h> I2C slave configuration

Public Members

[*hailo_endianness_t*](#) endianness

uint16_t slave_address

uint8_t register_address_size

uint8_t bus_index

bool should_hold_bus

struct hailo_fw_user_config_information_t
#include <hailort.h> Firmware user config information

Public Members

uint32_t version

uint32_t entry_count

uint32_t total_size

struct hailo_format_t
#include <hailort.h> Hailo data format

Public Members

[*hailo_format_type_t*](#) type

[*hailo_format_order_t*](#) order

[*hailo_format_flags_t*](#) flags

struct hailo_buffer_parameters_t
#include <hailort.h> Hailo buffer parameters

Public Members

[*hailo_buffer_flags_t*](#) flags

struct hailo_transform_params_t
#include <hailort.h> Input or output data transform parameters

Public Members

[*hailo_stream_transform_mode_t*](#) transform_mode

[*hailo_format_t*](#) user_buffer_format

struct hailo_demux_params_t
#include <hailort.h> Demuxer params

Public Members

uint8_t reserved

struct hailo_quant_info_t
#include <hailort.h> Quantization information. Property of [*hailo_stream_info_t*](#), [*hailo_vstream_info_t*](#).

Hailo devices require input data to be quantized/scaled before it is sent. Similarly, data outputted from the device needs to be 'de-quantized'/rescaled as well. Each input/output layer is assigned two floating point values that are parameters to an input/output transformation: qp_zp (zero_point) and qp_scale. These values are stored in the HEF.

- Input transformation: Input data is divided by qp_scale and then qp_zp is added to the result.
- Output transformation: qp_zp is subtracted from output data and then the result is multiplied by qp_scale.

Public Members

float32_t qp_zp
zero_point

float32_t qp_scale
scale

float32_t limvals_min
min limit value

float32_t limvals_max
max limit value

struct hailo_eth_input_stream_params_t
#include <hailort.h> Ethernet input stream (host to device) parameters

Public Members

struct sockaddr_in host_address

port_t device_port

bool is_sync_enabled

uint32_t frames_per_sync

uint16_t max_payload_size

uint32_t rate_limit_bytes_per_sec

Stream may be rate limited by setting this member to te desired rate other than zero. The limitation will only effect the corresponding stream (other network traffic won't be effected).

- On linux the "Traffic Control" tool will be used to limit the network rate (see `man tc`):
 - This will result in external processes being created at the creation and destruction of the stream
 - `sudo` privileges are required.
 - Alternatively, use the command line tool `hailortcli udp-rate-limiter`, which is also implemented using "Traffic Control". In this case this member must be set to zero.
- On Windows user-mode rate limiting (via a token-bucket) is used:
 - User-mode rate limiting is designed to consistently keep the stream at the desired rate, however fluctuations will occur. This member parameter provides an upper bound on the bandwidth at which the stream will operate.

uint32_t buffers_threshold

struct hailo_eth_output_stream_params_t
#include <hailort.h> Ethernet output stream (device to host) parameters

Public Members

struct sockaddr_in host_address

port_t device_port

bool is_sync_enabled

uint16_t max_payload_size

uint32_t buffers_threshold

struct hailo_pcie_input_stream_params_t
#include <hailort.h> PCIe input stream (host to device) parameters

Public Members

uint8_t reserved

struct hailo_pcie_output_stream_params_t
#include <hailort.h> PCIe output stream (device to host) parameters

Public Members

uint8_t reserved

struct hailo_mipi_common_params_t
#include <hailort.h> MIPI params

Public Members

uint16_t img_width_pixels

The width in pixels of the image that enter to the mipi CSI. The sensor output. When isp_enable and isp_crop_enable is false, is also the stream input.

uint16_t img_height_pixels

The height in pixels of the image that enter to the mipi CSI. The sensor output. When isp_enable and isp_crop_enable is false, is also the stream input.

[hailo_mipi_pixels_per_clock_t](#) pixels_per_clock

Number of pixels transmitted at each clock.

uint8_t number_of_lanes

Number of lanes to use.

[hailo_mipi_clock_selection_t](#) clock_selection

Selection of clock range that would be used. Setting [HAILO_MIPI_CLOCK_SELECTION_AUTOMATIC](#) means that the clock selection is calculated from the data rate.

uint8_t virtual_channel_index

The virtual channel index of the MIPI dphy.

uint32_t data_rate

Rate of the passed data (MHz).

struct hailo_isp_params_t
#include <hailort.h> ISP params

Public Members

[hailo_mipi_isp_image_in_order_t](#) isp_img_in_order

The ISP Rx bayer pixel order. Only relevant when the ISP is enabled.

[hailo_mipi_isp_image_out_data_type_t](#) isp_img_out_data_type

The data type that the mipi will take out. Only relevant when the ISP is enabled.

bool isp_crop_enable

Enable the crop feature in the ISP. Only relevant when the ISP is enabled.

uint16_t isp_crop_output_width_pixels

The width in pixels of the output window that the ISP take out. The stream input. Useful when isp_crop_enable is True. Only relevant when the ISP is enabled.

```
uint16_t isp_crop_output_height_pixels
```

The height in pixels of the output window that the ISP take out. The stream input. Useful when `isp_crop_enable` is True. Only relevant when the ISP is enabled.

```
uint16_t isp_crop_output_width_start_offset_pixels
```

The width start point of the output window that the ISP take out. Useful when `isp_crop_enable` is True. Only relevant when the ISP is enabled.

```
uint16_t isp_crop_output_height_start_offset_pixels
```

The height start point of the output window that the ISP take out. Useful when `isp_crop_enable` is True. Only relevant when the ISP is enabled.

```
bool isp_test_pattern_enable
```

Enable Test pattern from the ISP. Only relevant when the ISP is enabled.

```
bool isp_configuration_bypass
```

Don't load the ISP configuration file from the FLASH. Only relevant when the ISP is enabled.

```
bool isp_run_time_ae_enable
```

Enable the run-time Auto Exposure in the ISP. Only relevant when the ISP is enabled.

```
bool isp_run_time_awb_enable
```

Enable the run-time Auto White Balance in the ISP. Only relevant when the ISP is enabled.

```
bool isp_run_time_adt_enable
```

Enable the run-time Adaptive Function in the ISP. Only relevant when the ISP is enabled.

```
bool isp_run_time_af_enable
```

Enable the run-time Auto Focus in the ISP. Only relevant when the ISP is enabled.

```
uint16_t isp_run_time_calculations_interval_ms
```

Interval in milliseconds between ISP run time calculations. Only relevant when the ISP is enabled.

```
hailo_mipi_isp_light_frequency_t isp_light_frequency
```

Selection of the light frequency. This parameter varies depending on the power grid of the country where the product is running. Only relevant when the ISP is enabled.

```
struct hailo_mipi_input_stream_params_t
```

```
#include <hailort.h> MIPI input stream (host to device) parameters
```

Public Members

```
hailo_mipi_common_params_t mipi_common_params
```

```
uint8_t mipi_rx_id
```

Selection of which MIPI Rx device to use.

```
hailo_mipi_data_type_rx_t data_type
```

The data type which will be passed over the MIPI.

```
bool isp_enable
```

Enable the ISP block in the MIPI dataflow. The ISP is not supported yet.

```
hailo_isp_params_t isp_params
```

```
struct hailo_integrated_input_stream_params_t
```

```
#include <hailort.h> Core input stream (host to device) parameters
```

Public Members

uint8_t reserved

struct hailo_integrated_output_stream_params_t
#include <hailort.h> Core output stream (device to host) parameters

Public Members

uint8_t reserved

struct hailo_stream_parameters_t
#include <hailort.h> Hailo stream parameters

Public Members

hailo_stream_interface_t stream_interface

hailo_stream_direction_t direction

hailo_stream_flags_t flags

hailo_pcie_input_stream_params_t pcie_input_params

hailo_integrated_input_stream_params_t integrated_input_params

hailo_eth_input_stream_params_t eth_input_params

hailo_mipi_input_stream_params_t mipi_input_params

hailo_pcie_output_stream_params_t pcie_output_params

hailo_integrated_output_stream_params_t integrated_output_params

hailo_eth_output_stream_params_t eth_output_params

union *hailo_stream_parameters_t::*[anonymous] [anonymous]

struct hailo_stream_parameters_by_name_t
#include <hailort.h> Hailo stream parameters per stream_name

Public Members

char name[[(128)]]

hailo_stream_parameters_t stream_params

struct hailo_vstream_params_t
#include <hailort.h> Virtual stream params

Public Members

hailo_format_t user_buffer_format

uint32_t timeout_ms

uint32_t queue_size

hailo_vstream_stats_flags_t vstream_stats_flags

hailo_pipeline_elem_stats_flags_t pipeline_elements_stats_flags

struct hailo_input_vstream_params_by_name_t
#include <hailort.h> Input virtual stream parameters

Public Members

```
char name[((128))]
```

```
hailo_vstream_params_t params
```

```
struct hailo_output_vstream_params_by_name_t
#include <hailort.h> Output virtual stream parameters
```

Public Members

```
char name[((128))]
```

```
hailo_vstream_params_t params
```

```
struct hailo_output_vstream_name_by_group_t
#include <hailort.h> Output virtual stream name by group
```

Public Members

```
char name[((128))]
```

```
uint8_t pipeline_group_index
```

```
struct hailo_3d_image_shape_t
#include <hailort.h> Image shape
```

Public Members

```
uint32_t height
```

```
uint32_t width
```

```
uint32_t features
```

```
struct hailo_pix_buffer_plane_t
#include <hailort.h> image buffer plane
```

Public Members

```
uint32_t bytes_used
actual data
```

```
uint32_t plane_size
```

```
void *user_ptr
```

```
int fd
```

```
union hailo_pix_buffer_plane_t::[anonymous] [ anonymous ]
```

```
struct hailo_pix_buffer_t
#include <hailort.h> image buffer
```

Public Members

```
uint32_t index
```

```
hailo_pix_buffer_plane_t planes[(4)]
```

```
uint32_t number_of_planes
```

```
hailo_pix_buffer_memory_type_t memory_type
```

```
struct hailo_dma_buffer_t
#include <hailort.h> dma buffer - intended for use with Linux's dma-buf sub system
```

Public Members

```
int fd
size_t size
struct hailo_nms_defuse_info_t
```

Public Members

```
uint32_t class_group_index
char original_name[[(128)]]
struct hailo_nms_info_t
#include <hailort.h> NMS Internal HW Info
```

Public Members

```
uint32_t number_of_classes
    Amount of NMS classes

uint32_t max_bboxes_per_class
    Maximum amount of bboxes per nms class

uint32_t max_bboxes_total
    Maximum amount of total bboxes

uint32_t bbox_size
    Internal usage

uint32_t chunks_per_frame
    Internal usage

bool is_defused

hailo_nms_defuse_info_t defuse_info

uint32_t burst_size
    Size of NMS burst in bytes

hailo_nms_burst_type_t burst_type
    NMS burst type
```

```
struct hailo_nms_fuse_input_t
#include <hailort.h> NMS Fuse Input
```

Public Members

```
void *buffer
size_t size
hailo_nms_info_t nms_info
struct hailo_nms_shape_t
#include <hailort.h> Shape of nms result
```


Public Members

`uint32_t number_of_classes`
Amount of NMS classes

`uint32_t max_bboxes_per_class`
Maximum amount of bboxes per nms class

`uint32_t max_bboxes_total`
Maximum amount of total bboxes

`uint32_t max_accumulated_mask_size`
Maximum accumulated mask size for all of the detections in a frame. Used only with 'HAILO_FORMAT_ORDER_HAILO_NMS_WITH_BYTE_MASK' format order. The default value is $(input_image_size * 2)$

`struct hailo_bbox_t`

Public Members

`uint16_t y_min`

`uint16_t x_min`

`uint16_t y_max`

`uint16_t x_max`

`uint16_t score`

`struct hailo_bbox_float32_t`

Public Members

`float32_t y_min`

`float32_t x_min`

`float32_t y_max`

`float32_t x_max`

`float32_t score`

`struct hailo_rectangle_t`

Public Members

`float32_t y_min`

`float32_t x_min`

`float32_t y_max`

`float32_t x_max`

`struct hailo_detection_t`

Public Members

float32_t y_min

float32_t x_min

float32_t y_max

float32_t x_max

float32_t score

uint16_t class_id

struct hailo_detections_t

Public Members

uint16_t count

Number of detections

hailo_detection_t detections[0]

Array of detections (it's size is determined by count field)

struct hailo_detection_with_byte_mask_t

Public Members

hailo_rectangle_t box

Detection's box coordinates

float32_t score

Detection's score

uint16_t class_id

Detection's class id

size_t mask_size

Mask size in bytes

uint8_t *mask

Byte Mask: The mask is a binary mask that defines a region of interest (ROI) of the image. Mask pixel values of 1 indicate image pixels that belong to the ROI. Mask pixel values of 0 indicate image pixels that are part of the background.

The size of the mask is the size of the box, in the original input image's dimensions. Mask width = $\text{ceil}((\text{box.x_max} - \text{box.x_min}) * \text{image_width})$ Mask height = $\text{ceil}((\text{box.y_max} - \text{box.y_min}) * \text{image_height})$ First pixel represents the pixel $(\text{x_min} * \text{image_width}, \text{y_min} * \text{image_height})$ in the original input image.

struct hailo_stream_write_async_completion_info_t

#include <hailort.h> Completion info struct passed to the *hailo_stream_write_async_callback_t* after the async operation is done or has failed.

Public Members

hailo_status status

Status of the async transfer:

- *HAILO_SUCCESS* - The transfer is complete.
- *HAILO_STREAM_ABORT* - The transfer was canceled (can happen after network deactivation).
- Any other *hailo_status* on unexpected errors.

const void *buffer_addr

Address of the buffer passed to the async operation

size_t buffer_size

Size of the buffer passed to the async operation.

void *opaque

User specific data. Can be used as a context for the callback.

struct hailo_stream_read_async_completion_info_t

#include <hailort.h> Completion info struct passed to the *hailo_stream_read_async_callback_t* after the async operation is done or has failed.

Public Members

hailo_status status

Status of the async transfer:

- *HAILO_SUCCESS* - The transfer is complete.
- *HAILO_STREAM_ABORT* - The transfer was canceled (can happen after network deactivation).
- Any other *hailo_status* on unexpected errors.

void *buffer_addr

Address of the buffer passed to the async operation

size_t buffer_size

Size of the buffer passed to the async operation.

void *opaque

User specific data. Can be used as a context for the callback.

struct hailo_stream_info_t

#include <hailort.h> Input or output stream information. In case of multiple inputs or outputs, each one has its own stream.

Public Members

hailo_3d_image_shape_t shape

hailo_3d_image_shape_t hw_shape

hailo_nms_info_t nms_info

union *hailo_stream_info_t*::[anonymous] [anonymous]

uint32_t hw_data_bytes

uint32_t hw_frame_size

hailo_format_t format

```

    hailo_stream_direction_t direction
    uint8_t index
    char name[((128)]]
    hailo_quant_info_t quant_info
    bool is_mux
struct hailo_vstream_info_t
    #include <hailort.h> Input or output vstream information.

```

Public Members

```

    char name[((128)]]
    char network_name((((128)) + 1 + HAILO_MAX_NAME_SIZE)]
    hailo_stream_direction_t direction
    hailo_format_t format
    hailo_3d_image_shape_t shape
    hailo_nms_shape_t nms_shape
    union hailo_vstream_info_t::[anonymous] [ anonymous ]
    hailo_quant_info_t quant_info
struct hailo_network_parameters_t

```

Public Members

```
uint16_t batch_size
```

This parameter determines the number of frames that will be sent for inference in a single batch. If a scheduler is enabled, this parameter determines the 'burst size' - the max number of frames after which the scheduler will attempt to switch to another model. If scheduler is disabled, the number of frames for inference should be a multiplication of batch_size (unless model is in single context).

User is advised to modify this (single network parameter) or [hailo_configure_network_group_params_t](#) batch size parameter. Not both. In case user wishes to work with the same batch size for all networks inside a network group, user is advised to set batch_size in [hailo_configure_network_group_params_t](#). In case user wished to work with batch size per network, user is advised to use this parameter.

Note: The default value is `HAILO_DEFAULT_BATCH_SIZE` - which means the batch is determined by HailoRT automatically.

```
struct hailo_network_parameters_by_name_t
```

Public Members

```

    char name((((128)) + 1 + HAILO_MAX_NAME_SIZE)]
    hailo_network_parameters_t network_params
struct hailo_configure_network_group_params_t
    #include <hailort.h> Hailo configure parameters per network_group

```

Public Members

```
char name[128]
```

```
uint16_t batch_size
```

This parameter is only used in multi-context network_groups. In case of name mismatch, default value `HAILO_DEFAULT_BATCH_SIZE` is used

```
hailo_power_mode_t power_mode
```

```
hailo_latency_measurement_flags_t latency
```

```
size_t stream_params_by_name_count
```

```
hailo_stream_parameters_by_name_t stream_params_by_name[40]
```

```
size_t network_params_by_name_count
```

```
hailo_network_parameters_by_name_t network_params_by_name[8]
```

```
struct hailo_configure_params_t
```

```
#include <hailort.h> Hailo configure parameters
```

Public Members

```
size_t network_group_params_count
```

```
hailo_configure_network_group_params_t network_group_params[8]
```

```
struct hailo_activate_network_group_params_t
```

```
#include <hailort.h> Hailo network_group parameters
```

Public Members

```
uint8_t reserved
```

```
struct hailo_network_group_info_t
```

```
#include <hailort.h> Hailo network group info
```

Public Members

```
char name[128]
```

```
bool is_multi_context
```

```
struct hailo_layer_name_t
```

```
#include <hailort.h> Hailo layer name
```

Public Members

```
char name[128]
```

```
struct hailo_network_info_t
```

Public Members

```
char name[128 + 1 + HAILO_MAX_NAME_SIZE]
```

```
struct hailo_rx_error_notification_message_t
```

```
#include <hailort.h> Rx error notification message
```

Public Members

```
uint32_t error
uint32_t queue_number
uint32_t rx_errors_count
struct hailo_debug_notification_message_t
#include <hailort.h> Debug notification message
```

Public Members

```
uint32_t connection_status
uint32_t connection_type
uint32_t vdma_is_active
uint32_t host_port
uint32_t host_ip_addr
struct hailo_health_monitor_dataflow_shutdown_notification_message_t
#include <hailort.h> Health monitor - Dataflow shutdown notification message
```

Public Members

```
float32_t ts0_temperature
float32_t ts1_temperature
struct hailo_health_monitor_temperature_alarm_notification_message_t
#include <hailort.h> Health monitor - Temperature alarm notification message
```

Public Members

```
hailo_temperature_protection_temperature_zone_t temperature_zone
uint32_t alarm_ts_id
float32_t ts0_temperature
float32_t ts1_temperature
struct hailo_health_monitor_overcurrent_alert_notification_message_t
#include <hailort.h> Health monitor - Overcurrent alert notification message
```

Public Members

```
hailo_overcurrent_protection_overcurrent_zone_t overcurrent_zone
float32_t exceeded_alert_threshold
bool is_last_overcurrent_violation_reached
struct hailo_health_monitor_lcu_ecc_error_notification_message_t
#include <hailort.h> Health monitor - LCU ECC error notification message
```

Public Members

uint16_t cluster_error

struct hailo_health_monitor_cpu_ecc_notification_message_t
#include <hailort.h> Health monitor - CPU ECC error notification message

Public Members

uint32_t memory_bitmap

struct hailo_performance_stats_t

Public Members

float32_t cpu_utilization

int64_t ram_size_total

int64_t ram_size_used

float32_t nnc_utilization

int32_t ddr_noc_total_transactions

int32_t dsp_utilization

struct hailo_health_stats_t

Public Members

float32_t on_die_temperature

float32_t on_die_voltage

int32_t startup_bist_mask

struct hailo_context_switch_breakpoint_reached_message_t
#include <hailort.h> Context switch - breakpoint reached notification message

Public Members

uint8_t network_group_index

uint16_t batch_index

uint16_t context_index

uint16_t action_index

struct hailo_health_monitor_clock_changed_notification_message_t
#include <hailort.h> Health monitor - System's clock has been changed notification message

Public Members

uint32_t previous_clock

uint32_t current_clock

struct hailo_hw_infer_manager_infer_done_notification_message_t

Public Members

```
uint32_t infer_cycles
struct hailo_start_update_cache_offset_notification_message_t
```

Public Members

```
uint64_t cache_id_bitmask
struct hailo_context_switch_run_time_error_message_t
```

Public Members

```
uint32_t exit_status
uint8_t network_group_index
uint16_t batch_index
uint16_t context_index
uint16_t action_index
union hailo_notification_message_parameters_t
#include <hailort.h> Union of all notification messages parameters. See hailo\_notification\_t
```

Public Members

[hailo_rx_error_notification_message_t](#) rx_error_notification
Ethernet rx error

[hailo_debug_notification_message_t](#) debug_notification
Internal usage

[hailo_health_monitor_dataflow_shutdown_notification_message_t](#)
health_monitor_dataflow_shutdown_notification
Dataflow shutdown due to health monitor event

[hailo_health_monitor_temperature_alarm_notification_message_t](#)
health_monitor_temperature_alarm_notification
Chip temperature alarm

[hailo_health_monitor_overcurrent_alert_notification_message_t](#)
health_monitor_overcurrent_alert_notification
Chip overcurrent alert

[hailo_health_monitor_lcu_ecc_error_notification_message_t](#)
health_monitor_lcu_ecc_error_notification
Core ecc error notification

[hailo_health_monitor_cpu_ecc_notification_message_t](#) health_monitor_cpu_ecc_notification
Chip ecc error notification

[hailo_context_switch_breakpoint_reached_message_t](#)
context_switch_breakpoint_reached_notification
Internal usage

[hailo_health_monitor_clock_changed_notification_message_t](#)
health_monitor_clock_changed_notification
Neural network core clock changed due to health monitor event

hailo_hw_infer_manager_infer_done_notification_message_t

hw_infer_manager_infer_done_notification

hailo_context_switch_run_time_error_message_t context_switch_run_time_error

context switch run time error event

hailo_start_update_cache_offset_notification_message_t

start_update_cache_offset_notification

Start cache offset update notification

struct hailo_notification_t

#include <hailort.h> Notification data that will be passed to the callback passed in *hailo_notification_callback*

Public Members

hailo_notification_id_t id

uint32_t sequence

hailo_notification_message_parameters_t body

struct hailo_chip_temperature_info_t

#include <hailort.h> Hailo chip temperature info. The temperature is in Celsius.

Public Members

float32_t ts0_temperature

float32_t ts1_temperature

uint16_t sample_count

struct hailo_throttling_level_t

Public Members

float32_t temperature_threshold

float32_t hysteresis_temperature_threshold

uint32_t throttling_nn_clock_freq

struct hailo_health_info_t

Public Members

bool overcurrent_protection_active

uint8_t current_overcurrent_zone

float32_t red_overcurrent_threshold

bool overcurrent_throttling_active

bool temperature_throttling_active

uint8_t current_temperature_zone

int8_t current_temperature_throttling_level

hailo_throttling_level_t temperature_throttling_levels[(4)]

int32_t orange_temperature_threshold

int32_t orange_hysteresis_temperature_threshold

int32_t red_temperature_threshold

int32_t red_hysteresis_temperature_threshold

```
uint32_t requested_overcurrent_clock_freq
uint32_t requested_temperature_clock_freq
struct hailo_stream_raw_buffer_t
```

Public Members

```
void *buffer
size_t size
struct hailo_stream_raw_buffer_by_name_t
```

Public Members

```
char name[128]


```

Public Members

```
float64_t avg_hw_latency_ms
struct hailo_rate_limit_t
```

Public Members

```
char stream_name[128]
uint32_t rate
```

14. HailoRT C++ API Reference

HailoRT is Hailo's runtime library. The C++ API is used for running inference over compiled models (HEFs) in a C++ program.

Note: (for C++ API users) In order to maintain ABI Integrity between libhailort and your application that uses the C++ API, you should [compile libhailort](#) instead of using the pre-compiled binaries.

14.1. Device and control API functions

class `hailort::Device`

Represents the Hailo device (chip).

Public Types

enum `Type`

The device type

Values:

enumerator `PCIE`

enumerator `ETH`

enumerator `INTEGRATED`

Public Functions

`Expected<NetworkGroupsParamsMap> create_configure_params(Hef &hef) const`

Create the default configure params from an hef.

Parameters `hef` – [in] A reference to an *Hef* object to create configure params by

Returns Upon success, returns *Expected* of a `NetworkGroupsParamsMap` (map of string and `ConfiguredNetworkParams`). Otherwise, returns *Unexpected* of *hailo_status* error.

`Expected<ConfigureNetworkParams> create_configure_params(Hef &hef, const std::string ...)`

Create the default configure params from an hef.

Parameters

- `hef` – [in] A reference to an *Hef* object to create configure params by
- `network_group_name` – [in] Name of `network_group` to make configure params for.

Returns Upon success, returns *Expected* of a `NetworkGroupsParamsMap` (map of string and `ConfiguredNetworkParams`). Otherwise, returns *Unexpected* of *hailo_status* error.

virtual `Expected<ConfiguredNetworkGroupVector> configure(Hef &hef, const ...)`

Configure the device from an hef.

Parameters

- `hef` – [in] A reference to an *Hef* object to configure the device by.
- `configure_params` – [in] A map of configured network group name and parameters.

Returns Upon success, returns *Expected* of a vector of configured network groups. Otherwise, returns *Unexpected* of *hailo_status* error.

virtual *Expected*<size_t> read_log (MemoryView &buffer, *hailo_cpu_id_t* cpu_id) = 0
Read data from the debug log buffer.

Parameters

- **buffer** – **[in]** A buffer that would receive the debug log data.
- **cpu_id** – **[in]** The cpu source of the debug log.

Returns Upon success, returns *Expected* of the number of bytes that were read. Otherwise, returns *Unexpected* of *hailo_status* error.

virtual *Expected*<*hailo_device_identity_t*> identify ()
Sends identify control to a Hailo device.

Returns Upon success, returns *Expected* of *hailo_device_identity_t*. Otherwise, returns *Unexpected* of *hailo_status* error.

Expected<*hailo_core_information_t*> core_identify ()
Receive information about the core cpu.

Returns Upon success, returns *Expected* of *hailo_core_information_t*. Otherwise, returns *Unexpected* of *hailo_status* error.

virtual *Expected*<*hailo_extended_device_information_t*> get_extended_device_information ()
Get extended device information about the Hailo device.

Returns Upon success, returns *Expected* of *hailo_extended_device_information_t* containing the extended information about the device. Otherwise, returns *Unexpected* of *hailo_status* error.

hailo_status set_fw_logger (*hailo_fw_logger_level_t* level, uint32_t interface_mask)
Configure fw logger level and interface of sending.

Parameters

- **level** – **[in]** The minimum logger level.
- **interface_mask** – **[in]** Output interfaces (mix of *hailo_fw_logger_interface_t*).

Returns Upon success, returns *HAILO_SUCCESS*. Otherwise, returns an *hailo_status* error.

hailo_status set_throttling_state (bool should_activate)
Change throttling state of temperature protection and overcurrent protection components. In case that change throttling state of temperature protection didn't succeed, the change throttling state of overcurrent protection is executed.

Parameters **should_activate** – **[in]** Should be true to enable or false to disable.

Returns Upon success, returns *HAILO_SUCCESS*. Otherwise, returns an *hailo_status* error.

hailo_status write_memory (uint32_t address, const MemoryView &data)
Writes data to device memory.

Parameters

- **address** – **[in]** The address data would be written to.
- **data** – **[in]** A buffer that contains the data to be written to the memory.

Returns Upon success, returns *HAILO_SUCCESS*. Otherwise, returns a *hailo_status* error.

hailo_status read_memory (uint32_t address, MemoryView &data)
Reads data from device memory.

Parameters

- **address** – **[in]** The address data would be read from.
- **data** – **[in]** A buffer that receives the data read from memory.

Returns Upon success, returns *HAILO_SUCCESS*. Otherwise, returns a *hailo_status* error.

Expected<bool> `get_throttling_state()`

Get current throttling state of temperature protection and overcurrent protection components. If any throttling is enabled, the function return true.

Returns Upon success, returns *Expected* of *bool*, indicates whether the throttling state is active or not. Otherwise, returns *Unexpected* of *hailo_status* error.

hailo_status `wd_enable(hailo_cpu_id_t cpu_id)`

Enable firmware watchdog.

Note: Advanced API. Please use with care.

Parameters `cpu_id` - **[in]** A *hailo_cpu_id_t* indicating which CPU WD to enable.

Returns Upon success, returns *HAILO_SUCCESS*. Otherwise, returns an *hailo_status* error.

hailo_status `wd_disable(hailo_cpu_id_t cpu_id)`

Disable firmware watchdog.

Note: Advanced API. Please use with care.

Parameters `cpu_id` - **[in]** A *hailo_cpu_id_t* indicating which CPU WD to disable.

Returns Upon success, returns *HAILO_SUCCESS*. Otherwise, returns an *hailo_status* error.

hailo_status `wd_config(hailo_cpu_id_t cpu_id, uint32_t wd_cycles, hailo_watchdog_mode_t wd_mode)`

Configure firmware watchdog.

Note: Advanced API. Please use with care.

Parameters

- `cpu_id` - **[in]** A *hailo_cpu_id_t* indicating which CPU WD to configure.
- `wd_cycles` - **[in]** Number of cycles until watchdog is triggered.
- `wd_mode` - **[in]** A *hailo_watchdog_mode_t* indicating which WD mode to configure.

Returns Upon success, returns *HAILO_SUCCESS*. Otherwise, returns an *hailo_status* error.

Expected<uint32_t> `previous_system_state(hailo_cpu_id_t cpu_id)`

Read the FW previous system state.

Note: Advanced API. Please use with care.

Parameters `cpu_id` - **[in]** A *hailo_cpu_id_t* indicating which CPU to state to read.

Returns Upon success, returns *Expected* of *uint32_t* indicating the previous system state. 0 indicating external reset, 1 indicating WD HW reset, 2 indicating WD SW reset, 3 indicating SW control reset. Otherwise, returns an *hailo_status* error.

hailo_status `set_pause_frames(bool rx_pause_frames_enable)`

Enable/Disable Pause frames.

Parameters `rx_pause_frames_enable` - **[in]** Indicating whether to enable or disable pause frames.

Returns Upon success, returns *HAILO_SUCCESS*. Otherwise, returns an *hailo_status* error.

hailo_status i2c_read (const *hailo_i2c_slave_config_t* &slave_config, uint32_t register_address, ...)
Read data from an I2C slave.

Parameters

- slave_config - [in] The *hailo_i2c_slave_config_t* configuration of the slave.
- register_address - [in] The address of the register from which the data will be read.
- data - [in] A buffer that would store the read data.

Returns Upon success, returns *HAILO_SUCCESS*. Otherwise, returns an *hailo_status* error.

hailo_status i2c_write (const *hailo_i2c_slave_config_t* &slave_config, uint32_t register_address, const ...)
Write data to an I2C slave.

Parameters

- slave_config - [in] The *hailo_i2c_slave_config_t* configuration of the slave.
- register_address - [in] The address of the register to which the data will be written.
- data - [in] A buffer that contains the data to be written to the slave.

Returns Upon success, returns *HAILO_SUCCESS*. Otherwise, returns an *hailo_status* error.

virtual *Expected<float32_t>* power_measurement (*hailo_dvm_options_t* dvm, ...)
Perform a single power measurement.

Parameters

- dvm - [in] Which DVM will be measured. Default (*HAILO_DVM_OPTIONS_AUTO*) will be different according to the board:
 - Default (*HAILO_DVM_OPTIONS_AUTO*) for EVB is an approximation to the total power consumption of the chip in PCIe setups. It sums *HAILO_DVM_OPTIONS_VDD_CORE*, *HAILO_DVM_OPTIONS_MIP1_AVDD* and *HAILO_DVM_OPTIONS_AVDD_H*. Only *HAILO_POWER_MEASUREMENT_TYPES_POWER* can be measured with this option.
 - Default (*HAILO_DVM_OPTIONS_AUTO*) for platforms supporting current monitoring (such as M.2 and mPCIe): *OVERCURRENT_PROTECTION*.
- measurement_type - [in] The type of the measurement. Choosing *HAILO_POWER_MEASUREMENT_TYPES_AUTO* will select the default value according to the supported features.

Returns Upon success, returns *uint32_t* measurement. Measured units are determined due to *hailo_power_measurement_types_t*. Otherwise, returns a *hailo_status* error.

virtual *hailo_status* start_power_measurement (*hailo_averaging_factor_t* averaging_factor, ...)
Start performing a long power measurement.

Parameters

- averaging_factor - [in] Number of samples per time period, sensor configuration value.
- sampling_period - [in] Related conversion time, sensor configuration value. The sensor samples the power every sampling_period {us} and averages every averaging_factor samples. The sensor provides a new value every: (2 * sampling_period * averaging_factor){ms}. The firmware wakes up every interval_milliseconds {ms} and checks the sensor. If there is a new value to read from the sensor, the firmware reads it. Note that the average calculated by the firmware is 'average of averages', because it averages values that have already been averaged by the sensor.

Returns Upon success, returns *HAILO_SUCCESS*. Otherwise, returns a *hailo_status* error.

virtual *hailo_status* set_power_measurement (*hailo_measurement_buffer_index_t* buffer_index, ...)
Set parameters for long power measurement.

Parameters

- `buffer_index` - **[in]** A `hailo_measurement_buffer_index_t` represents the buffer on the firmware the data would be saved at. Should match the one passed to '`Device::get_power_measurement`'.
- `dvm` - **[in]** Which DVM will be measured. Default (`HAILO_DVM_OPTIONS_AUTO`) will be different according to the board:
 - Default (`HAILO_DVM_OPTIONS_AUTO`) for EVB is an approximation to the total power consumption of the chip in PCIe setups. It sums `HAILO_DVM_OPTIONS_VDD_CORE`, `HAILO_DVM_OPTIONS_MIP1_AVDD` and `HAILO_DVM_OPTIONS_AVDD_H`. Only `HAILO_POWER_MEASUREMENT_TYPES_POWER` can be measured with this option.
 - Default (`HAILO_DVM_OPTIONS_AUTO`) for platforms supporting current monitoring (such as M.2 and mPCIe): `OVERCURRENT_PROTECTION`.
- `measurement_type` - **[in]** The type of the measurement. Choosing `HAILO_POWER_MEASUREMENT_TYPES_AUTO` will select the default value according to the supported features.

Returns Upon success, returns `HAILO_SUCCESS`. Otherwise, returns a `hailo_status` error.

virtual `Expected<hailo_power_measurement_data_t>` `get_power_measurement(hailo_measurement_buffer_index_t ...)`
Read measured power from a long power measurement

Parameters

- `buffer_index` - **[in]** A `hailo_measurement_buffer_index_t` represents the buffer on the firmware the data would be saved at. Should match the one passed to '`Device::set_power_measurement`'.
- `should_clear` - **[in]** Flag indicating if the results saved at the firmware will be deleted after reading.

Returns Upon success, returns `hailo_power_measurement_data_t`. Measured units are determined due to `hailo_power_measurement_types_t` passed to '`Device::set_power_measurement`'. Otherwise, returns a `hailo_status` error.

virtual `hailo_status` `stop_power_measurement()`
Stop performing a long power measurement.

Returns Upon success, returns `HAILO_SUCCESS`. Otherwise, returns a `hailo_status` error.

virtual `Expected<hailo_chip_temperature_info_t>` `get_chip_temperature()`
Get temperature information on the device

Note: Temperature in Celsius of the 2 internal temperature sensors (TS).

Returns Upon success, returns `hailo_chip_temperature_info_t`, containing temperature information on the device. Otherwise, returns a `hailo_status` error.

virtual `Expected<hailo_health_stats_t>` `query_health_stats()`
Gets health stats of the Hailo device.

Note: Supported only on Hailo-10/Hailo-15 devices running on Linux.

Returns Upon success, returns `hailo_health_stats_t`, containing health information. Otherwise, returns a `hailo_status` error.

virtual `Expected<hailo_performance_stats_t>` `query_performance_stats()`
Gets performance stats of the Hailo device, and of the system it is connected to.

Note: Supported only on Hailo-10/Hailo-15 devices running on Linux.

Returns Upon success, returns `hailo_performance_stats_t`, containing performance information. Otherwise, returns a `hailo_status` error.

```
virtual hailo_status reset ( hailo_reset_device_mode_t mode ) = 0
Reset device.
```

Note: Calling this function while running other operations on the device (including inference) will lead to unexpected results!

Note: The object used to call this function is not to be used after calling this function! A new instance should be created.

Parameters `mode` - **[in]** The mode of the reset.

Returns Upon success, returns `HAILO_SUCCESS`. Otherwise, returns a `hailo_status` error.

```
virtual hailo_status set_notification_callback( const NotificationCallback &func, ... )
Sets a callback to be called when a notification with ID notification_id will be received.
```

Parameters

- `func` - **[in]** The callback function to be called.
- `notification_id` - **[in]** The ID of the notification.
- `opaque` - **[in]** User specific data.

Returns Upon success, returns `HAILO_SUCCESS`. Otherwise, returns a `hailo_status` error.

```
virtual hailo_status remove_notification_callback( hailo_notification_id_t notification_id ) = 0
Removes a previously set callback with ID notification_id.
```

Parameters `notification_id` - **[in]** The ID of the notification to remove.

Returns Upon success, returns `HAILO_SUCCESS`. Otherwise, returns a `hailo_status` error.

```
hailo_status test_chip_memories( )
Test chip memories using BIST.
```

Note: Cannot be called during inference!

Returns Upon success, returns `HAILO_SUCCESS`. Otherwise, returns a `hailo_status` error.

```
hailo_status set_sleep_state( hailo_sleep_state_t sleep_state )
Set chip sleep state..
```

Note: This is an advanced API. Please be advised not to use this API, unless supported by Hailo.

Parameters `sleep_state` - **[in]** The requested sleep state of the chip

Returns Upon success, returns `HAILO_SUCCESS`. Otherwise, returns a `hailo_status` error.

virtual *hailo_status* firmware_update (const MemoryView &firmware_binary, bool should_reset) = 0
Update the firmware of a Hailo device.

Note: Calling this function while running other operations on the device (including inference) will lead to unexpected results!

Note: The object used to call this function is not to be used after calling this function! A new instance should be created.

Parameters

- `firmware_binary` - **[in]** The firmware code to be updated to the device.
- `should_reset` - **[in]** Bool indicating whether to reset the device after updating.

Returns Upon success, returns *HAILO_SUCCESS*. Otherwise, returns a *hailo_status* error.

virtual *hailo_status* second_stage_update (uint8_t *second_stage_binary, uint32_t ...)
Update the second stage binary.

Note: Calling this function while running other operations on the device (including inference) will lead to unexpected results!

Note: The object used to call this function is not to be used after calling this function! A new instance should be created.

Parameters

- `second_stage_binary` - **[in]** The SSB code to be updated to the device.
- `second_stage_binary_length` - **[in]** The length of the SSB to be updated.

Returns Upon success, returns *HAILO_SUCCESS*. Otherwise, returns a *hailo_status* error.

virtual *hailo_status* store_sensor_config (uint32_t section_index, *hailo_sensor_types_t* ...)
Store sensor configuration to Hailo chip flash memory.

Parameters

- `section_index` - **[in]** Flash section index to write to. [0-6]
- `sensor_type` - **[in]** Sensor type.
- `reset_config_size` - **[in]** Size of reset configuration.
- `config_height` - **[in]** Configuration resolution height.
- `config_width` - **[in]** Configuration resolution width.
- `config_fps` - **[in]** Configuration FPS.
- `config_file_path` - **[in]** Sensor configuration file path.
- `config_name` - **[in]** Sensor configuration name.

Returns Upon success, returns *HAILO_SUCCESS*. Otherwise, returns a *hailo_status* error.

virtual *hailo_status* store_isp_config (uint32_t reset_config_size, uint16_t config_height, uint16_t ...)
Store sensor ISP configuration to Hailo chip flash memory.

Parameters

- `reset_config_size` - **[in]** Size of reset configuration.
- `config_height` - **[in]** Configuration resolution height.
- `config_width` - **[in]** Configuration resolution width.
- `config_fps` - **[in]** Configuration FPS.
- `isp_static_config_file_path` - **[in]** ISP static configuration file path.
- `isp_runtime_config_file_path` - **[in]** ISP runtime configuration file path.
- `config_name` - **[in]** Sensor configuration name.

Returns Upon success, returns *HAILO_SUCCESS*. Otherwise, returns a *hailo_status* error.

virtual *Expected*<Buffer> `sensor_get_sections_info()` = 0
Gets the sections information of the sensor.

Returns Upon success, returns *Expected* of a buffer containing the sensor's sections information. Otherwise, returns *Unexpected* of *hailo_status* error.

virtual *hailo_status* `sensor_dump_config`(uint32_t section_index, const std::string ...)
Dump config of given section index into a csv file.

Parameters

- `section_index` - **[in]** Flash section index to load config from. [0-7]
- `config_file_path` - **[in]** File path to dump section configuration into.

Returns Upon success, returns *HAILO_SUCCESS*. Otherwise, returns a *hailo_status* error.

virtual *hailo_status* `sensor_set_i2c_bus_index`(*hailo_sensor_types_t* sensor_type, uint32_t ...)
Set the I2C bus to which the sensor of the specified type is connected.

Parameters

- `sensor_type` - **[in]** The sensor type.
- `bus_index` - **[in]** The I2C bus index of the sensor.

Returns Upon success, returns *HAILO_SUCCESS*. Otherwise, returns a *hailo_status* error.

virtual *hailo_status* `sensor_load_and_start_config`(uint32_t section_index) = 0
Load the configuration with I2C in the section index.

Parameters `section_index` - **[in]** Flash section index to load config from. [0-6]

Returns Upon success, returns *HAILO_SUCCESS*. Otherwise, returns a *hailo_status* error.

virtual *hailo_status* `sensor_reset`(uint32_t section_index) = 0
Reset the sensor that is related to the section index config.

Parameters `section_index` - **[in]** Flash section index to load config from. [0-6]

Returns Upon success, returns *HAILO_SUCCESS*. Otherwise, returns a *hailo_status* error.

virtual *hailo_status* `sensor_set_generic_i2c_slave`(uint16_t slave_address, uint8_t ...)
Set a generic I2C slave for sensor usage.

Parameters

- `slave_address` - **[in]** The address of the i2c slave.
- `offset_size` - **[in]** Slave offset size (in bytes).
- `bus_index` - **[in]** The bus number the i2c slave is connected to.
- `should_hold_bus` - **[in]** Should hold the bus during the read.
- `slave_endianness` - **[in]** BIG_ENDIAN or LITTLE_ENDIAN.

Returns Upon success, returns *HAILO_SUCCESS*. Otherwise, returns a *hailo_status* error.

virtual *Expected*<Buffer> read_board_config() = 0
Reads board configuration from device.

Returns Upon success, returns *Expected* of a buffer containing the data read. Otherwise, returns *Unexpected* of *hailo_status* error.

virtual *hailo_status* write_board_config(const MemoryView &buffer) = 0
Write board configuration to device

Parameters *buffer* – [in] A buffer that contains the data to be written .

Returns Upon success, returns *HAILO_SUCCESS*. Otherwise, returns a *hailo_status* error.

virtual *Expected*<*hailo_fw_user_config_information_t*> examine_user_config() = 0
Gets firmware user configuration information from device.

Returns Upon success, returns *Expected* of *hailo_fw_user_config_information_t*. Otherwise, returns *Unexpected* of *hailo_status* error.

virtual *Expected*<Buffer> read_user_config() = 0
Reads firmware user configuration from device.

Returns Upon success, returns *Expected* of a buffer containing the data read. Otherwise, returns *Unexpected* of *hailo_status* error.

virtual *hailo_status* write_user_config(const MemoryView &buffer) = 0
Write firmware user configuration to device.

Parameters *buffer* – [in] A buffer that contains the data to be written .

Returns Upon success, returns *HAILO_SUCCESS*. Otherwise, returns a *hailo_status* error.

virtual *hailo_status* erase_user_config() = 0
Erase firmware user configuration from the device.

Returns Upon success, returns *HAILO_SUCCESS*. Otherwise, returns a *hailo_status* error.

virtual *Expected*<*hailo_device_architecture_t*> get_architecture() const = 0
Gets the device architecture.

Returns Upon success, returns *Expected* of *hailo_device_architecture_t*. Otherwise, returns *Unexpected* of *hailo_status* error.

Type get_type() const
Gets the device type.

Returns Upon success, returns *Type*. Otherwise, returns a *hailo_status* error.

virtual const char *get_dev_id() const = 0
Gets the device id.

Returns An identification string of the device. For PCIe device, returns the BDF. For Ethernet device, returns the IP address. For Core device, returns "Core".

Expected<*hailo_stream_interface_t*> get_default_streams_interface() const
Gets the stream's default interface.

Returns Upon success, returns *Expected* of *hailo_stream_interface_t*. Otherwise, returns *Unexpected* of *hailo_status* error.

virtual bool is_stream_interface_supported(const *hailo_stream_interface_t* ...)

Returns true if the stream's interface is supported, false otherwise.

virtual *hailo_status* dma_map(void *address, size_t size, *hailo_dma_buffer_direction_t* direction)
Maps the buffer pointed to by *address* for DMA transfers to/from this device, in the specified *data_direction*. DMA mapping of buffers in advance may improve the performance of async API. This improvement will become apparent when the buffer is reused multiple times across different async operations.

For high level API (aka *InferModel*), buffers bound using *ConfiguredInferModel::Bindings::InferStream::set_buffer* can be mapped.

For low level API (aka *InputStream/OutputStream*), buffers passed to *InputStream::write_async* and *OutputStream::read_async* can be mapped.

Note: The DMA mapping will be released upon calling *dma_unmap()* with *address*, *size* and *data_direction*, or when the *VDevice* object is destroyed.

Note: The buffer pointed to by *address* cannot be released until it is unmapped (via *dma_unmap()* or *Device* destruction).

Parameters

- *address* - **[in]** The address of the buffer to be mapped.
- *size* - **[in]** The buffer's size in bytes.
- *direction* - **[in]** The direction of the mapping. For input streams, use *HAILO_DMA_BUFFER_DIRECTION_H2D* and for output streams, use *HAILO_DMA_BUFFER_DIRECTION_D2H*.

Returns Upon success, returns *HAILO_SUCCESS*. Otherwise, returns a *hailo_status* error.

virtual *hailo_status* dma_unmap (void *address, size_t size, *hailo_dma_buffer_direction_t* direction)
Un-maps a buffer pointed to by *address* for DMA transfers to/from this device, in the direction *direction*.

Parameters

- *address* - **[in]** The address of the buffer to be un-mapped.
- *size* - **[in]** The buffer's size in bytes.
- *direction* - **[in]** The direction of the mapping.

Returns Upon success, returns *HAILO_SUCCESS*. Otherwise, returns a *hailo_status* error.

virtual *hailo_status* dma_map_dmabuf (int dmabuf_fd, size_t size, *hailo_dma_buffer_direction_t* direction)
Maps the dmabuf represented by the file descriptor *dmabuf_fd* for DMA transfers to/from this device, in the specified *data_direction*. DMA mapping of buffers in advance may improve the performance of async API. This improvement will become apparent when the buffer is reused multiple times across different async operations.

For high level API (aka *InferModel*), buffers bound using *ConfiguredInferModel::Bindings::InferStream::set_buffer* can be mapped.

For low level API (aka *InputStream/OutputStream*), buffers passed to *InputStream::write_async* and *OutputStream::read_async* can be mapped.

Note: The DMA mapping will be released upon calling *dma_unmap()* with *dmabuf_fd*, *size* and *data_direction*, or when the *Device* object is destroyed.

Parameters

- *dmabuf_fd* - **[in]** The file descriptor of the dmabuf to be mapped.
- *size* - **[in]** The buffer's size in bytes.
- *direction* - **[in]** The direction of the mapping. For input streams, use *HAILO_DMA_BUFFER_DIRECTION_H2D* and for output streams, use *HAILO_DMA_BUFFER_DIRECTION_D2H*.

Returns Upon success, returns *HAILO_SUCCESS*. Otherwise, returns a *hailo_status* error.

virtual *hailo_status* dma_unmap_dmabuf (int dmabuf_fd, size_t size, *hailo_dma_buffer_direction_t* direction)
Un-maps a dmabuf buffer represented by the file descriptor *dmabuf_fd* for DMA transfers to/from this device, in the direction *direction*.

Parameters

- *dmabuf_fd* – [in] The file descriptor of the dmabuf to be un-mapped.
- *size* – [in] The buffer's size in bytes.
- *direction* – [in] The direction of the mapping.

Returns Upon success, returns *HAILO_SUCCESS*. Otherwise, returns a *hailo_status* error.

Expected<*Capabilities*> get_capabilities ()
Gets a struct specifying the device's capabilities.

Returns Upon success, returns *Expected* of *Capabilities*. Otherwise, returns *Unexpected* of *hailo_status* error.

Public Static Functions

static *Expected*<std::vector<std::string> scan ()
Returns the device_id string on all available devices in the system. The device id is a unique identifier for the device on the system.

Note: ethernet devices are not considered “devices in the system”, so they are not scanned in this function. use :scan_eth for ethernet devices.

Returns Upon success, returns *Expected* of a vector of std::string containing the information. Otherwise, returns *Unexpected* of *hailo_status* error.

static *Expected*<std::vector<*hailo_pcie_device_info_t*> scan_pcie ()
Returns information on all available pcie devices in the system.

Returns Upon success, returns *Expected* of a vector of *hailo_pcie_device_info_t* containing the information. Otherwise, returns *Unexpected* of *hailo_status* error.

static *Expected*<std::vector<*hailo_eth_device_info_t*> scan_eth (const std::string &interface_name, ...)
Returns information on all available ethernet devices in the system.

Parameters

- *interface_name* – [in] The name of the network interface to scan.
- *timeout* – [in] The time in milliseconds to scan devices.

Returns Upon success, returns *Expected* of a vector of *hailo_eth_device_info_t* containing the information. Otherwise, returns *Unexpected* of *hailo_status* error.

static *Expected*<std::vector<*hailo_eth_device_info_t*> scan_eth_by_host_address (const ...)
Scans ethernet device by host address.

Parameters

- *host_address* – [in] The IP address of the network interface to scan.
- *timeout* – [in] The time in milliseconds to scan devices.

Returns Upon success, returns *Expected* of a vector of *hailo_eth_device_info_t* containing the information. Otherwise, returns *Unexpected* of *hailo_status* error.

static *Expected*<std::unique_ptr<*Device*> create ()
Creates a device. If there are more than one device detected in the system, an arbitrary device is returned.

Returns Upon success, returns *Expected* of a unique_ptr to *Device* object. Otherwise, returns *Unexpected* of *hailo_status* error.

static *Expected*<std::unique_ptr<*Device*>> create(const std::string &device_id)
Creates a device by the given device id.

Parameters device_id - [in] *Device* id string, can represent several device types: [-] for pcie devices - pcie bdf (XXXX:XX:XX.X) [-] for ethernet devices - ip address (xxx.xxx.xxx.xxx)

Returns Upon success, returns *Expected* of a unique_ptr to *Device* object. Otherwise, returns *Unexpected* of *hailo_status* error.

static *Expected*<std::unique_ptr<*Device*>> create_pcie()
Creates pcie device. If there are more than one device detected in the system, an arbitrary pcie device is returned.

Returns Upon success, returns *Expected* of a unique_ptr to *Device* object. Otherwise, returns *Unexpected* of *hailo_status* error.

static *Expected*<std::unique_ptr<*Device*>> create_pcie(const *hailo_pcie_device_info_t* &device_info)
Creates a PCIe device by the given info.

Parameters device_info - [in] Information about the device to open.

Returns Upon success, returns *Expected* of a unique_ptr to *Device* object. Otherwise, returns *Unexpected* of *hailo_status* error.

static *Expected*<std::unique_ptr<*Device*>> create_eth(const *hailo_eth_device_info_t* &device_info)
Creates an ethernet device by the given info.

Parameters device_info - [in] Information about the device to open.

Returns Upon success, returns *Expected* of a unique_ptr to *Device* object. Otherwise, returns *Unexpected* of *hailo_status* error.

static *Expected*<std::unique_ptr<*Device*>> create_eth(const std::string &ip_addr)
Creates an ethernet device by IP address.

Parameters ip_addr - [in] The device IP address.

Returns Upon success, returns *Expected* of a unique_ptr to *Device* object. Otherwise, returns *Unexpected* of *hailo_status* error.

static *Expected*<std::unique_ptr<*Device*>> create_eth(const std::string &device_address, uint16_t port, ...)
Creates an ethernet device by IP address, port number, timeout duration and max number of attempts

Parameters

- device_address - [in] The device IP address.
- port - [in] The port number that the device will use for the Ethernet communication.
- timeout_milliseconds - [in] The time in milliseconds to scan devices.
- max_number_of_attempts - [in] The number of attempts to find a device.

Returns Upon success, returns *Expected* of a unique_ptr to *Device* object. Otherwise, returns *Unexpected* of *hailo_status* error.

static *Expected*<*hailo_pcie_device_info_t*> parse_pcie_device_info(const std::string ...)
Parse PCIe device BDF string into hailo device info structure.

Parameters device_info_str - [in] BDF device info, format <domain>.<bus>.<device>.<func>.

Returns Upon success, returns *Expected* of *hailo_pcie_device_info_t* containing the information. Otherwise, returns *Unexpected* of *hailo_status* error.

static *Expected*<std::string> pcie_device_info_to_string(const *hailo_pcie_device_info_t* ...)
Returns a string of pcie device info.

Parameters `device_info` - [in] A *hailo_pcie_device_info_t* containing the pcie device information.

Returns Upon success, returns *Expected* of a string containing the information. Otherwise, returns *Unexpected* of *hailo_status* error.

static *Expected*<Type> `get_device_type`(const std::string &device_id)
Returns the device type of the given device id string.

Parameters `device_id` - [in] A std::string device id to check.

Returns Upon success, returns *Expected* of the device type. Otherwise, returns *Unexpected* of *hailo_status* error.

static bool `device_ids_equal`(const std::string &first, const std::string &second)
Checks if 2 device ids represents the same device.

Parameters

- `first` - [in] A std::string first device id to check.
- `second` - [in] A std::string second device id to check.

Returns true if the device ids represents the same device.

struct `Capabilities`
The device supported capabilities

14.2. VDevice API functions

class `hailort::VDevice`
Represents a bundle of physical devices.

Public Functions

virtual *Expected*<ConfiguredNetworkGroupVector> `configure`(*Hef* &hef, const ...)
Configures the vdevice from an hef.

Parameters

- `hef` - [in] A reference to an *Hef* object to configure the vdevice by.
- `configure_params` - [in] A map of configured network group name and parameters.

Returns Upon success, returns *Expected* of a vector of configured network groups. Otherwise, returns *Unexpected* of *hailo_status* error.

virtual *Expected*<std::shared_ptr<*InferModel*>> `create_infer_model`(const std::string &hef_path, ...)
Creates the infer model from an hef

Parameters

- `hef_path` - [in] A string of an hef file.
- `name` - [in] A string of the model name (optional).

Returns Upon success, returns *Expected* of a shared pointer of infer model. Otherwise, returns *Unexpected* of *hailo_status* error.

virtual *Expected*<std::shared_ptr<*InferModel*>> `create_infer_model`(const MemoryView hef_buffer, ...)
Creates the infer model from an hef buffer

Note: During *Hef* creation, the hef_buffer's content is copied to an internal buffer.

Parameters

- `hef_buffer` – **[in]** A pointer to a buffer containing the hef file.
- `name` – **[in]** A string of the model name (optional).

Returns Upon success, returns *Expected* of a shared pointer of infer model. Otherwise, returns *Unexpected* of *hailo_status* error.

```
virtual Expected<std::shared_ptr<InferModel>> create_infer_model (std::shared_ptr<Buffer> ...)
Creates the infer model from an hef buffer
```

Parameters

- `hef_buffer` – **[in]** A pointer to a buffer containing the hef file.
- `name` – **[in]** A string of the model name (optional).

Returns Upon success, returns *Expected* of a shared pointer of infer model. Otherwise, returns *Unexpected* of *hailo_status* error.

```
virtual Expected<std::shared_ptr<InferModel>> create_infer_model (Hef hef, const std::string ...)
Creates the infer model from an hef
```

Parameters

- `hef` – **[in]** A *Hef* object
- `name` – **[in]** A string of the model name (optional).

Returns Upon success, returns *Expected* of a shared pointer of infer model. Otherwise, returns *Unexpected* of *hailo_status* error.

```
virtual Expected<std::vector<std::reference_wrapper<Device>>> get_physical_devices () const = 0
Gets the underlying physical devices.
```

Note: The returned physical devices are held in the scope of *vdevice*.

Returns Upon success, returns *Expected* of a vector of device objects. Otherwise, returns *Unexpected* of *hailo_status* error.

```
virtual Expected<std::vector<std::string>> get_physical_devices_ids () const = 0
Gets the physical device IDs.
```

Returns Upon success, returns *Expected* of a vector of `std::string` device ids objects. Otherwise, returns *Unexpected* of *hailo_status* error.

```
virtual Expected<hailo_stream_interface_t> get_default_streams_interface () const = 0
Gets the stream's default interface.
```

Returns Upon success, returns *Expected* of *hailo_stream_interface_t*. Otherwise, returns *Unexpected* of *hailo_status* error.

```
Expected<NetworkGroupsParamsMap> create_configure_params (Hef &hef) const
Create the default configure params from an hef.
```

Parameters `hef` – **[in]** A reference to an *Hef* object to create configure params by

Returns Upon success, returns *Expected* of a *NetworkGroupsParamsMap* (map of string and *ConfiguredNetworkParams*). Otherwise, returns *Unexpected* of *hailo_status* error.

```
Expected<ConfigureNetworkParams> create_configure_params (Hef &hef, const std::string ...)
Create the default configure params from an hef.
```

Parameters

- `hef` – **[in]** A reference to an *Hef* object to create configure params by

- `network_group_name` - **[in]** Name of `network_group` to make configure params for.

Returns Upon success, returns *Expected* of a *ConfigureNetworkParams*. Otherwise, returns *Unexpected* of *hailo_status* error.

virtual *hailo_status* dma_map (void *address, size_t size, *hailo_dma_buffer_direction_t* direction) = 0
Maps the buffer pointed to by *address* for DMA transfers to/from this vdevice, in the specified *data_direction*. DMA mapping of buffers in advance may improve the performance of async API. This improvement will become apparent when the buffer is reused multiple times across different async operations.

For high level API (aka *InferModel*), buffers bound using *ConfiguredInferModel::Bindings::InferStream::set_buffer* can be mapped.

For low level API (aka *InputStream/OutputStream*), buffers passed to *InputStream::write_async* and *OutputStream::read_async* can be mapped.

Note: The DMA mapping will be released upon calling *dma_unmap()* with *address*, *size* and *data_direction*, or when the *VDevice* object is destroyed.

Note: The buffer pointed to by *address* cannot be released until it is unmapped (via *dma_unmap()* or *VDevice* destruction).

Parameters

- `address` - **[in]** The address of the buffer to be mapped.
- `size` - **[in]** The buffer's size in bytes.
- `direction` - **[in]** The direction of the mapping. For input streams, use `HAILO_DMA_BUFFER_DIRECTION_H2D` and for output streams, use `HAILO_DMA_BUFFER_DIRECTION_D2H`.

Returns Upon success, returns *HAILO_SUCCESS*. Otherwise, returns a *hailo_status* error.

virtual *hailo_status* dma_unmap (void *address, size_t size, *hailo_dma_buffer_direction_t* direction) = 0
Un-maps a buffer buffer pointed to by *address* for DMA transfers to/from this vdevice, in the direction *direction*.

Parameters

- `address` - **[in]** The address of the buffer to be un-mapped.
- `size` - **[in]** The buffer's size in bytes.
- `direction` - **[in]** The direction of the mapping.

Returns Upon success, returns *HAILO_SUCCESS*. Otherwise, returns a *hailo_status* error.

virtual *hailo_status* dma_map_dmabuf (int dmabuf_fd, size_t size, *hailo_dma_buffer_direction_t* direction) = 0
Maps the dmabuf represented by the file descriptor *dmabuf_fd* for DMA transfers to/from this vdevice, in the specified *data_direction*. DMA mapping of buffers in advance may improve the performance of async API. This improvement will become apparent when the buffer is reused multiple times across different async operations.

For high level API (aka *InferModel*), buffers bound using *ConfiguredInferModel::Bindings::InferStream::set_buffer* can be mapped.

For low level API (aka *InputStream/OutputStream*), buffers passed to *InputStream::write_async* and *OutputStream::read_async* can be mapped.

Note: The DMA mapping will be released upon calling `dma_unmap_dmabuf()` with `dmabuf_fd`, `size` and `data_direction`, or when the `VDevice` object is destroyed.

Parameters

- `dmabuf_fd` – **[in]** The file descriptor of the dmabuf to be mapped.
- `size` – **[in]** The buffer's size in bytes.
- `direction` – **[in]** The direction of the mapping. For input streams, use `HAILO_DMA_BUFFER_DIRECTION_H2D` and for output streams, use `HAILO_DMA_BUFFER_DIRECTION_D2H`.

Returns Upon success, returns `HAILO_SUCCESS`. Otherwise, returns a `hailo_status` error.

virtual `hailo_status` `dma_unmap_dmabuf` (int `dmabuf_fd`, size_t `size`, `hailo_dma_buffer_direction_t` ...)
 Un-maps a dmabuf buffer represented by the file descriptor `dmabuf_fd` for DMA transfers to/from this vdevice, in the direction `direction`.

Parameters

- `dmabuf_fd` – **[in]** The file descriptor of the dmabuf to be un-mapped.
- `size` – **[in]** The buffer's size in bytes.
- `direction` – **[in]** The direction of the mapping.

Returns Upon success, returns `HAILO_SUCCESS`. Otherwise, returns a `hailo_status` error.

Public Static Functions

static `Expected`<std::unique_ptr<`VDevice`>> `create` (const `hailo_vdevice_params_t` ¶ms)
 Creates a vdevice.

Parameters `params` – **[in]** A `hailo_vdevice_params_t`.

Returns Upon success, returns `Expected` of a unique_ptr to `VDevice` object. Otherwise, returns `Unexpected` of `hailo_status` error.

static `Expected`<std::shared_ptr<`VDevice`>> `create_shared` (const `hailo_vdevice_params_t` ¶ms)
 Creates a vdevice.

Parameters `params` – **[in]** A `hailo_vdevice_params_t`.

Returns Upon success, returns `Expected` of a shared_ptr to `VDevice` object. Otherwise, returns `Unexpected` of `hailo_status` error.

static `Expected`<std::unique_ptr<`VDevice`>> `create` ()
 Creates a vdevice.

Note: calling this create method will apply default vdevice params.

Returns Upon success, returns `Expected` of a unique_ptr to `VDevice` object. Otherwise, returns `Unexpected` of `hailo_status` error.

static `Expected`<std::shared_ptr<`VDevice`>> `create_shared` ()
 Creates a vdevice.

Note: calling this create method will apply default vdevice params.

Returns Upon success, returns `Expected` of a shared_ptr to `VDevice` object. Otherwise, returns `Unexpected` of `hailo_status` error.

```
static Expected<std::unique_ptr<VDevice>> create (const std::vector<std::string> &device_ids)
    Creates a vdevice from the given physical device ids.
```

Note: calling this create method will apply default vdevice params.

Parameters `device_ids` – **[in]** A vector of `std::string`, represents the device-ids from which to create the `VDevice`.

Returns Upon success, returns `Expected` of a `unique_ptr` to `VDevice` object. Otherwise, returns `Unexpected` of `hailo_status` error.

```
static Expected<std::shared_ptr<VDevice>> create_shared (const std::vector<std::string> &device_ids)
    Creates a vdevice from the given physical device ids.
```

Note: calling this create method will apply default vdevice params.

Parameters `device_ids` – **[in]** A vector of `std::string`, represents the device-ids from which to create the `VDevice`.

Returns Upon success, returns `Expected` of a `shared_ptr` to `VDevice` object. Otherwise, returns `Unexpected` of `hailo_status` error.

14.3. HEF API defines and functions

```
struct hailort::ConfigureNetworkParams
    Hailo configure parameters per network_group. Analogical to hailo_configure_network_group_params_t
```

Public Functions

```
ConfigureNetworkParams ( ) = default
```

```
inline ConfigureNetworkParams (const hailo_configure_network_group_params_t &params)
```

```
bool operator== (const ConfigureNetworkParams &other) const
```

```
bool operator!= (const ConfigureNetworkParams &other) const
```

Public Members

```
uint16_t batch_size
```

```
hailo_power_mode_t power_mode
```

```
hailo_latency_measurement_flags_t latency
```

```
std::map<std::string, hailo_stream_parameters_t> stream_params_by_name
```

```
std::map<std::string, hailo_network_parameters_t> network_params_by_name
```

```
class hailort::Hef
```

```
    HEF model that can be loaded to Hailo devices
```

Public Functions

Expected<std::vector<[hailo_stream_info_t](#)> get_input_stream_infos (const std::string &name = ...) Gets input streams informations.

Parameters name – [in] The name of the network or network_group which contains the input stream_infos. In case network group name is given, the function returns the input stream infos of all the networks of the given network group. In case network name is given (provided by [get_network_infos](#)), the function returns the input stream infos of the given network. If NULL is passed, the function returns the input stream infos of all the networks of the first network group.

Returns Upon success, returns a vector of [hailo_stream_info_t](#), containing each stream's information. Otherwise, returns a [hailo_status](#) error.

Expected<std::vector<[hailo_stream_info_t](#)> get_output_stream_infos (const std::string &name = ...) Gets output streams informations.

Parameters name – [in] The name of the network or network_group which contains the output stream_infos. In case network group name is given, the function returns the output stream infos of all the networks of the given network group. In case network name is given (provided by [get_network_infos](#)), the function returns the output stream infos of the given network. If NULL is passed, the function returns the output stream infos of all the networks of the first network group.

Returns Upon success, returns a vector of [hailo_stream_info_t](#), containing each stream's information. Otherwise, returns a [hailo_status](#) error.

Expected<std::vector<[hailo_stream_info_t](#)> get_all_stream_infos (const std::string &name = "") const Gets all streams informations.

Parameters name – [in] The name of the network or network_group which contains the stream_infos. In case network group name is given, the function returns all stream infos of all the networks of the given network group. In case network name is given (provided by [get_network_infos](#)), the function returns all stream infos of the given network. If NULL is passed, the function returns all the stream infos of all the networks of the first network group.

Returns Upon success, returns *Expected* of a vector of [hailo_stream_info_t](#), containing each stream's information. Otherwise, returns *Unexpected* of [hailo_status](#) error.

Expected<[hailo_stream_info_t](#)> get_stream_info_by_name (const std::string &stream_name, ...) Gets stream's information from it's name.

Parameters

- stream_name – [in] The name of the stream as presented in the [Hef](#).
- stream_direction – [in] Indicates the stream direction.
- net_group_name – [in] The name of the network_group which contains the stream's information. If not passed, the first network_group in the [Hef](#) will be addressed.

Returns Upon success, returns *Expected* of [hailo_stream_info_t](#). Otherwise, returns *Unexpected* of [hailo_status](#) error.

Expected<std::vector<[hailo_vstream_info_t](#)> get_input_vstream_infos (const std::string &name = ...) Gets input virtual streams infos.

Parameters name – [in] The name of the network or network_group which contains the input virtual stream_infos. In case network group name is given, the function returns the input virtual stream infos of all the networks of the given network group. In case network name is given (provided by [get_network_infos](#)), the function returns the input virtual stream infos of the given network. If NULL is passed, the function returns the input virtual stream infos of all the networks of the first network group.

Returns Upon success, returns *Expected* of a vector of [hailo_vstream_info_t](#). Otherwise, returns *Unexpected* of [hailo_status](#) error.

Expected<std::vector<*hailo_vstream_info_t*> get_output_vstream_infos (const std::string &name ...)
Gets output virtual streams infos.

Parameters name - [in] The name of the network or network_group which contains the output virtual stream_infos. In case network group name is given, the function returns the output virtual stream infos of all the networks of the given network group. In case network name is given (provided by *get_network_infos*), the function returns the output virtual stream infos of the given network. If NULL is passed, the function returns the output virtual stream infos of all the networks of the first network group.

Returns Upon success, returns *Expected* of a vector of *hailo_vstream_info_t*. Otherwise, returns *Unexpected* of *hailo_status* error.

Expected<std::vector<*hailo_vstream_info_t*> get_all_vstream_infos (const std::string &name = ...)
Gets all virtual streams infos.

Parameters name - [in] The name of the network or network_group which contains the virtual stream_infos. In case network group name is given, the function returns all virtual stream infos of all the networks of the given network group. In case network name is given (provided by *get_network_infos*), the function returns all virtual stream infos of the given network. If NULL is passed, the function returns all the virtual stream infos of all the networks of the first network group.

Returns Upon success, returns *Expected* of a vector of *hailo_vstream_info_t*. Otherwise, returns *Unexpected* of *hailo_status* error.

Expected<std::vector<std::string> get_sorted_output_names (const std::string ...)
Gets sorted output vstreams names.

Parameters net_group_name - [in] The name of the network_group which contains the streams information. If not passed, the first network_group in the *Hef* will be addressed.

Returns Upon success, returns *Expected* of a sorted vector of output vstreams names. Otherwise, returns *Unexpected* of *hailo_status* error.

Expected<size_t> get_number_of_input_streams (const std::string &net_group_name = "") const
Gets the number of low-level input streams.

Parameters net_group_name - [in] The name of the network_group which contains the streams information. If not passed, the first network_group in the *Hef* will be addressed.

Returns Upon success, returns *Expected* containing the number of low-level input streams. Otherwise, returns *Unexpected* of *hailo_status* error.

Expected<size_t> get_number_of_output_streams (const std::string &net_group_name = "") const
Gets the number of low-level output streams.

Parameters net_group_name - [in] The name of the network_group which contains the streams information. If not passed, the first network_group in the *Hef* will be addressed.

Returns Upon success, returns *Expected* containing the number of low-level output streams. Otherwise, returns *Unexpected* of *hailo_status* error.

Expected<float64_t> get_bottleneck_fps (const std::string &net_group_name = "") const
Gets bottleneck FPS.

Parameters net_group_name - [in] The name of the network_group which contains the information. If not passed, the first network_group in the *Hef* will be addressed.

Returns Upon success, returns *Expected* containing the bottleneck FPS number. Otherwise, returns *Unexpected* of *hailo_status* error.

Expected<*hailo_device_architecture_t*> get_hef_device_arch() const
Get device Architecture HEF was compiled for.

Returns Upon success, returns *Expected* containing the device architecture the HEF was compiled for. Otherwise, returns *Unexpected* of *hailo_status* error.

Expected<std::vector<std::string> get_stream_names_from_vstream_name(const std::string ...)
Gets all stream names under the given vstream name

Parameters

- vstream_name - **[in]** The name of the vstream.
- net_group_name - **[in]** The name of the network_group which contains the streams information. If not passed, the first network_group in the *Hef* will be addressed.

Returns Upon success, returns *Expected* of a vector of all stream names linked to the provided vstream. Otherwise, returns *Unexpected* of *hailo_status* error.

Expected<std::vector<std::string> get_vstream_names_from_stream_name(const std::string ...)
Get all vstream names under the given stream name

Parameters

- stream_name - **[in]** The name of the low-level stream.
- net_group_name - **[in]** The name of the network_group which contains the streams information. If not passed, the first network_group in the *Hef* will be addressed.

Returns Upon success, returns *Expected* of a vector of all stream names linked to the provided vstream.

Returns Upon success, returns of a vector of all vstream names linked to the provided stream. Otherwise, returns *Unexpected* of *hailo_status* error.

Expected<std::string> get_vstream_name_from_original_name(const std::string ...)
Gets vstream name from original layer name.

Parameters

- original_name - **[in]** The original layer name as presented in the *Hef*.
- net_group_name - **[in]** The name of the network_group which contains the streams information. If not passed, the first network_group in the *Hef* will be addressed.

Returns Upon success, returns *Expected* containing the vstream's name. Otherwise, returns *Unexpected* of *hailo_status* error.

Expected<std::vector<std::string> get_original_names_from_vstream_name(const ...)
Gets original names from vstream name.

Parameters

- vstream_name - **[in]** The name of the vstream as presented in the *Hef*.
- net_group_name - **[in]** The name of the network_group which contains the streams information. If not passed, the first network_group in the *Hef* will be addressed.

Returns Upon success, returns *Expected* of a vector of all original names linked to the provided vstream. Otherwise, returns *Unexpected* of *hailo_status* error.

std::vector<std::string> get_network_groups_names() const
Gets all network groups names in the *Hef*.

Returns Returns a vector of all network groups names.

Expected<std::vector<hailo_network_group_info_t> get_network_groups_infos() const
Gets all network groups infos in the *Hef*.

Returns Upon success, returns *Expected* of a vector of *hailo_network_group_info_t*. Otherwise, returns *Unexpected* of *hailo_status* error.

Expected<NetworkGroupsParamsMap> create_configure_params(hailo_stream_interface_t ...)
Creates the default configure params for the *Hef*. The user can modify the given params before configuring the network.

Parameters stream_interface - **[in]** Stream interface to use on the network.

Returns Upon success, returns *Expected* of *NetworkGroupsParamsMap*. Otherwise, returns *Unexpected* of *hailo_status* error.

Expected<*ConfigureNetworkParams*> `create_configure_params(hailo_stream_interface_t ...)`
Creates the default configure params for the *Hef*. The user can modify the given params before configuring the network.

Parameters

- `stream_interface` - **[in]** Stream interface to use on the network.
- `network_group_name` - **[in]** Name of `network_group` to make configure params for.

Returns Upon success, returns *Expected* of *ConfigureNetworkParams*. Otherwise, returns *Unexpected* of *hailo_status* error.

Expected<*NetworkGroupsParamsMap*> `create_configure_params_mipi_input(hailo_stream_interface_t ...)`
Creates the default configure params for the *Hef*, where all inputs stream params are init to be MIPI type. The user can modify the given params before configuring the network.

Parameters

- `output_interface` - **[in]** Stream interface to use on the output streams.
- `mipi_params` - **[in]** Specific mipi params.

Returns Upon success, returns *Expected* of *NetworkGroupsParamsMap*, which maps network group name to configured network group params. Otherwise, returns *Unexpected* of *hailo_status* error.

Expected<*ConfigureNetworkParams*> `create_configure_params_mipi_input(hailo_stream_interface_t ...)`
Creates the default configure params for the *Hef*, where all inputs stream params are init to be MIPI type. The user can modify the given params before configuring the network.

Parameters

- `output_interface` - **[in]** Stream interface to use on the output streams.
- `mipi_params` - **[in]** Specific mipi params
- `network_group_name` - **[in]** Name of `network_group` to make configure params for.

Returns Upon success, returns *Expected* of *ConfigureNetworkParams*. Otherwise, returns *Unexpected* of *hailo_status* error.

Expected<`std::map<std::string, hailo_stream_parameters_t>`> `create_stream_parameters_by_name(const ...)`
Creates streams params with default values.

Parameters

- `net_group_name` - **[in]** The name of the `network_group` for which to create the stream parameters for. If an empty string is given, the first `network_group` in the *Hef* will be addressed.
- `stream_interface` - **[in]** A *hailo_stream_interface_t* indicating which *hailo_stream_parameters_t* to create for the output streams.

Returns Upon success, returns *Expected* of a map of stream name to stream params. Otherwise, returns *Unexpected* of *hailo_status* error.

Expected<`std::map<std::string, hailo_network_parameters_t>`> `create_network_parameters_by_name(const ...)`
Creates networks params with default values.

Parameters `net_group_name` - **[in]** The name of the `network_group` for which to create the network parameters for. If an empty string is given, the first `network_group` in the *Hef* will be addressed.

Returns Upon success, returns *Expected* of a map of network name to network params. Otherwise, returns *Unexpected* of *hailo_status* error.

Expected<std::map<std::string, *hailo_stream_parameters_t*>> create_stream_parameters_by_name_mipi_input(
Creates MIPI input stream params.

Parameters

- **net_group_name** - **[in]** The name of the network_group for which to create the stream parameters for. If an empty string is given, the first network_group in the *Hef* will be addressed.
- **output_interface** - **[in]** A *hailo_stream_interface_t* indicating which *hailo_stream_parameters_t* to create for the input streams params.
- **mipi_params** - **[in]** A *hailo_mipi_input_stream_params_t* object which contains the MIPI params.

Returns Upon success, returns *Expected* of a map of input stream name to stream params. Otherwise, returns *Unexpected* of *hailo_status* error.

Expected<std::map<std::string, *hailo_vstream_params_t*>> make_input_vstream_params(const ...)
Creates input virtual stream params for a given network_group.

Parameters

- **name** - **[in]** The name of the network or network_group which user wishes to create input virtual stream params for. In case network group name is given, the function returns the input virtual stream params of all the networks of the given network group. In case network name is given (provided by *get_network_infos*), the function returns the input virtual stream params of the given network. If NULL is passed, the function returns the input virtual stream params of all the networks of the first network group.
- **unused** - **[in]** Unused.
- **format_type** - **[in]** The default format type for all input virtual streams.
- **timeout_ms** - **[in]** The default timeout in milliseconds for all input virtual streams.
- **queue_size** - **[in]** The default queue size for all input virtual streams.

Returns Upon success, returns *Expected* of a map of input virtual stream name to params. Otherwise, returns *Unexpected* of *hailo_status* error.

Expected<std::map<std::string, *hailo_vstream_params_t*>> make_output_vstream_params(const ...)
Creates output virtual stream params for a given network_group.

Parameters

- **name** - **[in]** The name of the network or network_group which user wishes to create output virtual stream params for. In case network group name is given, the function returns the output virtual stream params of all the networks of the given network group. In case network name is given (provided by *get_network_infos*), the function returns the output virtual stream params of the given network. If NULL is passed, the function returns the output virtual stream params of all the networks of the first network group.
- **unused** - **[in]** Unused.
- **format_type** - **[in]** The default format type for all output virtual streams.
- **timeout_ms** - **[in]** The default timeout in milliseconds for all output virtual streams.
- **queue_size** - **[in]** The default queue size for all output virtual streams.

Returns Upon success, returns *Expected* of a map of output virtual stream name to params. Otherwise, returns *Unexpected* of *hailo_status* error.

Expected<std::vector<*hailo_network_info_t*>> get_network_infos(const std::string &net_group_name ...)
Gets all networks informations.

Parameters **net_group_name** - **[in]** The name of the network_group which contains the network information. If NULL is passed, the function returns the network infos of all the networks of the first network group.

Returns Upon success, returns *Expected* of a vector of *hailo_network_info_t*, containing each networks's information. Otherwise, returns *Unexpected* of *hailo_status* error.

`std::string hash() const`
Returns a unique hash for the specific *Hef*.

Returns A unique string hash for the *Hef*. Hefs created based on identical files will return identical hashes.

Public Static Functions

`static Expected<Hef> create(const std::string &hef_path)`
Creates an *Hef* from a file.

Parameters `hef_path` - [in] The path of the *Hef* file.

Returns Upon success, returns *Expected* of *Hef*. Otherwise, returns *Unexpected* of *hailo_status* error.

`static Expected<Hef> create(const MemoryView &hef_buffer)`
Creates an *Hef* from a buffer.

Note: During *Hef* creation, the buffer's content is copied to an internal buffer.

Parameters `hef_buffer` - [in] A buffer that contains the *Hef* content.

Returns Upon success, returns *Expected* of *Hef*. Otherwise, returns *Unexpected* of *hailo_status* error.

`static Expected<Hef> create(std::shared_ptr<Buffer> hef_buffer)`
Creates an *Hef* from a buffer.

Parameters `hef_buffer` - [in] A buffer that contains the *Hef* content.

Returns Upon success, returns *Expected* of *Hef*. Otherwise, returns *Unexpected* of *hailo_status* error.

`static Expected<std::string> device_arch_to_string(const hailo_device_architecture_t arch)`
Get string of device architecture HEF was compiled for.

Parameters `arch` - [in] *hailo_device_architecture_t* representing the device architecture of the HEF

Returns Upon success, returns string representing the device architecture the HEF was compiled for. Otherwise, returns *Unexpected* of *hailo_status* error.

14.4. Network group API defines and functions

`class hailort::ActivatedNetworkGroup`
Activated network_group that can be used to send/receive data

Public Functions

`virtual const std::string &get_network_group_name() const = 0`

Returns The network group name.

`virtual uint32_t get_invalid_frames_count() = 0`

Returns The number of invalid frames.

class `hailort::ConfiguredNetworkGroup`
Loaded network_group that can be activated

Public Functions

virtual const std::string &get_network_group_name() const = 0

Returns The network group name.

virtual const std::string &name() const = 0

Returns The network group name.

virtual *Expected*<*hailo_stream_interface_t*> get_default_streams_interface() = 0

Gets the stream's default interface.

Returns Upon success, returns *Expected* of *hailo_stream_interface_t*. Otherwise, returns *Unexpected* of *hailo_status* error.

virtual std::vector<std::reference_wrapper<*InputStream*>> get_input_streams_by_interface(*hailo_stream_interface_t*)

Gets all input streams with the given *interface*.

Parameters *stream_interface* - [in] A *hailo_stream_interface_t* indicating which *InputStream* to return.

Returns Upon success, returns a vector of *InputStream*.

virtual std::vector<std::reference_wrapper<*OutputStream*>> get_output_streams_by_interface(*hailo_stream_interface_t*)

Gets all output streams with the given *interface*.

Parameters *stream_interface* - [in] A *hailo_stream_interface_t* indicating which *OutputStream* to return.

Returns Upon success, returns a vector of *OutputStream*.

virtual *ExpectedRef*<*InputStream*> get_input_stream_by_name(const std::string &name) = 0

Gets input stream by stream name.

Parameters *name* - [in] The name of the input stream to retrieve.

Returns Upon success, returns *ExpectedRef* of *InputStream*. Otherwise, returns *Unexpected* of *hailo_status* error.

virtual *ExpectedRef*<*OutputStream*> get_output_stream_by_name(const std::string &name) = 0

Gets output stream by stream name.

Parameters *name* - [in] The name of the input stream to retrieve.

Returns Upon success, returns *ExpectedRef* of *OutputStream*. Otherwise, returns *Unexpected* of *hailo_status* error.

virtual *Expected*<*InputStreamRefVector*> get_input_streams_by_network(const std::string &name)

Parameters *network_name* - [in] Network name of the requested input streams. If not passed, all the networks in the network group will be addressed.

Returns Upon success, returns *Expected* of vector *InputStream*. Otherwise, returns *Unexpected* of *hailo_status* error.

virtual *Expected*<*OutputStreamRefVector*> get_output_streams_by_network(const std::string &name)

Parameters *network_name* - [in] Network name of the requested output streams. If not passed, all the networks in the network group will be addressed.

Returns Upon success, returns *Expected* of vector *OutputStream*. Otherwise, returns *Unexpected* of *hailo_status* error.

```
virtual InputStreamRefVector get_input_streams() = 0
```

Returns All input streams.

```
virtual OutputStreamRefVector get_output_streams() = 0
```

Returns All output streams.

```
virtual Expected<LatencyMeasurementResult> get_latency_measurement(const std::string ...)
```

Parameters `network_name` - **[in]** Network name of the requested latency measurement. If not passed, all the networks in the network group will be addressed, and the resulted measurement is average latency of all networks.

Returns Upon success, returns *Expected* of LatencyMeasurementResult object containing the output latency result. Otherwise, returns *Unexpected* of *hailo_status* error.

```
virtual Expected<OutputStreamWithParamsVector> get_output_streams_from_vstream_names(const ...)
```

Gets output streams and their vstream params from vstreams names.

Note: The output streams returned here are streams that corresponds to the names in outputs_params. If outputs_params contains a demux edge name, then all its predecessors names must be in outputs_params as well and the return value will contain the stream that corresponds to those edges.

Parameters `outputs_params` - **[in]** Map of output vstream name and params.

Returns Upon success, returns *Expected* of OutputStreamWithParamsVector. Otherwise, returns *Unexpected* of *hailo_status* error.

```
Expected<std::unique_ptr<ActivatedNetworkGroup>> activate()
```

Activates hailo device inner-resources for inference.

Returns Upon success, returns *Expected* of a pointer to *ActivatedNetworkGroup* object. Otherwise, returns *Unexpected* of *hailo_status* error.

```
virtual Expected<std::unique_ptr<ActivatedNetworkGroup>> activate(const ...)
```

Activates hailo device inner-resources for inference.

Parameters `network_group_params` - **[in]** Parameters for the activation.

Returns Upon success, returns *Expected* of a pointer to *ActivatedNetworkGroup* object. Otherwise, returns *Unexpected* of *hailo_status* error.

```
virtual hailo_status wait_for_activation(const std::chrono::milliseconds &timeout) = 0
```

Block until network group is activated, or until timeout is passed.

Parameters `timeout` - **[in]** The timeout in milliseconds. If *timeout* is zero, the function returns immediately. If *timeout* is HAILO_INFINITE, the function returns only when the event is signaled.

Returns Upon success, returns *HAILO_SUCCESS*. Otherwise, returns a *hailo_status* error.

```
virtual hailo_status shutdown() = 0
```

Shutdown the network group. Makes sure all ongoing async operations are canceled. All async callbacks of transfers that have not been completed will be called with status *HAILO_STREAM_ABORT*. Any resources attached to the network group may be released after function returns.

Note: Calling this function is optional, and it is used to shutdown network group while there is still ongoing inference.

Returns Upon success, returns *HAILO_SUCCESS*. Otherwise, returns a *hailo_status* error.

virtual *Expected*<std::map<std::string, *hailo_vstream_params_t*>> make_input_vstream_params(bool...)
Creates input virtual stream params.

Parameters

- `unused` - **[in]** Unused.
- `format_type` - **[in]** The default format type for all input virtual streams.
- `timeout_ms` - **[in]** The default timeout in milliseconds for all input virtual streams.
- `queue_size` - **[in]** The default queue size for all input virtual streams.
- `network_name` - **[in]** Network name of the requested virtual stream params. If not passed, all the networks in the network group will be addressed.

Returns Upon success, returns *Expected* of a map of name to vstream params. Otherwise, returns *Unexpected* of *hailo_status* error.

virtual *Expected*<std::map<std::string, *hailo_vstream_params_t*>> make_output_vstream_params(bool...)
Creates output virtual stream params.

Parameters

- `unused` - **[in]** Unused.
- `format_type` - **[in]** The default format type for all output virtual streams.
- `timeout_ms` - **[in]** The default timeout in milliseconds for all output virtual streams.
- `queue_size` - **[in]** The default queue size for all output virtual streams.
- `network_name` - **[in]** Network name of the requested virtual stream params. If not passed, all the networks in the network group will be addressed.

Returns Upon success, returns *Expected* of a map of name to vstream params. Otherwise, returns *Unexpected* of *hailo_status* error.

virtual *Expected*<std::vector<std::map<std::string, *hailo_vstream_params_t*>>> make_output_vstream_params_groups
Creates output virtual stream params. The groups are splitted with respect to their low-level streams.

Parameters

- `unused` - **[in]** Unused.
- `format_type` - **[in]** The default format type for all output virtual streams.
- `timeout_ms` - **[in]** The default timeout in milliseconds for all output virtual streams.
- `queue_size` - **[in]** The default queue size for all output virtual streams.

Returns Upon success, returns *Expected* of a vector of maps, mapping name to vstream params, where each map represents a params group. Otherwise, returns *Unexpected* of *hailo_status* error.

virtual *Expected*<std::vector<std::vector<std::string>>> get_output_vstream_groups() = 0
Gets output virtual stream groups for given network_group. The groups are splitted with respect to their low-level streams.

Returns Upon success, returns *Expected* of a map of vstream name to group index. Otherwise, returns *Unexpected* of *hailo_status* error.

virtual *Expected*<std::vector<*hailo_network_info_t*>> get_network_infos() const = 0
Gets all network infos of the configured network group.

Returns Upon success, returns *Expected* of a vector of all network infos of the configured network group. Otherwise, returns *Unexpected* of *hailo_status* error.

virtual *Expected*<std::vector<*hailo_stream_info_t*>> get_all_stream_infos(const std::string ...)

Parameters `network_name` - **[in]** Network name of the requested stream infos. If not passed, all the networks in the network group will be addressed.

Returns Upon success, returns *Expected* of all stream infos of the configured network group. Otherwise, returns *Unexpected* of *hailo_status* error.

```
virtual Expected<std::vector<hailo_vstream_info_t>> get_input_vstream_infos ( const std::string ... )
```

Parameters *network_name* - **[in]** Network name of the requested virtual stream infos. If not passed, all the networks in the network group will be addressed.

Returns Upon success, returns *Expected* of all input vstreams infos of the configured network group. Otherwise, returns *Unexpected* of *hailo_status* error.

```
virtual Expected<std::vector<hailo_vstream_info_t>> get_output_vstream_infos ( const std::string ... )
```

Parameters *network_name* - **[in]** Network name of the requested virtual stream infos. If not passed, all the networks in the network group will be addressed.

Returns Upon success, returns *Expected* of all output vstreams infos of the configured network group. Otherwise, returns *Unexpected* of *hailo_status* error.

```
virtual Expected<std::vector<hailo_vstream_info_t>> get_all_vstream_infos ( const std::string ... )
```

Parameters *network_name* - **[in]** Network name of the requested virtual stream infos. If not passed, all the networks in the network group will be addressed.

Returns Upon success, returns *Expected* of all vstreams infos of the configured network group. Otherwise, returns *Unexpected* of *hailo_status* error.

```
virtual bool is_scheduled ( ) const = 0
```

Returns whether the network group is managed by the model scheduler.

```
virtual hailo_status set_scheduler_timeout ( const std::chrono::milliseconds &timeout, const ... )
```

Sets the maximum time period that may pass before receiving run time from the scheduler. This will occur providing at least one send request has been sent, there is no minimum requirement for send requests, (e.g. threshold - see *set_scheduler_threshold()*).

Note: The new time period will be measured after the previous time the scheduler allocated run time to this network group.

Note: Using this function is only allowed when *scheduling_algorithm* is not *HAILO_SCHEDULING_ALGORITHM_NONE*.

Note: The default timeout is 0ms.

Note: Currently, setting the timeout for a specific network is not supported.

Parameters

- *timeout* - **[in]** Timeout in milliseconds.
- *network_name* - **[in]** Network name for which to set the timeout. If not passed, the timeout will be set for all the networks in the network group.

Returns Upon success, returns *HAILO_SUCCESS*. Otherwise, returns a *hailo_status* error.

virtual *hailo_status* `set_scheduler_threshold(uint32_t threshold, const std::string ...)`
Sets the minimum number of send requests required before the network is considered ready to get run time from the scheduler.

Note: Using this function is only allowed when `scheduling_algorithm` is not `HAILO_SCHEDULING_ALGORITHM_NONE`.

Note: The default threshold is 1.

Note: If at least one send request has been sent, but the threshold is not reached within a set time period (e.g. timeout - see `hailo_set_scheduler_timeout()`), the scheduler will consider the network ready regardless.

Note: Currently, setting the threshold for a specific network is not supported.

Parameters

- `threshold` - **[in]** Threshold in number of frames.
- `network_name` - **[in]** Network name for which to set the threshold. If not passed, the threshold will be set for all the networks in the network group.

Returns Upon success, returns `HAILO_SUCCESS`. Otherwise, returns a *hailo_status* error.

virtual *hailo_status* `set_scheduler_priority(uint8_t priority, const std::string &network_name = ...)`
Sets the priority of the network. When the network group scheduler will choose the next network, networks with higher priority will be prioritized in the selection. bigger number represent higher priority.

Note: Using this function is only allowed when `scheduling_algorithm` is not `HAILO_SCHEDULING_ALGORITHM_NONE`.

Note: The default priority is `HAILO_SCHEDULER_PRIORITY_NORMAL`.

Note: Currently, setting the priority for a specific network is not supported.

Parameters

- `priority` - **[in]** Priority as a number between `HAILO_SCHEDULER_PRIORITY_MIN` - `HAILO_SCHEDULER_PRIORITY_MAX`.
- `network_name` - **[in]** Network name for which to set the Priority. If not passed, the priority will be set for all the networks in the network group.

Returns Upon success, returns `HAILO_SUCCESS`. Otherwise, returns a *hailo_status* error.

virtual bool `is_multi_context()` const = 0

Returns Is the network group multi-context or not.

virtual const *ConfigureNetworkParams* `get_config_params()` const = 0

Returns The configuration parameters this network group was initialized with.

14.5. Stream API functions

class `hailort::InputStream`

Input (host to device) stream representation

Public Types

using `TransferDoneCallback` = std::function<void(const [CompletionInfo](#) &completion_info)>
Async transfer complete callback prototype.

Public Functions

virtual `hailo_status` `set_timeout`(std::chrono::milliseconds timeout) = 0
Set new timeout value to the input stream

Parameters `timeout` – [in] The new timeout value to be set in milliseconds.

Returns Upon success, returns [HAILO_SUCCESS](#). Otherwise, returns a `hailo_status` error.

virtual std::chrono::milliseconds `get_timeout`() const = 0

Returns The input stream's timeout in milliseconds.

virtual `hailo_stream_interface_t` `get_interface`() const = 0

Returns The input stream's interface.

virtual `hailo_status` `abort`() = 0
Aborting the stream.

Note: This function is deprecated. One should use [ConfiguredNetworkGroup::shutdown\(\)](#)

Returns Upon success, returns [HAILO_SUCCESS](#). Otherwise, returns a `hailo_status` error.

virtual `hailo_status` `clear_abort`() = 0
Clearing the aborted state of the stream.

Note: This function is deprecated. To reuse network after shutdown, reconfigure it.

Returns Upon success, returns [HAILO_SUCCESS](#). Otherwise, returns a `hailo_status` error.

virtual `hailo_status` `flush`()
Writes all pending data to the underlying stream.

Returns Upon success, returns [HAILO_SUCCESS](#). Otherwise, returns a `hailo_status` error.

EventPtr &`get_network_group_activated_event`()

Returns a pointer for network group activated event.

virtual bool `is_scheduled`() = 0

Returns whether the stream is managed by the model scheduler.

virtual `hailo_status` `write`(const MemoryView &buffer) = 0
Writes the entire buffer to the stream without transformations.

Note: `buffer` is expected to be in the format dictated by `this.stream_info.format`

Note: `buffer.size()` is expected to be `get_frame_size()`.

Parameters `buffer` – [in] The buffer to be written.

Returns Upon success, returns `HAILO_SUCCESS`. Otherwise, returns an `hailo_status` error.

virtual `hailo_status` `write`(const void *buffer, size_t size) = 0
Writes the entire buffer to the stream without transformations.

Note: `buffer` is expected to be in the format dictated by `this.stream_info.format`

Note: `size` is expected to be `get_frame_size()`.

Parameters

- `buffer` – [in] The buffer to be written.
- `size` – [in] The size of the buffer given.

Returns Upon success, returns `HAILO_SUCCESS`. Otherwise, returns an `hailo_status` error.

virtual `hailo_status` `wait_for_async_ready`(size_t transfer_size, std::chrono::milliseconds timeout)
Waits until the stream is ready to launch a new `write_async()` operation. Each stream contains some limited sized queue for ongoing transfers. Calling `get_async_max_queue_size()` will return the queue size for current stream.

Parameters

- `transfer_size` – [in] Must be `get_frame_size()`.
- `timeout` – [in] Amount of time to wait until the stream is ready in milliseconds.

Returns Upon success, returns `HAILO_SUCCESS`. Otherwise:

- If `timeout` has passed and the stream is not ready, returns `HAILO_TIMEOUT`.
- In any other error case, returns `hailo_status` error.

virtual `Expected<size_t>` `get_async_max_queue_size`() const
Returns the maximum amount of frames that can be simultaneously written to the stream (by `write_async()` calls) before any one of the write operations is complete, as signified by `user_callback` being called.

Returns Upon success, returns `Expected` of a the queue size. Otherwise, returns `Unexpected` of `hailo_status` error.

virtual `hailo_status` `write_async`(const MemoryView &buffer, const `TransferDoneCallback` ...)
Writes the contents of `buffer` to the stream asynchronously, initiating a deferred operation that will be completed later.

- If the function call succeeds (i.e., `write_async()` returns `HAILO_SUCCESS`), the deferred operation has been initiated. Until `user_callback` is called, the user cannot change or delete `buffer`.
- If the function call fails (i.e., `write_async()` returns a status other than `HAILO_SUCCESS`), the deferred operation will not be initiated and `user_callback` will not be invoked. The user is free to change or delete `buffer`.
- `user_callback` is triggered upon successful completion or failure of the deferred operation. The callback receives a `CompletionInfo` object containing a pointer to the transferred buffer (`buffer_addr`) and the transfer status (`status`).

Note: *user_callback* should run as quickly as possible.

Note: The buffer's format comes from the *format* field inside *get_info()* and the shape comes from the *hw_shape* field inside *get_info()*.

Note: The address provided must be aligned to the system's page size, and the rest of the page should not be in use by any other part of the program to ensure proper functioning of the DMA operation. Memory for the provided address can be allocated using `mmap` on Unix-like systems or `VirtualAlloc` on Windows.

Note: Pre-mapping *buffer* to DMA via `Device::dma_map()` may improve performance, if *buffer* is used for multiple async transfers.

Parameters

- *buffer* – **[in]** The buffer to be written. The buffer must be aligned to the system page size.
- *user_callback* – **[in]** The callback that will be called when the transfer is complete or has failed.

Returns Upon success, returns `HAILO_SUCCESS`. Otherwise:

- If the stream queue is full, returns `HAILO_QUEUE_IS_FULL`. In this case please wait until *user_callback* is called on previous writes, or call *wait_for_async_ready()*. The size of the queue can be determined by calling *get_async_max_queue_size()*.
- In any other error case, returns a *hailo_status* error.

virtual *hailo_status* `write_async(const void *buffer, size_t size, const TransferDoneCallback ...)`

Writes the contents of *buffer* to the stream asynchronously, initiating a deferred operation that will be completed later.

- If the function call succeeds (i.e., *write_async()* returns `HAILO_SUCCESS`), the deferred operation has been initiated. Until *user_callback* is called, the user cannot change or delete *buffer*.
- If the function call fails (i.e., *write_async()* returns a status other than `HAILO_SUCCESS`), the deferred operation will not be initiated and *user_callback* will not be invoked. The user is free to change or delete *buffer*.
- *user_callback* is triggered upon successful completion or failure of the deferred operation. The callback receives a *CompletionInfo* object containing a pointer to the transferred buffer (*buffer_addr*) and the transfer status (*status*).

Note: *user_callback* should run as quickly as possible.

Note: The buffer's format comes from the *format* field inside *get_info()* and the shape comes from the *hw_shape* field inside *get_info()*.

Note: The address provided must be aligned to the system's page size, and the rest of the page should not be in use by any other part of the program to ensure proper functioning of the DMA operation. Mem-

ory for the provided address can be allocated using `mmap` on Unix-like systems or `VirtualAlloc` on Windows.

Note: Pre-mapping *buffer* to DMA via `Device::dma_map()` may improve performance, if *buffer* is used for multiple async transfers.

Parameters

- *buffer* – **[in]** The buffer to be written. The buffer must be aligned to the system page size.
- *size* – **[in]** The size of the given buffer, expected to be `get_frame_size()`.
- *user_callback* – **[in]** The callback that will be called when the transfer is complete or has failed.

Returns Upon success, returns `HAILO_SUCCESS`. Otherwise:

- If the stream queue is full, returns `HAILO_QUEUE_IS_FULL`. In this case please wait until *user_callback* is called on previous writes, or call `wait_for_async_ready()`. The size of the queue can be determined by calling `get_async_max_queue_size()`.
- In any other error case, returns a *hailo_status* error.

virtual *hailo_status* write_async(int dmabuf_fd, size_t size, const *TransferDoneCallback* ...)

Writes the contents of the dmabuf associated with the fd *dmabuf_fd* to the stream asynchronously, initiating a deferred operation that will be completed later.

- If the function call succeeds (i.e., `write_async()` returns `HAILO_SUCCESS`), the deferred operation has been initiated. Until *user_callback* is called, the user cannot change or delete *dmabuf_fd*.
- If the function call fails (i.e., `write_async()` returns a status other than `HAILO_SUCCESS`), the deferred operation will not be initiated and *user_callback* will not be invoked. The user is free to change or delete *dmabuf_fd*.
- *user_callback* is triggered upon successful completion or failure of the deferred operation. The callback receives a *CompletionInfo* object containing a fd representing the transferred buffer (*dmabuf_fd*) and the transfer status (*status*).

Note: *user_callback* should run as quickly as possible.

Note: The dmabuf fd must be a linux-system dmabuf fd - otherwise behavior will fail.

Note: This API of write_async is currently experimental.

Parameters

- *dmabuf_fd* – **[in]** The File descriptor to the dmabuf
- *size* – **[in]** The size of the given buffer, expected to be `get_frame_size()`.
- *user_callback* – **[in]** The callback that will be called when the transfer is complete or has failed.

Returns Upon success, returns `HAILO_SUCCESS`. Otherwise:

- If the stream queue is full, returns *HAILO_QUEUE_IS_FULL*. In this case please wait until *user_callback* is called on previous writes, or call *wait_for_async_ready()*. The size of the queue can be determined by calling *get_async_max_queue_size()*.
- In any other error case, returns a *hailo_status* error.

```
inline virtual const hailo_stream_info_t &get_info( ) const
```

Returns A *hailo_stream_info_t* object containing the stream's info.

```
inline virtual const std::vector<hailo_quant_info_t> &get_quant_infos( ) const
```

Returns the quant_infos - quant info per feature.

```
inline virtual size_t get_frame_size( ) const
```

Returns the stream's hw frame size in bytes.

```
inline std::string name( ) const
```

Returns the stream's name.

```
virtual std::string to_string( ) const
```

Returns the stream's description containing it's name and index.

```
struct CompletionInfo
```

Context passed to the *TransferDoneCallback* after the async operation is done or has failed.

Public Members

```
hailo_status status
```

Status of the async transfer.

- *HAILO_SUCCESS* - When transfer is complete successfully.
- *HAILO_STREAM_ABORT* - The transfer was canceled (can happen after network deactivation).
- Any other *hailo_status* on unexpected errors.

```
class hailort::OutputStream
```

Output (device to host) stream representation

Public Types

```
using TransferDoneCallback = std::function<void(const CompletionInfo &completion_info)>
```

Async transfer complete callback prototype.

Public Functions

```
virtual hailo_status set_timeout( std::chrono::milliseconds timeout ) = 0
```

Set new timeout value to the output stream

Parameters *timeout* - [in] The new timeout value to be set in milliseconds.

Returns Upon success, returns *HAILO_SUCCESS*. Otherwise, returns a *hailo_status* error.

```
virtual std::chrono::milliseconds get_timeout( ) const = 0
```

Returns returns the output stream's timeout in milliseconds.

```
virtual hailo_stream_interface_t get_interface( ) const = 0
```

Returns returns the output stream's interface.

```
virtual hailo_status abort ( ) = 0
    Aborting the stream.
```

Note: This function is deprecated. One should use *ConfiguredNetworkGroup::shutdown()*

Returns Upon success, returns *HAILO_SUCCESS*. Otherwise, returns a *hailo_status* error.

```
virtual hailo_status clear_abort ( ) = 0
    Clearing the abort flag of the stream.
```

Note: This function is deprecated. To reuse network after shutdown, reconfigure it.

Returns Upon success, returns *HAILO_SUCCESS*. Otherwise, returns a *hailo_status* error.

```
EventPtr &get_network_group_activated_event ( )
```

Returns a pointer for network group activated event.

```
virtual bool is_scheduled ( ) = 0
```

Returns whether the stream is managed by the model scheduler.

```
inline virtual const hailo_stream_info_t &get_info ( ) const
```

Returns the stream's info.

```
inline virtual const std::vector<hailo_quant_info_t> &get_quant_infos ( ) const
```

Returns the quant_infos - quant info per feature.

```
inline virtual size_t get_frame_size ( ) const
```

Returns the stream's hw frame size.

```
inline std::string name ( ) const
```

Returns the stream's name.

```
virtual std::string to_string ( ) const
```

Returns the stream's description containing it's name and index.

```
uint32_t get_invalid_frames_count ( ) const
```

Returns the number of invalid frames received by the stream.

```
virtual hailo_status read (MemoryView buffer) = 0
    Reads the entire buffer from the stream without transformations
```

Note: Upon return, *buffer* is expected to be in the format dictated by this.get_info().format

Note: *size* is expected to be *get_frame_size()*.

Parameters *buffer* - [in] A buffer that receives the data read from the stream.

Returns Upon success, returns `HAILO_SUCCESS`. Otherwise, returns an `hailo_status` error.

virtual `hailo_status read (void *buffer, size_t size) = 0`
Reads the entire buffer from the stream without transformations

Note: Upon return, `buffer` is expected to be in the format dictated by `this.get_info().format`

Note: `size` is expected to be `get_frame_size()`.

Parameters

- `buffer` – **[in]** A pointer to a buffer that receives the data read from the stream.
- `size` – **[in]** The size of the given buffer.

Returns Upon success, returns `HAILO_SUCCESS`. Otherwise, returns an `hailo_status` error.

virtual `hailo_status wait_for_async_ready (size_t transfer_size, std::chrono::milliseconds timeout)`
Waits until the stream is ready to launch a new `read_async()` operation. Each stream contains some limited sized queue for ongoing transfers. Calling `get_async_max_queue_size()` will return the queue size for current stream.

Parameters

- `transfer_size` – **[in]** Must be `get_frame_size()`.
- `timeout` – **[in]** Amount of time to wait until the stream is ready in milliseconds.

Returns Upon success, returns `HAILO_SUCCESS`. Otherwise:

- If `timeout` has passed and the stream is not ready, returns `HAILO_TIMEOUT`.
- In any other error case, returns `hailo_status` error.

virtual `Expected<size_t> get_async_max_queue_size() const`
Returns the maximum amount of frames that can be simultaneously read from the stream (by `read_async()` calls) before any one of the read operations is complete, as signified by `user_callback` being called.

Returns Upon success, returns `Expected` of the queue size. Otherwise, returns `Unexpected` of `hailo_status` error.

virtual `hailo_status read_async (MemoryView buffer, const TransferDoneCallback &user_callback) = 0`
Reads into `buffer` from the stream asynchronously, initiating a deferred operation that will be completed later.

- If the function call succeeds (i.e., `read_async()` returns `HAILO_SUCCESS`), the deferred operation has been initiated. Until `user_callback` is called, the user cannot change or delete `buffer`.
- If the function call fails (i.e., `read_async()` returns a status other than `HAILO_SUCCESS`), the deferred operation will not be initiated and `user_callback` will not be invoked. The user is free to change or delete `buffer`.
- `user_callback` is triggered upon successful completion or failure of the deferred operation. The callback receives a `CompletionInfo` object containing a pointer to the transferred buffer (`buffer_addr`) and the transfer status (`status`). If the operation has completed successfully, the contents of `buffer` will have been updated by the read operation.

Note: `user_callback` should execute as quickly as possible.

Note: The buffer's format is determined by the *format* field inside *get_info()*, and the shape is determined by the *hw_shape* field inside *get_info()*.

Note: The address provided must be aligned to the system's page size, and the rest of the page should not be in use by any other part of the program to ensure proper functioning of the DMA operation. Memory for the provided address can be allocated using `mmap` on Unix-like systems or `VirtualAlloc` on Windows.

Note: Pre-mapping *buffer* to DMA via `Device::dma_map()` may improve performance, if *buffer* is used for multiple async transfers.

Parameters

- **buffer** – [in] The buffer to be read into. The buffer must be aligned to the system page size.
- **user_callback** – [in] The callback that will be called when the transfer is complete or has failed.

Returns Upon success, returns *HAILO_SUCCESS*. Otherwise:

- If the stream queue is full, returns *HAILO_QUEUE_IS_FULL*. In this case, please wait until *user_callback* is called on previous reads, or call *wait_for_async_ready()*. The size of the queue can be determined by calling *get_async_max_queue_size()*.
- In any other error case, returns a *hailo_status* error.

virtual *hailo_status* read_async (void *buffer, size_t size, const *TransferDoneCallback* &user_callback) = 0
Reads into *buffer* from the stream asynchronously, initiating a deferred operation that will be completed later.

- If the function call succeeds (i.e., *read_async()* returns *HAILO_SUCCESS*), the deferred operation has been initiated. Until *user_callback* is called, the user cannot change or delete *buffer*.
- If the function call fails (i.e., *read_async()* returns a status other than *HAILO_SUCCESS*), the deferred operation will not be initiated and *user_callback* will not be invoked. The user is free to change or delete *buffer*.
- *user_callback* is triggered upon successful completion or failure of the deferred operation. The callback receives a *CompletionInfo* object containing a pointer to the transferred buffer (*buffer_addr*) and the transfer status (*status*). If the operation has completed successfully, the contents of *buffer* will have been updated by the read operation.

Note: *user_callback* should execute as quickly as possible.

Note: The buffer's format is determined by the *format* field inside *get_info()*, and the shape is determined by the *hw_shape* field inside *get_info()*

Note: The address provided must be aligned to the system's page size, and the rest of the page should not be in use by any other part of the program to ensure proper functioning of the DMA operation. Memory for the provided address can be allocated using `mmap` on Unix-like systems or `VirtualAlloc` on Windows.

Note: Pre-mapping *buffer* to DMA via `Device::dma_map()` may improve performance, if *buffer* is used for multiple async transfers.

Parameters

- **buffer** – [in] The buffer to be read into. The buffer must be aligned to the system page size.
- **size** – [in] The size of the given buffer, expected to be `get_frame_size()`.
- **user_callback** – [in] The callback that will be called when the transfer is complete or has failed.

Returns Upon success, returns `HAILO_SUCCESS`. Otherwise:

- If the stream queue is full, returns `HAILO_QUEUE_IS_FULL`. In this case, please wait until *user_callback* is called on previous reads, or call `wait_for_async_ready()`. The size of the queue can be determined by calling `get_async_max_queue_size()`.
- In any other error case, returns a *hailo_status* error.

virtual *hailo_status* read_async (int dmabuf_fd, size_t size, const *TransferDoneCallback* &user_callback) = 0
Reads into dmabuf represented by fd *dmabuf_fd* from the stream asynchronously, initiating a deferred operation that will be completed later.

- If the function call succeeds (i.e., `read_async()` returns `HAILO_SUCCESS`), the deferred operation has been initiated. Until *user_callback* is called, the user cannot change or delete *dmabuf_fd*.
- If the function call fails (i.e., `read_async()` returns a status other than `HAILO_SUCCESS`), the deferred operation will not be initiated and *user_callback* will not be invoked. The user is free to change or delete *dmabuf_fd*.
- *user_callback* is triggered upon successful completion or failure of the deferred operation. The callback receives a *CompletionInfo* object containing a fd representing the transferred buffer (*dmabuf_fd*) and the transfer status (*status*). If the operation has completed successfully, the contents of the dmabuf will have been updated by the read operation.

Note: *user_callback* should execute as quickly as possible.

Note: The dmabuf fd must be a linux-system dmabuf fd - otherwise behavior will fail.

Note: This API of read_async is currently experimental.

Parameters

- **dmabuf_fd** – [in] The File descriptor to the dmabuf
- **size** – [in] The size of the given buffer, expected to be `get_frame_size()`.
- **user_callback** – [in] The callback that will be called when the transfer is complete or has failed.

Returns Upon success, returns `HAILO_SUCCESS`. Otherwise:

- If the stream queue is full, returns `HAILO_QUEUE_IS_FULL`. In this case, please wait until *user_callback* is called on previous reads, or call `wait_for_async_ready()`. The size of the queue can be determined by calling `get_async_max_queue_size()`.
- In any other error case, returns a *hailo_status* error.

struct CompletionInfo

Context passed to the *TransferDoneCallback* after the async operation is done or has failed.

Public Members

hailo_status status

Status of the async transfer.

- *HAILO_SUCCESS* - When transfer is complete successfully.
- *HAILO_STREAM_ABORT* - The transfer was canceled (can happen after network deactivation).
- Any other *hailo_status* on unexpected errors.

14.6. Transformation API functions

HAILORTAPI *hailo_status* transpose_buffer (const MemoryView src, const *hailo_3d_image_shape_t* &shape, ...)

Transposed *src* buffer (whose shape and format are given) to *dst* buffer (whose shape will be the same as *shape* but the height and width are replaced)

Note: assumes *src* and *dst* not overlap

Parameters

- *src* – **[in]** A buffer containing the data to be transposed.
- *shape* – **[in]** The shape of *src*.
- *format* – **[in]** The format of *src*.
- *dst* – **[out]** The *dst* buffer to contain the transposed data.

Returns Upon success, returns *HAILO_SUCCESS*. Otherwise, returns a *hailo_status* error.

HAILORTAPI inline size_t get_transpose_buffer_size (const *hailo_3d_image_shape_t* &src_shape, ...)

Returns The size of transpose buffer by its *src* shape and *dst* format type.

HAILORTAPI *hailo_status* fuse_buffers (const std::vector<MemoryView> &buffers, const ...)

Fuse multiple defused NMS buffers referred by *buffers* to the buffer referred by *dst*. This function expects *buffers* to be ordered by their *class_group_index* (lowest to highest).

Parameters

- *buffers* – **[in]** A vector of buffers to be fused.
- *infos_of_buffers* – **[in]** A vector of *hailo_nms_info_t* containing the *buffers* information.
- *dst* – **[out]** A pointer to a buffer which will contain the fused buffer.

Returns Upon success, returns *HAILO_SUCCESS*. Otherwise, returns a *hailo_status* error.

class hailort::InputTransformContext

Object used for input stream transformation

Public Functions

hailo_status transform(const MemoryView src, MemoryView dst)

Transforms an input frame referred by *src* directly to the buffer referred by *dst*.

Parameters

- *src* – [in] A src buffer to be transformed.
- *dst* – [out] A dst buffer that receives the transformed data.

Returns Upon success, returns *HAILO_SUCCESS*. Otherwise, returns a *hailo_status* error.

size_t get_src_frame_size() const

Returns The size of the src frame on the host side in bytes.

size_t get_dst_frame_size() const

Returns The size of the dst frame on the hw side in bytes.

virtual std::string description() const

Returns A human-readable description of the transformation parameters.

Public Static Functions

static Expected<std::unique_ptr<InputTransformContext>> create(const hailo_3d_image_shape_t ...)

Creates input transform_context.

Parameters

- *src_image_shape* – [in] The shape of the src buffer to be transformed.
- *src_format* – [in] The format of the src buffer to be transformed.
- *dst_image_shape* – [in] The shape of the dst buffer that receives the transformed data.
- *dst_format* – [in] The format of the dst buffer that receives the transformed data.
- *dst_quant_infos* – [in] A vector of *hailo_quant_info_t* object containing quantization information per feature. Might also contain a vector with a single *hailo_quant_info_t* object.

Returns Upon success, returns *Expected* of a pointer to *InputTransformContext*. Otherwise, returns *Unexpected* of *hailo_status* error.

static Expected<std::unique_ptr<InputTransformContext>> create(const hailo_3d_image_shape_t ...)

Creates input transform_context.

Note: This function is deprecated

Parameters

- *src_image_shape* – [in] The shape of the src buffer to be transformed.
- *src_format* – [in] The format of the src buffer to be transformed.
- *dst_image_shape* – [in] The shape of the dst buffer that receives the transformed data.
- *dst_format* – [in] The format of the dst buffer that receives the transformed data.
- *dst_quant_info* – [in] A *hailo_quant_info_t* object containing quantization information.

Returns Upon success, returns *Expected* of a pointer to *InputTransformContext*. Otherwise, returns *Unexpected* of *hailo_status* error.

```
static Expected<std::unique_ptr<InputTransformContext>> create(const hailo_stream_info_t &stream_info, ...)
```

Creates input transform_context.

Parameters

- *stream_info* - **[in]** Creates transform_context that fits this stream info.
- *transform_params* - **[in]** A *hailo_transform_params_t* object containing user transformation parameters.

Returns Upon success, returns *Expected* of a pointer to *InputTransformContext*. Otherwise, returns *Unexpected* of *hailo_status* error.

```
static Expected<std::unique_ptr<InputTransformContext>> create(const hailo_stream_info_t &stream_info, ...)
```

Creates input transform_context.

Parameters

- *stream_info* - **[in]** Creates transform_context that fits this stream info.
- *unused* - **[in]** Unused.
- *format_type* - **[in]** The type of the buffer sent to the transform_context.

Returns Upon success, returns *Expected* of a pointer to *InputTransformContext*. Otherwise, returns *Unexpected* of *hailo_status* error.

```
static Expected<std::unique_ptr<InputTransformContext>> create(InputStream &input_stream, const ...)
```

Creates input transform_context by output stream

Parameters

- *input_stream* - **[in]** Creates transform_context that fits this input stream.
- *transform_params* - **[in]** A *hailo_transform_params_t* object containing user transformation parameters.

Returns Upon success, returns *Expected* of a pointer to *InputTransformContext*. Otherwise, returns *Unexpected* of *hailo_status* error.

```
static Expected<bool> is_transformation_required(const hailo_3d_image_shape_t ...)
```

Check whether or not a transformation is needed.

Note: In case the function returns false, the src frame is ready to be sent to HW without any transformation.

Parameters

- *src_image_shape* - **[in]** The shape of the src buffer (host shape).
- *src_format* - **[in]** The format of the src buffer (host format).
- *dst_image_shape* - **[in]** The shape of the dst buffer (hw shape).
- *dst_format* - **[in]** The format of the dst buffer (hw format).
- *quant_infos* - **[in]** A vector of *hailo_quant_info_t* object containing quantization information per feature.

Returns Returns *Expected* of boolean, whether or not a transformation is needed.

```
static bool is_transformation_required(const hailo_3d_image_shape_t &src_image_shape, ...)
```

Check whether or not a transformation is needed.

Note: In case the function returns false, the src frame is ready to be sent to HW without any transformation.

Note: This function is deprecated.

Parameters

- `src_image_shape` - **[in]** The shape of the src buffer (host shape).
- `src_format` - **[in]** The format of the src buffer (host format).
- `dst_image_shape` - **[in]** The shape of the dst buffer (hw shape).
- `dst_format` - **[in]** The format of the dst buffer (hw format).
- `quant_info` - **[in]** A *hailo_quant_info_t* object containing quantization information.

Returns Returns whether or not a transformation is needed.

class `hailort::OutputTransformContext`
Object used for output stream transformation

Public Functions

virtual *hailo_status* `transform(const MemoryView src, MemoryView dst) = 0`
Transforms an output frame referred by *src* directly to the buffer referred by *dst*.

Parameters

- `src` - **[in]** A src buffer to be transformed.
- `dst` - **[out]** A dst buffer that receives the transformed data.

Returns Upon success, returns *HAILO_SUCCESS*. Otherwise, returns a *hailo_status* error.

`size_t get_src_frame_size() const`

Returns The size of the src frame on the hw side in bytes.

`size_t get_dst_frame_size() const`

Returns The size of the dst frame on the host side in bytes.

virtual `std::string description() const = 0`

Returns A human-readable description of the transformation parameters.

Public Static Functions

static *Expected*<`std::unique_ptr<OutputTransformContext>`> `create(const hailo_3d_image_shape_t ...)`
Creates output transform_context.

Parameters

- `src_image_shape` - **[in]** The shape of the src buffer to be transformed.
- `src_format` - **[in]** The format of the src buffer to be transformed.
- `dst_image_shape` - **[in]** The shape of the dst buffer that receives the transformed data.
- `dst_format` - **[in]** The format of the dst buffer that receives the transformed data.

- `dst_quant_infos` - [in] A vector of `hailo_quant_info_t` object containing quantization information per feature. Might also contain a vector with a single `hailo_quant_info_t` object.
- `nms_info` - [in] A `hailo_nms_info_t` object containing nms information.

Returns Upon success, returns *Expected* of a pointer to `OutputTransformContext`. Otherwise, returns *Unexpected* of `hailo_status` error.

static *Expected*<std::unique_ptr<`OutputTransformContext`>> create (const `hailo_3d_image_shape_t` ...)
Creates output transform_context.

Note: This function is deprecated.

Parameters

- `src_image_shape` - [in] The shape of the src buffer to be transformed.
- `src_format` - [in] The format of the src buffer to be transformed.
- `dst_image_shape` - [in] The shape of the dst buffer that receives the transformed data.
- `dst_format` - [in] The format of the dst buffer that receives the transformed data.
- `dst_quant_info` - [in] A `hailo_quant_info_t` object containing quantization information.
- `nms_info` - [in] A `hailo_nms_info_t` object containing nms information.

Returns Upon success, returns *Expected* of a pointer to `OutputTransformContext`. Otherwise, returns *Unexpected* of `hailo_status` error.

static *Expected*<std::unique_ptr<`OutputTransformContext`>> create (const `hailo_stream_info_t` ...)
Creates output transform_context.

Parameters

- `stream_info` - [in] Creates transform_context that fits this stream info.
- `transform_params` - [in] A `hailo_transform_params_t` object containing user transformation parameters.

Returns Upon success, returns *Expected* of a pointer to `OutputTransformContext`. Otherwise, returns *Unexpected* of `hailo_status` error.

static *Expected*<std::unique_ptr<`OutputTransformContext`>> create (const `hailo_stream_info_t` ...)
Creates output transform_context with default transform parameters

Parameters

- `stream_info` - [in] Creates transform_context that fits this stream info.
- `unused` - [in] Unused.
- `format_type` - [in] The type of the buffer returned from the transform_context

Returns Upon success, returns *Expected* of a pointer to `OutputTransformContext`. Otherwise, returns *Unexpected* of `hailo_status` error.

static *Expected*<std::unique_ptr<`OutputTransformContext`>> create (`OutputStream` &output_stream, const ...)
Creates output transform_context by output stream

Parameters

- `output_stream` - [in] Creates transform_context that fits this output stream.
- `transform_params` - [in] A `hailo_transform_params_t` object containing user transformation parameters.

Returns Upon success, returns *Expected* of a pointer to *OutputTransformContext*. Otherwise, returns *Unexpected* of *hailo_status* error.

static *Expected*<bool> is_transformation_required(const *hailo_3d_image_shape_t* ...)
Check whether or not a transformation is needed.

Note: In case the function returns false, the src frame is already in the required format without any transformation.

Parameters

- *src_image_shape* - **[in]** The shape of the src buffer (hw shape).
- *src_format* - **[in]** The format of the src buffer (hw format).
- *dst_image_shape* - **[in]** The shape of the dst buffer (host shape).
- *dst_format* - **[in]** The format of the dst buffer (host format).
- *quant_infos* - **[in]** A vector of *hailo_quant_info_t* object containing quantization information per feature.

Returns Returns *Expected* of boolean, whether or not a transformation is needed.

static bool is_transformation_required(const *hailo_3d_image_shape_t* &src_image_shape, ...)
Check whether or not a transformation is needed.

Note: In case the function returns false, the src frame is already in the required format without any transformation.

Note: This function is deprecated.

Parameters

- *src_image_shape* - **[in]** The shape of the src buffer (hw shape).
- *src_format* - **[in]** The format of the src buffer (hw format).
- *dst_image_shape* - **[in]** The shape of the dst buffer (host shape).
- *dst_format* - **[in]** The format of the dst buffer (host format).
- *quant_info* - **[in]** A *hailo_quant_info_t* object containing quantization information.

Returns Returns whether or not a transformation is needed.

class *hailort* : OutputDemuxer
Object used to demux muxed stream

Public Functions

virtual std::vector<*hailo_stream_info_t*> get_edges_stream_info() = 0

Returns The demuxer's edges information.

virtual *hailo_status* transform_demux(const MemoryView src, const std::map<std::string, ...>)
Demultiplexing an output frame referred by *src* directly into the buffers referred by *dst_ptrs*.

Parameters

- *src* - **[in]** A buffer to be demultiplexed.

- `dst_ptrs` - **[out]** A mapping of `output_name` to its resulted demuxed data.

Returns Upon success, returns `HAILO_SUCCESS`. Otherwise, returns a `hailo_status` error.

virtual `hailo_status` transform_demux (const MemoryView src, std::vector<MemoryView> ...)
Demultiplexing an output frame referred by `src` directly into the buffers referred by `raw_buffers`.

Note: The order of `raw_buffers` should be the same as returned from the function '`get_edges_stream_info()`'.

Parameters

- `src` - **[in]** A buffer to be demultiplexed.
- `raw_buffers` - **[out]** A vector of buffers that receives the demultiplexed data read from the stream. The order of `raw_buffers` vector will remain as is.

Returns Upon success, returns `HAILO_SUCCESS`. Otherwise, returns a `hailo_status` error.

Public Static Functions

static `Expected`<std::unique_ptr<`OutputDemuxer`>> create (`OutputStream` &output_stream)
Creates an output demuxer for the given `output_stream`.

Parameters `output_stream` - **[in]** An `OutputStream` object to create demuxer from.

Returns Upon success, returns `Expected` of a pointer to `OutputDemuxer`. Otherwise, returns `Unexpected` of `hailo_status` error.

class `hailort::Quantization`

Hailo device requires input data to be quantized/scaled before it is sent. Similarly, data outputted from the device needs to be 'de-quantized'/rescaled as well. When a neural network is compiled, each input/output layer in the neural network is assigned two floating point values that are parameters to an input/output transformation: `hailo_quant_info_t::qp_zp` (zero_point) and `hailo_quant_info_t::qp_scale` (fields of the struct `hailo_quant_info_t`). These values are stored in the `Hef`.

- Input transformation: input data is divided by `hailo_quant_info_t::qp_scale` and then `hailo_quant_info_t::qp_zp` is added to the result.
- Output transformation: `hailo_quant_info_t::qp_zp` is subtracted from output data and then the result is multiplied by `hailo_quant_info_t::qp_scale`.

Public Static Functions

template<typename T, typename Q>
static inline void dequantize_output_buffer (Q *src_ptr, T *dst_ptr, uint32_t ...)
De-quantize output buffer pointed by `src_ptr` from data type `Q` into the buffer pointed by `dst_ptr` of data type `T`.

Parameters

- `src_ptr` - **[in]** A pointer to the buffer containing the data that will be de-quantized.
- `dst_ptr` - **[out]** A pointer to the buffer that will contain the output de-quantized data.
- `buffer_elements_count` - **[in]** The number of elements in `src_ptr` and `dst_ptr` arrays.
- `quant_info` - **[in]** `Quantization` info.

template<typename T, typename Q>
static inline void dequantize_output_buffer_in_place (T *dst_ptr, uint32_t ...)
De-quantize in place the output buffer pointed by `dst_ptr` from data type `Q` to data type `T`.

Parameters

- `dst_ptr` - **[inout]** A pointer to the buffer to be de-quantized.

- `buffer_elements_count` - **[in]** The number of elements in `dst_ptr` array.
- `quant_info` - **[in]** [Quantization](#) info.

```
template<typename T, typename Q>
```

```
static inline void dequantize_output_buffer_in_place(T *dst_ptr, uint32_t offset, uint32_t ...)
    De-quantize in place the output buffer pointed by dst_ptr starting from offset from data type Q to data type T.
```

Parameters

- `dst_ptr` - **[inout]** A pointer to the buffer to be de-quantized.
- `offset` - **[in]** The offset in `dst_ptr` array to start from.
- `buffer_elements_count` - **[in]** The number of elements in `dst_ptr` array.
- `qp_zp` - **[in]** [Quantization](#) zero point.
- `qp_scale` - **[in]** [Quantization](#) scale.

```
template<typename T, typename Q>
```

```
static inline void quantize_input_buffer(T *src_ptr, Q *dst_ptr, uint32_t buffer_elements_count, ...)
    Quantize input buffer pointed by src_ptr of data type T, into the buffer pointed by dst_ptr of data type Q.
```

Parameters

- `src_ptr` - **[in]** A pointer to the buffer containing the data that will be quantized.
- `dst_ptr` - **[out]** A pointer to the buffer that will contain the output quantized data.
- `buffer_elements_count` - **[in]** The number of elements in `src_ptr` and `dst_ptr` arrays.
- `quant_info` - **[in]** [Quantization](#) info.

```
template<typename T, typename Q>
```

```
static inline void dequantize_output_buffer_nms(Q *src_ptr, T *dst_ptr, uint32_t ...)
    De-quantize output NMS buffer pointed by src_ptr of data type Q, into the buffer pointed by dst_ptr of data type T.
```

Parameters

- `src_ptr` - **[in]** A pointer to the buffer containing the data that will be de-quantized.
- `dst_ptr` - **[out]** A pointer to the buffer that will contain the output de-quantized data.
- `buffer_elements_count` - **[in]** The number of elements in `src_ptr` and `dst_ptr` arrays.
- `quant_info` - **[in]** [Quantization](#) info.
- `number_of_classes` - **[in]** Amount of NMS classes.

```
static inline bool is_identity_qp(const hailo\_quant\_info\_t &quant_info)
```

Indicates whether the `quant_info` contains the identity scale. If true there is no need to fix the data's scale.

```
static inline bool is_identity_qp(float32\_t qp_zp, float32\_t qp_scale)
```

Indicates whether the `qp_zp` and `qp_scale` is the identity scale. If true there is no need to fix the data's scale.

```
template<typename T, typename Q>
```

```
static inline T dequantize_output(Q number, hailo\_quant\_info\_t quant_info)
```

De-quantize `number` from data type *Q* to data type *T* and fix it's scale according to `quant_info`.

Parameters

- `number` - **[in]** The value to be de-quantized.
- `quant_info` - **[in]** [Quantization](#) info.

Returns Returns the dequantized value of `number`.

```
template<typename T, typename Q>
static inline T dequantize_output ( Q number, float32_t qp_zp, float32_t qp_scale )
    De-quantize number from data type Q to data type T and fix it's scale according to qp_zp and qp_scale.
```

Parameters

- *number* – [in] The value to be de-quantized.
- *qp_zp* – [in] *Quantization* zero point.
- *qp_scale* – [in] *Quantization* scale.

Returns Returns the dequantized value of *number*.

```
static inline bool is_qp_valid ( const hailo_quant_info_t &quant_info )
    Returns whether or not qp is valid
```

Note: QP will be invalid in case HEF file was compiled with multiple QPs, and then the user will try working with API for single QP. For example - if HEF was compiled with multiple QPs and then the user calls `hailo_get_input_stream_info`, The `hailo_quant_info_t` object of the `hailo_stream_info_t` object will be invalid.

Parameters *quant_info* – [in] A `hailo_quant_info_t` object.

Returns a bool, Indicates whether or not qp is valid.

14.7. InferModel API

```
class hailort::InferModel
```

Contains all of the necessary information for configuring the network for inference. This class is used to set up the model for inference and includes methods for setting and getting the model's parameters. By calling the `configure` function, the user can create a *ConfiguredInferModel* object, which is used to run inference.

Public Functions

```
virtual const Hef &hef ( ) const = 0
```

Returns A constant reference to the *Hef* object associated with this *InferModel*.

```
virtual void set_batch_size ( uint16_t batch_size ) = 0
```

Sets the batch size of the *InferModel*. This parameter determines the number of frames that be sent for inference in a single batch. If a scheduler is enabled, this parameter determines the 'burst size' - the max number of frames after which the scheduler will attempt to switch to another model. If scheduler is disabled, the number of frames for inference should be a multiplication of `batch_size` (unless model is in single context).

Note: The default value is `HAILO_DEFAULT_BATCH_SIZE` - which means the batch is determined by HailoRT automatically.

Parameters *batch_size* – [in] The new batch size to be set.

```
virtual void set_power_mode ( hailo_power_mode_t power_mode ) = 0
```

Sets the power mode of the *InferModel*. See `hailo_power_mode_t` for more information.

Parameters *power_mode* – [in] The new power mode to be set.

```
virtual void set_hw_latency_measurement_flags ( hailo_latency_measurement_flags_t ... )
```

Sets the latency measurement flags of the *InferModel*. see `hailo_latency_measurement_flags_t` for more information.

Parameters `latency` – [in] The new latency measurement flags to be set.

virtual `Expected<ConfiguredInferModel> configure()` = 0

Configures the `InferModel` object. Also checks the validity of the configuration's formats.

Returns Upon success, returns `Expected` of `ConfiguredInferModel`, which can be used to perform an asynchronous inference. Otherwise, returns `Unexpected` of `hailo_status` error.

virtual `Expected<InferStream> input()` = 0

Returns the single input's `InferStream` object.

Note: If `InferModel` has multiple inputs, will return `HAILO_INVALID_OPERATION`. In that case - use `input(const std::string &name)` instead.

Returns Upon success, returns `Expected` of the single input's `InferStream` object. Otherwise, returns `Unexpected` of `hailo_status` error.

virtual `Expected<InferStream> output()` = 0

Returns the single output's `InferStream` object.

Note: If `InferModel` has multiple outputs, will return `HAILO_INVALID_OPERATION`. In that case - use `output(const std::string &name)` instead.

Returns Upon success, returns `Expected` of the single output's `InferStream` object. Otherwise, returns `Unexpected` of `hailo_status` error.

virtual `Expected<InferStream> input(const std::string &name)` = 0

Gets an input's `InferStream` object.

Parameters `name` – [in] The name of the input edge.

Returns Upon success, returns `Expected` of the relevant `InferStream` object. Otherwise, returns a `hailo_status` error.

virtual `Expected<InferStream> output(const std::string &name)` = 0

Gets an output's `InferStream` object.

Parameters `name` – [in] The name of the output edge.

Returns Upon success, returns `Expected` of the relevant `InferStream` object. Otherwise, returns a `hailo_status` error.

virtual const std::vector<`InferStream`> &inputs() const = 0

Returns A constant reference to the vector of input `InferStream` objects, each representing an input edge.

virtual const std::vector<`InferStream`> &outputs() const = 0

Returns A constant reference to the vector of output `InferStream` objects, each representing an output edge.

virtual const std::vector<std::string> &get_input_names() const = 0

Returns A constant reference to a vector of strings, each representing the name of an input stream.

virtual const std::vector<std::string> &get_output_names() const = 0

Returns A constant reference to a vector of strings, each representing the name of an output stream.

class InferStream

Represents the parameters of a stream. In default, the stream's parameters are set to the default values of the model. The user can change the stream's parameters by calling the set_ functions.

Public Functions

const std::string name() const

Returns The name of the stream.

hailo_3d_image_shape_t shape() const

Returns The shape of the image that the stream will use for inference.

hailo_format_t format() const

Returns The format that the stream will use for inference.

size_t get_frame_size() const

Returns The size in bytes of a frame that the stream will use for inference.

Expected<hailo_nms_shape_t> get_nms_shape() const

Note: In case NMS is disabled, returns an unexpected of *HAILO_INVALID_OPERATION*.

Returns upon success, an *Expected* of *hailo_nms_shape_t*, the NMS shape for the stream. Otherwise, returns *Unexpected* of *hailo_status* error.

void set_format_type(*hailo_format_type_t* type)

Sets the format type of the stream. This method is used to specify the format type that the stream will use for inference.

Parameters type - [in] The format type to be set for the stream. This should be a value of the *hailo_format_type_t* enum.

void set_format_order(*hailo_format_order_t* order)

Sets the format order of the stream. This method is used to specify the format order that the stream will use for inference.

Parameters order - [in] The format order to be set for the stream. This should be a value of the *hailo_format_order_t* enum.

std::vector<*hailo_quant_info_t*> get_quant_infos() const

Retrieves the quantization information for all layers in the model.

Returns A vector of *hailo_quant_info_t* structures, each representing the quantization information for a layer in the model.

bool is_nms() const

Checks if Non-Maximum Suppression (NMS) is enabled for the model.

Returns True if NMS is enabled, false otherwise.

void set_nms_score_threshold(*float32_t* threshold)

Set NMS score threshold, used for filtering out candidates. Any box with score < TH is suppressed.

Parameters threshold - [in] NMS score threshold to set.

void set_nms_iou_threshold(*float32_t* threshold)

Set NMS intersection over union overlap Threshold, used in the NMS iterative elimination process where potential duplicates of detected items are suppressed.

Parameters threshold - [in] NMS IoU threshold to set.

void set_nms_max_proposals_per_class(uint32_t max_proposals_per_class)

Set a limit for the maximum number of boxes per class.

Parameters `max_proposals_per_class` - **[in]** NMS max proposals per class to set.

`void set_nms_max_proposals_total(uint32_t max_proposals_total)`
Set a limit for the maximum number of boxes total (all classes).

Parameters `max_proposals_total` - **[in]** NMS max proposals total to set.

`void set_nms_max_accumulated_mask_size(uint32_t max_accumulated_mask_size)`
Set maximum accumulated mask size for all the detections in a frame.

Note: : Used in order to change the output buffer frame size in cases where the output buffer is too small for all the segmentation detections.

Parameters `max_accumulated_mask_size` - **[in]** NMS max accumulated mask size.

class `hailort::ConfiguredInferModel`
Configured infer_model that can be used to perform an asynchronous inference

Public Functions

Expected<*Bindings*> `create_bindings()`
Creates a *Bindings* object.

Returns Upon success, returns *Expected* of *Bindings*. Otherwise, returns *Unexpected* of *hailo_status* error.

Expected<*Bindings*> `create_bindings(const std::map<std::string, MemoryView> &buffers)`
Creates a *Bindings* object.

Parameters `buffers` - **[in]** map of input and output names and buffers.

Returns Upon success, returns *Expected* of *Bindings*. Otherwise, returns *Unexpected* of *hailo_status* error.

hailo_status `wait_for_async_ready(std::chrono::milliseconds timeout, uint32_t frames_count = 1)`
The readiness of the model to launch is determined by the ability to push buffers to the asynchronous inference pipeline. If the model is ready, the method will return immediately. If the model is not ready, the method will wait for the model to be ready.

Note: Calling this function with `frames_count` greater than `get_async_queue_size()` will timeout.

Parameters

- `timeout` - **[in]** Amount of time to wait until the model is ready in milliseconds.
- `frames_count` - **[in]** The count of buffers you intent to infer in the next request. Useful for batch inference.

Returns Upon success, returns *HAILO_SUCCESS*. Otherwise:

- If `timeout` has passed and the model is not ready, returns *HAILO_TIMEOUT*.
- In any other error case, returns *hailo_status* error.

hailo_status `activate()`
Activates hailo device inner-resources for inference.

Note: Calling this function is invalid in case scheduler is enabled.

Returns Upon success, returns *HAILO_SUCCESS*. Otherwise, returns *hailo_status* error.

hailo_status deactivate()

Deactivates hailo device inner-resources for inference.

Note: Calling this function is invalid in case scheduler is enabled.

Returns Returns *HAILO_SUCCESS*.

hailo_status run(const *Bindings* &bindings, std::chrono::milliseconds timeout)

Launches a synchronous inference operation with the provided bindings.

Parameters

- **bindings** – **[in]** The bindings for the inputs and outputs of the model.
- **timeout** – **[in]** The maximum amount of time to wait for the inference operation to complete.

Returns Upon success, returns *HAILO_SUCCESS*. Otherwise, returns *Unexpected* of *hailo_status* error.

Expected<AsyncInferJob> run_async(const *Bindings* &bindings, std::function<void(const ...)>)

Launches an asynchronous inference operation with the provided bindings. The completion of the operation is notified through the provided callback function.

Note: *callback* should execute as quickly as possible.

Note: The bindings' buffers should be kept intact until the async job is completed.

Note: To ensure the inference pipeline can handle new buffers, it is recommended to first call *wait_for_async_ready*

Parameters

- **bindings** – **[in]** The bindings for the inputs and outputs of the model.
- **callback** – **[in]** The function to be called upon completion of the asynchronous inference operation.

Returns Upon success, returns an instance of *Expected<AsyncInferJob>* representing the launched job. Otherwise, returns *Unexpected* of *hailo_status* error, and the interface shuts down completely.

Expected<AsyncInferJob> run_async(const std::vector<*Bindings*> &bindings, std::function<void(const ...)>)

Launches an asynchronous inference operation with the provided bindings. The completion of the operation is notified through the provided callback function. Overload for multiple-bindings inference (useful for batch inference).

Note: *callback* should execute as quickly as possible.

Note: The bindings' buffers should be kept intact until the async job is completed.

Note: To ensure the inference pipeline can handle new buffers, it is recommended to first call `wait_for_async_ready`

Parameters

- `bindings` – **[in]** The bindings for the inputs and outputs of the model.
- `callback` – **[in]** The function to be called upon completion of the asynchronous inference operation.

Returns Upon success, returns an instance of `Expected<AsyncInferJob>` representing the launched job. Otherwise, returns *Unexpected* of `hailo_status` error, and the interface shuts down completely.

Expected<LatencyMeasurementResult> `get_hw_latency_measurement()`

Returns Upon success, returns *Expected* of `LatencyMeasurementResult` object containing the output latency result. Otherwise, returns *Unexpected* of `hailo_status` error.

hailo_status `set_scheduler_timeout(const std::chrono::milliseconds &timeout)`

Sets the maximum time period that may pass before receiving run time from the scheduler. This will occur providing at least one send request has been sent, there is no minimum requirement for send requests, (e.g. threshold - see `set_scheduler_threshold()`).

Note: The new time period will be measured after the previous time the scheduler allocated run time to this network group.

Note: Using this function is only allowed when `scheduling_algorithm` is not `HAILO_SCHEDULING_ALGORITHM_NONE`.

Note: The default timeout is 0ms.

Parameters `timeout` – **[in]** Timeout in milliseconds.

Returns Upon success, returns `HAILO_SUCCESS`. Otherwise, returns a *hailo_status* error.

hailo_status `set_scheduler_threshold(uint32_t threshold)`

Sets the minimum number of send requests required before the network is considered ready to get run time from the scheduler.

Note: Using this function is only allowed when `scheduling_algorithm` is not `HAILO_SCHEDULING_ALGORITHM_NONE`.

Note: The default threshold is 1.

Note: If at least one send request has been sent, but the threshold is not reached within a set time period (e.g. timeout - see `hailo_set_scheduler_timeout()`), the scheduler will consider the network ready regardless.

Parameters `threshold` – **[in]** Threshold in number of frames.

Returns Upon success, returns *HAILO_SUCCESS*. Otherwise, returns a *hailo_status* error.

hailo_status `set_scheduler_priority(uint8_t priority)`

Sets the priority of the network. When the network group scheduler will choose the next network, networks with higher priority will be prioritized in the selection. bigger number represent higher priority.

Note: Using this function is only allowed when `scheduling_algorithm` is not *HAILO_SCHEDULING_ALGORITHM_NONE*.

Note: The default priority is *HAILO_SCHEDULER_PRIORITY_NORMAL*.

Parameters `priority` - **[in]** Priority as a number between *HAILO_SCHEDULER_PRIORITY_MIN* - *HAILO_SCHEDULER_PRIORITY_MAX*.

Returns Upon success, returns *HAILO_SUCCESS*. Otherwise, returns a *hailo_status* error.

Expected<size_t> `get_async_queue_size()` const

Returns Upon success, returns *Expected* of a the number of inferences that can be queued simultaneously for execution. Otherwise, returns *Unexpected* of *hailo_status* error.

hailo_status `shutdown()`

Shuts the inference down. After calling this method, the model is no longer usable.

Returns Upon success, returns *HAILO_SUCCESS*. Otherwise, returns a *hailo_status* error

class Bindings

Represents an asynchronous infer request - holds the input and output buffers of the request

Public Functions

Expected<*InferStream*> `input()`

Returns the single input's *InferStream* object.

Note: If *Bindings* has multiple inputs, will return *HAILO_INVALID_OPERATION*. In that case - use *input(const std::string &name)* instead.

Returns Upon success, returns *Expected* of the single input's *InferStream* object. Otherwise, returns *Unexpected* of *hailo_status* error.

Expected<*InferStream*> `output()`

Returns the single output's *InferStream* object.

Note: If *Bindings* has multiple outputs, will return *HAILO_INVALID_OPERATION*. In that case - use *output(const std::string &name)* instead.

Returns Upon success, returns *Expected* of the single output's *InferStream* object. Otherwise, returns *Unexpected* of *hailo_status* error.

Expected<*InferStream*> `input(const std::string &name)`

Gets an input's *InferStream* object.

Parameters `name` - **[in]** The name of the input edge.

Returns Upon success, returns *Expected* of the relevant *InferStream* object. Otherwise, returns a *hailo_status* error.

Expected<*InferStream*> `output(const std::string &name)`

Gets an output's *InferStream* object.

Parameters name – [in] The name of the output edge.

Returns Upon success, returns *Expected* of the relevant *InferStream* object. Otherwise, returns a *hailo_status* error.

Expected<InferStream> input () const

Returns the single input's *InferStream* object, as readonly.

Note: If *Bindings* has multiple inputs, will return *HAILO_INVALID_OPERATION*. In that case - use *input(const std::string &name)* instead.

Returns Upon success, returns *Expected* of the single input's *InferStream* object. Otherwise, returns *Unexpected* of *hailo_status* error.

Expected<InferStream> output () const

Returns the single output's *InferStream* object, as readonly.

Note: If *Bindings* has multiple outputs, will return *HAILO_INVALID_OPERATION*. In that case - use *output(const std::string &name)* instead.

Returns Upon success, returns *Expected* of the single output's *InferStream* object. Otherwise, returns *Unexpected* of *hailo_status* error.

Expected<InferStream> input (const std::string &name) const

Gets an input's *InferStream* object, as readonly.

Parameters name – [in] The name of the input edge.

Returns Upon success, returns *Expected* of the relevant *InferStream* object. Otherwise, returns a *hailo_status* error.

Expected<InferStream> output (const std::string &name) const

Gets an output's *InferStream* object, as readonly.

Parameters name – [in] The name of the output edge.

Returns Upon success, returns *Expected* of the relevant *InferStream* object. Otherwise, returns a *hailo_status* error.

class InferStream

Holds the input and output buffers of the *Bindings* infer request

Public Functions

hailo_status set_buffer (MemoryView view)

Sets the edge's buffer to a new one, of type MemoryView.

For best performance and to avoid memory copies, buffers should be aligned to the system PAGE_SIZE.

On output streams, the actual buffer allocated size must be aligned to PAGE_SIZE as well - otherwise some memory corruption might occur at the end of the last page. For example, if the buffer size is 4000 bytes, the actual buffer size should be at least 4096 bytes. To fill all requirements, it is recommended to allocate the buffer with standard page allocation function provided by the os (mmap on linux, VirtualAlloc in windows).

Parameters view – [in] The new buffer to be set.

Returns Upon success, returns *HAILO_SUCCESS*. Otherwise, returns a *hailo_status* error.

Expected<MemoryView> get_buffer () const

Note: If buffer type is not MemoryView, will return *HAILO_INVALID_OPERATION*.

Returns Upon success, returns *Expected* of the MemoryView buffer of the edge. Otherwise, returns *Unexpected* of *hailo_status* error.

hailo_status `set_pix_buffer(const hailo_pix_buffer_t &pix_buffer)`
Sets the edge's buffer to a new one, of type *hailo_pix_buffer_t*.

Each plane in the *hailo_pix_buffer_t* must meet the requirements listed in *set_buffer*.

Note: Supported only for inputs.

Note: Currently only support `memory_type` field of `buffer` to be `HAILO_PIX_BUFFER_MEMORY_TYPE_USERPTR`.

Parameters `pix_buffer` – [in] The new buffer to be set.

Returns Upon success, returns *HAILO_SUCCESS*. Otherwise, returns a *hailo_status* error.

Expected<*hailo_pix_buffer_t*> `get_pix_buffer()` const

Note: If buffer type is not *hailo_pix_buffer_t*, will return *HAILO_INVALID_OPERATION*.

Returns Upon success, returns *Expected* of the *hailo_pix_buffer_t* buffer of the edge. Otherwise, returns *Unexpected* of *hailo_status* error.

hailo_status `set_dma_buffer(hailo_dma_buffer_t dma_buffer)`
Sets the edge's buffer from a DMA buffer.

Note: Supported on Linux only.

Parameters `dma_buffer` – [in] The new buffer to be set.

Returns Upon success, returns *HAILO_SUCCESS*. Otherwise, returns a *hailo_status* error.

Expected<*hailo_dma_buffer_t*> `get_dma_buffer()` const

Note: If buffer type is not *hailo_dma_buffer_t*, will return *HAILO_INVALID_OPERATION*.

Note: Supported on Linux only.

Returns Upon success, returns *Expected* of the *hailo_dma_buffer_t* buffer of the edge. Otherwise, returns *Unexpected* of *hailo_status* error.

class *hailort*::*AsyncInferJob*

Asynchronous inference job representation is used to manage and control an inference job that is running asynchronously.

Public Functions

hailo_status `wait(std::chrono::milliseconds timeout)`
Waits for the asynchronous inference job to finish.

Parameters `timeout` – [in] The maximum time to wait.

Returns A *hailo_status* indicating the status of the operation. If the job finishes successfully within the timeout, *HAILO_SUCCESS* is returned. Otherwise, returns a *hailo_status* error

`void detach()`
Detaches the job. Without detaching, the job's destructor will block until the job finishes.

struct `hailort::AsyncInferCompletionInfo`
Context passed to the callback function after the asynchronous inference operation was completed or has failed.

Public Functions

inline `AsyncInferCompletionInfo(hailo_status _status)`
Constructor for `AsyncInferCompletionInfo`.

Parameters `_status` – [in] The status of the inference operation.

Public Members

`hailo_status` `status`
Status of the asynchronous inference operation.

- `HAILO_SUCCESS` - When the inference operation is complete successfully.
- Any other `hailo_status` on unexpected errors.

14.8. Virtual Stream API functions

class `hailort::InputVStream`

Public Functions

`hailo_status` `write(const MemoryView &buffer)`
Writes `buffer` to hailo device.

Parameters `buffer` – [in] The buffer containing the data to be sent to device. The buffer's format can be obtained by `get_user_buffer_format()`, and the buffer's shape can be obtained by calling `get_info().shape`.

Returns Upon success, returns `HAILO_SUCCESS`. Otherwise, returns a `hailo_status` error.

`hailo_status` `write(const hailo_pix_buffer_t &buffer)`
Writes `buffer` to hailo device.

Note: Currently only support `memory_type` field of `buffer` to be `HAILO_PIX_BUFFER_MEMORY_TYPE_USERPTR`.

Parameters `buffer` – [in] The buffer containing pointers to the planes where the data to be sent to the device is stored.

Returns Upon success, returns `HAILO_SUCCESS`. Otherwise, returns a `hailo_status` error.

`hailo_status` `flush()`
Flushes the vstream pipeline buffers. This will block until the vstream pipeline is clear.

Returns Upon success, returns `HAILO_SUCCESS`. Otherwise, returns a `hailo_status` error.

`hailo_status` `abort()`
Aborts vstream until its resumed.

Returns Upon success, returns `HAILO_SUCCESS`. Otherwise, returns a `hailo_status` error.

`hailo_status` `resume()`
Resumes vstream after it was aborted.

Returns Upon success, returns `HAILO_SUCCESS`. Otherwise, returns a `hailo_status` error.

```
size_t get_frame_size() const
```

Note: The size could be affected by the format type - using UINT16, or by the data not being quantized yet.

Returns the size of a virtual stream's frame on the host side in bytes.

```
const hailo_vstream_info_t &get_info() const
```

Returns *hailo_vstream_info_t* object containing the vstream info.

```
const std::vector<hailo_quant_info_t> &get_quant_infos() const
```

Returns the stream's vector of quantization infos.

```
const hailo_format_t &get_user_buffer_format() const
```

Returns *hailo_format_t* object containing the user buffer format.

```
std::string name() const
```

Returns the virtual stream's name.

```
std::string network_name() const
```

Returns the virtual stream's network name.

```
const std::map<std::string, AccumulatorPtr> &get_fps_accumulators() const
```

Gets a reference to a map between pipeline element names to their respective fps accumulators. These accumulators measure the net throughput of each pipeline element. This means that the effects of queuing in the vstream pipeline (between elements) are not accounted for by these accumulators.

Note: FPS accumulators are created for pipeline elements, if the vstream is created with the flag *HAILO_PIPELINE_ELEM_STATS_MEASURE_FPS* set under the *pipeline_elements_stats_flags* field of *hailo_vstream_params_t*.

Returns A const reference to a map between pipeline element names to their respective fps accumulators.

```
const std::map<std::string, AccumulatorPtr> &get_latency_accumulators() const
```

Gets a reference to a map between pipeline element names to their respective latency accumulators. These accumulators measure the net latency of each pipeline element. This means that the effects of queuing in the vstream pipeline (between elements) are not accounted for by these accumulators.

Note: Latency accumulators are created for pipeline elements, if the vstream is created with the flag *HAILO_PIPELINE_ELEM_STATS_MEASURE_LATENCY* set under the *pipeline_elements_stats_flags* field of *hailo_vstream_params_t*.

Returns A const reference to a map between pipeline element names to their respective latency accumulators.

`const std::map<std::string, std::vector<AccumulatorPtr>> &get_queue_size_accumulators() const`
 Gets a reference to a map between pipeline element names to their respective queue size accumulators. These accumulators measure the number of free buffers in the queue, right before a buffer is removed from the queue to be used.

Note: Queue size accumulators are created for pipeline elements, if the vstream is created with the flag `HAILO_PIPELINE_ELEM_STATS_MEASURE_QUEUE_SIZE` set under the `pipeline_elements_stats_flags` field of `hailo_vstream_params_t`.

Returns A const reference to a map between pipeline element names to their respective queue size accumulators.

`AccumulatorPtr get_pipeline_latency_accumulator() const`
 Gets a shared_ptr to the vstream's latency accumulator. This accumulator measures the time it takes for a frame to pass through an entire vstream pipeline. Specifically:

- For *InputVStreams*: The time it takes a frame from the call to `InputVStream::write`, until the frame is written to the HW.
- For *OutputVStreams*: The time it takes a frame from being read from the HW, until it's returned to the user via `OutputVStream::read`.

Note: A pipeline-wide latency accumulator is created for the vstream, if the vstream is created with the flag `HAILO_VSTREAM_STATS_MEASURE_LATENCY` set under the `vstream_stats_flags` field of `hailo_vstream_params_t`.

Returns A shared pointer to the vstream's latency accumulator.

`const std::vector<std::shared_ptr<PipelineElement>> &get_pipeline() const`

Returns A const reference to the *PipelineElements* that this vstream is comprised of.

Public Static Functions

`static hailo_status clear(std::vector<InputVStream> &vstreams)`
 Clears the vstreams' pipeline buffers.

Parameters `vstreams` – [in] The vstreams to be cleared.

Returns Upon success, returns `HAILO_SUCCESS`. Otherwise, returns a `hailo_status` error.

`static hailo_status clear(std::vector<std::reference_wrapper<InputVStream>> &vstreams)`
 Clears the vstreams' pipeline buffers.

Parameters `vstreams` – [in] The vstreams to be cleared.

Returns Upon success, returns `HAILO_SUCCESS`. Otherwise, returns a `hailo_status` error.

`class hailort::OutputVStream`

Public Functions

hailo_status read (MemoryView buffer)

Reads data from hailo device into *buffer*.

Parameters *buffer* - [in] The buffer to read data into. The buffer's format can be obtained by *get_user_buffer_format()*, and the buffer's shape can be obtained by calling *get_info().shape*.

Returns Upon success, returns *HAILO_SUCCESS*. Otherwise, returns a *hailo_status* error.

hailo_status abort ()

Aborts vstream until its resumed.

Returns Upon success, returns *HAILO_SUCCESS*. Otherwise, returns a *hailo_status* error.

hailo_status resume ()

Resumes vstream after it was aborted.

Returns Upon success, returns *HAILO_SUCCESS*. Otherwise, returns a *hailo_status* error.

size_t get_frame_size () const

Note: The size could be affected by the format type - using UINT16, or by the data not being quantized yet.

Returns the size of a virtual stream's frame on the host side in bytes.

const *hailo_vstream_info_t* &get_info () const

Returns *hailo_vstream_info_t* object containing the vstream info.

const std::vector<*hailo_quant_info_t*> &get_quant_infos () const

Returns the stream's vector of quantization infos.

const *hailo_format_t* &get_user_buffer_format () const

Returns *hailo_format_t* object containing the user buffer format.

std::string name () const

Returns the virtual stream's name.

std::string network_name () const

Returns the virtual stream's network name.

const std::map<std::string, AccumulatorPtr> &get_fps_accumulators () const

Gets a reference to a map between pipeline element names to their respective fps accumulators. These accumulators measure the net throughput of each pipeline element. This means that the effects of queuing in the vstream pipeline (between elements) are not accounted for by these accumulators.

Note: FPS accumulators are created for pipeline elements, if the vstream is created with the flag *HAILO_PIPELINE_ELEM_STATS_MEASURE_FPS* set under the *pipeline_elements_stats_flags* field of *hailo_vstream_params_t*.

Returns A const reference to a map between pipeline element names to their respective fps accumulators.

```
const std::map<std::string, AccumulatorPtr> &get_latency_accumulators() const
```

Gets a reference to a map between pipeline element names to their respective latency accumulators. These accumulators measure the net latency of each pipeline element. This means that the effects of queuing in the vstream pipeline (between elements) are not accounted for by these accumulators.

Note: Latency accumulators are created for pipeline elements, if the vstream is created with the flag `HAILO_PIPELINE_ELEM_STATS_MEASURE_LATENCY` set under the `pipeline_elements_stats_flags` field of `hailo_vstream_params_t`.

Returns A const reference to a map between pipeline element names to their respective latency accumulators.

```
const std::map<std::string, std::vector<AccumulatorPtr>> &get_queue_size_accumulators() const
```

Gets a reference to a map between pipeline element names to their respective queue size accumulators. These accumulators measure the number of buffers in the queue, waiting to be processed downstream. The measurements take place right before we try to enqueue the next buffer.

Note: Queue size accumulators are created for pipeline elements, if the vstream is created with the flag `HAILO_PIPELINE_ELEM_STATS_MEASURE_QUEUE_SIZE` set under the `pipeline_elements_stats_flags` field of `hailo_vstream_params_t`.

Returns A const reference to a map between pipeline element names to their respective queue size accumulators.

```
AccumulatorPtr get_pipeline_latency_accumulator() const
```

Gets a shared_ptr to the vstream's latency accumulator. This accumulator measures the time it takes for a frame to pass through an entire vstream pipeline. Specifically:

- For *InputVStreams*: The time it takes a frame from the call to `InputVStream::write`, until the frame is written to the HW.
- For *OutputVStreams*: The time it takes a frame from being read from the HW, until it's returned to the user via `OutputVStream::read`.

Note: A pipeline-wide latency accumulator is created for the vstream, if the vstream is created with the flag `HAILO_VSTREAM_STATS_MEASURE_LATENCY` set under the `vstream_stats_flags` field of `hailo_vstream_params_t`.

Returns A shared pointer to the vstream's latency accumulator.

```
const std::vector<std::shared_ptr<PipelineElement>> &get_pipeline() const
```

Returns A const reference to the *PipelineElements* that this vstream is comprised of.

```
hailo_status set_nms_score_threshold(float32_t threshold)
```

Set NMS score threshold, used for filtering out candidates. Any box with score<TH is suppressed.

Note: This function will fail in cases where the output vstream has no NMS operations on the CPU.

Parameters `threshold` - [in] NMS score threshold to set.

Returns Upon success, returns `HAILO_SUCCESS`. Otherwise, returns a `hailo_status` error.

hailo_status `set_nms_iou_threshold(float32_t threshold)`

Set NMS intersection over union overlap Threshold, used in the NMS iterative elimination process where potential duplicates of detected items are suppressed.

Note: This function will fail in cases where the output vstream has no NMS operations on the CPU.

Parameters `threshold` - [in] NMS IoU threshold to set.

Returns Upon success, returns *HAILO_SUCCESS*. Otherwise, returns a *hailo_status* error.

hailo_status `set_nms_max_proposals_per_class(uint32_t max_proposals_per_class)`

Set a limit for the maximum number of boxes per class.

Note: This function must be called before starting inference! This function will fail in cases where the output vstream has no NMS operations on the CPU.

Parameters `max_proposals_per_class` - [in] NMS max proposals per class to set.

Returns Upon success, returns *HAILO_SUCCESS*. Otherwise, returns a *hailo_status* error.

hailo_status `set_nms_max_accumulated_mask_size(uint32_t max_accumulated_mask_size)`

Set maximum accumulated mask size for all the detections in a frame.

Note: Used in order to change the output buffer frame size, in cases where the output buffer is too small for all the segmentation detections.

Note: This function must be called before starting inference! This function will fail in cases where the output vstream has no NMS operations on the CPU.

Parameters `max_accumulated_mask_size` - [in] NMS max accumulated mask size.

Public Static Functions

static *hailo_status* `clear(std::vector<OutputVStream> &vstreams)`

Clears the vstreams' pipeline buffers.

Parameters `vstreams` - [in] The vstreams to be cleared.

Returns Upon success, returns *HAILO_SUCCESS*. Otherwise, returns a *hailo_status* error.

static *hailo_status* `clear(std::vector<std::reference_wrapper<OutputVStream>> &vstreams)`

Clears the vstreams' pipeline buffers.

Parameters `vstreams` - [in] The vstreams to be cleared.

Returns Upon success, returns *HAILO_SUCCESS*. Otherwise, returns a *hailo_status* error.

class *hailort::VStreamsBuilder*

Contains the virtual streams creation functions

Public Static Functions

static *Expected*<std::pair<std::vector<*InputVStream*>, std::vector<*OutputVStream*>> create_vstreams(*ConfiguredNetworkGroup* ...)
Creates input virtual streams and output virtual streams.

Parameters

- *net_group* - **[in]** Configured network group that owns the streams.
- *unused* - **[in]** Unused.
- *format_type* - **[in]** The default format type for all virtual streams.
- *network_name* - **[in]** Request to create vstreams of specific network inside the configured network group. If not passed, all the networks in the network group will be addressed.

Returns Upon success, returns *Expected* of a pair of input vstreams and output vstreams. Otherwise, returns *Unexpected* of *hailo_status* error.

static *Expected*<std::pair<std::vector<*InputVStream*>, std::vector<*OutputVStream*>> create_vstreams(*ConfiguredNetworkGroup* ...)
Creates input virtual streams and output virtual streams.

Parameters

- *net_group* - **[in]** Configured network group that owns the streams.
- *vstreams_params* - **[in]** A *hailo_vstream_params_t* containing default params for all virtual streams.
- *network_name* - **[in]** Request to create vstreams of specific network inside the configured network group. If not passed, all the networks in the network group will be addressed.

Returns Upon success, returns *Expected* of a vector of input virtual streams. Otherwise, returns *Unexpected* of *hailo_status* error.

static *Expected*<std::vector<*InputVStream*> create_input_vstreams(*ConfiguredNetworkGroup* ...)
Creates input virtual streams.

Parameters

- *net_group* - **[in]** Configured network group that owns the streams.
- *inputs_params* - **[in]** Map of input vstreams <name, params> to create input vstreams from.

Returns Upon success, returns *Expected* of a vector of input virtual streams. Otherwise, returns *Unexpected* of *hailo_status* error.

static *Expected*<std::vector<*OutputVStream*> create_output_vstreams(*ConfiguredNetworkGroup* ...)
Creates output virtual streams.

Note: If not creating all output vstreams together, one should make sure all vstreams from the same group are created together. See *ConfiguredNetworkGroup::make_output_vstream_params_groups*

Parameters

- *net_group* - **[in]** Configured network group that owns the streams.
- *outputs_params* - **[in]** Map of output vstreams <name, params> to create output vstreams from.

Returns Upon success, returns *Expected* of a vector of output virtual streams. Otherwise, returns *Unexpected* of *hailo_status* error.

class `hailort::InferVStreams`
Pipeline used to run inference

Public Functions

`hailo_status infer (const std::map<std::string, MemoryView> &input_data, std::map<std::string, ...)`
Run inference on dataset *input_data*.

Note: *ConfiguredNetworkGroup* must be activated before calling this function.

Note: The size of each element in *input_data* and *output_data* must match the frame size of the matching vstream name multiplied by *frames_count*.

Note: If at least one input/output of some network is present, all inputs and outputs of that network must also be present.

Parameters

- *input_data* - **[in]** A mapping of vstream name to MemoryView containing input dataset for inference.
- *output_data* - **[out]** A mapping of vstream name to MemoryView containing the inference output data.
- *frames_count* - **[in]** The amount of inferred frames.

Returns Upon success, returns *HAILO_SUCCESS*. Otherwise, returns a *hailo_status* error.

`Expected<std::reference_wrapper<InputVStream>> get_input_by_name (const std::string &name)`
Get *InputVStream* by name.

Parameters *name* - **[in]** The vstream's name.

Returns Upon success, returns *Expected* of *InputVStream*. Otherwise, returns *Unexpected* of *hailo_status* error.

`Expected<std::reference_wrapper<OutputVStream>> get_output_by_name (const std::string &name)`
Get *OutputVStream* by name.

Parameters *name* - **[in]** The vstream's name.

Returns Upon success, returns *Expected* of *OutputVStream*. Otherwise, returns *Unexpected* of *hailo_status* error.

`std::vector<std::reference_wrapper<InputVStream>> get_input_vstreams ()`

Returns Returns a vector of all *InputVStreams*.

`std::vector<std::reference_wrapper<OutputVStream>> get_output_vstreams ()`

Returns Returns a vector of all *OutputVStreams*.

`hailo_status set_nms_score_threshold (float32_t threshold)`
Set NMS score threshold, used for filtering out candidates. Any box with score<TH is suppressed.

Note: This function will fail in cases where there is no output with NMS operations on the CPU.

Parameters *threshold* - **[in]** NMS score threshold to set.

Returns Upon success, returns *HAILO_SUCCESS*. Otherwise, returns a *hailo_status* error.

hailo_status `set_nms_iou_threshold(float32_t threshold)`

Set NMS intersection over union overlap Threshold, used in the NMS iterative elimination process where potential duplicates of detected items are suppressed.

Note: This function will fail in cases where there is no output with NMS operations on the CPU.

Parameters `threshold` - [in] NMS IoU threshold to set.

Returns Upon success, returns *HAILO_SUCCESS*. Otherwise, returns a *hailo_status* error.

hailo_status `set_nms_max_proposals_per_class(uint32_t max_proposals_per_class)`

Set a limit for the maximum number of boxes per class.

Note: This function must be called before starting inference! This function will fail in cases where there is no output with NMS operations on the CPU.

Parameters `max_proposals_per_class` - [in] NMS max proposals per class to set.

Returns Upon success, returns *HAILO_SUCCESS*. Otherwise, returns a *hailo_status* error.

hailo_status `set_nms_max_accumulated_mask_size(uint32_t max_accumulated_mask_size)`

Set maximum accumulated mask size for all the detections in a frame.

Note: Used in order to change the output buffer frame size, in cases where the output buffer is too small for all the segmentation detections.

Note: This function must be called before starting inference! This function will fail in cases where the output vstream has no NMS operations on the CPU.

Parameters `max_accumulated_mask_size` - [in] NMS max accumulated mask size.

Public Static Functions

static *Expected<InferVStreams>* `create(ConfiguredNetworkGroup &net_group, const std::map<std::string, ...>)`
Creates vstreams pipelines to be used later for inference by calling the *InferVStreams::infer()* function.

Note: If at least one input/output of some network is present, all inputs and outputs of that network must also be present.

Parameters

- `net_group` - [in] A *ConfiguredNetworkGroup* to run the inference on.
- `input_params` - [in] A mapping of input vstream name to its' params. Can be achieved by calling *ConfiguredNetworkGroup::make_input_vstream_params()* or *Hef::make_input_vstream_params* functions.
- `output_params` - [in] A mapping of output vstream name to its' params. Can be achieved by calling *ConfiguredNetworkGroup::make_output_vstream_params()* or *Hef::make_output_vstream_params* functions.

Returns Upon success, returns *Expected* of *InferVStreams*. Otherwise, returns *Unexpected* of *hailo_status* error.

14.9. DMA Buffer Mapping API Functions

class `hailort::DmaMappedBuffer`

A wrapper class for mapping and unmapping buffers using `VDevice::dma_map` and `VDevice::dma_unmap` (or their variants for `Device`).

The `DmaMappedBuffer` class provides a convenient way to keep a DMA mapping on a buffer active. It encapsulates the functionality of mapping and unmapping buffers using `VDevice::dma_map` and `VDevice::dma_unmap`, as well as their variants for `Device`.

Example:

```
// Create a DmaMappedBuffer object for a VDevice
void* user_address = ...;
size_t size = ...;
hailo_dma_buffer_direction_t direction = ...;
Expected<DmaMappedBuffer> mapped_buffer = DmaMappedBuffer::create(vdevice,
    ↪user_address, size, direction);
if (!mapped_buffer.has_value()) {
    // Handle error
} else {
    // Use the mapped buffer
}
```

Note: The buffer pointed to by address cannot be released until this object is destroyed.

Public Functions

`~DmaMappedBuffer()`

The destructor automatically unmaps the buffer.

Public Static Functions

static `Expected<DmaMappedBuffer> create(VDevice &vdevice, void *user_address, size_t size, ...)`

Creates a `DmaMappedBuffer` object for a `VDevice`.

Parameters

- `vdevice` - The `VDevice` object to use for mapping the buffer.
- `user_address` - The user address of the buffer to be mapped.
- `size` - The size of the buffer to be mapped.
- `direction` - The direction of the DMA transfer.

Returns An `Expected` object containing the created `DmaMappedBuffer` on success, or an error on failure.

static `Expected<DmaMappedBuffer> create(Device &device, void *user_address, size_t size, ...)`

Creates a `DmaMappedBuffer` object for a `Device`.

Parameters

- `device` - The `Device` object to use for mapping the buffer.
- `user_address` - The user address of the buffer to be mapped.
- `size` - The size of the buffer to be mapped.
- `direction` - The direction of the DMA transfer.

Returns An `Expected` object containing the created `DmaMappedBuffer` on success, or an error on failure.

14.10. Common HailoRT Utility Functions

namespace hailort

```
class HailoRTCommon
#include <hailort_common.hpp>
```

Public Static Functions

```
static uint32_t get_nms_host_shape_size(const hailo_nms_info_t &nms_info)
    Deprecated: use get_nms_by_class_host_shape_size instead
```

```
static uint32_t get_nms_host_shape_size(const hailo_nms_shape_t &nms_shape)
    Deprecated: use get_nms_by_class_host_shape_size instead
```

```
static inline constexpr uint32_t get_nms_by_class_host_shape_size(const ...)
    Gets the NMS host shape size (number of elements) from NMS info.
```

Note: The size in bytes can be calculated using `get_nms_by_class_host_frame_size(const hailo_nms_info_t &nms_info, const hailo_format_t &format)`.

Parameters `nms_info` – [in] The NMS info to get shape size from.

Returns The host shape size (number of elements).

```
static inline constexpr uint32_t get_nms_by_class_host_shape_size(const ...)
    Gets the NMS host shape size (number of elements) from NMS shape.
```

Note: The size in bytes can be calculated using `get_nms_host_frame_size(const hailo_nms_shape_t &nms_shape, const hailo_format_t &format)`.

Parameters `nms_shape` – [in] The NMS shape to get size from.

Returns The host shape size (number of elements).

```
template<typename T, typename U>
static inline constexpr T align_to(T num, U alignment)
    Rounds an integer value up to the next multiple of a specified size.
```

Parameters

- `num` – [in] Original number.
- `alignment` – [in] Returned number should be aligned to this parameter.

Returns aligned number

```
static inline void *align_to(void *addr, size_t alignment)
```

```
static inline constexpr uint32_t get_shape_size(const hailo_3d_image_shape_t &shape, ...)
    Gets the shape size.
```

Parameters

- `shape` – [in] The shape to get size from.
- `row_alignment` – [in] The size the shape row is aligned to.

Returns The shape size.

```
static inline constexpr uint8_t get_data_bytes(hailo_format_type_t type)
    Gets the size of each element in bytes from buffer's format type.
```

Parameters `type` – [in] A `hailo_format_type_t` object.

Returns The data bytes.

```
static inline Expected<hailo_format_type_t> get_format_type(uint32_t hw_data_bytes)
    Gets the format type of a stream by the hw data bytes parameter.
```

Parameters `hw_data_bytes` – [in] The stream's info's `hw_data_bytes` parameter.

Returns Upon success, returns *Expected* of *hailo_format_type_t*, The format type that the hw_data_type correlates to. Otherwise, returns *Unexpected* of *hailo_status* error.

static inline std::string get_format_type_str (const *hailo_format_type_t* &type)
Gets a string representation of the given format type.

Parameters type - [in] A *hailo_format_type_t* object.

Returns The string representation of the format type.

static inline std::string get_power_mode_str (const *hailo_power_mode_t* &mode)
Gets a string representation of the given power mode.

Parameters mode - [in] A *hailo_power_mode_t* object.

Returns The string representation of the power mode.

static inline std::string get_latency_measurement_str (const ...)
Gets a string representation of the given latency measurement flags.

Parameters flags - [in] A *hailo_latency_measurement_flags_t* object.

Returns The string representation of the latency measurement flags.

static inline std::string get_scheduling_algorithm_str (const ...)
Gets a string representation of the given scheduling algorithm.

Parameters scheduling_algo - [in] A *hailo_scheduling_algorithm_t* object.

Returns The string representation of the scheduling algorithm.

static inline std::string get_device_arch_str (const *hailo_device_architecture_t* &arch)
Gets a string representation of the given device architecture.

Parameters arch - [in] A *hailo_device_architecture_t* object.

Returns The string representation of the device architecture.

static inline std::string get_format_order_str (const *hailo_format_order_t* &order)
Gets a string representation of the given format order.

Parameters order - [in] A *hailo_format_order_t* object.

Returns The string representation of the format order.

static inline constexpr uint8_t get_format_data_bytes (const *hailo_format_t* &format)
Gets the size of each element in bytes from buffer's format.

Parameters format - [in] A *hailo_format_t* object.

Returns The format's data bytes.

static inline constexpr uint32_t get_nms_by_class_host_frame_size (const ...)
Gets NMS host frame size in bytes by nms info and buffer format.

Parameters

• nms_info - [in] A *hailo_nms_info_t* object.

• format - [in] A *hailo_format_t* object.

Returns The NMS host frame size in bytes.

static uint32_t get_nms_host_frame_size (const *hailo_nms_shape_t* &nms_shape, const ...)
Gets NMS host frame size in bytes by nms shape and buffer format.

Parameters

• nms_shape - [in] A *hailo_nms_shape_t* object.

• format - [in] A *hailo_format_t* object.

Returns The NMS host frame size in bytes.

static inline constexpr uint32_t get_nms_with_byte_mask_host_frame_size (const ...)
Gets HAILO_NMS_WITH_BYTE_MASK host frame size in bytes by nms_shape.

Parameters nms_shape - [in] The NMS shape to get size from.

Returns The HAILO_NMS_WITH_BYTE_MASK host frame size.

static inline constexpr uint32_t get_nms_by_score_host_frame_size (const ...)
Gets HAILO_NMS_BY_SCORE host frame size in bytes by nms_shape.

Parameters nms_shape - [in] The NMS shape to get size from.

Returns The HAILO_NMS_BY_SCORE host frame size.

static inline constexpr uint32_t get_nms_hw_frame_size (const *hailo_nms_info_t* &nms_info)
Gets NMS hw frame size in bytes by nms info.

Parameters nms_info - [in] A *hailo_nms_info_t* object.

Returns The NMS hw frame size in bytes.

static inline constexpr uint32_t get_frame_size(const *hailo_3d_image_shape_t* &shape, const ...)
Gets frame size in bytes by image shape and format.

Parameters

- shape - [in] A *hailo_3d_image_shape_t* object.
- format - [in] A *hailo_format_t* object.

Returns The frame's size in bytes.

static inline constexpr uint32_t get_frame_size(const *hailo_stream_info_t* &stream_info, ...)
Gets frame size in bytes by stream info and transformation params.

Parameters

- stream_info - [in] A *hailo_stream_info_t* object.
- trans_params - [in] A *hailo_transform_params_t* object.

Returns The frame's size in bytes.

static inline constexpr uint32_t get_frame_size(const *hailo_vstream_info_t* &vstream_info, ...)
Gets frame size in bytes by stream info and transformation params.

Parameters

- vstream_info - [in] A *hailo_vstream_info_t* object.
- format - [in] A *hailo_format_t* object.

Returns The frame's size in bytes.

static inline constexpr uint32_t get_periph_frame_size(const *hailo_3d_image_shape_t* ...)
Gets periph frame size in bytes by image shape and format - periph frame size is amount of bytes transferred through peripherals which must be aligned to HW_DATA_ALIGNMENT (8). Note: this function always aligns to next largest HW_DATA_ALIGNMENT

Parameters

- shape - [in] A *hailo_3d_image_shape_t* object.
- format - [in] A *hailo_format_t* object.

Returns The periph frame's size in bytes.

static inline constexpr bool is_vdma_stream_interface(*hailo_stream_interface_t* ...)

static inline constexpr bool is_nms(const *hailo_vstream_info_t* &vstream_info)

static inline constexpr bool is_nms(const *hailo_stream_info_t* &stream_info)

static inline constexpr bool is_nms(const *hailo_format_order_t* &order)

static inline constexpr bool is_nms_by_class(const *hailo_format_order_t* &order)

static inline constexpr bool is_nms_by_score(const *hailo_format_order_t* &order)

static inline bool is_hailo1x_device_type(const *hailo_device_architecture_t* dev_arch)

static *Expected*<*hailo_device_id_t*> to_device_id(const std::string &device_id)

static *Expected*<std::vector<*hailo_device_id_t*>> to_device_ids_vector(const ...)

static *Expected*<*hailo_pix_buffer_t*> as_hailo_pix_buffer(MemoryView memory_view, ...)

Public Static Attributes

```
static const uint32_t BBOX_PARAMS = sizeof(hailo_bbox_t) / sizeof(uint16_t)
static const uint32_t DETECTION_BY_SCORE_SIZE = sizeof(hailo_detection_t)
static const uint32_t DETECTION_WITH_BYTE_MASK_SIZE =
sizeof(hailo_detection_with_byte_mask_t)
static const uint32_t DETECTION_COUNT_SIZE = sizeof(uint16_t)
static const uint32_t MAX_DEFUSED_LAYER_COUNT = 9
static const size_t HW_DATA_ALIGNMENT = 8
static const uint32_t MUX_INFO_COUNT = 32
static const uint32_t MAX_MUX_PREDECESSORS = 4
static const uint16_t ETH_INPUT_BASE_PORT = 32401
static const uint16_t ETH_OUTPUT_BASE_PORT = 32501
static const uint32_t MAX_NMS_BURST_SIZE = 65536
static const size_t DMA_ABLE_ALIGNMENT_WRITE_HW_LIMITATION = 64
static const size_t DMA_ABLE_ALIGNMENT_READ_HW_LIMITATION = 4096
```

14.11. Runtime statistics

class `hailort::AccumulatorResults`

Results obtained by an *Accumulator* at a given point in time via *Accumulator::get_and_clear* or *Accumulator::get*

Public Functions

inline *Expected*<size_t> count () const

Returns Returns *Expected* of the number of datapoints added to the *Accumulator*.

inline *Expected*<double> min () const

Returns Returns *Expected* of the minimal value added to the *Accumulator*, or *Unexpected* of *HAILO_UNINITIALIZED* if no data has been added.

inline *Expected*<double> max () const

Returns Returns *Expected* of the maximal value added to the *Accumulator*, or *Unexpected* of *HAILO_UNINITIALIZED* if no data has been added.

inline *Expected*<double> mean () const

Returns Returns *Expected* of the mean of the values added to the *Accumulator*, or *Unexpected* of *HAILO_UNINITIALIZED* if no data has been added.

inline *Expected*<double> var () const

Returns Returns *Expected* of the sample variance of the values added to the *Accumulator*, or *Unexpected* of *HAILO_UNINITIALIZED* if no data has been added.

inline *Expected*<double> sd () const

Returns Returns *Expected* of the sample standard deviation of the values added to the *Accumulator*, or *Unexpected* of *HAILO_UNINITIALIZED* if no data has been added.

```
inline Expected<double> mean_sd ( ) const
```

Returns Returns *Expected* of the sample standard deviation of the mean of values added to the *Accumulator*, or *Unexpected* of *HAILO_UNINITIALIZED* if no data has been added.

```
template<typename T, std::enable_if_t<std::is_arithmetic<T>::value, int> = 0>
```

```
class hailort::Accumulator
```

The *Accumulator* interface supports the measurement of various statistics incrementally. I.e. upon each addition of a measurement to the *Accumulator*, via *Accumulator::add_data_point*, all the statistics are updated. Implementations of this interface are to be thread-safe, meaning that adding measurements in one thread, while another thread reads the current statistics (via the various getters provided by the interface) will produce correct values.

Public Functions

```
inline Accumulator ( const std::string &data_type )
```

Constructs a new *Accumulator* with a given *data_type*

Parameters *data_type* – The type of data that will be measured by the *Accumulator*. Used to differentiate between different types of measurements (e.g. fps, latency).

```
inline std::string get_data_type ( ) const
```

Returns The *data_type* of the *Accumulator*.

```
virtual void add_data_point ( T data, uint32_t samples_count = 1 ) = 0
```

Add a new measurement to the *Accumulator*, updating the statistics measured.

Note: Implementations of this interface are to update the statistics in constant time

Parameters

- *data* – The measurement to be added.
- *samples_count* – The weight of the measurement to be considered in average calculations.

```
virtual AccumulatorResults get_and_clear ( ) = 0
```

Gets the current statistics of the data added to the *Accumulator*, clearing the statistics afterwards.

Returns The current statistics of the data added to the *Accumulator*

```
virtual AccumulatorResults get ( ) const = 0
```

Returns The current statistics of the data added to the *Accumulator*

```
virtual Expected<size_t> count ( ) const = 0
```

Returns The number of datapoints added to the *Accumulator*.

```
virtual Expected<double> min ( ) const = 0
```

Returns Returns *Expected* of the minimal value added to the *Accumulator*, or *Unexpected* of *HAILO_UNINITIALIZED* if no data has been added.

```
virtual Expected<double> max ( ) const = 0
```

Returns Returns *Expected* of the maximal value added to the *Accumulator*, or *Unexpected* of *HAILO_UNINITIALIZED* if no data has been added.

```
virtual Expected<double> mean ( ) const = 0
```

Returns Returns *Expected* of the mean of the values added to the *Accumulator*, or *Unexpected* of *HAILO_UNINITIALIZED* if no data has been added.

```
virtual Expected<double> var ( ) const = 0
```

Returns Returns *Expected* of the sample variance of the values added to the *Accumulator*, or *Unexpected* of *HAILO_UNINITIALIZED* if no data has been added.

```
virtual Expected<double> sd ( ) const = 0
```

Returns Returns *Expected* of the sample standard deviation of the values added to the *Accumulator*, or *Unexpected* of *HAILO_UNINITIALIZED* if no data has been added.

```
virtual Expected<double> mean_sd ( ) const = 0
```

Returns Returns *Expected* of the sample standard deviation of the mean of values added to the *Accumulator*, or *Unexpected* of *HAILO_UNINITIALIZED* if no data has been added.

14.12. Error Handling

class Unexpected

Unexpected is an object containing *hailo_status* error, used when an unexpected outcome occurred.

template<typename T>

class hailort::Expected

Expected<T> is either a T or the *hailo_status* preventing T to be created.

Public Functions

inline bool has_value () const

Checks whether the object contains a value.

inline T &value () &

Returns the contained value.

Note: You must call this method with a valid value inside! otherwise it can lead to undefined behavior.

inline const T &value () const &

Returns the contained value.

Note: You must call this method with a valid value inside! otherwise it can lead to undefined behavior.

inline *hailo_status* status () const

Returns the status.

inline T release ()

Releases ownership of its stored value, by returning its value and making this object *Unexpected*.

Note: You must call this method with a valid value inside! otherwise it can lead to undefined behavior.

template<typename ...Args>


```
inline T expect ( Args&&... )
```

If the object contains a value, releases ownership of the stored value by returning its value and making this object *Unexpected*. If the object is *Unexpected*, throws an exception of type *hailort_error*.

Note: Using this method requires compilation with exceptions.

```
class hailort::hailort_error
```

hailort_error is an Exception object that inherits from `std::runtime_error`. Using this class requires compilation with exceptions

Public Functions

```
inline hailo_status status ( ) const
```

Returns the error status that caused this exception.

14.13. UDP Rate Limiter

```
class hailort::NetworkUdpRateCalculator
```

Public Functions

```
Expected<std::map<std::string, uint32_t> calculate_inputs_bandwidth( uint32_t fps, uint32_t ...)
```

Calculate the inputs bandwidths supported by the configured network. Rate limiting of this manner is to be used for ethernet input streams.

Note: There are two options to limit the rate of an ethernet input stream to the desired bandwidth:

- Set *hailo_eth_input_stream_params_t.rate_limit_bytes_per_sec* inside *hailo_stream_parameters_t*, under *NetworkGroupsParamsMap* before passing it to *Device::configure*.
 - On Unix platforms:
 - You may use the command line tool `hailortcli udp-rate-limiter` instead of using this API
-

Parameters

- *fps* - **[in]** The desired fps.
- *max_supported_bandwidth* - **[in]** The maximum supported bandwidth. Neither the calculated input rate, nor the corresponding output rate will exceed this value. If no value is given, those rates will not exceed *HAILO_DEFAULT_MAX_ETHERNET_BANDWIDTH_BYTES_PER_SEC*.

Returns Upon success, returns *Expected* of a map of stream names and their corresponding rates. Otherwise, returns *Unexpected* of *hailo_status* error.

```
Expected<std::map<uint16_t, uint32_t> get_udp_ports_rates_dict( std::vector<std::reference_wrapper<InputStream>>
```

Calculate the inputs bandwidths supported by the configured network, and returns a map of stream ports and their corresponding rates.

Parameters

- *udp_input_streams* - **[in]** UDP input streams.
- *fps* - **[in]** The desired fps.
- *max_supported_bandwidth* - **[in]** The maximum supported bandwidth. Neither the calculated input rate, nor the corresponding output rate

will exceed this value. If no value is given, those rates will not exceed `HAILO_DEFAULT_MAX_ETHERNET_BANDWIDTH_BYTES_PER_SEC`.

Returns Upon success, returns *Expected* of a map of stream ports and their corresponding rates. Otherwise, returns *Unexpected* of *hailo_status* error.

14.14. Type Definitions

```
using NotificationCallback = std::function<void(Device &device, const hailo_notification_t &notification, void *opaque)>
```

15. HailoRT Python API Reference

15.1. hailo_platform.pyhailort.hw_object

Hailo hardware API

```
class hailo_platform.pyhailort.hw_object.InferenceTargets
    Bases: object
```

Enum-like class with all inference targets supported by the HailoRT.

UNINITIALIZED = 'uninitialized'

UDP_CONTROLLER = 'udp'

PCIE_CONTROLLER = 'pcie'

```
exception hailo_platform.pyhailort.hw_object.HailoHWObjectException
    Bases: Exception
```

Raised in any error related to Hailo hardware.

```
class hailo_platform.pyhailort.hw_object.HailoHWObject
    Bases: object
```

Abstract Hailo hardware device representation (deprecated)

NAME = 'uninitialized'

IS_HARDWARE = True

```
__init__()
    Create the Hailo hardware object.
```

property name
The name of this target. Valid values are defined by [InferenceTargets](#) (deprecated)

Type str

property is_hardware
Indicates this target runs on a physical hardware device. (deprecated)

Type bool

property device_id
Getter for the device_id. :returns: A string ID of the device. BDF for PCIe devices, IP address for Ethernet devices, "Core" for core devices. :rtype: str

property sorted_output_layer_names
Getter for the property sorted_output_names (deprecated). :returns: Sorted list of the output layer names. :rtype: list of str

```
use_device(*args, **kwargs)
    A context manager that wraps the usage of the device. (deprecated)
```

```
get_output_device_layer_to_original_layer_map()
    Get a mapping between the device outputs to the layers' names they represent (deprecated).
```

Returns Keys are device output names and values are lists of layers' names.

Return type dict

```
get_original_layer_to_device_layer_map()
    Get a mapping between the layer names and the device outputs that contain them (deprecated).
```

Returns Keys are the names of the layers and values are device outputs names.

Return type dict

property device_input_layers

Get a list of the names of the device's inputs. (deprecated)

property device_output_layers

Get a list of the names of the device's outputs. (deprecated)

hef_loaded()

Return True if this object has loaded the model HEF to the hardware device. (deprecated)

outputs_count()

Return the amount of output tensors that are returned from the hardware device for every input image (deprecated).

property model_name

Get the name of the current model (deprecated).

Returns Model name.

Return type str

get_output_shapes()

Get the model output shapes, as returned to the user (without any hardware padding) (deprecated).

Returns Tuple of output shapes, sorted by the output names.

class hailo_platform.pyhailort.hw_object.HailoChipObject

Bases: [hailo_platform.pyhailort.hw_object.HailoHWObject](#)

Hailo hardware device representation (deprecated)

__init__()

Create the Hailo Chip hardware object.

property control

Returns the control object of this device, which implements the control API of the Hailo device. .. attention:: Use the low level control API with care.

Type [HailoControl](#)

get_all_input_layers_dtype()

Get the model inputs dtype (deprecated).

Returns obj:'numpy.dtype': where the key is model input_layer name, and the value is dtype as the device expect to get for this input.

Return type dict of

get_input_vstream_infos(network_name=None)

Get input vstreams information of a specific network group (deprecated).

Parameters network_name(str, optional) - The name of the network to access. In case not given, all the networks in the network group will be addressed.

Returns If there is exactly one configured network group, returns a list of [hailo_platform.pyhailort.pyhailort.VStreamInfo](#): with all the information objects of all input vstreams

get_output_vstream_infos(network_name=None)

Get output vstreams information of a specific network group (deprecated).

Parameters network_name(str, optional) - The name of the network to access. In case not given, all the networks in the network group will be addressed.

Returns If there is exactly one configured network group, returns a list of [hailo_platform.pyhailort.pyhailort.VStreamInfo](#): with all the information objects of all output vstreams

get_all_vstream_infos(network_name=None)

Get input and output vstreams information (deprecated).

Parameters `network_name(str, optional)` - The name of the network to access. In case not given, all the networks in the network group will be addressed.

Returns If there is exactly one configured network group, returns a list of `hailo_platform.pyhailort._pyhailort.VStreamInfo`: with all the information objects of all input and output vstreams

`get_input_stream_infos(network_name=None)`

Get the input low-level streams information of a specific network group (deprecated).

Parameters `network_name(str, optional)` - The name of the network to access. In case not given, all the networks in the network group will be addressed.

Returns If there is exactly one configured network group, returns a list of `hailo_platform.pyhailort._pyhailort.VStreamInfo`: with information objects of all input low-level streams.

`get_output_stream_infos(network_name=None)`

Get the output low-level streams information of a specific network group (deprecated).

Parameters `network_name(str, optional)` - The name of the network to access. In case not given, all the networks in the network group will be addressed.

Returns If there is exactly one configured network group, returns a list of `hailo_platform.pyhailort._pyhailort.VStreamInfo`: with information objects of all output low-level streams.

`get_all_stream_infos(network_name=None)`

Get input and output streams information of a specific network group (deprecated).

Parameters `network_name(str, optional)` - The name of the network to access. In case not given, all the networks in the network group will be addressed.

Returns If there is exactly one configured network group, returns a list of `hailo_platform.pyhailort._pyhailort.StreamInfo`: with all the information objects of all input and output streams

`property loaded_network_groups`

Getter for the property `loaded_network_groups`. :returns: List of the the configured network groups loaded on the device. :rtype: list of `ConfiguredNetwork`

`get_input_shape(name=None)`

Get the input shape (not padded) of a network (deprecated).

Parameters `name(str, optional)` - The name of the desired input. If a name is not provided, return the first input_dataflow shape.

Returns Tuple of integers representing the input_shape.

`get_index_from_name(name)`

Get the index in the output list from the name (deprecated).

Parameters `name(str)` - The name of the output.

Returns The index of the layer name in the output list.

Return type int

`release()`

Release the allocated resources of the device. This function should be called when working with the device not as context-manager. Note: After calling this function, the device will not be usable.

`class hailo_platform.pyhailort.hw_object.EthernetDevice(remote_ip, ...)`

Bases: `hailo_platform.pyhailort.hw_object.HailoChipObject`

Represents any Hailo hardware device that supports UDP control and dataflow (deprecated)

`NAME = 'udp'`

`__init__(remote_ip, remote_control_port=22401)`

Create the Hailo UDP hardware object.

Parameters

- `remote_ip` (str) – Device IP address.
- `remote_control_port` (int, optional) – UDP port to which the device listens for control. Defaults to 22401.

`static scan_devices(interface_name, timeout_seconds=3)`
Scans for all eth devices on a specific network interface.

Parameters

- `interface_name` (str) – Interface to scan.
- `timeout_seconds` (int, optional) – timeout for scan operation. Defaults to 3.

Returns IPs of scanned devices.

Return type list of str

property `remote_ip`
Return the IP of the remote device (deprecated).

`class hailo_platform.pyhailort.hw_object.PcieDevice(device_info=None)`
Bases: `hailo_platform.pyhailort.hw_object.HailoChipObject`

Hailo PCIe production device representation (deprecated)

`NAME = 'pcie'`

`__init__(device_info=None)`
Create the Hailo PCIe hardware object.

Parameters `device_info` (`hailo_platform.pyhailort.pyhailort.PcieDeviceInfo`, optional) – Device info to create, call `PcieDevice.scan_devices()` to get list of all available devices.

`static scan_devices()`
Scans for all pcie devices on the system (deprecated).

Returns list of `hailo_platform.pyhailort.pyhailort.PcieDeviceInfo`

15.2. hailo_platform.pyhailort.pyhailort

`class hailo_platform.pyhailort.pyhailort.HailoRTException`
Bases: `Exception`

`class hailo_platform.pyhailort.pyhailort.UdpRecvError`
Bases: `hailo_platform.pyhailort.pyhailort.HailoRTException`

`class hailo_platform.pyhailort.pyhailort.InvalidProtocolVersionException`
Bases: `hailo_platform.pyhailort.pyhailort.HailoRTException`

`class hailo_platform.pyhailort.pyhailort.HailoRTFirmwareControlFailedException`
Bases: `hailo_platform.pyhailort.pyhailort.HailoRTException`

`class hailo_platform.pyhailort.pyhailort.HailoRTInvalidFrameException`
Bases: `hailo_platform.pyhailort.pyhailort.HailoRTException`

`class hailo_platform.pyhailort.pyhailort.HailoRTUnsupportedOpcodeException`
Bases: `hailo_platform.pyhailort.pyhailort.HailoRTException`

`class hailo_platform.pyhailort.pyhailort.HailoRTTimeout`
Bases: `hailo_platform.pyhailort.pyhailort.HailoRTException`

```
class hailo_platform.pyhailort.pyhailort.HailoRTStreamAborted
    Bases: hailo_platform.pyhailort.pyhailort.HailoRTException
```

```
class hailo_platform.pyhailort.pyhailort.HailoRTStreamAbortedByUser
    Bases: hailo_platform.pyhailort.pyhailort.HailoRTException
```

```
class hailo_platform.pyhailort.pyhailort.HEF(hef_source)
    Bases: object
```

Python representation of the Hailo Executable Format, which contains one or more compiled models.

```
__init__(hef_source)
    Constructor for the HEF class.
```

Parameters `hef_source` (str or bytes) - The source from which the HEF object will be created. If the source type is *str*, it is treated as a path to an hef file. If the source type is *bytes*, it is treated as a buffer. Any other type will raise a *ValueError*.

```
get_networks_names(network_group_name=None)
    Gets the names of all networks in a specific network group.
```

Parameters `network_group_name` (str, optional) - The name of the network group to access. If not given, first `network_group` is addressed.

Returns The names of the networks.

Return type list of str

```
property path
    HEF file path.
```

```
get_network_group_names()
    Get the names of the network groups in this HEF.
```

```
get_network_groups_infos()
    Get information about the network groups in this HEF.
```

```
get_input_vstream_infos(name=None)
    Get input vstreams information.
```

Parameters `name` (str, optional) - The name of the network or `network_group` to access. In case `network_group` name is given, Address all networks of the given `network_group`. In case not given, first `network_group` is addressed.

Returns with all the information objects of all input vstreams.

Return type list of `hailo_platform.pyhailort._pyhailort.VStreamInfo`

```
get_output_vstream_infos(name=None)
    Get output vstreams information.
```

Parameters `name` (str, optional) - The name of the network or `network_group` to access. In case `network_group` name is given, Address all networks of the given `network_group`. In case not given, first `network_group` is addressed.

Returns with all the information objects of all output vstreams

Return type list of `hailo_platform.pyhailort._pyhailort.VStreamInfo`

```
get_all_vstream_infos(name=None)
    Get input and output vstreams information.
```

Parameters `name` (str, optional) - The name of the network or `network_group` to access. In case `network_group` name is given, Address all networks of the given `network_group`. In case not given, first `network_group` is addressed.

Returns with all the information objects of all input and output vstreams

Return type list of hailo_platform.pyhailort._pyhailort.VStreamInfo

get_input_stream_infos(*name=None*)

Get the input low-level streams information.

Parameters *name* (str, optional) - The name of the network or network_group to access. In case network_group name is given, Address all networks of the given network_group. In case not given, first network_group is addressed.

Returns with information objects of all input low-level streams.

Return type List of hailo_platform.pyhailort._pyhailort.StreamInfo

get_output_stream_infos(*name=None*)

Get the output low-level streams information of a specific network group.

Parameters *name* (str, optional) - The name of the network or network_group to access. In case network_group name is given, Address all networks of the given network_group. In case not given, first network_group is addressed.

Returns with information objects of all output low-level streams.

Return type List of hailo_platform.pyhailort._pyhailort.StreamInfo

get_all_stream_infos(*name=None*)

Get input and output streams information of a specific network group.

Parameters *name* (str, optional) - The name of the network or network_group to access. In case network_group name is given, Address all networks of the given network_group. In case not given, first network_group is addressed.

Returns with all the information objects of all input and output streams

Return type list of hailo_platform.pyhailort._pyhailort.StreamInfo

get_sorted_output_names(*network_group_name=None*)

Get the names of the outputs in a network group. The order of names is determined by the SDK. If the network group is not given, the first one is used.

get_vstream_name_from_original_name(*original_name, network_group_name=None*)

Get vstream name from original layer name for a specific network group.

Parameters

- *original_name* (str) - The original layer name.
- *network_group_name* (str, optional) - The name of the network group to access. If not given, first network_group is addressed.

Returns the matching vstream name for the provided original name.

Return type str

get_original_names_from_vstream_name(*vstream_name, network_group_name=None*)

Get original names list from vstream name for a specific network group.

Parameters

- *vstream_name* (str) - The stream name.
- *network_group_name* (str, optional) - The name of the network group to access. If not given, first network_group is addressed.

Returns all the matching original layers names for the provided vstream name.

Return type list of str

get_vstream_names_from_stream_name(*stream_name, network_group_name=None*)

Get vstream names list from their underlying stream name for a specific network group.

Parameters

- `stream_name(str)` – The underlying stream name.
- `network_group_name(str, optional)` – The name of the network group to access. If not given, first network_group is addressed.

Returns All the matching vstream names for the provided stream name.

Return type list of str

`get_stream_names_from_vstream_name(vstream_name, network_group_name=None)`
Get stream name from vstream name for a specific network group.

Parameters

- `vstream_name(str)` – The name of the vstreams.
- `network_group_name(str, optional)` – The name of the network group to access. If not given, first network_group is addressed.

Returns All the underlying streams names for the provided vstream name.

Return type list of str

```
class hailo_platform.pyhailort.pyhailort.PcieDeviceInfo(bus, device, func, ...)
    Bases: hailo_platform.pyhailort._pyhailort.PcieDeviceInfo

    Represents pcie device info, includeing domain, bus, device and function.

    BOARD_LOCATION_HELP_STRING = 'Board location in the format of the command:
    "lspci -d 1e60: | cut -d \' \' -f1" ([<domain>]:<bus>:<device>.<func>). If
    not specified the first board is taken.'
```

`__init__(self: hailo_platform.pyhailort._pyhailort.PcieDeviceInfo) → None`

`classmethod from_string(board_location_str)`
Parse pcie device info BDF from string. The format is [<domain>]:<bus>:<device>.<func>

`classmethod argument_type(board_location_str)`
PcieDeviceInfo Argument type for argparse parsers

```
class hailo_platform.pyhailort.pyhailort.ConfiguredNetwork(configured_network)
    Bases: object

    Represents a network group loaded to the device.

    __init__(configured_network)

    get_networks_names()

    activate(network_group_params=None)
        Activate this network group in order to infer data through it.

        Parameters network_group_params (hailo_platform.pyhailort.
        _pyhailort.ActivateNetworkGroupParams, optional) – Network group
        activation params. If not given, default params will be applied,

        Returns Context manager that returns the activated network group.

        Return type ActivatedNetworkContextManager
```

Note: Usage of `activate` when scheduler enabled is deprecated. On this case, this function will return None and print deprecation warning.

`wait_for_activation(timeout_ms=None)`
Block until activated, or until `timeout_ms` is passed.

Parameters `timeout_ms(int, optional)` – Timeout value in milliseconds to wait for activation. Defaults to `HAILO_INFINITE`.

Raises [HailoRTTimeout](#) – In case of timeout.

```
static create_params()
    Create activation params for network_group.

    Returns hailo_platform.pyhailort._pyhailort.
        ActivateNetworkGroupParams.

property name
get_output_shapes()
get_sorted_output_names()
get_input_vstream_infos(network_name=None)
    Get input vstreams information.

    Parameters network_name(str, optional) - The name of the network to access. In
        case not given, all the networks in the network group will be addressed.

    Returns with all the information objects of all input vstreams

    Return type list of hailo_platform.pyhailort._pyhailort.
        VStreamInfo

get_output_vstream_infos(network_name=None)
    Get output vstreams information.

    Parameters network_name(str, optional) - The name of the network to access. In
        case not given, all the networks in the network group will be addressed.

    Returns with all the information objects of all output vstreams

    Return type list of hailo_platform.pyhailort._pyhailort.
        VStreamInfo

get_all_vstream_infos(network_name=None)
    Get input and output vstreams information.

    Parameters network_name(str, optional) - The name of the network to access. In
        case not given, all the networks in the network group will be addressed.

    Returns with all the information objects of all input and output vstreams

    Return type list of hailo_platform.pyhailort._pyhailort.
        VStreamInfo

get_input_stream_infos(network_name=None)
    Get the input low-level streams information of a specific network group.

    Parameters network_name(str, optional) - The name of the network to access. In
        case not given, all the networks in the network group will be addressed.

    Returns with information objects of all input low-level streams.

    Return type List of hailo_platform.pyhailort._pyhailort.StreamInfo

get_output_stream_infos(network_name=None)
    Get the output low-level streams information of a specific network group.

    Parameters network_name(str, optional) - The name of the network to access. In
        case not given, all the networks in the network group will be addressed.

    Returns with information objects of all output low-level streams.

    Return type List of hailo_platform.pyhailort._pyhailort.StreamInfo

get_all_stream_infos(network_name=None)
    Get input and output streams information of a specific network group.

    Parameters network_name(str, optional) - The name of the network to access. In
        case not given, all the networks in the network group will be addressed.

    Returns with all the information objects of all input and output streams
```

Return type list of `hailo_platform.pyhailort._pyhailort.StreamInfo`

`get_udp_rates_dict(fps, max_supported_rate_bytes)`

`get_stream_names_from_vstream_name(vstream_name)`

Get stream name from vstream name for a specific network group.

Parameters `vstream_name(str)` - The name of the vstreams.

Returns All the underlying streams names for the provided vstream name.

Return type list of str

`get_vstream_names_from_stream_name(stream_name)`

Get vstream names list from their underlying stream name for a specific network group.

Parameters `stream_name(str)` - The underlying stream name.

Returns All the matching vstream names for the provided stream name.

Return type list of str

`set_scheduler_timeout(timeout_ms, network_name=None)`

Sets the maximum time period that may pass before receiving run time from the scheduler.

This will occur providing at least one send request has been sent, there is no minimum requirement for send requests, (e.g. `threshold` - see `ConfiguredNetwork.set_scheduler_threshold()`).

Parameters `timeout_ms(int)` - Timeout in milliseconds.

`set_scheduler_threshold(threshold)`

Sets the minimum number of send requests required before the network is considered ready to get run time from the scheduler.

If at least one send request has been sent, but the threshold is not reached within a set time period (e.g. `timeout` - see `ConfiguredNetwork.set_scheduler_timeout()`), the scheduler will consider the network ready regardless.

Parameters `threshold(int)` - Threshold in number of frames.

`set_scheduler_priority(priority)`

Sets the priority of the network. When the model scheduler will choose the next network, networks with higher priority will be prioritized in the selection. bigger number represent higher priority.

Parameters `priority(int)` - Priority as a number between `HAILO_SCHEDULER_PRIORITY_MIN` - `HAILO_SCHEDULER_PRIORITY_MAX`.

`init_cache(read_offset)`

`update_cache_offset(offset_delta_entries)`

`get_cache_ids()` → List[int]

`read_cache_buffer(cache_id: int)` → bytes

`write_cache_buffer(cache_id: int, buffer: bytes)`

`class hailo_platform.pyhailort.pyhailort.ActivatedNetworkContextManager(configured_network, ..)`
Bases: object

A context manager that returns the activated network group upon enter.

`__init__(configured_network, activated_network)`

```
class hailo_platform.pyhailort.pyhailort.ActivatedNetwork(configured_network, ...)
    Bases: object
```

The network group that is currently activated for inference.

```
__init__(configured_network, activated_network)
```

```
get_number_of_invalid_frames(clear=True)
```

Returns number of invalid frames.

Parameters *clear* (bool) - If set, the returned value will be the number of invalid frames read since the last call to this function.

Returns Number of invalid frames.

Return type int

```
validate_all_frames_are_valid()
```

Validates that all of the frames so far are valid (no invalid frames).

```
class hailo_platform.pyhailort.pyhailort.FormatType
```

```
    Bases: pybind11_builtins.pybind11_object
```

Data formats accepted by HailoRT.

Members:

AUTO : Chosen automatically to match the format expected by the device, usually UINT8.

UINT8

UINT16

FLOAT32

AUTO = <FormatType.AUTO: 0>

FLOAT32 = <FormatType.FLOAT32: 3>

UINT16 = <FormatType.UINT16: 2>

UINT8 = <FormatType.UINT8: 1>

```
__init__(self: hailo_platform.pyhailort.pyhailort.FormatType, value: int) → None
```

property name

property value

```
class hailo_platform.pyhailort.pyhailort.PowerMeasurementData
```

```
    Bases: pybind11_builtins.pybind11_object
```

```
__init__(*args, **kwargs)
```

```
property average_time_value_milliseconds
```

float, Average time in milliseconds between sampels

```
property average_value
```

float, The average value of the samples that were sampled

```
equals(self: hailo_platform.pyhailort.pyhailort.PowerMeasurementData, arg0: ...)
```

```
property max_value
```

float, The maximun value of the samples that were sampled

```
property min_value
```

float, The minimum value of the samples that were sampled

```
property total_number_of_samples
```

uint, The number of samples that were sampled

```
class hailo_platform.pyhailort.pyhailort.MeasurementBufferIndex
    Bases: pybind11_builtins.pybind11_object
```

Enum-like class representing all FW buffers for power measurements storing.

Members:

MEASUREMENT_BUFFER_INDEX_0

MEASUREMENT_BUFFER_INDEX_1

MEASUREMENT_BUFFER_INDEX_2

MEASUREMENT_BUFFER_INDEX_3

MEASUREMENT_BUFFER_INDEX_0 =

<MeasurementBufferIndex.MEASUREMENT_BUFFER_INDEX_0: 0>

MEASUREMENT_BUFFER_INDEX_1 =

<MeasurementBufferIndex.MEASUREMENT_BUFFER_INDEX_1: 1>

MEASUREMENT_BUFFER_INDEX_2 =

<MeasurementBufferIndex.MEASUREMENT_BUFFER_INDEX_2: 2>

MEASUREMENT_BUFFER_INDEX_3 =

<MeasurementBufferIndex.MEASUREMENT_BUFFER_INDEX_3: 3>

__init__(self: [hailo_platform.pyhailort.pyhailort.MeasurementBufferIndex](#), value: int) → None

property name

property value

```
class hailo_platform.pyhailort.pyhailort.PowerMeasurementTypes
    Bases: pybind11_builtins.pybind11_object
```

Enum-like class representing the different power measurement types. This determines what would be measured on the device.

Members:

AUTO : Choose the default value according to the supported features.

SHUNT_VOLTAGE : Measure the shunt voltage. Unit is mV

BUS_VOLTAGE : Measure the bus voltage. Unit is mV

POWER : Measure the power. Unit is W

CURRENT : Measure the current. Unit is mA

AUTO = <PowerMeasurementTypes.AUTO: 2147483647>

BUS_VOLTAGE = <PowerMeasurementTypes.BUS_VOLTAGE: 1>

CURRENT = <PowerMeasurementTypes.CURRENT: 3>

POWER = <PowerMeasurementTypes.POWER: 2>

SHUNT_VOLTAGE = <PowerMeasurementTypes.SHUNT_VOLTAGE: 0>

__init__(self: [hailo_platform.pyhailort.pyhailort.PowerMeasurementTypes](#), value: int) → None

property name

property value

```
class hailo_platform.pyhailort.pyhailort.DvmTypes
    Bases: pybind11_builtins.pybind11_object
```

Enum-like class representing the different DVMs that can be measured. This determines the device that would be measured.

Members:

AUTO : Choose the default value according to the supported features.

VDD_CORE : Perform measurements over the core. Exists only in Hailo-8 EVB.

VDD_IO : Perform measurements over the IO. Exists only in Hailo-8 EVB.

MIPI_AVDD : Perform measurements over the MIPI avdd. Exists only in Hailo-8 EVB.

MIPI_AVDD_H : Perform measurements over the MIPI avdd_h. Exists only in Hailo-8 EVB.

USB_AVDD_IO : Perform measurements over the IO. Exists only in Hailo-8 EVB.

VDD_TOP : Perform measurements over the top. Exists only in Hailo-8 EVB.

USB_AVDD_IO_HV : Perform measurements over the USB_AVDD_IO_HV. Exists only in Hailo-8 EVB.

AVDD_H : Perform measurements over the AVDD_H. Exists only in Hailo-8 EVB.

SDIO_VDD_IO : Perform measurements over the SDIO_VDDIO. Exists only in Hailo-8 EVB.

OVERCURRENT_PROTECTION : Perform measurements over the OVERCURRENT_PROTECTION dvm. Exists only for Hailo-8 platforms supporting current monitoring (such as M.2 and mPCIe).

```
AUTO = <DvmTypes.AUTO: 2147483647>
```

```
AVDD_H = <DvmTypes.AVDD_H: 7>
```

```
MIPI_AVDD = <DvmTypes.MIPI_AVDD: 2>
```

```
MIPI_AVDD_H = <DvmTypes.MIPI_AVDD_H: 3>
```

```
OVERCURRENT_PROTECTION = <DvmTypes.OVERCURRENT_PROTECTION: 9>
```

```
SDIO_VDD_IO = <DvmTypes.SDIO_VDD_IO: 8>
```

```
USB_AVDD_IO = <DvmTypes.USB_AVDD_IO: 4>
```

```
USB_AVDD_IO_HV = <DvmTypes.USB_AVDD_IO_HV: 6>
```

```
VDD_CORE = <DvmTypes.VDD_CORE: 0>
```

```
VDD_IO = <DvmTypes.VDD_IO: 1>
```

```
VDD_TOP = <DvmTypes.VDD_TOP: 5>
```

```
__init__(self: hailo_platform.pyhailort.pyhailort.DvmTypes, value: int) → None
```

property name

property value

```
class hailo_platform.pyhailort.pyhailort.SamplingPeriod
```

```
Bases: pybind11_builtins.pybind11_object
```

Enum-like class representing all bit options and related conversion times for each bit setting for Bus Voltage and Shunt Voltage.

Members:

PERIOD_140us : The sensor provides a new sampling every 140us.

PERIOD_204us : The sensor provides a new sampling every 204us.

PERIOD_332us : The sensor provides a new sampling every 332us.

PERIOD_588us : The sensor provides a new sampling every 588us.

PERIOD_1100us : The sensor provides a new sampling every 1100us.

PERIOD_2116us : The sensor provides a new sampling every 2116us.

PERIOD_4156us : The sensor provides a new sampling every 4156us.

PERIOD_8244us : The sensor provides a new sampling every 8244us.

```
PERIOD_1100us = <SamplingPeriod.PERIOD_1100us: 4>
```

```

PERIOD_140us = <SamplingPeriod.PERIOD_140us: 0>
PERIOD_204us = <SamplingPeriod.PERIOD_204us: 1>
PERIOD_2116us = <SamplingPeriod.PERIOD_2116us: 5>
PERIOD_332us = <SamplingPeriod.PERIOD_332us: 2>
PERIOD_4156us = <SamplingPeriod.PERIOD_4156us: 6>
PERIOD_588us = <SamplingPeriod.PERIOD_588us: 3>
PERIOD_8244us = <SamplingPeriod.PERIOD_8244us: 7>
__init__(self: hailo_platform.pyhailort.pyhailort.SamplingPeriod, value: int) → None

```

property name

property value

```

class hailo_platform.pyhailort.pyhailort.AveragingFactor
Bases: pybind11_builtins.pybind11_object

```

Enum-like class representing all the AVG bit settings and related number of averages for each bit setting.

Members:

```

AVERAGE_1 : Each sample reflects a value of 1 sub-samples.
AVERAGE_4 : Each sample reflects a value of 4 sub-samples.
AVERAGE_16 : Each sample reflects a value of 16 sub-samples.
AVERAGE_64 : Each sample reflects a value of 64 sub-samples.
AVERAGE_128 : Each sample reflects a value of 128 sub-samples.
AVERAGE_256 : Each sample reflects a value of 256 sub-samples.
AVERAGE_512 : Each sample reflects a value of 512 sub-samples.
AVERAGE_1024 : Each sample reflects a value of 1024 sub-samples.

```

```

AVERAGE_1 = <AveragingFactor.AVERAGE_1: 0>
AVERAGE_1024 = <AveragingFactor.AVERAGE_1024: 7>
AVERAGE_128 = <AveragingFactor.AVERAGE_128: 4>
AVERAGE_16 = <AveragingFactor.AVERAGE_16: 2>
AVERAGE_256 = <AveragingFactor.AVERAGE_256: 5>
AVERAGE_4 = <AveragingFactor.AVERAGE_4: 1>
AVERAGE_512 = <AveragingFactor.AVERAGE_512: 6>
AVERAGE_64 = <AveragingFactor.AVERAGE_64: 3>
__init__(self: hailo_platform.pyhailort.pyhailort.AveragingFactor, value: int) → None

```

property name

property value

```

class hailo_platform.pyhailort.pyhailort.MipiDataTypeRx
Bases: pybind11_builtins.pybind11_object

```

Members:

```

RGB_444
RGB_555
RGB_565
RGB_666

```

RGB_888

RAW_6

RAW_7

RAW_8

RAW_10

RAW_12

RAW_14

RAW_10 = <MipiDataTypeRx.RAW_10: 43>

RAW_12 = <MipiDataTypeRx.RAW_12: 44>

RAW_14 = <MipiDataTypeRx.RAW_14: 45>

RAW_6 = <MipiDataTypeRx.RAW_6: 40>

RAW_7 = <MipiDataTypeRx.RAW_7: 41>

RAW_8 = <MipiDataTypeRx.RAW_8: 42>

RGB_444 = <MipiDataTypeRx.RGB_444: 32>

RGB_555 = <MipiDataTypeRx.RGB_555: 33>

RGB_565 = <MipiDataTypeRx.RGB_565: 34>

RGB_666 = <MipiDataTypeRx.RGB_666: 35>

RGB_888 = <MipiDataTypeRx.RGB_888: 36>

`__init__(self: hailo_platform.pyhailort.pyhailort.MipiDataTypeRx, value: int) → None`

property name

property value

`class hailo_platform.pyhailort.pyhailort.MipiPixelsPerClock`

Bases: `pybind11_builtins.pybind11_object`

Members:

PIXELS_PER_CLOCK_1

PIXELS_PER_CLOCK_2

PIXELS_PER_CLOCK_4

PIXELS_PER_CLOCK_1 = <MipiPixelsPerClock.PIXELS_PER_CLOCK_1: 0>

PIXELS_PER_CLOCK_2 = <MipiPixelsPerClock.PIXELS_PER_CLOCK_2: 1>

PIXELS_PER_CLOCK_4 = <MipiPixelsPerClock.PIXELS_PER_CLOCK_4: 2>

`__init__(self: hailo_platform.pyhailort.pyhailort.MipiPixelsPerClock, value: int) → None`

property name

property value

`class hailo_platform.pyhailort.pyhailort.MipiClockSelection`

Bases: `pybind11_builtins.pybind11_object`

Members:

SELECTION_80_TO_100_MBPS

SELECTION_100_TO_120_MBPS

SELECTION_120_TO_160_MBPS

SELECTION_160_TO_200_MBPS


```

SELECTION_200_TO_240_MBPS
SELECTION_240_TO_280_MBPS
SELECTION_280_TO_320_MBPS
SELECTION_320_TO_360_MBPS
SELECTION_360_TO_400_MBPS
SELECTION_400_TO_480_MBPS
SELECTION_480_TO_560_MBPS
SELECTION_560_TO_640_MBPS
SELECTION_640_TO_720_MBPS
SELECTION_720_TO_800_MBPS
SELECTION_800_TO_880_MBPS
SELECTION_880_TO_1040_MBPS
SELECTION_1040_TO_1200_MBPS
SELECTION_1200_TO_1350_MBPS
SELECTION_1350_TO_1500_MBPS
SELECTION_1500_TO_1750_MBPS
SELECTION_1750_TO_2000_MBPS
SELECTION_2000_TO_2250_MBPS
SELECTION_2250_TO_2500_MBPS
SELECTION_AUTOMATIC

SELECTION_100_TO_120_MBPS =
<MipiClockSelection.SELECTION_100_TO_120_MBPS: 1>

SELECTION_1040_TO_1200_MBPS =
<MipiClockSelection.SELECTION_1040_TO_1200_MBPS: 16>

SELECTION_1200_TO_1350_MBPS =
<MipiClockSelection.SELECTION_1200_TO_1350_MBPS: 17>

SELECTION_120_TO_160_MBPS =
<MipiClockSelection.SELECTION_120_TO_160_MBPS: 2>

SELECTION_1350_TO_1500_MBPS =
<MipiClockSelection.SELECTION_1350_TO_1500_MBPS: 18>

SELECTION_1500_TO_1750_MBPS =
<MipiClockSelection.SELECTION_1500_TO_1750_MBPS: 19>

SELECTION_160_TO_200_MBPS =
<MipiClockSelection.SELECTION_160_TO_200_MBPS: 3>

SELECTION_1750_TO_2000_MBPS =
<MipiClockSelection.SELECTION_1750_TO_2000_MBPS: 20>

SELECTION_2000_TO_2250_MBPS =
<MipiClockSelection.SELECTION_2000_TO_2250_MBPS: 21>

SELECTION_200_TO_240_MBPS =
<MipiClockSelection.SELECTION_200_TO_240_MBPS: 4>

SELECTION_2250_TO_2500_MBPS =
<MipiClockSelection.SELECTION_2250_TO_2500_MBPS: 22>

```

```

SELECTION_240_TO_280_MBPS =
<MipiClockSelection.SELECTION_240_TO_280_MBPS: 5>
SELECTION_280_TO_320_MBPS =
<MipiClockSelection.SELECTION_280_TO_320_MBPS: 6>
SELECTION_320_TO_360_MBPS =
<MipiClockSelection.SELECTION_320_TO_360_MBPS: 7>
SELECTION_360_TO_400_MBPS =
<MipiClockSelection.SELECTION_360_TO_400_MBPS: 8>
SELECTION_400_TO_480_MBPS =
<MipiClockSelection.SELECTION_400_TO_480_MBPS: 9>
SELECTION_480_TO_560_MBPS =
<MipiClockSelection.SELECTION_480_TO_560_MBPS: 10>
SELECTION_560_TO_640_MBPS =
<MipiClockSelection.SELECTION_560_TO_640_MBPS: 11>
SELECTION_640_TO_720_MBPS =
<MipiClockSelection.SELECTION_640_TO_720_MBPS: 12>
SELECTION_720_TO_800_MBPS =
<MipiClockSelection.SELECTION_720_TO_800_MBPS: 13>
SELECTION_800_TO_880_MBPS =
<MipiClockSelection.SELECTION_800_TO_880_MBPS: 14>
SELECTION_80_TO_100_MBPS =
<MipiClockSelection.SELECTION_80_TO_100_MBPS: 0>
SELECTION_880_TO_1040_MBPS =
<MipiClockSelection.SELECTION_880_TO_1040_MBPS: 15>
SELECTION_AUTOMATIC = <MipiClockSelection.SELECTION_AUTOMATIC: 63>
__init__(self: hailo_platform.pyhailort.pyhailort.MipiClockSelection, value: int) → None
property name
property value

```

```

class hailo_platform.pyhailort.pyhailort.MipiIspImageInOrder
Bases: pybind11_builtins.pybind11_object
Members:
B_FIRST
GB_FIRST
GR_FIRST
R_FIRST
B_FIRST = <MipiIspImageInOrder.B_FIRST: 0>
GB_FIRST = <MipiIspImageInOrder.GB_FIRST: 1>
GR_FIRST = <MipiIspImageInOrder.GR_FIRST: 2>
R_FIRST = <MipiIspImageInOrder.R_FIRST: 3>
__init__(self: hailo_platform.pyhailort.pyhailort.MipiIspImageInOrder, value: int) → None
property name
property value

```

```
class hailo_platform.pyhailort.pyhailort.MipiIspImageOutDataType
    Bases: pybind11_builtins.pybind11_object

    Members:

    RGB_888

    YUV_422

    RGB_888 = <MipiIspImageOutDataType.RGB_888: 36>
    YUV_422 = <MipiIspImageOutDataType.YUV_422: 30>
    __init__(self: hailo_platform.pyhailort.pyhailort.MipiIspImageOutDataType, value: int) → None
    property name
    property value

class hailo_platform.pyhailort.pyhailort.IspLightFrequency
    Bases: pybind11_builtins.pybind11_object

    Members:

    LIGHT_FREQ_60_HZ

    LIGHT_FREQ_50_HZ

    LIGHT_FREQ_50_HZ = <IspLightFrequency.LIGHT_FREQ_50_HZ: 1>
    LIGHT_FREQ_60_HZ = <IspLightFrequency.LIGHT_FREQ_60_HZ: 0>
    __init__(self: hailo_platform.pyhailort.pyhailort.IspLightFrequency, value: int) → None
    property name
    property value

class hailo_platform.pyhailort.pyhailort.Endianness
    Bases: pybind11_builtins.pybind11_object

    Members:

    BIG_ENDIAN

    LITTLE_ENDIAN

    BIG_ENDIAN = <Endianness.BIG_ENDIAN: 0>
    LITTLE_ENDIAN = <Endianness.LITTLE_ENDIAN: 1>
    __init__(self: hailo_platform.pyhailort.pyhailort.Endianness, value: int) → None
    property name
    property value

class hailo_platform.pyhailort.pyhailort.InputVStreamParams
    Bases: object

    Parameters of an input virtual stream (host to device).

    static make(configured_network, quantized=None, format_type=None, timeout_ms=None, ...)
        Create input virtual stream params from a configured network group. These params determine the format of the data that will be fed into the network group.

    Parameters
    • configured_network (ConfiguredNetwork) - The configured network group for which the params are created.
    • quantized - Unused.
```

- `format_type` (`FormatType`) - The default format type of the data for all input virtual streams. The default is `AUTO`, which means the data is fed in the same format expected by the device (usually uint8).
- `timeout_ms` (`int`) - The default timeout in milliseconds for all input virtual streams. Defaults to `DEFAULT_VSTREAM_TIMEOUT_MS`. In case of timeout, `HailoRTTimeout` will be raised.
- `queue_size` (`int`) - The pipeline queue size. Defaults to `DEFAULT_VSTREAM_QUEUE_SIZE`.
- `network_name` (`str`) - Network name of the requested virtual stream params. If not passed, all the networks in the network group will be addressed.

Returns The created virtual streams params. The keys are the vstreams names. The values are the params.

Return type dict

`static make_from_network_group(configured_network, quantized=None, format_type=None, ...)`
Create input virtual stream params from a configured network group. These params determine the format of the data that will be fed into the network group.

Parameters

- `configured_network` (`ConfiguredNetwork`) - The configured network group for which the params are created.
- `quantized` - Unused.
- `format_type` (`FormatType`) - The default format type of the data for all input virtual streams. The default is `AUTO`, which means the data is fed in the same format expected by the device (usually uint8).
- `timeout_ms` (`int`) - The default timeout in milliseconds for all input virtual streams. Defaults to `DEFAULT_VSTREAM_TIMEOUT_MS`. In case of timeout, `HailoRTTimeout` will be raised.
- `queue_size` (`int`) - The pipeline queue size. Defaults to `DEFAULT_VSTREAM_QUEUE_SIZE`.
- `network_name` (`str`) - Network name of the requested virtual stream params. If not passed, all the networks in the network group will be addressed.

Returns The created virtual streams params. The keys are the vstreams names. The values are the params.

Return type dict

`class hailo_platform.pyhailort.pyhailort.OutputVStreamParams`

Bases: `object`

Parameters of an output virtual stream (device to host).

`static make(configured_network, quantized=None, format_type=None, timeout_ms=None, ...)`
Create output virtual stream params from a configured network group. These params determine the format of the data that will be returned from the network group.

Parameters

- `configured_network` (`ConfiguredNetwork`) - The configured network group for which the params are created.
- `quantized` - Unused.
- `format_type` (`FormatType`) - The default format type of the data for all output virtual streams. The default is `AUTO`, which means the returned data is in the same format returned from the device (usually uint8).

- `timeout_ms(int)` – The default timeout in milliseconds for all output virtual streams. Defaults to `DEFAULT_VSTREAM_TIMEOUT_MS`. In case of timeout, `HailoRTTimeout` will be raised.
- `queue_size(int)` – The pipeline queue size. Defaults to `DEFAULT_VSTREAM_QUEUE_SIZE`.
- `network_name(str)` – Network name of the requested virtual stream params. If not passed, all the networks in the network group will be addressed.

Returns The created virtual streams params. The keys are the vstreams names. The values are the params.

Return type dict

`static make_from_network_group(configured_network, quantized=None, format_type=None, ...)`
Create output virtual stream params from a configured network group. These params determine the format of the data that will be returned from the network group.

Parameters

- `configured_network(ConfiguredNetwork)` – The configured network group for which the params are created.
- `quantized` – Unused.
- `format_type(FormatType)` – The default format type of the data for all output virtual streams. The default is `AUTO`, which means the returned data is in the same format returned from the device (usually uint8).
- `timeout_ms(int)` – The default timeout in milliseconds for all output virtual streams. Defaults to `DEFAULT_VSTREAM_TIMEOUT_MS`. In case of timeout, `HailoRTTimeout` will be raised.
- `queue_size(int)` – The pipeline queue size. Defaults to `DEFAULT_VSTREAM_QUEUE_SIZE`.
- `network_name(str)` – Network name of the requested virtual stream params. If not passed, all the networks in the network group will be addressed.

Returns The created virtual streams params. The keys are the vstreams names. The values are the params.

Return type dict

`static make_groups(configured_network, quantized=None, format_type=None, timeout_ms=None, ...)`
Create output virtual stream params from a configured network group. These params determine the format of the data that will be returned from the network group. The params groups are splitted with respect to their underlying streams for multi process usages.

Parameters

- `configured_network(ConfiguredNetwork)` – The configured network group for which the params are created.
- `quantized` – Unused.
- `format_type(FormatType)` – The default format type of the data for all output virtual streams. The default is `AUTO`, which means the returned data is in the same format returned from the device (usually uint8).
- `timeout_ms(int)` – The default timeout in milliseconds for all output virtual streams. Defaults to `DEFAULT_VSTREAM_TIMEOUT_MS`. In case of timeout, `HailoRTTimeout` will be raised.
- `queue_size(int)` – The pipeline queue size. Defaults to `DEFAULT_VSTREAM_QUEUE_SIZE`.

Returns Each element in the list represent a group of params, where the keys are the vstreams names, and the values are the params. The params groups are splitted with respect to their underlying streams for multi process usges.

Return type list of dicts

```
class hailo_platform.pyhailort.pyhailort.InputVStreams (configured_network, ...)
    Bases: object
```

Input vstreams pipelines that allows to send data, to be used as a context manager.

```
__init__(configured_network, input_vstreams_params)
    Constructor for the InputVStreams class.
```

Parameters

- `configured_network` (`ConfiguredNetwork`) - The configured network group for which the pipeline is created.
- `input_vstreams_params` (dict from str to `InputVStreamParams`) - Params for the input vstreams in the pipeline.

```
get (name=None)
    Return a single input vstream by its name.
```

Parameters `name` (str) - The vstream name. If `name=None` and there is a single input vstream, that single (`InputVStream`) will be returned. Otherwise, if `name=None` and there are multiple input vstreams, an exception will be thrown.

Returns The (`InputVStream`) that corresponds to the given name.

Return type `InputVStream`

```
clear()
    Clears the vstreams' pipeline buffers.
```

```
class hailo_platform.pyhailort.pyhailort.OutputVStreams (configured_network, ...)
    Bases: object
```

Output virtual streams pipelines that allows to receive data, to be used as a context manager.

```
__init__(configured_network, output_vstreams_params, tf_nms_format=False)
    Constructor for the OutputVStreams class.
```

Parameters

- `configured_network` (`ConfiguredNetwork`) - The configured network group for which the pipeline is created.
- `output_vstreams_params` (dict from str to `OutputVStreamParams`) - Params for the output vstreams in the pipeline.
- `tf_nms_format` (bool, optional) - indicates whether the returned nms outputs should be in Hailo format or TensorFlow format. Default is False (using Hailo format).
 - Hailo format - list of `numpy.ndarray`. Each element represents th detections (bboxes) for the class, and its shape is `[number_of_detections, BBOX_PARAMS]`
 - TensorFlow format - `numpy.ndarray` of shape `[class_count, BBOX_PARAMS, detections_count]` padded with empty bboxes.

```
get (name=None)
    Return a single output vstream by its name.
```

Parameters `name` (str) - The vstream name. If `name=None` and there is a single output vstream, that single (`OutputVStream`) will be returned. Otherwise, if `name=None` and there are multiple output vstreams, an exception will be thrown.

Returns The (`OutputVStream`) that corresponds to the given name.

Return type `OutputVStream`

`clear()`
Clears the vstreams' pipeline buffers.

`class hailo_platform.pyhailort.pyhailort.InputVStream(send_object)`
Bases: `object`

Represents a single virtual stream in the host to device direction.

`__init__(send_object)`

property `shape`

property `dtype`

property `name`

property `network_name`

`send(input_data)`
Send frames to inference.

Parameters `input_data` (`numpy.ndarray`) – Data to run inference on.

`flush()`
Blocks until there are no buffers in the input VStream pipeline.

property `info`

`class hailo_platform.pyhailort.pyhailort.OutputVStream(configured_network, ...)`
Bases: `object`

Represents a single output virtual stream in the device to host direction.

`__init__(configured_network, rcv_object, name, tf_nms_format=False, net_group_name="")`

property `output_order`

property `shape`

property `dtype`

property `name`

property `network_name`

`recv()`
Receive frames after inference.

Returns The output of the inference for a single frame. The returned tensor does not include the batch dimension. In case of nms output and `tf_nms_format=False`, returns list of `numpy.ndarray`.

Return type `numpy.ndarray`

property `info`

`set_nms_score_threshold(threshold)`
Set NMS score threshold, used for filtering out candidates. Any box with score<TH is suppressed.

Parameters `threshold` (`float`) – NMS score threshold to set.

Note: This function will fail in cases where the output vstream has no NMS operations on the CPU.

`set_nms_iou_threshold(threshold)`

Set NMS intersection over union overlap Threshold, used in the NMS iterative elimination process where potential duplicates of detected items are suppressed.

Parameters `threshold` (`float`) – NMS IoU threshold to set.

Note: This function will fail in cases where the output vstream has no NMS operations on the CPU.

`set_nms_max_proposals_per_class(max_proposals_per_class)`
Set a limit for the maximum number of boxes per class.

Parameters `max_proposals_per_class(int)` - NMS max proposals per class to set.

Note: This function will fail in cases where the output vstream has no NMS operations on the CPU.

`set_nms_max_accumulated_mask_size(max_accumulated_mask_size)`

Set maximum accumulated mask size for all the detections in a frame. Used in order to change the output buffer frame size, in cases where the output buffer is too small for all the segmentation detections.

Parameters `max_accumulated_mask_size(int)` - NMS max accumulated mask size.

Note: This function must be called before starting inference! This function will fail in cases where there is no output with NMS operations on the CPU.

`class hailo_platform.pyhailort.pyhailort.InferVStreams(configured_net_group, ...)`
Bases: `object`

Pipeline that allows to call blocking inference, to be used as a context manager.

`__init__(configured_net_group, input_vstreams_params, output_vstreams_params, tf_nms_format=False)`
Constructor for the InferVStreams class.

Parameters

- `configured_net_group(ConfiguredNetwork)` - The configured network group for which the pipeline is created.
- `input_vstreams_params` (dict from str to `InputVStreamParams`) - Params for the input vstreams in the pipeline. Only members of this dict will take part in the inference.
- `output_vstreams_params` (dict from str to `OutputVStreamParams`) - Params for the output vstreams in the pipeline. Only members of this dict will take part in the inference.
- `tf_nms_format(bool, optional)` - indicates whether the returned nms outputs should be in Hailo format or TensorFlow format. Default is False (using Hailo format).
 - Hailo format - list of `numpy.ndarray`. Each element represents the detections (bboxes) for the class, and its shape is `[number_of_detections, BBOX_PARAMS]`
 - TensorFlow format - `numpy.ndarray` of shape `[class_count, BBOX_PARAMS, detections_count]` padded with empty bboxes.

`infer(input_data)`
Run inference on the hardware device.

Parameters `input_data` (dict of `numpy.ndarray`) - Where the key is the name of the input_layer, and the value is the data to run inference on.

Returns Output tensors of all output layers. The keys are outputs names and the values are output data tensors as `numpy.ndarray` (or list of `numpy.ndarray` in case of nms output and `tf_nms_format=False`).

Return type dict

`get_hw_time()`

Get the hardware device operation time it took to run inference over the last batch.

Returns Time in seconds.

Return type float

`get_total_time()`

Get the total time it took to run inference over the last batch.

Returns Time in seconds.

Return type float

`set_nms_score_threshold(threshold)`

Set NMS score threshold, used for filtering out candidates. Any box with score<TH is suppressed.

Parameters `threshold(float)` - NMS score threshold to set.

Note: This function will fail in cases where there is no output with NMS operations on the CPU.

`set_nms_iou_threshold(threshold)`

Set NMS intersection over union overlap Threshold, used in the NMS iterative elimination process where potential duplicates of detected items are suppressed.

Parameters `threshold(float)` - NMS IoU threshold to set.

Note: This function will fail in cases where there is no output with NMS operations on the CPU.

`set_nms_max_proposals_per_class(max_proposals_per_class)`

Set a limit for the maximum number of boxes per class.

Parameters `max_proposals_per_class(int)` - NMS max proposals per class to set.

Note: This function must be called before starting inference! This function will fail in cases where there is no output with NMS operations on the CPU.

`set_nms_max_accumulated_mask_size(max_accumulated_mask_size)`

Set maximum accumulated mask size for all the detections in a frame. Used in order to change the output buffer frame size, in cases where the output buffer is too small for all the segmentation detections.

Parameters `max_accumulated_mask_size(int)` - NMS max accumulated mask size.

Note: This function must be called before starting inference! This function will fail in cases where there is no output with NMS operations on the CPU.

`class hailo_platform.pyhailort.pyhailort.BoardInformation(protocol_version, ...)`
 Bases: object

```

__init__(protocol_version, fw_version_major, fw_version_minor, fw_version_revision, logger_version, ...)
static get_hw_arch_str(device_arch)
class hailo_platform.pyhailort.pyhailort.CoreInformation(fw_version_major, ...)
    Bases: object
    __init__(fw_version_major, fw_version_minor, fw_version_revision, is_release, extended_context_switch_buffer)
class hailo_platform.pyhailort.pyhailort.ExtendedDeviceInformation(neural_network_core_clock_rate, ...)
    Bases: object
    __init__(neural_network_core_clock_rate, supported_features, boot_source, lcs, soc_id, eth_mac_address, ...)
class hailo_platform.pyhailort.pyhailort.TemperatureInfo
    Bases: pybind11_builtins.pybind11_object
    __init__(*args, **kwargs)
    equals(self: hailo_platform.pyhailort.pyhailort.TemperatureInfo, arg0: ...)
    property sample_count
    property ts0_temperature
    property ts1_temperature

```

```

class hailo_platform.pyhailort.pyhailort.Control(device: ...)
    Bases: object

```

The control object of this device, which implements the control API of the Hailo device. Should be used only from Device.control

WORD_SIZE = 4

```
__init__(device: hailo_platform.pyhailort.pyhailort.Device)
```

```
property device_id
    Getter for the device_id.
```

Returns A string ID of the device. BDF for PCIe devices, IP address for Ethernet devices, “Integrated” for integrated nnc devices.

Return type str

```
open()
    Initializes the resources needed for using a control device.
```

```
close()
    Releases the resources that were allocated for the control device.
```

```
chip_reset()
    Resets the device (chip reset).
```

```
nn_core_reset()
    Resets the nn_core.
```

```
soft_reset()
    reloads the device firmware (soft reset)
```

```
forced_soft_reset()
    reloads the device firmware (forced soft reset)
```

```
read_memory(address, data_length)
    Reads memory from the Hailo chip. Byte order isn't changed. The core uses little-endian byte order.
```

Parameters

- address(int) – Physical address to read from.
- data_length(int) – Size to read in bytes.

Returns Memory read from the chip, each index in the list is a byte

Return type list of str

```
write_memory(address, data_buffer)
```

Write memory to Hailo chip. Byte order isn't changed. The core uses little-endian byte order.

Parameters

- `address` (int) - Physical address to write to.
- `data_buffer` (list of str) - Data to write.

```
power_measurement(dvm=<DvmTypes.AUTO: 2147483647>, ...)
```

Perform a single power measurement on an Hailo chip. It works with the default settings where the sensor returns a new value every 2.2 ms without averaging the values.

Parameters

- `dvm` ([DvmTypes](#)) - Which DVM will be measured. Default ([AUTO](#)) will be different according to the board:

Default ([AUTO](#)) for EVB is an approximation to the total power consumption of the chip in PCIe setups. It sums [VDD_CORE](#), [MIPI_AVDD](#) and [AVDD_H](#). Only [POWER](#) can be measured with this option.

Default ([AUTO](#)) for platforms supporting current monitoring (such as M.2 and mPCIe): [OVERCURRENT_PROTECTION](#)

- `measurement_type` - ([PowerMeasurementTypes](#)): The type of the measurement.

Returns

The measured power.

For [PowerMeasurementTypes](#):

- [SHUNT_VOLTAGE](#): Unit is mV.
- [BUS_VOLTAGE](#): Unit is mV.
- [POWER](#): Unit is W.
- [CURRENT](#): Unit is mA.

Return type float

Note: This function can perform measurements for more than just power. For all supported measurement types, please look at [PowerMeasurementTypes](#).

```
start_power_measurement(averaging_factor=<AveragingFactor.AVERAGE_256: 5>, ...)
```

Start performing a long power measurement.

Parameters

- `averaging_factor` ([AveragingFactor](#)) - Number of samples per time period, sensor configuration value.
- `sampling_period` ([SamplingPeriod](#)) - Related conversion time, sensor configuration value. The sensor samples the power every `sampling_period` [ms] and averages every `averaging_factor` samples. The sensor provides a new value every: $2 * \text{sampling_period} * \text{averaging_factor}$ [ms]. The firmware wakes up every `delay` [ms] and checks the sensor. If there is a new value to read from the sensor, the firmware reads it. Note that the average calculated by the firmware is "average of averages", because it averages values that have already been averaged by the sensor.

```
stop_power_measurement()
```

Stop performing a long power measurement. Deletes all saved results from the firmware. Calling the function eliminates the start function settings for the averaging the samples, and returns to the default values, so the sensor will return a new value every 2.2 ms without averaging values.

`set_power_measurement (buffer_index=<MeasurementBufferIndex.MEASUREMENT_BUFFER_INDEX_0: ...)`
Set parameters for long power measurement on an Hailo chip.

Parameters

- `buffer_index` ([MeasurementBufferIndex](#)) - Index of the buffer on the firmware the data would be saved at. Default is [MEASUREMENT_BUFFER_INDEX_0](#)
- `dvm` ([DvmTypes](#)) - Which DVM will be measured. Default ([AUTO](#)) will be different according to the board:

Default ([AUTO](#)) for EVB is an approximation to the total power consumption of the chip in PCIe setups. It sums [VDD_CORE](#), [MIPI_AVDD](#) and [AVDD_H](#). Only [POWER](#) can be measured with this option.

Default ([AUTO](#)) for platforms supporting current monitoring (such as M.2 and mPCIe): [OVERCURRENT_PROTECTION](#)
- `measurement_type` - ([PowerMeasurementTypes](#)): The type of the measurement.

Note: This function can perform measurements for more than just power. For all supported measurement types view [PowerMeasurementTypes](#)

`get_power_measurement (buffer_index=<MeasurementBufferIndex.MEASUREMENT_BUFFER_INDEX_0: ...)`
Read measured power from a long power measurement

Parameters

- `buffer_index` ([MeasurementBufferIndex](#)) - Index of the buffer on the firmware the data would be saved at. Default is [MEASUREMENT_BUFFER_INDEX_0](#)
- `should_clear` (bool) - Flag indicating if the results saved at the firmware will be deleted after reading.

Returns

Object containing measurement data

For [PowerMeasurementTypes](#):

- [SHUNT_VOLTAGE](#): Unit is mV.
- [BUS_VOLTAGE](#): Unit is mV.
- [POWER](#): Unit is W.
- [CURRENT](#): Unit is mA.

Return type [PowerMeasurementData](#)

Note: This function can perform measurements for more than just power. For all supported measurement types view [PowerMeasurementTypes](#).

`read_user_config()`
Read the user configuration section as binary data.

Returns User config as a binary buffer.

Return type `str`

`write_user_config(configuration)`
Write the user configuration.

Parameters `configuration(str)` - A binary representation of a Hailo device configuration.

`read_board_config()`
Read the board configuration section as binary data.

Returns Board config as a binary buffer.

Return type `str`

`write_board_config(configuration)`
Write the static configuration.

Parameters `configuration(str)` - A binary representation of a Hailo device configuration.

`identify()`
Gets the Hailo chip identification.

Returns `BoardInformation`

`core_identify()`
Gets the Core Hailo chip identification.

Returns `CoreInformation`

`set_fw_logger(level, interface_mask)`
Configure logger level and interface of sending.

Parameters

- `level (FwLoggerLevel)` - The minimum logger level.
- `interface_mask(int)` - Output interfaces (mix of `FwLoggerInterface`).

`set_throttling_state(should_activate)`

Change throttling state of temperature protection and overcurrent protection components. In case that change throttling state of temperature protection didn't succeed, the change throttling state of overcurrent protection is executed.

Parameters `should_activate(bool)` - Should be true to enable or false to disable.

`get_throttling_state()`

Get the current throttling state of temperature protection and overcurrent protection components. If any throttling is enabled, the function return true.

Returns true if temperature or overcurrent protection throttling is enabled, false otherwise.

Return type `bool`

`i2c_write(slave, register_address, data)`
Write data to an I2C slave.

Parameters

- `slave (hailo_platform.pyhailort.i2c_slaves.I2CSlave)` - I2C slave configuration.
- `register_address(int)` - The address of the register to which the data will be written.
- `data(str)` - The data that will be written.

`i2c_read(slave, register_address, data_length)`
Read data from an I2C slave.

Parameters

- `slave` (`hailo_platform.pyhailort.i2c_slaves.I2CSlave`) - I2C slave configuration.
- `register_address` (`int`) - The address of the register from which the data will be read.
- `data_length` (`int`) - The number of bytes to read.

Returns Data read from the I2C slave.

Return type `str`

`read_register(address)`

Read the value of a register from a given address.

Parameters `address` (`int`) - Address to read register from.

Returns Value of the register

Return type `int`

`set_bit(address, bit_index)`

Set (turn on) a specific bit at a register from a given address.

Parameters

- `address` (`int`) - Address of the register to modify.
- `bit_index` (`int`) - Index of the bit that would be set.

`reset_bit(address, bit_index)`

Reset (turn off) a specific bit at a register from a given address.

Parameters

- `address` (`int`) - Address of the register to modify.
- `bit_index` (`int`) - Index of the bit that would be reset.

`firmware_update(firmware_binary, should_reset=True)`

Update firmware binary on the flash.

Parameters

- `firmware_binary` (`bytes`) - firmware binary stream.
- `should_reset` (`bool`) - Should a reset be performed after the update (to load the new firmware)

`second_stage_update(second_stage_binary)`

Update second stage binary on the flash

Parameters `second_stage_binary` (`bytes`) - second stage binary stream.

`store_sensor_config(section_index, reset_data_size, sensor_type, config_file_path, config_height=0, ...)`

Store sensor configuration to Hailo chip flash memory.

Parameters

- `section_index` (`int`) - Flash section index to write to. [0-6]
- `reset_data_size` (`int`) - Size of reset configuration.
- `sensor_type` (`SensorConfigTypes`) - Sensor type.
- `config_file_path` (`str`) - Sensor configuration file path.
- `config_height` (`int`) - Configuration resolution height.
- `config_width` (`int`) - Configuration resolution width.
- `config_fps` (`int`) - Configuration FPS.
- `config_name` (`str`) - Sensor configuration name.

`store_isp_config(reset_config_size, isp_static_config_file_path, isp_runtime_config_file_path, ...)`
Store sensor isp configuration to Hailo chip flash memory.

Parameters

- `reset_config_size` (int) - Size of reset configuration.
- `isp_static_config_file_path` (str) - Sensor isp static configuration file path.
- `isp_runtime_config_file_path` (str) - Sensor isp runtime configuration file path.
- `config_height` (int) - Configuration resolution height.
- `config_width` (int) - Configuration resolution width.
- `config_fps` (int) - Configuration FPS.
- `config_name` (str) - Sensor configuration name.

`get_sensor_sections_info()`
Get sensor sections info from Hailo chip flash memory.

Returns Sensor sections info read from the chip flash memory.

`sensor_set_generic_i2c_slave(slave_address, register_address_size, bus_index, ...)`
Set a generic I2C slave for sensor usage.

Parameters

- `sequence` (int) - Request/response sequence.
- `slave_address` (int) - The address of the I2C slave.
- `register_address_size` (int) - The size of the offset (in bytes).
- `bus_index` (int) - The number of the bus the I2C slave is behind.
- `should_hold_bus` (bool) - Hold the bus during the read.
- `endianness` ([Endianness](#)) - Big or little endian.

`set_sensor_i2c_bus_index(sensor_type, i2c_bus_index)`
Set the I2C bus to which the sensor of the specified type is connected.

Parameters

- `sensor_type` ([SensorConfigTypes](#)) - The sensor type.
- `i2c_bus_index` (int) - The I2C bus index of the sensor.

`load_and_start_sensor(section_index)`
Load the configuration with I2C in the section index.

Parameters `section_index` (int) - Flash section index to load config from. [0-6]

`reset_sensor(section_index)`
Reset the sensor that is related to the section index config.

Parameters `section_index` (int) - Flash section index to reset. [0-6]

`wd_enable(cpu_id)`
Enable firmware watchdog.

Parameters `cpu_id` ([HailoCpuId](#)) - 0 for App CPU, 1 for Core CPU.

`wd_disable(cpu_id)`
Disable firmware watchdog.

Parameters `cpu_id` ([HailoCpuId](#)) - 0 for App CPU, 1 for Core CPU.

`wd_config(cpu_id, wd_cycles, wd_mode)`
Configure a firmware watchdog.

Parameters

- `cpu_id` (`HailoCpuId`) – 0 for App CPU, 1 for Core CPU.
- `wd_cycles` (`int`) – number of cycles until watchdog is triggered.
- `wd_mode` (`int`) – 0 - HW/SW mode, 1 - HW only mode

`previous_system_state(cpu_id)`
Read the FW previous system state.

Parameters `cpu_id` (`HailoCpuId`) – 0 for App CPU, 1 for Core CPU.

`get_chip_temperature()`
Returns the latest temperature measurements from the 2 internal temperature sensors of the Hailo chip.

Returns Temperature in celsius of the 2 internal temperature sensors (TS), and a sample count (a running 16-bit counter)

Return type `TemperatureInfo`

`get_extended_device_information()`
Returns extended information about the device

Returns

Return type `ExtendedDeviceInformation`

`set_pause_frames(rx_pause_frames_enable)`
Enable/Disable Pause frames.

Parameters `rx_pause_frames_enable` (`bool`) – False for disable, True for enable.

`test_chip_memories()`
test all chip memories using smart BIST

`set_notification_callback(callback_func, notification_id, opaque)`
Set a callback function to be called when a notification is received.

Parameters

- `callback_func` (`function`) – Callback function with the parameters (device, notification, opaque). Note that throwing exceptions is not supported and will cause the program to terminate with an error!
- `notification_id` (`NotificationId`) – Notification ID to register the callback to.
- `opaque` (`object`) – User defined data.

Note: The notifications thread is started and closed in the `use_device()` context, so notifications can only be received there.

`remove_notification_callback(notification_id)`
Remove a notification callback which was already set.

Parameters `notification_id` (`NotificationId`) – Notification ID to remove the callback from.

`class hailo_platform.pyhailort.pyhailort.Device(device_id=None)`
Bases: `object`

Hailo device object representation (for inference use `VDevice`)

`classmethod scan()`
Scans for all devices on the system.

Returns list of str, device ids.

`__init__(device_id=None)`
Create the Hailo device object.

Parameters `device_id (str)` - Device id string, can represent several device types: [-] for pcie devices - pcie bdf (XXX:XX:XX.X) [-] for ethernet devices - ip address (xxx.xxx.xxx.xxx)

`release()`

Release the allocated resources of the device. This function should be called when working with the device not as context-manager.

`property device_id`

Getter for the `device_id`.

Returns A string ID of the device. BDF for PCIe devices, IP address for Ethernet devices, "Integrated" for integrated nnc devices.

Return type `str`

`property control`

Returns the control object of this device, which implements the control API of the Hailo device.

Return type `Control`

Attention: Use the low level control API with care.

`read_log(count, cpu_id)`

Returns Returns buffer with debug log data.

Parameters

- `count (int)` - bytes count to read
- `cpu_id (HailoCpuId)` - cpu id

`property loaded_network_groups`

Getter for the `property_loaded_network_groups`.

Returns List of the the configured network groups loaded on the device.

Return type list of `ConfiguredNetwork`

`class hailo_platform.pyhailort.pyhailort.VDevice(params=None, *, device_ids=None)`
Bases: `object`

Hailo virtual device representation.

`__init__(params=None, *, device_ids=None)`

Create the Hailo virtual device object.

Parameters

- `params` (`hailo_platform.pyhailort.pyhailort.VDeviceParams`, optional) - VDevice params, call `VDevice.create_params()` to get default params. Excludes 'device_ids'.
- `device_ids (list of str, optional)` - devices ids to create VDevice from, call `Device.scan()` to get list of all available devices. Excludes 'params'. Cannot be used together with `device_id`.

`release()`

Release the allocated resources of the device. This function should be called when working with the device not as context-manager.

`static create_params()`

`configure(hef, configure_params_by_name={})`

Configures target vdevice from HEF object.

Parameters

- `hef` ([HEF](#)) – HEF to configure the vdevice from
- `configure_params_by_name` (`dict`, `optional`) – Maps between each `net_group_name` to `configure_params`. If not provided, default params will be applied

`get_physical_devices()`
Gets the underlying physical devices.

Returns The underlying physical devices.

Return type list of [Device](#)

`get_physical_devices_ids()`
Gets the physical devices ids.

Returns The underlying physical devices infos.

Return type list of `str`

`create_infer_model(hef_source, name="")`
Creates the infer model from an hef.

Parameters

- `hef_source` (`str` or `bytes`) – The source from which the HEF object will be created. If the source type is `str`, it is treated as a path to an hef file. If the source type is `bytes`, it is treated as a buffer. Any other type will raise a `ValueError`.
- `name` (`str`, `optional`) – The string of the model name.

Returns The infer model object.

Return type [InferModel](#)

Raises [HailoRTException](#) – In case the infer model creation failed.

Note: `create_infer_model` must be called from the same process the `VDevice` is created in, otherwise an [HailoRTException](#) will be raised.

Note: as long as the `InferModel` object is alive, the `VDevice` object is alive as well.

`property loaded_network_groups`
Getter for the `property_loaded_network_groups`.

Returns List of the the configured network groups loaded on the device.

Return type list of [ConfiguredNetwork](#)

`class hailo_platform.pyhailort.pyhailort.InferModel(infer_model, hef_path)`
Bases: `object`

Contains all of the necessary information for configuring the network for inference. This class is used to set up the model for inference and includes methods for setting and getting the model's parameters. By calling the `configure` function, the user can create a [ConfiguredInferModel](#) object, which is used to run inference.

`class InferStream(infer_stream)`
Bases: `object`

Represents the parameters of a stream. In default, the stream's parameters are set to the default values of the model. The user can change the stream's parameters by calling the setter functions.

`__init__(infer_stream)`

`property name`

Returns: `name` (`str`): the name of the edge.

`property shape`

Returns: `shape (list[int])`: the shape of the edge.

`property format`

Returns: `format (_pyhailort.hailo_format_t)`: the format of the edge.

`set_format_type(type)`

Set the format type of the stream.

Parameters `type (_pyhailort.hailo_format_type_t)` - the format type

`set_format_order(order)`

Set the format order of the stream.

Parameters `order (_pyhailort.hailo_format_order_t)` - the format order

`property quant_infos`

Returns: `quant_infos (list[_pyhailort.hailo_quant_info_t])`: List of the quantization information of the edge.

`property is_nms`

Returns: `is_nms (bool)`: whether the stream is NMS.

`set_nms_score_threshold(threshold)`

Set NMS score threshold, used for filtering out candidates. Any box with `score < TH` is suppressed.

Parameters `threshold (float)` - NMS score threshold to set.

Note: This function is invalid in cases where the edge has no NMS operations on the CPU. It will not fail, but make the `configure()` function fail.

`set_nms_iou_threshold(threshold)`

Set NMS intersection over union overlap Threshold, used in the NMS iterative elimination process where potential duplicates of detected items are suppressed.

Parameters `threshold (float)` - NMS IoU threshold to set.

Note: This function is invalid in cases where the edge has no NMS operations on the CPU. It will not fail, but make the `configure()` function fail.

`set_nms_max_proposals_per_class(max_proposals)`

Set a limit for the maximum number of boxes per class.

Parameters `max_proposals (int)` - NMS max proposals per class to set.

Note: This function is invalid in cases where the edge has no NMS operations on the CPU. It will not fail, but make the `configure()` function fail.

`set_nms_max_accumulated_mask_size(max_accumulated_mask_size)`

Set maximum accumulated mask size for all the detections in a frame.

Parameters `max_accumulated_mask_size (int)` - NMS max accumulated mask size.

Note: Used in order to change the output buffer frame size in cases where the output buffer is too small for all the segmentation detections.

Note: This function is invalid in cases where the edge has no NMS operations on the CPU. It will not fail, but make the `configure()` function fail.

`__init__(infer_model, hef_path)`

`property hef`

Returns: [HEF](#): the HEF object of the model

```
set_batch_size(batch_size)
```

Sets the batch size of the InferModel. This parameter determines the number of frames to be sent for inference in a single batch. If a scheduler is enabled, this parameter determines the 'burst size': the max number of frames after which the scheduler will attempt to switch to another model.

Note: The default value is `HAILO_DEFAULT_BATCH_SIZE` - which means the batch is determined by HailoRT automatically.

Parameters `batch_size(int)` - The new batch size to be set.

```
set_power_mode(power_mode)
```

Sets the power mode of the InferModel

Parameters `power_mode (_pyhailort.hailo_power_mode_t)` - The power mode to set.

```
configure()
```

Configures the InferModel object. Also checks the validity of the configuration's formats.

Returns The configured `InferModel` object.

Return type `configured_infer_model(ConfiguredInferModel)`

Raises `HailoRTException` - In case the configuration is invalid (example: see `InferStream.set_nms_iou_threshold()`).

Note: A `ConfiguredInferModel` should be used inside a context manager, and should not be passed to a different process.

```
property input_names
```

Returns: names (list[str]): The input names of the `InferModel`.

```
property output_names
```

Returns: names (list[str]): The output names of the `InferModel`.

```
property inputs
```

Returns: inputs (list[`InferStream`]): List of input `InferModel.InferStream`.

```
property outputs
```

Returns: outputs (list[`InferStream`]): List of output `InferModel.InferStream`.

```
input(name="")
```

Gets an input's `InferModel.InferStream`.

Parameters `name(str, optional)` - the name of the input stream. Required in case of multiple inputs.

Returns `ConfiguredInferModel.Bindings.InferStream` - the input infer stream of the configured infer model.

Raises

- `HailoRTNotFoundException` -
- but multiple inputs exist. -

```
output(name="")
```

Gets an output's `InferModel.InferStream`.

Parameters `name(str, optional)` - the name of the output stream. Required in case of multiple outputs.

Returns `ConfiguredInferModel.Bindings.InferStream` - the output infer stream of the configured infer model.

Raises

- `HailoRTNotFoundException` -
- but multiple outputs exist. -

```
class hailo_platform.pyhailort.pyhailort.ConfiguredInferModel(configured_infer_model, ...)
    Bases: object
```

Configured `InferModel` that can be used to perform an asynchronous inference.

Note: Passing an instance of `ConfiguredInferModel` to a different process is not supported and would lead to an undefined behavior.

```
class NmsTransformationInfo(format_order: hailo_platform.pyhailort._pyhailort.FormatOrder, ...)
    Bases: object
```

class for NMS transformation info.

`format_order: hailo_platform.pyhailort._pyhailort.FormatOrder`

`input_height: int`

`input_width: int`

`number_of_classes: int`

`max_bboxes_per_class: int`

`quant_info: hailo_platform.pyhailort._pyhailort.QuantInfo`

`output_dtype: numpy.dtype = dtype('float32')`

`__init__`(*format_order: hailo_platform.pyhailort._pyhailort.FormatOrder, input_height: int, ...*)

```
class NmsHailoTransformationInfo(format_order: ...)
    Bases:      hailo_platform.pyhailort.pyhailort.ConfiguredInferModel.
                NmsTransformationInfo
```

class for NMS transformation info when using hailo format

`use_tf_nms_format: bool = False`

`__init__`(*format_order: hailo_platform.pyhailort._pyhailort.FormatOrder, input_height: int, ...*)

```
class NmsTfTransformationInfo(format_order: ...)
    Bases:      hailo_platform.pyhailort.pyhailort.ConfiguredInferModel.
                NmsTransformationInfo
```

class for NMS transformation info when using tf format

`use_tf_nms_format: bool = True`

`__init__`(*format_order: hailo_platform.pyhailort._pyhailort.FormatOrder, input_height: int, ...*)

```
class Bindings(bindings, input_names, output_names, nms_infos)
    Bases: object
```

Represents an asynchronous infer request - holds the input and output buffers of the request. A request represents a single frame.

```
class InferStream(infer_stream, nms_info=None)
    Bases: object
```

Holds the input and output buffers of the Bindings infer request

`__init__`(*infer_stream, nms_info=None*)

`set_buffer`(*buffer*)

Sets the edge's buffer to a new one.

Parameters `buffer` (`numpy.array`) - The new buffer to set. The array's shape should match the edge's shape.

```
get_buffer(tf_format=False)
```

Gets the edge's buffer.

Parameters `tf_format` (bool, optional) - Whether the output format is tf or hailo. Relevant for NMS outputs. The output can be re-formatted into two formats (TF, Hailo) and the user through choosing the True/False function parameter, can decide which format to receive. Does not support format order HAILO_NMS_BY_SCORE.

For detection outputs: TF format is an `numpy.array` with shape [number of classes, bounding box params, max bounding boxes per class] where the 2nd dimension (bounding box params) is of a fixed length of 5 (`y_min`, `x_min`, `y_max`, `x_max`, `score`).

hailo HAILO_NMS_BY_CLASS format is a list of `numpy.array` where each array represents the detections for a specific class: [`cls0_detections`, `cls1_detections`, ...]. The length of the list is the number of classes. Each `numpy.array` shape is (number of detections, bounding box params) where the 2nd dimension (bounding box params) is of a fixed length of 5 (`y_min`, `x_min`, `y_max`, `x_max`, `score`).

hailo HAILO_NMS_BY_SCORE format is a list of detections where each detection is an `Detection` object. The detections are sorted decreasingly by score.

For segmentation outputs: TF format is an `numpy.array` with shape [1, image_size + number_of_params, max bounding boxes per class] where the 2nd dimension (image_size + number_of_params) is calculated as: mask (image_width * image_height) + (`y_min`, `x_min`, `y_max`, `x_max`, `score`, `class_id`). The mask is a binary mask of the segmentation output where the ROI (region of interest) is mapped to 1 and the background is mapped to 0.

Hailo format is a list of detections: [`detection0`, `detection1`, ... `detection_m`] where each detection is an `DetectionWithByteMask`. The detections are sorted decreasingly by score.

Returns the buffer of the edge.

Return type buffer (`numpy.array`)

```
__init__(bindings, input_names, output_names, nms_infos)
```

```
input(name="")
```

Gets an input's `InferStream` object.

Parameters `name` (str, optional) - the name of the input stream. Required in case of multiple inputs.

Returns `ConfiguredInferModel.Bindings.InferStream` - the input infer stream of the configured infer model.

Raises

- `HailoRTNotFoundException` -
- but multiple inputs exist. -

```
output(name="")
```

Gets an output's `InferStream` object.

Parameters `name` (str, optional) - the name of the output stream. Required in case of multiple outputs.

Returns `ConfiguredInferModel.Bindings.InferStream` - the output infer stream of the configured infer model.

Raises

- `HailoRTNotFoundException` -
- but multiple outputs exist. -

```
get()
```

Gets the internal bindings object.

Returns the internal bindings object.

Return type `_bindings` (`_pyhailort.ConfiguredInferModelBindingsWrapper`)

```
__init__(configured_infer_model, infer_model)
```

```
activate()
```

Activates hailo device inner-resources for inference. Calling this function is invalid in case scheduler is

enabled.

Raises [HailoRTException](#) -

`deactivate()`

Deactivates hailo device inner-resources for inference. Calling this function is invalid in case scheduler is enabled.

Raises [HailoRTException](#) -

`create_bindings(input_buffers=None, output_buffers=None)`

Creates a Bindings object.

Parameters

- `(dict[str(output_buffers) - numpy.array], optional)`: The input buffers for the Bindings object. Keys are the input names, and values are their corresponding buffers. See [get_buffer\(\)](#) for more information.
- `(dict[str - numpy.array], optional)`: The output buffers for the Bindings object. Keys are the output names, and values are their corresponding buffers. See [get_buffer\(\)](#) for more information.

Returns Bindings object

Return type [ConfiguredInferModel.Bindings](#)

Raises [HailoRTException](#) -

`wait_for_async_ready(timeout_ms=1000, frames_count=1)`

The readiness of the model to launch is determined by the ability to push buffers to the asynchronous inference pipeline. If the model is ready, the method will return immediately. If the model is not ready, the method will wait for the model to be ready.

Parameters

- `timeout_ms(int, optional)` - Max amount of time to wait until the model is ready in milliseconds. Defaults to 1000
- `frames_count(int, optional)` - The number of buffers you intend to infer in the next request. Useful for batch inference. Defaults to 1

Note: Calling this function with `frames_count` greater than [ConfiguredInferModel.get_async_queue_size\(\)](#) will timeout.

Raises

- [HailoRTTimeout](#) -
- [HailoRTException](#) -

`run(bindings, timeout)`

Launches a synchronous inference operation with the provided bindings.

Parameters

- `bindings(list of)` - The bindings for the inputs and outputs of the model. A list with a single binding is valid. Multiple bindings are useful for batch inference.
- `timeout(int)` - The timeout in milliseconds.

Raises

- [HailoRTException](#) -
- [HailoRTTimeout](#) -

`run_async(bindings, callback=None)`

Launches an asynchronous inference operation with the provided bindings.

Parameters

- **bindings** (list of) – The bindings for the inputs and outputs of the model. A list with a single binding is valid. Multiple bindings are useful for batch inference.
- **callback** (Callable, optional) – A callback that will be called upon completion of the asynchronous inference operation. The function will be called with an info argument ([AsyncInferCompletionInfo](#)) holding the information about the async job. If the async job was unsuccessful, the info parameter will hold an exception method that will raise an exception. The callback must accept a 'completion_info' keyword argument

Note: As a standard, callbacks should be executed as quickly as possible. In case of an error, the pipeline will be shut down.

Note:

To ensure the inference pipeline can handle new buffers, it is recommended to first call
[ConfiguredInferModel.wait_for_async_ready\(\)](#).

Returns The async inference job object.

Return type [AsyncInferJob](#)

Raises [HailoRTException](#) -

[set_scheduler_timeout\(timeout_ms\)](#)

Sets the minimum number of send requests required before the network is considered ready to get run time from the scheduler. Sets the maximum time period that may pass before receiving run time from the scheduler. This will occur providing at least one send request has been sent, there is no minimum requirement for send requests, (e.g. [threshold](#) - see [ConfiguredInferModel.set_scheduler_threshold\(\)](#)).

The new time period will be measured after the previous time the scheduler allocated run time to this network group. Using this function is only allowed when [scheduling_algorithm](#) is not [HAILO_SCHEDULING_ALGORITHM_NONE](#). The default timeout is 0ms.

Parameters [timeout_ms](#) (int) - The maximum time to wait for the scheduler to provide run time, in milliseconds.

Raises [HailoRTException](#) -

[set_scheduler_threshold\(threshold\)](#)

Sets the minimum number of send requests required before the network is considered ready to get run time from the scheduler.

Parameters [threshold](#) (int) - Threshold in number of frames.

Using this function is only allowed when [scheduling_algorithm](#) is not [HAILO_SCHEDULING_ALGORITHM_NONE](#). The default threshold is 1. If at least one send request has been sent, but the threshold is not reached within a set time period (e.g. [timeout](#) - see [ConfiguredInferModel.set_scheduler_timeout\(\)](#)), the scheduler will consider the network ready regardless.

Raises [HailoRTException](#) -

[set_scheduler_priority\(priority\)](#)

Sets the priority of the network. When the network group scheduler will choose the next network, networks with higher priority will be prioritized in the selection. bigger number represent higher priority.

Using this function is only allowed when [scheduling_algorithm](#) is not [HAILO_SCHEDULING_ALGORITHM_NONE](#). The default priority is [HAILO_SCHEDULER_PRIORITY_NORMAL](#).

Parameters `priority` (int) - Priority as a number between `HAILO_SCHEDULER_PRIORITY_MIN` - `HAILO_SCHEDULER_PRIORITY_MAX`.

Raises `HailoRTException` -

`get_async_queue_size()`

Returns Expected of a the number of inferences that can be queued simultaneously for execution.

Returns the number of inferences that can be queued simultaneously for execution

Return type `size` (int)

Raises `HailoRTException` -

`shutdown()`

Shuts the inference down. After calling this method, the model is no longer usable.

`class hailo_platform.pyhailort.pyhailort.AsyncInferJob(job)`

Bases: `object`

Hailo Asynchronous Inference Job Wrapper. It holds the result of the inference job (once ready), and provides an async poll method to check the job status.

`MILLISECOND = 0.001`

`__init__(job)`

`wait(timeout_ms)`

Waits for the asynchronous inference job to finish. If the async job and its callback have not completed within the given timeout, a `HailoRTTimeout` exception will be raised.

Parameters `timeout_ms` (int) - timeout The maximum time to wait.

Raises `HailoRTTimeout` -

`class hailo_platform.pyhailort.pyhailort.AsyncInferCompletionInfo(exception)`

Bases: `object`

Holds information about the async infer job

`__init__(exception)`

Parameters `exception` (`HailoRTException`) - an exception corresponding to the error that happened inside the async infer job.

`property exception`

Returns the exception that was set on this Infer job. if the job finished successfully, returns None.

`class hailo_platform.pyhailort.pyhailort.HailoRTTransformUtils`

Bases: `object`

`static get_dtype(data_bytes)`

Get data type from the number of bytes.

`static dequantize_output_buffer(src_buffer, dst_buffer, elements_count, quant_info)`

De-quantize the data in input buffer `src_buffer` and output it to the buffer `dst_buffer`

Parameters

- `src_buffer` (`numpy.ndarray`) - The input buffer containing the data to be de-quantized. The buffer's data type is the source data type.
- `dst_buffer` (`numpy.ndarray`) - The buffer that will contain the de-quantized data. The buffer's data type is the destination data type.
- `elements_count` (int) - The number of elements to de-quantize. This number must not exceed 'src_buffer' or 'dst_buffer' sizes.
- `quant_info` (`QuantInfo`) - The quantization info.

`static dequantize_output_buffer_in_place(raw_buffer, dst_dtype, elements_count, ...)`

De-quantize the output buffer `raw_buffer` to data type `dst_dtype`.

Parameters

- `raw_buffer` (`numpy.ndarray`) - The output buffer to be de-quantized. The buffer's data type is the source data type.
- `dst_dtype` (`numpy.dtype`) - The data type to de-quantize `raw_buffer` to.
- `elements_count` (`int`) - The number of elements to de-quantize. This number must not exceed 'raw_buffer' size.
- `quant_info` (`QuantInfo`) - The quantization info.

`static quantize_input_buffer(src_buffer, dst_buffer, elements_count, quant_info)`
Quantize the data in input buffer `src_buffer` and output it to the buffer `dst_buffer`

Parameters

- `src_buffer` (`numpy.ndarray`) - The input buffer containing the data to be quantized. The buffer's data type is the source data type.
- `dst_buffer` (`numpy.ndarray`) - The buffer that will contain the quantized data. The buffer's data type is the destination data type.
- `elements_count` (`int`) - The number of elements to quantize. This number must not exceed 'src_buffer' or 'dst_buffer' sizes.
- `quant_info` (`QuantInfo`) - The quantization info.

15.3. hailo_platform.pyhailort.control_object

Control operations for the Hailo hardware device.

`exception hailo_platform.pyhailort.control_object.ControlObjectException`
Bases: `Exception`

Raised on illegal ControlObject operation.

`exception hailo_platform.pyhailort.control_object.FirmwareUpdateException`
Bases: `Exception`

`class hailo_platform.pyhailort.control_object.HailoControl(device: ...)`
Bases: `hailo_platform.pyhailort.pyhailort.Control`

Control object that sends control operations to a Hailo hardware device.

`class hailo_platform.pyhailort.control_object.HcpControl(device: ...)`
Bases: `hailo_platform.pyhailort.control_object.HailoControl`

Control object that uses the HCP protocol for controlling the device.

`class hailo_platform.pyhailort.control_object.UdpHcpControl(remote_ip, ...)`
Bases: `hailo_platform.pyhailort.control_object.HcpControl`

Control object that uses a HCP over UDP controller interface.

`__init__(remote_ip, device=None, remote_control_port=22401, retries=2, response_timeout_seconds=10.0, ...)`
Initializes a new UdpControllerControl object.

Parameters

- `remote_ip` (`str`) - The IPv4 address of the remote Hailo device (X.X.X.X).
- `remote_control_port` (`int`, optional) - The port that the remote Hailo device listens on.
- `response_timeout_seconds` (`float`, optional) - Number of seconds to wait until a response is received.
- `ignore_socket_errors` (`bool`, optional) - Ignore socket error (might be useful for debugging).

```
class hailo_platform.pyhailort.control_object.PcieHcpControl(device=None, ...)
    Bases: hailo_platform.pyhailort.control_object.HcpControl
```

Control object that uses a HCP over PCIe controller interface.

```
__init__(device=None, device_info=None)
    Initializes a new HailoPcieController object.
```

15.4. hailo_platform.pyhailort.hailo_controller.i2c_slaves

```
hailo_platform.pyhailort.i2c_slaves.NO_I2C_SWITCH = 5
    Variable which defines that the I2C slave is not behind a switch.
```

```
exception hailo_platform.pyhailort.i2c_slaves.I2CSlavesException
    Bases: Exception
```

```
class hailo_platform.pyhailort.i2c_slaves.I2CSlave(name, bus_index, slave_address, ...)
    Bases: object
```

```
__init__(name, bus_index, slave_address, switch_number=5, register_address_size=1, ...)
    Initialize a class which describes an I2C slave.
```

Parameters

- `name (str)` – The name of the I2C slave.
- `bus_index (int)` – The bus number the I2C slave is connected to.
- `slave_address (int)` – The address of the I2C slave.
- `switch_number (int)` – The number of the switch the i2c slave is connected to.
- `register_address_size (int)` – Slave register address length (in bytes).
- `endianness (Endianness)` – The endianness of the slave.
- `should_hold_bus (bool)` – Should hold the bus during the read.

property `name`
Get the name of the I2C slave.

Returns Name of the I2C slave.

Return type str

property `bus_index`
Get bus index the I2C slave is connected to.

Returns Index of the bus the I2C slave is connected to.

Return type int

property `slave_address`
Get the address of the slave.

Returns The address of the I2C slave.

Return type int

property `register_address_size`
Get the slave register address length (in bytes). This number represents how many bytes are in the register address the slave can access.

Returns Slave register address length.

Return type int

Note: Pay attention to the slave endianness ([Endianness](#)).

property switch_number

Get the switch number the slave is connected to.

Returns The number of the switch the I2C is behind.

Return type int

Note: If `NO_I2C_SWITCH` is returned, it means the slave is not behind a switch.

property endianness

Get the slave endianness.

Returns The slave endianness.

Return type `Endianness`

property should_hold_bus

Returns a Boolean indicating if the bus will be held while reading from the slave.

Returns True if the bus would be held, otherwise False.

Return type bool

`hailo_platform.pyhailort.i2c_slaves.I2C_SLAVE_MIPI_AVDD`

Class which represents the MIPI AVDD I2C slave.

`hailo_platform.pyhailort.i2c_slaves.I2C_SLAVE_USB_AVDD_IO`

Class which represents the USB AVDD IO slave.

`hailo_platform.pyhailort.i2c_slaves.I2C_SLAVE_VDD_CORE`

Class which represents the V_CORE slave.

`hailo_platform.pyhailort.i2c_slaves.I2C_SLAVE_VDD_TOP`

Class which represents the VDD TOP slave.

`hailo_platform.pyhailort.i2c_slaves.I2C_SLAVE_MIPI_AVDD_H`

Class which represents the MIPI AVDD_H I2C slave.

`hailo_platform.pyhailort.i2c_slaves.I2C_SLAVE_USB_AVDD_IO_HV`

Class which represents the DVM USB AVDD IO HV slave.

`hailo_platform.pyhailort.i2c_slaves.I2C_SLAVE_VDD_IO`

Class which represents the DVM_VDDIO slave.

`hailo_platform.pyhailort.i2c_slaves.I2C_SLAVE_AVDD_H`

Class which represents the DVM_AVDD_H slave.

`hailo_platform.pyhailort.i2c_slaves.I2C_SLAVE_SDIO_VDD_IO`

Class which represents the DVM_SDIO_VDDIO slave.

`hailo_platform.pyhailort.i2c_slaves.I2C_SLAVE_M_DOT_2_OVERCURREN_PROTECTION`

Class which represents the DVM_SDIO_VDDIO slave.

`hailo_platform.pyhailort.i2c_slaves.I2C_SLAVE_I2S_CODEC`

Class which represents the I2S codec I2C slave.

`hailo_platform.pyhailort.i2c_slaves.I2C_SLAVE_I2C_TO_GPIO`

Class which represents the I2C to gpio I2C slave.

`hailo_platform.pyhailort.i2c_slaves.I2C_SLAVE_SWITCH`

Class which represents the I2C switch slave.

`hailo_platform.pyhailort.i2c_slaves.I2C_SLAVE_TEMP_SENSOR_0`

Class which represents the I2C TEMP_sensor_0 slave.

`hailo_platform.pyhailort.i2c_slaves.I2C_SLAVE_TEMP_SENSOR_1`

Class which represents the I2S TEMP_sensor_1 slave.

```
hailo_platform.pyhailort.i2c_slaves.I2C_SLAVE_EEPROM
```

Class which represents the EEPROM I2C slave.

```
hailo_platform.pyhailort.i2c_slaves.I2C_SLAVE_RASPICAM
```

Class which represents the raspicam I2C slave.

```
hailo_platform.pyhailort.i2c_slaves.set_i2c_switch(control_object, slave, ...)
```

Set the I2C switch in order to perform actions from the I2C slave.

Parameters

- `control_object` (`HcpControl`) - Control object which communicates with the Hailo chip.
- `slave` (`I2CSlave`) - Slave which the switch is set for.
- `slave_switch` (`I2CSlave`) - The I2C slave for the switch it self. Defaults to `I2C_SLAVE_SWITCH`.

15.5. hailo_platform.tools.udp_rate_limiter

Tool for limiting the packet sending rate via UDP. Needed to ensure the board will not get more traffic than it can handle, which would cause packet loss.

```
exception hailo_platform.tools.udp_rate_limiter.RateLimiterException
```

Bases: `Exception`

A problem has occurred during the rate setting.

```
exception hailo_platform.tools.udp_rate_limiter.BadTCParamError
```

Bases: `Exception`

One of shell's tc command params is wrong.

```
exception hailo_platform.tools.udp_rate_limiter.BadTCCallError
```

Bases: `Exception`

Shell's tc command has failed.

```
class hailo_platform.tools.udp_rate_limiter.RateLimiterWrapper(configured_network_group, ...)
```

Bases: `object`

UDPRateLimiter wrapper enabling with statements.

```
__init__(configured_network_group, fps=1, fps_factor=1.0, remote_ip=None)
```

RateLimiterWrapper constructor.

Parameters

- `configured_network_group` (`ConfiguredNetwork`) - The target network_group.
- `fps` (`int`) - Frame rate.
- `fps_factor` (`float`) - Safety factor by which to multiply the calculated UDP rate.
- `remote_ip` (`str`) - Device IP address.

```
class hailo_platform.tools.udp_rate_limiter.UDPRateLimiter(remote_ip, port, ...)
```

Bases: `object`

Enables limiting or removing limits on UDP communication rate to a board.

```
__init__(remote_ip, port, rate_kbits_per_sec=0)
```

```
set_rate_limit()
```

```
reset_rate_limit()
```

```
static calc_udp_rate(hef, network_group_name, fps, fps_factor=1, ...)
```

Calculates the proper UDP rate according to an HEF.

Parameters

- *hef* (*str*) – Path to an HEF file containing the *network_group*.
- *network_group_name* (*str*) – Name of the *network_group* to configure rates for.
- *fps* (*int*) – Frame rate.
- *fps_factor* (*float*, *optional*) – Safety factor by which to multiply the calculated UDP rate.
- *max_supported_kbps_rate* (*int*, *optional*) – Max supported Kbits per second. Defaults to 850 Mbit/s (850,000 Kbit/s).

Returns Maps between each input default *dport* to its calculated Rate in Kbits/sec.

Return type *dict*

Python Module Index

h

`hailo_platform.drivers`, [263](#)
`hailo_platform.pyhailort.control_object`,
[302](#)
`hailo_platform.pyhailort.hw_object`,
[263](#)
`hailo_platform.pyhailort.i2c_slaves`,
[303](#)
`hailo_platform.pyhailort.pyhailort`,
[266](#)
`hailo_platform.tools.udp_rate_limiter`,
[305](#)