

Example 1:

```
<!DOCTYPE html>

<html lang="en">

<head>

  <meta charset="UTF-8">

  <meta name="viewport" content="width=device-width, initial-scale=1.0">

  <title>My First HTML page</title>

</head>

<body>

  <h1>BINDUSHREE C</h1>


  <p>My Hobbies are <br>Sketching and Cooking.</p>

  <hr>

</body>

</html>
```

Output:



Example 2:

```
<!DOCTYPE html>

<html lang="en">

<head>

  <meta charset="UTF-8">

  <meta name="viewport" content="width=device-width, initial-scale=1.0">

  <title>Lists and Links</title>

</head>

<body>

  <h1>Favorites</h1>

  <h2>Favorite fruits</h2>

  <ul>

    <li>Mango</li>

    <li>Jackfruit</li>

    <li>Cherry</li>

    <li>Banana</li>

  </ul>

  <h2>Top 3 Movies</h2>

  <ol>

    <li>Interstellar</li>

    <li>Inception</li>

    <li>Martian</li>

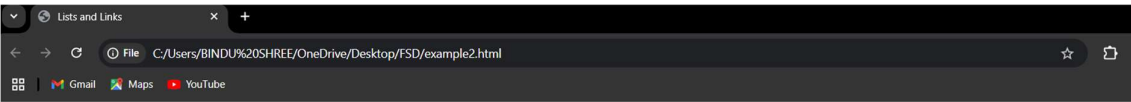
  </ol>

  <a href="https://www.google.com">Google Browser</a>

</body>

</html>
```

Output:



Favorites

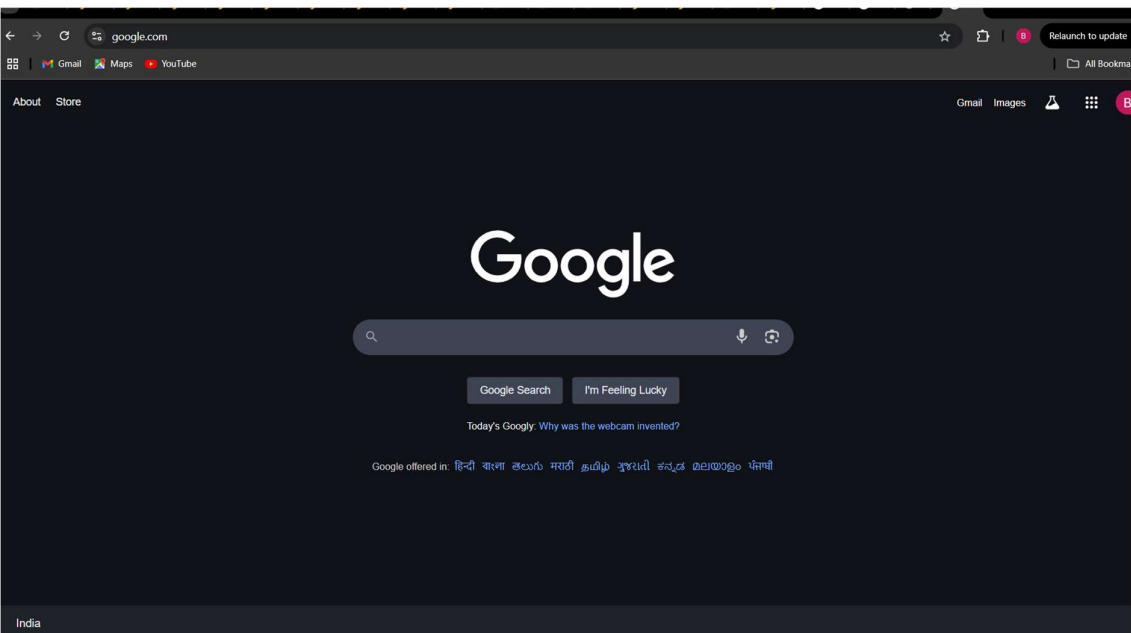
Favorite fruits

- Mango
- Jackfruit
- Cherry
- Banana

Top 3 Movies

1. Interstellar
2. Inception
3. Martian

[Google Browser](#)



Example 3:

```
<!DOCTYPE html>

<html lang="en">

<head>

  <meta charset="UTF-8">

  <meta name="viewport" content="width=device-width, initial-scale=1.0">

  <title>Images and Tables</title>

</head>

<body>

  <h2>Flower Image</h2>

  <h2>Student Information</h2>

  <table border="1" cellpadding="8">

    <tr>

      <th>NAME</th>

      <th>AGE</th>

      <th>FAVORITE SUBJECT</th>

    </tr>

    <tr>

      <td>Bindu</td>

      <td>22</td>

      <td>Mathematics</td>

    </tr>

    <tr>

      <td>Deeps</td>

      <td>23</td>

      <td>Biology</td>

    </tr>

  </table>


```

```
<tr>

  <td>Dhanyashree</td>

  <td>23</td>

  <td>Social</td>

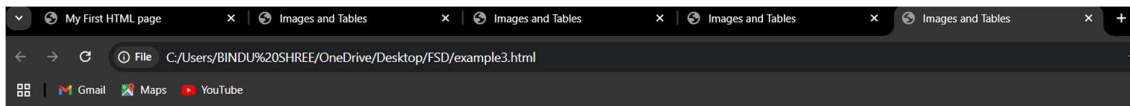
</tr>

</table>


</body>

</html>
```

Output:



Flower Image



Student Information

NAME	AGE	FAVORITE SUBJECT
Bindu	22	Mathematics
Deeps	23	Biology
Dhanyashree	23	Social

Example 4:

```
<!DOCTYPE html>

<html lang="en">

<head>

  <meta charset="UTF-8">

  <meta name="viewport" content="width=device-width, initial-scale=1.0">

  <title>CSS Styling Example</title>

  <style>

    h1{

      background-color: lightblue;

      color: darkblue;

      font-size: 30px;

    }

    p{

      font-family: Arial, sans-serif;

      text-align: justify;

    }

  </style>

</head>

<body>

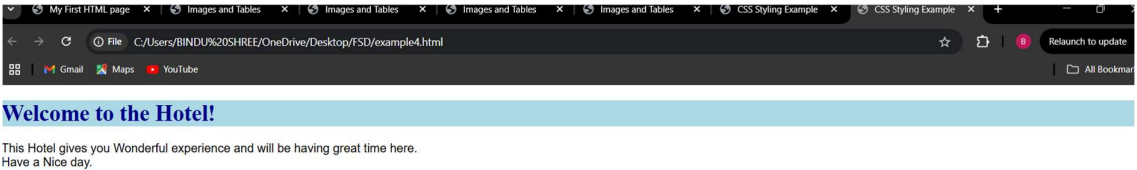
  <h1>Welcome to the Hotel!</h1>

  <p>This Hotel gives you Wonderful experience and will be having great time here.
<br>Have a Nice day.</p>

</body>

</html>
```

Output:



Example 5:

```
<!DOCTYPE html>
<html lang="en">
<head>
  <meta charset="UTF-8">
  <meta name="viewport" content="width=device-width, initial-scale=1.0">
  <title>Ids and Class</title>
  <style>
    #intro{
      border: 2px solid black;
      padding: 20px;
    }
    .highlight{
      background-color: yellow;
    }
  </style>
</head>
<body>
  <div id="intro">
    Hi! How are you doing?
  </div>
  <div class="highlight">
    How is your studies going on?
  </div>
</body>
</html>
```


Output:

