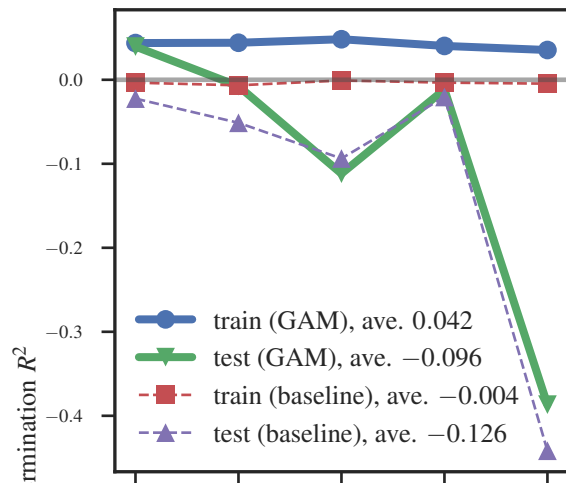
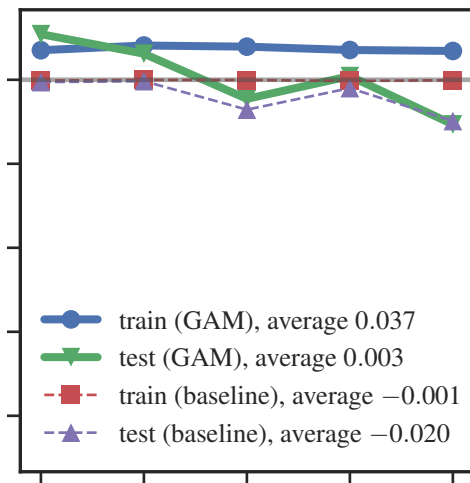
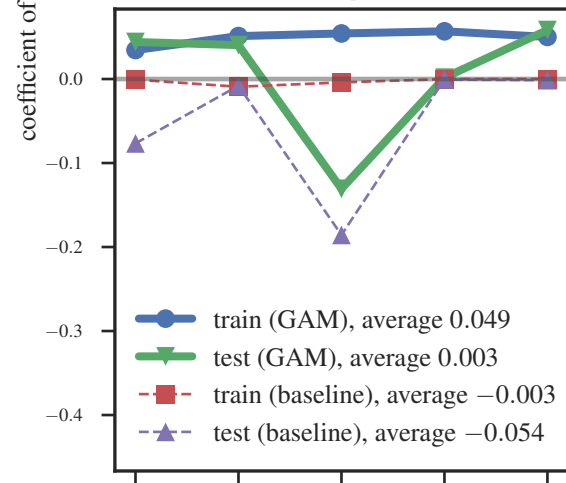
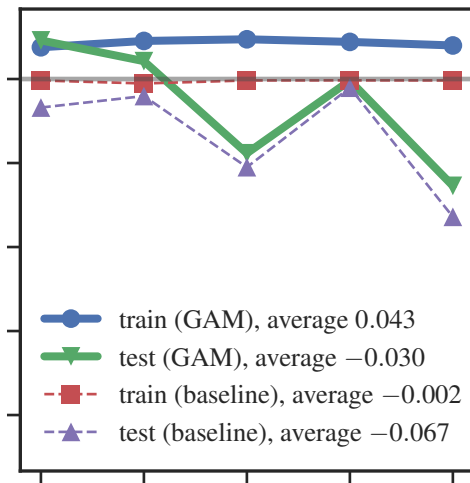


ϕ_0  ϕ_1 

GDPpc

all 3 R^2 values averaged

Split 0	Split 1	Split 2	Split 3	Split 4	Split 0	Split 1	Split 2	Split 3	Split 4
Train: 1962-'88	1962-'95	1962-'01	1962-'06	1962-'11	Train: 1962-'88	1962-'95	1962-'01	1962-'06	1962-'11
Test: 1988-'95	1995-'01	2001-'06	2006-'11	2011-'16	Test: 1988-'95	1995-'01	2001-'06	2006-'11	2011-'16