

# PALORANT WEBSITE REFERENCE

Keisha Grace Kristian (2802549344)





## - FONT

Font yang digunakan dalam website ini adalah BABAPRO dan DM Sans

No.	Font	Link
1.	<b>BABAPRO</b>	<a href="https://www.dafont.com/babapro.font">https://www.dafont.com/babapro.font</a>
2.	DM Sans	<a href="https://fonts.google.com/specimen/DM+Sans">https://fonts.google.com/specimen/DM+Sans</a>

## - COLOR PALLETE

Terdapat 4 warna utama yang digunakan dalam website ini


No.	Color	HEX Code
1.		#211951
2.		#15f5ba
3.		#836fff
4.		#f0f3ff
Referensi: <a href="https://www.behance.net/gallery/170636467/Utime-Branding-for-Fintech-company">https://www.behance.net/gallery/170636467/Utime-Branding-for-Fintech-company</a>		

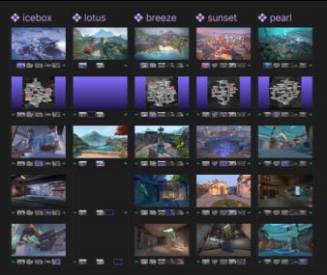


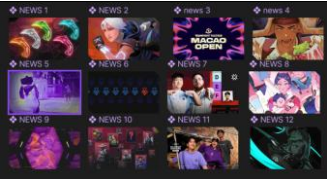
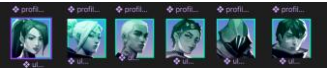
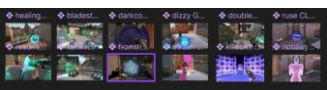



## - DESIGN REFERENCES

Berikut merupakan list website yang menjadi refrensi ide website Palorant :

No.	Detail	Link
1.	Valorant	<a href="https://playvalorant.com/en-us/">https://playvalorant.com/en-us/</a>
2.	Fortnite	<a href="https://www.fortnite.com/">https://www.fortnite.com/</a>
3.		<a href="https://id.pinterest.com/pin/67765169388020465/">https://id.pinterest.com/pin/67765169388020465/</a>
4.		<a href="https://id.pinterest.com/pin/351912465205714/">https://id.pinterest.com/pin/351912465205714/</a>




## - IMAGE & ICON

No.	Kategori	Image	Link
1.	Homepage > agent		<a href="https://www.artstation.com/artwork/kQ2BPK">https://www.artstation.com/artwork/kQ2BPK</a>

2.	Homepage > maps		<a href="https://playvalorant.com/en-us/maps/">https://playvalorant.com/en-us/maps/</a>
3.	Footer		<a href="https://www.esrb.org/wp-content/uploads/2019/05/T.svg">https://www.esrb.org/wp-content/uploads/2019/05/T.svg</a>
4.	Homepage > cover / best-agent & Agent > agent-card		<a href="https://valorant.fandom.com/wiki/Category:Agents">https://valorant.fandom.com/wiki/Category:Agents</a>
5.	Homepage > news & News > news-box		<a href="https://playvalorant.com/en-us/news/">https://playvalorant.com/en-us/news/</a>
6.	Agent > agent-detail > profile		<a href="https://valorant.fandom.com/wiki/Agents">https://valorant.fandom.com/wiki/Agents</a>
7.	Agent > agent-detail > abilities		<a href="https://playvalorant.com/en-us/agents/">https://playvalorant.com/en-us/agents/</a>
8.	Agent > agent-detail > signature & ultimate icon		<a href="https://valorant.fandom.com/wiki/Agents">https://valorant.fandom.com/wiki/Agents</a>
9.	Footer > social-media icon		Figma plugin : iconify
10.	Palorant Logo & Giot Logo		Self design logo

## - VIDEO

No.	Kategori	Image	Link
-----	----------	-------	------

1.	Homepage > cover		<a href="https://youtu.be/xU2U73Tk-DM?si=wiwfl5hxFNCuaMS_">https://youtu.be/xU2U73Tk-DM?si=wiwfl5hxFNCuaMS_</a>
2.	Homepage > about		<a href="https://youtu.be/m0clCoKmVRs?si=ghywmlld9X-7WbrKg">https://youtu.be/m0clCoKmVRs?si=ghywmlld9X-7WbrKg</a>
3.	Agent > abilities video		<a href="https://playvalorant.com/en-us/agents/">https://playvalorant.com/en-us/agents/</a>

#### - TEXT & DESCRIPTION

Text and description menggunakan refrensi dari Chat GPT dan website asli Palorant <https://playvalorant.com/en-us/>.

#### - LEARNING REFERENCES

No.	Detail	Link
1.	W3School	<a href="https://www.w3schools.com/html/default.asp">https://www.w3schools.com/html/default.asp</a> <a href="https://www.w3schools.com/css/default.asp">https://www.w3schools.com/css/default.asp</a> <a href="https://www.w3schools.com/js/default.asp">https://www.w3schools.com/js/default.asp</a>
2.	HTML & CSS Full Course - Beginner to Pro	<a href="https://youtu.be/G3e-cpL7ofc?si=fp7pS_3knXVqYdaw">https://youtu.be/G3e-cpL7ofc?si=fp7pS_3knXVqYdaw</a>
3.	Navbar CSS Tutorial: 3 Ways to Create a Navigation Bar with Flexbox	<a href="https://youtu.be/PwWHL3RyQgk?si=kSjdhN21ypSDj9dB">https://youtu.be/PwWHL3RyQgk?si=kSjdhN21ypSDj9dB</a>