

## HPU VertKlasse Meeting

March 21-23, 2019

High Point - High Point, NC

ICON KEY: + ODAC 🏹 Conference Carolinas + DII Prov \* NAIA B 🏴

IC4A/ECAC + NJCAA DI

Events:

100

### Women's 100 Meters Finals

Top↑

PL	NAME	YEAR	TEAM	TIME
1.	Townsend, Taliyah	JR-3	N. Carolina A&T	11.67
2.	Williams, Sun-Sara	JR-3	N. Carolina A&T	11.70
3.	Debose-Epps , Kamaya	FR-1	N. Carolina A&T	11.73
4.	Panton, Domonique	SR-4	Duke	11.78
5.	Ray, Tori	JR-3	N. Carolina A&T	11.90
6.	Thompson, Cierra	JR-3	Winston-Salem St.	11.91 +
7.	Bolden, Leah	FR-1	High Point	11.93
8.	Foy , Kayla	SO-2	N. Carolina A&T	12.08
9.	Haywood , Jordan	FR-1	Elon	12.13
10.	Clarke, LaCherie	SR-4	Shaw	12.17
11.	McNeill, Kierra	FR-1	Catawba	12.23
12.	Delley, Cydney	SO-2	Wake Forest	12.25
13.	Simmons, Natalie	FR-1	Duke	12.28
14.	Johnson, Erin	SO-2	N.C. Central	12.30
15.	McDonald, Aliyah	FR-1	Wayne State (Mich.)	12.31

PL	NAME	YEAR	TEAM	TIME
16.	<a href="#">Robinson, Chanavier</a>	JR-3	<a href="#">Rio Grande</a>	12.35
17.	<a href="#">Smith-Cunningham, Bryannah</a>	FR-1	<a href="#">Catawba</a>	12.52
18.	<a href="#">Alexander, Tyresha</a>	SO-2	<a href="#">N.C. Central</a>	12.53
19.	<a href="#">Blake, Tashoy</a>	JR-3	<a href="#">St. Augustine's</a>	12.53
20.	<a href="#">Jordan, Jade</a>	SO-2	<a href="#">Charlotte</a>	12.57
21.	<a href="#">Hofferber, Grace</a>	SO-2	<a href="#">Wake Forest</a>	12.61
22.	<a href="#">McCrea, Yanika</a>	JR-3	<a href="#">Shaw</a>	12.62
23.	<a href="#">Blue, Sydney</a>	SR-4	<a href="#">Charlotte</a>	12.65
24.	<a href="#">Martinbianco, Nicole</a>	SR-4	<a href="#">Oakland</a>	12.66
25.	<a href="#">Bohannon, Maddie</a>	SO-2	<a href="#">Catawba</a>	12.67
26.	<a href="#">Smith, Andriana</a>	JR-3	<a href="#">Oakland</a>	12.67
27.	<a href="#">Higgins, Dominique</a>	SO-2	<a href="#">Shaw</a>	12.73
28.	<a href="#">Friday, Nautica</a>	SR-4	<a href="#">UNC-Greensboro</a>	12.73
29.	<a href="#">Maxwell, Akeena</a>	FR-1	<a href="#">Catawba</a>	12.76
30.	<a href="#">Spivey, Carlecia</a>	SR-4	<a href="#">Charlotte</a>	12.77
31.	<a href="#">Walker, Briana</a>	FR-1	<a href="#">Oakland</a>	12.78
32.	<a href="#">Clopton, Larynn</a>	FR-1	<a href="#">King</a>	12.81 🐛
33.	<a href="#">Hames, Brianna</a>	FR-1	<a href="#">East Tenn. St.</a>	12.83
34.	<a href="#">Thomas, Autumn</a>	JR-3	<a href="#">Concord</a>	12.84
35.	<a href="#">McWilliams, Kenydi</a>	SO-2	<a href="#">N.C. Central</a>	12.86
36.	<a href="#">Gayle, Gabrielle</a>	FR-1	<a href="#">Shaw</a>	12.89
37.	<a href="#">Barber, Rachael</a>	SO-2	<a href="#">Rio Grande</a>	12.94
38.	<a href="#">Peterson, Paige</a>	SO-2	<a href="#">East Tenn. St.</a>	13.00
39.	<a href="#">Sanders, Kyla</a>	SR-4	<a href="#">Shaw</a>	13.02
40.	<a href="#">Ramsey, Kira</a>	JR-3	<a href="#">Gardner-Webb</a>	13.02
41.	<a href="#">Skeen, Kameron</a>	SO-2	<a href="#">Winston-Salem St.</a>	13.06
42.	<a href="#">Moreau, Alison</a>	SO-2	<a href="#">Roanoke</a>	13.06 ➕

PL	NAME	YEAR	TEAM	TIME
43.	Cox, Alexandra	JR-3	Elon	13.11
44.	Shrader, Kiersten	SO-2	Concord	13.15
45.	Sanders, Paige	FR-1	Oakland	13.16
46.	Banks, Maliah	FR-1	N.C. Central	13.21
47.	Alexander, Saja	SO-2	Roanoke	13.22 +
48.	Rumer, Kennedy	SR-4	Wright State	13.23
49.	Gheen, Savannah	FR-1	Roanoke	13.24 +
50.	Rios, Grace	FR-1	Roanoke	13.25 +
51.	Mosley, Quiana	FR-1	Roanoke	13.32 +
52.	Weatherspoon, Jada	SO-2	Wayne State (Mich.)	13.43
52.	Smith, Antonia	SR-4	UNC-Greensboro	13.43
54.	Brown, Tatiana	FR-1	Wright State	13.48
55.	Ladson, Aniyah	JR-3	Shaw	13.52
56.	Ruhlen, Alycea	FR-1	Wright State	13.65
57.	Ryman, Brooke	FR-1	Roanoke	13.88
58.	Torres, Ambar	SO-2	Rio Grande	14.02
59.	Forte, Jakira	FR-1	Winston-Salem St.	14.79

### 100 Meters Finals Section 1

W: 2.9

PL	NAME	YEAR	TEAM	TIME
1.	Townsend, Taliyah	JR-3	N. Carolina A&T	11.67
3.	Debose-Epps , Kamaya	FR-1	N. Carolina A&T	11.73
6.	Thompson, Cierra	JR-3	Winston-Salem St.	11.91 +
8.	Foy , Kayla	SO-2	N. Carolina A&T	12.08
13.	Simmons, Natalie	FR-1	Duke	12.28
14.	Johnson, Erin	SO-2	N.C. Central	12.30

### 100 Meters Finals Section 2

W: 3.5

PL	NAME	YEAR	TEAM	TIME
2.	Williams, Sun-Sara	JR-3	N. Carolina A&T	11.70

PL	NAME	YEAR	TEAM	TIME
4.	Panton, Domonique	SR-4	Duke	11.78
5.	Ray, Tori	JR-3	N. Carolina A&T	11.90
7.	Bolden, Leah	FR-1	High Point	11.93
9.	Haywood , Jordan	FR-1	Elon	12.13
10.	Clarke, LaCherie	SR-4	Shaw	12.17
19.	Blake, Tashoy	JR-3	St. Augustine's	12.53

### 100 Meters Finals Section 3

W: 3.0

PL	NAME	YEAR	TEAM	TIME
15.	McDonald, Aliyah	FR-1	Wayne State (Mich.)	12.31
24.	Martinbianco, Nicole	SR-4	Oakland	12.66
25.	Bohannon, Maddie	SO-2	Catawba	12.67
26.	Smith, Andriana	JR-3	Oakland	12.67
29.	Maxwell, Akeena	FR-1	Catawba	12.76
30.	Spivey, Carlecia	SR-4	Charlotte	12.77
33.	Hames, Brianna	FR-1	East Tenn. St.	12.83
35.	McWilliams, Kenydi	SO-2	N.C. Central	12.86

### 100 Meters Finals Section 4

W: 2.0

PL	NAME	YEAR	TEAM	TIME
11.	McNeill, Kierra	FR-1	Catawba	12.23
17.	Smith-Cunningham, Bryannah	FR-1	Catawba	12.52
22.	McCrea, Yanika	JR-3	Shaw	12.62
23.	Blue, Sydney	SR-4	Charlotte	12.65
27.	Higgins, Dominique	SO-2	Shaw	12.73
28.	Friday, Nautica	SR-4	UNC-Greensboro	12.73
34.	Thomas, Autumn	JR-3	Concord	12.84
39.	Sanders, Kyla	SR-4	Shaw	13.02

### 100 Meters Finals Section 5

W: 1.8




PL	NAME	YEAR	TEAM	TIME
----	------	------	------	------

PL	NAME	YEAR	TEAM	TIME
32.	Clopton, Larynn	FR-1	King	12.81 
37.	Barber, Rachael	SO-2	Rio Grande	12.94
40.	Ramsey, Kira	JR-3	Gardner-Webb	13.02
42.	Moreau, Alison	SO-2	Roanoke	13.06 
44.	Shrader, Kiersten	SO-2	Concord	13.15
48.	Rumer, Kennedy	SR-4	Wright State	13.23
52.	Smith, Antonia	SR-4	UNC-Greensboro	13.43
55.	Ladson, Aniyah	JR-3	Shaw	13.52

### 100 Meters Finals Section 6

W: 2.7

PL	NAME	YEAR	TEAM	TIME
----	------	------	------	------

38.	Peterson, Paige	SO-2	East Tenn. St.	13.00
41.	Skeen, Kameron	SO-2	Winston-Salem St.	13.06
43.	Cox, Alexandra	JR-3	Elon	13.11
47.	Alexander, Saja	SO-2	Roanoke	13.22 
50.	Rios, Grace	FR-1	Roanoke	13.25 
51.	Mosley, Quiana	FR-1	Roanoke	13.32 
52.	Weatherspoon, Jada	SO-2	Wayne State (Mich.)	13.43
59.	Forte, Jakira	FR-1	Winston-Salem St.	14.79

### 100 Meters Finals Section 7

W: 3.7

PL	NAME	YEAR	TEAM	TIME
31.	Walker, Briana	FR-1	Oakland	12.78
36.	Gayle, Gabrielle	FR-1	Shaw	12.89
45.	Sanders, Paige	FR-1	Oakland	13.16
54.	Brown, Tatiana	FR-1	Wright State	13.48
56.	Ruhlen, Alycea	FR-1	Wright State	13.65
58.	Torres, Ambar	SO-2	Rio Grande	14.02

**100 Meters Finals Section 8****W: 2.0**

PL	NAME	YEAR	TEAM	TIME
12.	<a href="#">Delley, Cydney</a>	SO-2	<a href="#">Wake Forest</a>	12.25
21.	<a href="#">Hofferber, Grace</a>	SO-2	<a href="#">Wake Forest</a>	12.61
49.	<a href="#">Gheen, Savannah</a>	FR-1	<a href="#">Roanoke</a>	13.24 <span style="color: red;">+</span>
57.	<a href="#">Ryman, Brooke</a>	FR-1	<a href="#">Roanoke</a>	13.88

**100 Meters Finals Section 9****W: 2.1**

PL	NAME	YEAR	TEAM	TIME
16.	<a href="#">Robinson, Chanavier</a>	JR-3	<a href="#">Rio Grande</a>	12.35
18.	<a href="#">Alexander, Tyresha</a>	SO-2	<a href="#">N.C. Central</a>	12.53
20.	<a href="#">Jordan, Jade</a>	SO-2	<a href="#">Charlotte</a>	12.57
46.	<a href="#">Banks, Maliah</a>	FR-1	<a href="#">N.C. Central</a>	13.21

**Women's 100 Meters Finals****W: 1.5**

PL	NAME	YEAR	TEAM	TIME
1.	Buchanan, Nala		Unattached	15.56
2.	Spruell, Diamond		Unattached	16.75
3.	Monk, Kaliyah		Unattached	16.80
4.	McBee, Heaven		Unattached	16.88
5.	Bethea, Amariyah		Unattached	18.78
6.	Blockeree, Kamari		Unattached	19.25
7.	Matthews, Dinazty		Unattached	19.39

**Women's 200 Meters Finals****Top↑**

PL	NAME	YEAR	TEAM	TIME
1.	<a href="#">Keefer, Anna</a>	SO-2	<a href="#">North Carolina</a>	23.54
2.	<a href="#">Williams, Sun-Sara</a>	JR-3	<a href="#">N. Carolina A&amp;T</a>	24.14
3.	<a href="#">Simmons, Kelcie</a>	FR-1	<a href="#">Duke</a>	24.17
4.	<a href="#">Ray, Tori</a>	JR-3	<a href="#">N. Carolina A&amp;T</a>	24.20
5.	<a href="#">Aveni, Brittany</a>	JR-3	<a href="#">Duke</a>	24.25

PL	NAME	YEAR	TEAM	TIME
6.	White, Bethany	SR-4	N.C. Central	24.27
7.	Hall, Lauryn	FR-1	North Carolina	24.46
8.	Marsh, Erin	SO-2	Duke	24.52
9.	Bolden, Leah	FR-1	High Point	24.60
10.	Brzozowski, Lauren	SR-4	Elon	24.65 
11.	Maslowski, Teddi		Unattached	24.69
12.	Gardner, Chanel	SO-2	Oakland	24.76
13.	Walker, Maiah	FR-1	North Carolina	24.78
14.	Simmons, Peighton	SO-2	North Carolina	24.86
15.	Norman, Jessica	JR-3	N.C. Central	24.97
16.	Thompson, Cierra	JR-3	Winston-Salem St.	25.23
17.	Chapman, Timara	FR-1	North Carolina St.	25.28
18.	Barnes, Nicole	FR-1	North Carolina	25.30
19.	Henry , Emilee	SR-4	Concord	25.34
20.	Smith-Cunningham, Bryannah	FR-1	Catawba	25.35
21.	Hoyte, Jaria	FR-1	St. Augustine's	25.35
22.	Johnson, Erin	SO-2	N.C. Central	25.43
23.	Ward, Charla	Junior	Unattached	25.52
24.	Gbadegesin, Simi	SO-2	Duke	25.56
25.	Hofferber, Grace	SO-2	Wake Forest	25.62
26.	Arbogast, Katherine	SR-4	Elon	25.65
27.	Wakefield, Issy	FR-1	Duke	25.70
28.	Walker, Briana	FR-1	Oakland	25.72
29.	Henderson, Taylor	SO-2	Winston-Salem St.	25.72
30.	Capehart, Virginia	FR-1	Duke	25.74
31.	Rowell, Desirae	SR-4	Charlotte	25.77
32.	Covington, Mikieja	FR-1	North Carolina St.	25.80

PL	NAME	YEAR	TEAM	TIME
33.	Graham, Starr	SR-4	East Tenn. St.	25.80
34.	Dorsey, Jenae	FR-1	Campbell	25.81
35.	Martinbianco, Nicole	SR-4	Oakland	25.83
36.	Bohannon, Maddie	SO-2	Catawba	25.93
37.	Alexander, Tyresha	SO-2	N.C. Central	25.93
38.	McCrea, Yanika	JR-3	Shaw	26.01
39.	O'Malley, Moira	SO-2	Elon	26.01
40.	Smith, Davia	JR-3	St. Augustine's	26.03
40.	Andrews, Olivia	FR-1	N.C. Central	26.03
42.	McNeill, Kierra	FR-1	Catawba	26.12
43.	Pearce, Ashley	FR-1	Louisburg College	26.14
44.	Seabrook, Kiana	SR-4	N.C. Central	26.21
45.	Blake, Tashoy	JR-3	St. Augustine's	26.31
46.	Kutzer, Kate	SO-2	Duke	26.32
47.	Hall, Kristin	SR-4	North Carolina	26.34
48.	Thomas, Autumn	JR-3	Concord	26.50
49.	Clopton, Larynn	FR-1	King	26.50
50.	Erwin-Sherrod, Nia	SR-4	St. Augustine's	26.51
51.	Megginson, Tamiyah	FR-1	Louisburg College	26.52
52.	Hale, Nateja	SR-4	N.C. Central	26.55
53.	Morris, Jullia	SO-2	Campbell	26.59
54.	Smith, Andriana	JR-3	Oakland	26.75
55.	Affes, Yasmine	FR-1	Wayne State (Mich.)	26.81
56.	Fisher, Destinee	SO-2	N.C. Central	26.89
57.	Roberts, Tashay	SR-4	Shaw	27.09
58.	Reddick, Nazah	SO-2	N. Carolina A&T	27.15
59.	Barber, Rachael	SO-2	Rio Grande	27.18



PL	NAME	YEAR	TEAM	TIME
60.	Friday, Nautica	SR-4	UNC-Greensboro	27.27
61.	Bertolini, Isabella	SO-2	Wayne State (Mich.)	27.36
62.	Chernutan, Heather	SR-4	Concord	27.54
63.	Schaub, Emily	FR-1	Oakland	27.56
64.	Miles, Daijah	FR-1	Louisburg College	27.65
65.	Shrader, Kiersten	SO-2	Concord	27.71
66.	Johnson, Royce	SO-2	N. Carolina A&T	27.77
67.	Alexander, Saja	SO-2	Roanoke	27.83
68.	Ladson, Aniyah	JR-3	Shaw	28.04
69.	Marshall, Natalie	FR-1	Wake Forest	28.21
70.	Branch, Domonique	FR-1	Louisburg College	28.50
71.	Mallory, Maya	JR-3	Gardner-Webb	28.51
72.	Weatherspoon, Jada	SO-2	Wayne State (Mich.)	28.51
73.	Rios, Grace	FR-1	Roanoke	28.62
74.	McCuaig, Teanna	FR-1	Wayne State (Mich.)	29.13
75.	Houser, Kelsey	JR-3	Gardner-Webb	29.15
76.	Smith, Isis	SO-2	King	29.30
77.	Torres, Ambar	SO-2	Rio Grande	29.91
78.	Philleo, Kaillee	SO-2	Roanoke	30.58
	Hames, Brianna	FR-1	East Tenn. St.	DQ

## 200 Meters Finals Section 1

W: 1.2

PL	NAME	YEAR	TEAM	TIME
1.	Keefer, Anna	SO-2	North Carolina	23.54
2.	Williams, Sun-Sara	JR-3	N. Carolina A&T	24.14
3.	Simmons, Kelcie	FR-1	Duke	24.17
6.	White, Bethany	SR-4	N.C. Central	24.27
7.	Hall, Lauryn	FR-1	North Carolina	24.46

PL	NAME	YEAR	TEAM	TIME
8.	<a href="#">Marsh, Erin</a>	SO-2	<a href="#">Duke</a>	24.52
11.	Maslowski, Teddi		Unattached	24.69

## 200 Meters Finals Section 2

W: 3.6

PL	NAME	YEAR	TEAM	TIME
4.	<a href="#">Ray, Tori</a>	JR-3	<a href="#">N. Carolina A&amp;T</a>	24.20
5.	<a href="#">Aveni, Brittany</a>	JR-3	<a href="#">Duke</a>	24.25
9.	<a href="#">Bolden, Leah</a>	FR-1	<a href="#">High Point</a>	24.60
22.	<a href="#">Johnson, Erin</a>	SO-2	<a href="#">N.C. Central</a>	25.43
23.	<a href="#">Ward, Charla</a>	Junior	Unattached	25.52

29.	<a href="#">Henderson, Taylor</a>	SO-2	<a href="#">Winston-Salem St.</a>	25.72
-----	-----------------------------------	------	-----------------------------------	-------

## 200 Meters Finals Section 3

W: 2.5

PL	NAME	YEAR	TEAM	TIME
10.	<a href="#">Brzozowski, Lauren</a>	SR-4	<a href="#">Elon</a>	24.65 
12.	<a href="#">Gardner, Chanel</a>	SO-2	<a href="#">Oakland</a>	24.76
13.	<a href="#">Walker, Maiah</a>	FR-1	<a href="#">North Carolina</a>	24.78
14.	<a href="#">Simmons, Peighton</a>	SO-2	<a href="#">North Carolina</a>	24.86
15.	<a href="#">Norman, Jessica</a>	JR-3	<a href="#">N.C. Central</a>	24.97
27.	<a href="#">Wakefield, Issy</a>	FR-1	<a href="#">Duke</a>	25.70
37.	<a href="#">Alexander, Tyresha</a>	SO-2	<a href="#">N.C. Central</a>	25.93
45.	<a href="#">Blake, Tashoy</a>	JR-3	<a href="#">St. Augustine's</a>	26.31

## 200 Meters Finals Section 4

W: 1.1

PL	NAME	YEAR	TEAM	TIME
16.	<a href="#">Thompson, Cierra</a>	JR-3	<a href="#">Winston-Salem St.</a>	25.23
17.	<a href="#">Chapman, Timara</a>	FR-1	<a href="#">North Carolina St.</a>	25.28
19.	<a href="#">Henry , Emilee</a>	SR-4	<a href="#">Concord</a>	25.34
24.	<a href="#">Gbadegesin, Simi</a>	SO-2	<a href="#">Duke</a>	25.56

PL	NAME	YEAR	TEAM	TIME
31.	Rowell, Desirae	SR-4	Charlotte	25.77
35.	Martinbianco, Nicole	SR-4	Oakland	25.83
44.	Seabrook, Kiana	SR-4	N.C. Central	26.21
52.	Hale, Nateja	SR-4	N.C. Central	26.55

### 200 Meters Finals Section 5

W: 0.1

PL	NAME	YEAR	TEAM	TIME
21.	Hoyte, Jaria	FR-1	St. Augustine's	25.35
26.	Arbogast, Katherine	SR-4	Elon	25.65
30.	Capehart, Virginia	FR-1	Duke	25.74
33.	Graham, Starr	SR-4	East Tenn. St.	25.80
36.	Bohannon, Maddie	SO-2	Catawba	25.93
38.	McCrea, Yanika	JR-3	Shaw	26.01
40.	Andrews, Olivia	FR-1	N.C. Central	26.03
46.	Kutzer, Kate	SO-2	Duke	26.32

### 200 Meters Finals Section 6

W: -1.5

PL	NAME	YEAR	TEAM	TIME
18.	Barnes, Nicole	FR-1	North Carolina	25.30
32.	Covington, Mikieja	FR-1	North Carolina St.	25.80
39.	O'Malley, Moira	SO-2	Elon	26.01
40.	Smith, Davia	JR-3	St. Augustine's	26.03
47.	Hall, Kristin	SR-4	North Carolina	26.34
50.	Erwin-Sherrod, Nia	SR-4	St. Augustine's	26.51
53.	Morris, Jullia	SO-2	Campbell	26.59

### 200 Meters Finals Section 7

W: 2.5

PL	NAME	YEAR	TEAM	TIME
20.	Smith-Cunningham, Bryannah	FR-1	Catawba	25.35
25.	Hofferber, Grace	SO-2	Wake Forest	25.62
28.	Walker, Briana	FR-1	Oakland	25.72

PL	NAME	YEAR	TEAM	TIME
34.	Dorsey, Jenae	FR-1	Campbell	25.81
48.	Thomas, Autumn	JR-3	Concord	26.50
56.	Fisher, Destinee	SO-2	N.C. Central	26.89
58.	Reddick, Nazah	SO-2	N. Carolina A&T	27.15
	Hames, Brianna	FR-1	East Tenn. St.	DQ

## 200 Meters Finals Section 8

W: -1.7

PL	NAME	YEAR	TEAM	TIME
42.	McNeill, Kierra	FR-1	Catawba	26.12
51.	Megginson, Tamiyah	FR-1	Louisburg College	26.52
54.	Smith, Andriana	JR-3	Oakland	26.75

55.	Affes, Yasmine	FR-1	Wayne State (Mich.)	26.81
60.	Friday, Nautica	SR-4	UNC-Greensboro	27.27
66.	Johnson, Royce	SO-2	N. Carolina A&T	27.77
76.	Smith, Isis	SO-2	King	29.30

## 200 Meters Finals Section 9

W: 1.6

PL	NAME	YEAR	TEAM	TIME
43.	Pearce, Ashley	FR-1	Louisburg College	26.14
49.	Clopton, Larynn	FR-1	King	26.50
59.	Barber, Rachael	SO-2	Rio Grande	27.18
61.	Bertolini, Isabella	SO-2	Wayne State (Mich.)	27.36
62.	Chernutan, Heather	SR-4	Concord	27.54
64.	Miles, Daijah	FR-1	Louisburg College	27.65
67.	Alexander, Saja	SO-2	Roanoke	27.83

## 200 Meters Finals Section 10

W: 3.0

PL	NAME	YEAR	TEAM	TIME
65.	Shrader, Kiersten	SO-2	Concord	27.71

PL	NAME	YEAR	TEAM	TIME
68.	Ladson, Aniyah	JR-3	Shaw	28.04
69.	Marshall, Natalie	FR-1	Wake Forest	28.21
70.	Branch, Domonique	FR-1	Louisburg College	28.50
71.	Mallory, Maya	JR-3	Gardner-Webb	28.51
72.	Weatherspoon, Jada	SO-2	Wayne State (Mich.)	28.51
74.	McCuaig, Teanna	FR-1	Wayne State (Mich.)	29.13

## 200 Meters Finals Section 11

W: 3.6

PL	NAME	YEAR	TEAM	TIME
57.	Roberts, Tashay	SR-4	Shaw	27.09
63.	Schaub, Emily	FR-1	Oakland	27.56
73.	Rios, Grace	FR-1	Roanoke	28.62
75.	Houser, Kelsey	JR-3	Gardner-Webb	29.15
77.	Torres, Ambar	SO-2	Rio Grande	29.91
78.	Philleo, Kaillee	SO-2	Roanoke	30.58

## Women's 400 Meters Finals

Top↑

PL	NAME	YEAR	TEAM	TIME
1.	Kalawan, Shannon	JR-3	St. Augustine's	54.38 +
2.	Aveni, Brittany	JR-3	Duke	54.83
3.	Crawford, Amanda	JR-3	St. Augustine's	55.76 +
4.	Hoyte, Jaria	FR-1	St. Augustine's	56.28
5.	Sturgis , Cambrea	FR-1	N. Carolina A&T	56.47
6.	Gardner, Chanel	SO-2	Oakland	56.56
7.	Franse, Vicki	JR-3	East Tenn. St.	56.60
8.	Arbogast, Katherine	SR-4	Elon	56.68
9.	Brzozowski, Lauren	SR-4	Elon	56.86
10.	Gbadegesin, Simi	SO-2	Duke	56.99
11.	Porter, Victoria	SO-2	Winston-Salem St.	57.07
12.	Delley, Cydney	SO-2	Wake Forest	57.12

PL	NAME	YEAR	TEAM	TIME
13.	Capehart, Virginia	FR-1	Duke	57.17
14.	Russell, Payton	SO-2	N. Carolina A&T	57.19
15.	Johnson , Sarah	SR-4	Wake Forest	57.44
16.	Eliscar, Johnaida	FR-1	East Tenn. St.	58.72
17.	Hill, Aliyah	SO-2	East Tenn. St.	58.89
18.	Burton, Aaliyah	JR-3	Winston-Salem St.	58.94
19.	McLean, Tamia	SO-2	Winston-Salem St.	58.99
20.	Forrest, Diviana	SO-2	Gardner-Webb	59.05
21.	Neal, Damoni	SO-2	Shaw	59.64
22.	Roberts, Tashay	SR-4	Shaw	59.90
23.	Hall, Kristin	SR-4	North Carolina	1:00.32
24.	Henry , Emilee	SR-4	Concord	1:00.39
25.	Honorable, Neyasha	JR-3	East Tenn. St.	1:00.42
26.	Jackson, Roshae	SR-4	Campbell	1:00.45
27.	Erwin-Sherrod, Nia	SR-4	St. Augustine's	1:00.82
28.	Affes, Yasmine	FR-1	Wayne State (Mich.)	1:00.83
29.	Rumer, Kennedy	SR-4	Wright State	1:02.24
30.	Tackett, Taylor	SO-2	Rio Grande	1:02.37
31.	Nickl, Alexis	SO-2	Wake Forest	1:02.47
32.	Bertolini, Isabella	SO-2	Wayne State (Mich.)	1:02.49
33.	Johnson, Keyona	JR-3	Winston-Salem St.	1:02.72
34.	Curtis, Kenedi	FR-1	N.C. Central	1:03.54
35.	Chernutan, Heather	SR-4	Concord	1:03.70
36.	Ruhlen, Alycea	FR-1	Wright State	1:05.26
37.	McDowell, Jurnae	FR-1	Winston-Salem St.	1:05.83
38.	Lagana, Sophia	FR-1	Wake Forest	1:06.11
39.	Emmerson, Searra	SO-2	Catawba	1:06.45

PL	NAME	YEAR	TEAM	TIME
40.	Wilson, Azari'el	SO-2	Winston-Salem St.	1:07.25
41.	Cullins, Jasmine	FR-1	UNC-Greensboro	1:08.27
42.	Smith, Isis	SO-2	King	1:08.94
43.	Philleo, Kaillee	SO-2	Roanoke	1:11.60
44.	McCormick, Audrey	JR-3	King	1:12.96

#### 400 Meters Finals Section 1

PL	NAME	YEAR	TEAM	TIME
1.	Kalawan, Shannon	JR-3	St. Augustine's	54.38 +
2.	Aveni, Brittany	JR-3	Duke	54.83
3.	Crawford, Amanda	JR-3	St. Augustine's	55.76 +
5.	Sturgis , Cambrea	FR-1	N. Carolina A&T	56.47
9.	Brzozowski, Lauren	SR-4	Elon	56.86
18.	Burton, Aaliyah	JR-3	Winston-Salem St.	58.94

#### 400 Meters Finals Section 2

PL	NAME	YEAR	TEAM	TIME
4.	Hoyte, Jaria	FR-1	St. Augustine's	56.28
6.	Gardner, Chanel	SO-2	Oakland	56.56
8.	Arbogast, Katherine	SR-4	Elon	56.68
11.	Porter, Victoria	SO-2	Winston-Salem St.	57.07
12.	Delley, Cydney	SO-2	Wake Forest	57.12
13.	Capehart, Virginia	FR-1	Duke	57.17
14.	Russell, Payton	SO-2	N. Carolina A&T	57.19

#### 400 Meters Finals Section 3

PL	NAME	YEAR	TEAM	TIME
7.	Franse, Vicki	JR-3	East Tenn. St.	56.60
10.	Gbadegesin, Simi	SO-2	Duke	56.99
15.	Johnson , Sarah	SR-4	Wake Forest	57.44

PL	NAME	YEAR	TEAM	TIME
16.	Eliscar, Johnaida	FR-1	East Tenn. St.	58.72
17.	Hill, Aliyah	SO-2	East Tenn. St.	58.89
19.	McLean, Tamia	SO-2	Winston-Salem St.	58.99
24.	Henry , Emilee	SR-4	Concord	1:00.39
27.	Erwin-Sherrod, Nia	SR-4	St. Augustine's	1:00.82

#### 400 Meters Finals Section 4

PL	NAME	YEAR	TEAM	TIME
20.	Forrest, Diviana	SO-2	Gardner-Webb	59.05
21.	Neal, Damoni	SO-2	Shaw	59.64
23.	Hall, Kristin	SR-4	North Carolina	1:00.32

25.	Honorable, Neyasha	JR-3	East Tenn. St.	1:00.42
26.	Jackson, Roshae	SR-4	Campbell	1:00.45
28.	Affes, Yasmine	FR-1	Wayne State (Mich.)	1:00.83
32.	Bertolini, Isabella	SO-2	Wayne State (Mich.)	1:02.49
33.	Johnson, Keyona	JR-3	Winston-Salem St.	1:02.72

#### 400 Meters Finals Section 5

PL	NAME	YEAR	TEAM	TIME
22.	Roberts, Tashay	SR-4	Shaw	59.90
29.	Rumer, Kennedy	SR-4	Wright State	1:02.24
30.	Tackett, Taylor	SO-2	Rio Grande	1:02.37
31.	Nickl, Alexis	SO-2	Wake Forest	1:02.47
34.	Curtis, Kenedi	FR-1	N.C. Central	1:03.54
35.	Chernutan, Heather	SR-4	Concord	1:03.70
38.	Lagana, Sophia	FR-1	Wake Forest	1:06.11
42.	Smith, Isis	SO-2	King	1:08.94

#### 400 Meters Finals Section 6



PL	NAME	YEAR	TEAM	TIME
36.	<a href="#">Ruhlen, Alycea</a>	FR-1	<a href="#">Wright State</a>	1:05.26
37.	<a href="#">McDowell, Jurnae</a>	FR-1	<a href="#">Winston-Salem St.</a>	1:05.83
39.	<a href="#">Emmerson, Siearra</a>	SO-2	<a href="#">Catawba</a>	1:06.45
40.	<a href="#">Wilson, Azari'el</a>	SO-2	<a href="#">Winston-Salem St.</a>	1:07.25
41.	<a href="#">Cullins, Jasmine</a>	FR-1	<a href="#">UNC-Greensboro</a>	1:08.27
43.	<a href="#">Philleo, Kaillee</a>	SO-2	<a href="#">Roanoke</a>	1:11.60
44.	<a href="#">McCormick, Audrey</a>	JR-3	<a href="#">King</a>	1:12.96

## Women's 800 Meters Finals

[Top↑](#)

PL	NAME	YEAR	TEAM	TIME
1.	<a href="#">Charles, Ericka</a>	Senior	<a href="#">G.W. Express</a>	2:11.39
2.	<a href="#">Barnes, Kristoni</a>	JR-3	<a href="#">N. Carolina A&amp;T</a>	2:12.21
3.	<a href="#">Heinst, Famke</a>	SO-2	<a href="#">High Point</a>	2:12.63
4.	<a href="#">Case, Keaton</a>	FR-1	<a href="#">High Point</a>	2:13.15
5.	<a href="#">Angelopoulos, Victoria</a>	JR-3	<a href="#">Wright State</a>	2:13.20
6.	<a href="#">Bryant, D'Amani</a>	SO-2	<a href="#">Charlotte</a>	2:13.28
7.	<a href="#">Schwarz, Genevieve</a>	FR-1	<a href="#">East Tenn. St.</a>	2:13.58
8.	<a href="#">Jakobs, Franziska</a>	SO-2	<a href="#">High Point</a>	2:14.04
9.	<a href="#">Creary, Monzerad</a>	FR-1	<a href="#">N. Carolina A&amp;T</a>	2:14.70
10.	<a href="#">Feuchtenberger, Heather</a>	SO-2	<a href="#">East Tenn. St.</a>	2:15.45
11.	<a href="#">Butler, G'Jasmyne</a>	JR-3	<a href="#">N. Carolina A&amp;T</a>	2:16.08
12.	<a href="#">Koekemoer, Shanley</a>	FR-1	<a href="#">Campbell</a>	2:16.26
13.	<a href="#">Delaney, Taylor</a>	JR-3	<a href="#">UNC-Greensboro</a>	2:17.72
14.	<a href="#">Means, Shalah</a>	FR-1	<a href="#">N. Carolina A&amp;T</a>	2:19.32
15.	<a href="#">Harper, Camryn</a>	FR-1	<a href="#">High Point</a>	2:19.37
16.	<a href="#">Fields, Florence</a>	JR-3	<a href="#">St. Augustine's</a>	2:19.64
17.	<a href="#">McGee, Josephine</a>	SO-2	<a href="#">UNC-Greensboro</a>	2:21.25
18.	<a href="#">Braman, Lyndsey</a>	SO-2	<a href="#">Wayne State (Mich.)</a>	2:22.02

PL	NAME	YEAR	TEAM	TIME
19.	Shuman, Lauren	SO-2	Wright State	2:23.05
20.	McCarten, Kelley	SO-2	Elon	2:23.57
21.	Bagus, Sydney	SO-2	High Point	2:24.03
22.	Lord, Emily	SO-2	East Tenn. St.	2:24.09
23.	Martin, Camille	JR-3	N. Carolina A&T	2:24.12
24.	Dinger, Charis	JR-3	High Point	2:24.31
25.	Clayton, Lucy	FR-1	High Point	2:24.40
26.	Turlington, Amy	SR-4	Gardner-Webb	2:25.95
27.	Jean-Raymond, Ashley	FR-1	N.C. Central	2:27.27
28.	Owings, Madison	SO-2	UNC-Greensboro	2:28.58
29.	Hairston-Waller, Cajazzalyn	FR-1	N.C. Central	2:29.55
30.	Banks, Miranda	FR-1	Wayne State (Mich.)	2:29.80
31.	Baker, Tessa	JR-3	Wright State	2:30.22
32.	Diehl, Teresa	JR-3	Wayne State (Mich.)	2:30.87
33.	Lair, Stephanie	FR-1	Elon	2:31.50
34.	Wilson, Cory	SR-4	High Point	2:31.57
35.	Basrai, Zavera	Senior	Unattached	2:31.96
36.	Dalton, Ashlyn	SO-2	UNC-Greensboro	2:32.29
37.	Rivera, Kaitlin	JR-3	King	2:32.43
38.	Robinson, Iris	SR-4	St. Augustine's	2:34.31
39.	Barthol, Allison	SO-2	Roanoke	2:35.10
40.	Davis, Meg	FR-1	King	2:35.29
41.	Barton, Kirstin	JR-3	King	2:39.41
42.	Brooks, Ojai	SO-2	Winston-Salem St.	2:40.05
43.	Wells, A'Lexus	SR-4	St. Augustine's	2:40.15
44.	Barrett, Brianna	JR-3	King	2:41.84
45.	Hatch, Maria	SO-2	Emory & Henry	2:42.59

PL	NAME	YEAR	TEAM	TIME
46.	Cullins, Jessica	FR-1	UNC-Greensboro	2:42.94
47.	Fulcher, Christina	FR-1	King	2:43.75
48.	Thomas, Adanna	FR-1	Louisburg College	2:44.41
49.	Joyce, Jenna	Freshman	Unattached	2:44.57
50.	Howe, Grayson	FR-1	King	2:56.01
51.	Haskins, Lia	SO-2	Emory & Henry	3:18.19

### 800 Meters Finals Section 1

PL	NAME	YEAR	TEAM	TIME
1.	Charles, Ericka	Senior	G.W. Express	2:11.39
2.	Barnes, Kristoni	JR-3	N. Carolina A&T	2:12.21
3.	Heinst, Famke	SO-2	High Point	2:12.63
4.	Case, Keaton	FR-1	High Point	2:13.15
5.	Angelopoulos, Victoria	JR-3	Wright State	2:13.20
9.	Creary, Monzerad	FR-1	N. Carolina A&T	2:14.70
11.	Butler, G'Jasmyne	JR-3	N. Carolina A&T	2:16.08
12.	Koekemoer, Shanley	FR-1	Campbell	2:16.26
13.	Delaney, Taylor	JR-3	UNC-Greensboro	2:17.72
14.	Means, Shalah	FR-1	N. Carolina A&T	2:19.32

### 800 Meters Finals Section 2

PL	NAME	YEAR	TEAM	TIME
6.	Bryant, D'Amani	SO-2	Charlotte	2:13.28
7.	Schwarz, Genevieve	FR-1	East Tenn. St.	2:13.58
8.	Jakobs, Franziska	SO-2	High Point	2:14.04
10.	Feuchtenberger, Heather	SO-2	East Tenn. St.	2:15.45
15.	Harper, Camryn	FR-1	High Point	2:19.37
16.	Fields, Florence	JR-3	St. Augustine's	2:19.64
18.	Braman, Lyndsey	SO-2	Wayne State (Mich.)	2:22.02
19.	Shuman, Lauren	SO-2	Wright State	2:23.05

PL	NAME	YEAR	TEAM	TIME
23.	Martin, Camille	JR-3	N. Carolina A&T	2:24.12
24.	Dinger, Charis	JR-3	High Point	2:24.31

### 800 Meters Finals Section 3

PL	NAME	YEAR	TEAM	TIME
17.	McGee, Josephine	SO-2	UNC-Greensboro	2:21.25
20.	McCarten, Kelley	SO-2	Elon	2:23.57
21.	Bagus, Sydney	SO-2	High Point	2:24.03
22.	Lord, Emily	SO-2	East Tenn. St.	2:24.09
25.	Clayton, Lucy	FR-1	High Point	2:24.40
26.	Turlington, Amy	SR-4	Gardner-Webb	2:25.95
30.	Banks, Miranda	FR-1	Wayne State (Mich.)	2:29.80
32.	Diehl, Teresa	JR-3	Wayne State (Mich.)	2:30.87
33.	Lair, Stephanie	FR-1	Elon	2:31.50
34.	Wilson, Cory	SR-4	High Point	2:31.57
35.	Basrai, Zavera	Senior	Unattached	2:31.96
38.	Robinson, Iris	SR-4	St. Augustine's	2:34.31
39.	Barthol, Allison	SO-2	Roanoke	2:35.10
40.	Davis, Meg	FR-1	King	2:35.29
49.	Joyce, Jenna	Freshman	Unattached	2:44.57

### 800 Meters Finals Section 4

PL	NAME	YEAR	TEAM	TIME
27.	Jean-Raymond, Ashley	FR-1	N.C. Central	2:27.27
28.	Owings, Madison	SO-2	UNC-Greensboro	2:28.58
29.	Hairston-Waller, Cajazzalyn	FR-1	N.C. Central	2:29.55
31.	Baker, Tessa	JR-3	Wright State	2:30.22
36.	Dalton, Ashlyn	SO-2	UNC-Greensboro	2:32.29
37.	Rivera, Kaitlin	JR-3	King	2:32.43
41.	Barton, Kirstin	JR-3	King	2:39.41

42. PL	Brooks, Ojai NAME	SO-2 YEAR	Winston-Salem St. TEAM	2:40.05 TIME
43.	Wells, A'Lexus	SR-4	St. Augustine's	2:40.15
44.	Barrett, Brianna	JR-3	King	2:41.84
45.	Hatch, Maria	SO-2	Emory & Henry	2:42.59
46.	Cullins, Jessica	FR-1	UNC-Greensboro	2:42.94
47.	Fulcher, Christina	FR-1	King	2:43.75
48.	Thomas, Adanna	FR-1	Louisburg College	2:44.41
50.	Howe, Grayson	FR-1	King	2:56.01
51.	Haskins, Lia	SO-2	Emory & Henry	3:18.19

## Women's 1500 Meters Finals

Top↑

PL	NAME	YEAR	TEAM	TIME
1.	Smith , Meredith	SR-4	Wake Forest	4:32.22
2.	Heinst, Famke	SO-2	High Point	4:32.62
3.	Wright, Elise	FR-1	Wake Forest	4:35.53
4.	Smith, Chelsea	SR-4	Elon	4:38.82
5.	Angelopoulos, Victoria	JR-3	Wright State	4:39.15
6.	Case, Keaton	FR-1	High Point	4:40.61
7.	Savioz, Natacha	SR-4	Elon	4:41.91
8.	Geis, Zoe	JR-3	High Point	4:46.17
9.	Ungrady, Alyssa	SO-2	Charlotte	4:47.31
10.	Louw, Michaela	JR-3	Campbell	4:48.68
11.	Rodriguez, Madelyn	FR-1	Campbell	4:50.04
12.	Dill, Kassidy	SO-2	UNC-Greensboro	4:50.42
13.	King, Paige	JR-3	Elon	4:50.46
14.	McGee, Josephine	SO-2	UNC-Greensboro	4:52.18
15.	Hellman, Julia	SO-2	High Point	4:52.59
16.	Preeo, Hannah	FR-1	Elon	4:52.82
17.	Ickes, Lindsey	FR-1	High Point	4:54.16
18.	McCaslin, Chandler	FR-1	UNC-Greensboro	4:54.99

PL	NAME	YEAR	TEAM	TIME
19.	Butler, G'Jasmyne	JR-3	N. Carolina A&T	4:56.29
20.	Shaw, Makayla	SO-2	East Tenn. St.	4:56.33
21.	Barnes, Kristoni	JR-3	N. Carolina A&T	4:56.57
22.	Bagus, Sydney	SO-2	High Point	4:56.63
23.	Mohler, Jennifer	Sophomore	Unattached	4:57.13
24.	Fraleigh, Savannah	SO-2	Charlotte	4:57.83
25.	Shuman, Lauren	SO-2	Wright State	4:57.96
26.	Godlock, India	SO-2	UNC-Greensboro	4:58.02
27.	Rovnak, Alina	FR-1	Charlotte	4:58.08
28.	Garcia, Ariana	SO-2	UNC-Greensboro	4:58.84
29.	Clayton, Lucy	FR-1	High Point	5:00.06
30.	Creary, Monzerad	FR-1	N. Carolina A&T	5:00.37
31.	McCarten, Kelley	SO-2	Elon	5:01.05
32.	Harper, Camryn	FR-1	High Point	5:01.13
33.	Means, Shalah	FR-1	N. Carolina A&T	5:01.78
34.	Smith, Emily	JR-3	Elon	5:02.24
35.	Jean-Raymond, Ashley	FR-1	N.C. Central	5:06.39
36.	Baker, Tessa	JR-3	Wright State	5:07.25
37.	Baldwin, Jade	JR-3	Campbell	5:09.01
38.	Adams, Abbie	SR-4	Catawba	5:09.07
39.	Knowles , Bailey	SR-4	Concord	5:10.59
40.	Anderson, Kathryn	FR-1	UNC-Greensboro	5:12.09
41.	Contreras, Kayla	SO-2	UNC-Greensboro	5:12.24
42.	Martin, Camille	JR-3	N. Carolina A&T	5:13.99
43.	Bolstad, Sandra	JR-3	Gardner-Webb	5:15.37
44.	Braman, Lyndsey	SO-2	Wayne State (Mich.)	5:17.78
45.	Thompson, Karleigh	SR-4	Concord	5:19.38

PL	NAME	YEAR	TEAM	TIME
46.	Rivera, Kaitlin	JR-3	King	5:21.80
47.	McManus, Lefler	SO-2	UNC-Greensboro	5:22.23
48.	Dinger, Charis	JR-3	High Point	5:22.41
49.	Roberts, Meredith	FR-1	UNC-Greensboro	5:23.62
50.	Knowles , Kenna	SR-4	Concord	5:24.29
51.	Magnani, Alice	Freshman	NC State TC	5:25.74
52.	Borter , Allison	Freshman	Unattached	5:27.47
53.	Jones, Hannah	JR-3	Gardner-Webb	5:27.56
54.	Hairston-Waller, Cajazzalyn	FR-1	N.C. Central	5:28.65
55.	Kessinger , Kaylin	SR-4	Concord	5:31.43
56.	Tonon, Julie	Senior	Unattached	5:32.59
57.	Hamm, Taylor	SR-4	Concord	5:33.63
58.	Mcguirt, Christina	JR-3	Gardner-Webb	5:35.37
59.	Davis, Meg	FR-1	King	5:36.03
60.	Norton, Kathleen	Freshman	Unattached	5:37.17
61.	Parandhamaia, Faith	FR-1	Gardner-Webb	5:39.39
62.	Efird, Hannah	FR-1	Catawba	5:41.29
63.	Petty, Lexie	SR-4	Catawba	5:41.38
64.	Cummings, Lindsey	SO-2	Concord	5:42.27
65.	White, Julianna	Freshman	Unattached	5:42.30
66.	Johnson, Keyona	JR-3	Winston-Salem St.	5:43.40
67.	Harris, Imperial	FR-1	Louisburg College	5:44.01
68.	Parsons, Briana	FR-1	Concord	5:46.13
69.	Pealstrom, Hannah	SR-4	Shaw	5:46.38
70.	Brooks, Ojai	SO-2	Winston-Salem St.	5:48.68
71.	Kanetzke, Courtney	JR-3	Gardner-Webb	5:49.61
72.	Strachan , Jada	FR-1	Concord	5:55.50

PL	NAME	YEAR	TEAM	TIME
73.	<a href="#">Marshall, Kyla</a>	FR-1	<a href="#">Concord</a>	6:07.35
74.	<a href="#">Vaught, Brittany</a>	FR-1	<a href="#">Concord</a>	6:08.47
75.	<a href="#">Russell, Catrina</a>	SR-4	<a href="#">Concord</a>	6:52.29

### 1500 Meters Finals Section 1

PL	NAME	YEAR	TEAM	TIME
1.	<a href="#">Smith , Meredith</a>	SR-4	<a href="#">Wake Forest</a>	4:32.22
2.	<a href="#">Heinst, Famke</a>	SO-2	<a href="#">High Point</a>	4:32.62
3.	<a href="#">Wright, Elise</a>	FR-1	<a href="#">Wake Forest</a>	4:35.53
4.	<a href="#">Smith, Chelsea</a>	SR-4	<a href="#">Elon</a>	4:38.82
5.	<a href="#">Angelopoulos, Victoria</a>	JR-3	<a href="#">Wright State</a>	4:39.15
6.	<a href="#">Case, Keaton</a>	FR-1	<a href="#">High Point</a>	4:40.61
7.	<a href="#">Savioz, Natacha</a>	SR-4	<a href="#">Elon</a>	4:41.91
16.	<a href="#">Preeo, Hannah</a>	FR-1	<a href="#">Elon</a>	4:52.82
19.	<a href="#">Butler, G'Jasmyne</a>	JR-3	<a href="#">N. Carolina A&amp;T</a>	4:56.29

### 1500 Meters Finals Section 2

PL	NAME	YEAR	TEAM	TIME
8.	<a href="#">Geis, Zoe</a>	JR-3	<a href="#">High Point</a>	4:46.17
9.	<a href="#">Ungrady, Alyssa</a>	SO-2	<a href="#">Charlotte</a>	4:47.31
10.	<a href="#">Louw, Michaela</a>	JR-3	<a href="#">Campbell</a>	4:48.68
13.	<a href="#">King, Paige</a>	JR-3	<a href="#">Elon</a>	4:50.46
18.	<a href="#">McCaslin, Chandler</a>	FR-1	<a href="#">UNC-Greensboro</a>	4:54.99
22.	<a href="#">Bagus, Sydney</a>	SO-2	<a href="#">High Point</a>	4:56.63
23.	<a href="#">Mohler, Jennifer</a>	Sophomore	Unattached	4:57.13
25.	<a href="#">Shuman, Lauren</a>	SO-2	<a href="#">Wright State</a>	4:57.96
28.	<a href="#">Garcia, Ariana</a>	SO-2	<a href="#">UNC-Greensboro</a>	4:58.84
33.	<a href="#">Means, Shalah</a>	FR-1	<a href="#">N. Carolina A&amp;T</a>	5:01.78

### 1500 Meters Finals Section 3



PL	NAME	YEAR	TEAM	TIME
11.	Rodriguez, Madelyn	FR-1	Campbell	4:50.04
12.	Dill, Cassidy	SO-2	UNC-Greensboro	4:50.42
14.	McGee, Josephine	SO-2	UNC-Greensboro	4:52.18
15.	Hellman, Julia	SO-2	High Point	4:52.59
17.	Ickes, Lindsey	FR-1	High Point	4:54.16
21.	Barnes, Kristoni	JR-3	N. Carolina A&T	4:56.57
26.	Godlock, India	SO-2	UNC-Greensboro	4:58.02
27.	Rovnak, Alina	FR-1	Charlotte	4:58.08
30.	Creary, Monzerad	FR-1	N. Carolina A&T	5:00.37
31.	McCarten, Kelley	SO-2	Elon	5:01.05
34.	Smith, Emily	JR-3	Elon	5:02.24
42.	Martin, Camille	JR-3	N. Carolina A&T	5:13.99
48.	Dinger, Charis	JR-3	High Point	5:22.41

#### 1500 Meters Finals Section 4

PL	NAME	YEAR	TEAM	TIME
20.	Shaw, Makayla	SO-2	East Tenn. St.	4:56.33
24.	Frleigh, Savannah	SO-2	Charlotte	4:57.83
29.	Clayton, Lucy	FR-1	High Point	5:00.06
32.	Harper, Camryn	FR-1	High Point	5:01.13
35.	Jean-Raymond, Ashley	FR-1	N.C. Central	5:06.39
36.	Baker, Tessa	JR-3	Wright State	5:07.25
37.	Baldwin, Jade	JR-3	Campbell	5:09.01
38.	Adams, Abbie	SR-4	Catawba	5:09.07
39.	Knowles , Bailey	SR-4	Concord	5:10.59
44.	Braman, Lyndsey	SO-2	Wayne State (Mich.)	5:17.78
45.	Thompson, Karleigh	SR-4	Concord	5:19.38
50.	Knowles , Kenna	SR-4	Concord	5:24.29

53. PL	Jones, Hannah	JR-3	Gardner-Webb	5:27.56
PL	NAME	YEAR	TEAM	TIME

### 1500 Meters Finals Section 5

PL	NAME	YEAR	TEAM	TIME
40.	Anderson, Kathryn	FR-1	UNC-Greensboro	5:12.09
41.	Contreras, Kayla	SO-2	UNC-Greensboro	5:12.24
43.	Bolstad, Sandra	JR-3	Gardner-Webb	5:15.37
46.	Rivera, Kaitlin	JR-3	King	5:21.80
54.	Hairston-Waller, Cajazzalyn	FR-1	N.C. Central	5:28.65
55.	Kessinger , Kaylin	SR-4	Concord	5:31.43
56.	Tonon, Julie	Senior	Unattached	5:32.59
57.	Hamm, Taylor	SR-4	Concord	5:33.63
59.	Davis, Meg	FR-1	King	5:36.03
60.	Norton, Kathleen	Freshman	Unattached	5:37.17
63.	Petty, Lexie	SR-4	Catawba	5:41.38
65.	White, Julianna	Freshman	Unattached	5:42.30
67.	Harris, Imperial	FR-1	Louisburg College	5:44.01

### 1500 Meters Finals Section 6

PL	NAME	YEAR	TEAM	TIME
47.	McManus, Lefler	SO-2	UNC-Greensboro	5:22.23
49.	Roberts, Meredith	FR-1	UNC-Greensboro	5:23.62
51.	Magnani, Alice	Freshman	NC State TC	5:25.74
52.	Borter , Allison	Freshman	Unattached	5:27.47
58.	Mcguirt, Christina	JR-3	Gardner-Webb	5:35.37
61.	Parandhamaia, Faith	FR-1	Gardner-Webb	5:39.39
62.	Efird, Hannah	FR-1	Catawba	5:41.29
64.	Cummings, Lindsey	SO-2	Concord	5:42.27
66.	Johnson, Keyona	JR-3	Winston-Salem St.	5:43.40
68.	Parsons, Briana	FR-1	Concord	5:46.13
69.	Pealstrom, Hannah	SR-4	Shaw	5:46.38

PL	NAME	YEAR	TEAM	TIME
70.	Brooks, Ojai	SO-2	Winston-Salem St.	5:48.68
71.	Kanetzke, Courtney	JR-3	Gardner-Webb	5:49.61
72.	Strachan , Jada	FR-1	Concord	5:55.50
73.	Marshall, Kyla	FR-1	Concord	6:07.35
74.	Vaught, Brittany	FR-1	Concord	6:08.47
75.	Russell, Catrina	SR-4	Concord	6:52.29

## Women's 5000 Meters Finals

Top↑

PL	NAME	YEAR	TEAM	TIME
1.	Nolan, Shelby	JR-3	Wright State	17:16.49
2.	Priu, Katharine	Senior	Unattached	17:23.71
3.	Fitch, Madeline	JR-3	Campbell	17:57.34
4.	Kerr, Courtney	JR-3	High Point	18:14.29
5.	Botha, Lize	JR-3	Campbell	18:20.58
6.	Diehl, Teresa	JR-3	Wayne State (Mich.)	18:24.15
7.	Barton, Kirstin	JR-3	King	18:25.29 🏹
8.	Mercer, Hannah	JR-3	Catawba	19:07.05
9.	Bowen, Ali	SR-4	Campbell	19:13.79
10.	Banks, Miranda	FR-1	Wayne State (Mich.)	19:16.13
11.	Bruce, Lindsay	SO-2	East Tenn. St.	19:17.16
12.	Elminowski, Nikkita	SR-4	Catawba	19:36.86
13.	Verchick, Abby	Senior	Unattached	19:41.17
14.	Sokol, Hannah	SO-2	East Tenn. St.	19:42.17
15.	D'Amelio, Christina	SO-2	Catawba	19:47.39
16.	Thomas, Rebekah	FR-1	King	20:14.85 🏹
17.	Grupp, Erica	Sophomore	Emory & Henry	20:24.38
18.	Fulcher, Christina	FR-1	King	20:27.74 🏹
19.	McGuire , Alette	Sophomore	Emory & Henry	20:33.17
20.	Euler, Hailey	SO-2	Louisburg College	20:47.03

PL	NAME	YEAR	TEAM	TIME
21.	<a href="#">Howe, Grayson</a>	FR-1	<a href="#">King</a>	22:04.94
	<a href="#">Sutherland, Emily</a>	SO-2	<a href="#">King</a>	DNF

## Women's 100 Hurdles Finals

Top↑

PL	NAME	YEAR	TEAM	TIME
1.	<a href="#">Robinson, TeJyrica</a>	JR-3	<a href="#">N. Carolina A&amp;T</a>	13.50
2.	<a href="#">Marsh, Erin</a>	SO-2	<a href="#">Duke</a>	13.82
3.	<a href="#">Hoffman, Lauren</a>	SO-2	<a href="#">Duke</a>	13.98
4.	<a href="#">Maslowski, Teddi</a>		Unattached	14.02
5.	<a href="#">Facey, Nyile</a>	FR-1	<a href="#">High Point</a>	14.18
6.	<a href="#">Covington, Mikięja</a>	FR-1	<a href="#">North Carolina St.</a>	14.31
7.	<a href="#">Chapman, Timara</a>	FR-1	<a href="#">North Carolina St.</a>	14.54
8.	<a href="#">Strauther, Amirah</a>	SO-2	<a href="#">Rio Grande</a>	14.70 * 
9.	<a href="#">McDonald, Aliyah</a>	FR-1	<a href="#">Wayne State (Mich.)</a>	14.88
10.	<a href="#">Wakefield, Issy</a>	FR-1	<a href="#">Duke</a>	14.89
11.	<a href="#">Morrow, Alana</a>	SO-2	<a href="#">Oakland</a>	14.91
12.	<a href="#">Mikesell, Brooklyn</a>	SR-4	<a href="#">Wright State</a>	14.95
13.	<a href="#">Schaub, Emily</a>	FR-1	<a href="#">Oakland</a>	15.03
14.	<a href="#">Mozzochi, Kate</a>	JR-3	<a href="#">Lafayette</a>	15.07
15.	<a href="#">Witherspoon, Aurielle</a>	SO-2	<a href="#">N.C. Central</a>	15.10
16.	<a href="#">McWilliams, Kenydi</a>	SO-2	<a href="#">N.C. Central</a>	15.15
17.	<a href="#">Hale, Nateja</a>	SR-4	<a href="#">N.C. Central</a>	15.22
18.	<a href="#">Kutzer, Kate</a>	SO-2	<a href="#">Duke</a>	15.25
19.	<a href="#">Conway, Khalilah</a>	FR-1	<a href="#">Gardner-Webb</a>	15.27
20.	<a href="#">Coverdill, Hannah</a>	SO-2	<a href="#">Oakland</a>	15.37
21.	<a href="#">Awuruonye, Amaka</a>	JR-3	<a href="#">Charlotte</a>	15.39
22.	<a href="#">Lippert, Lily</a>	FR-1	<a href="#">Roanoke</a>	15.55 + 
23.	<a href="#">Vangieson, Amy</a>	SR-4	<a href="#">Wayne State (Mich.)</a>	15.77

PL	NAME	YEAR	TEAM	TIME
24.	Brown, Mekayla	FR-1	East Tenn. St.	15.89
25.	Rademacher, Olivia	SO-2	Oakland	16.28
26.	Ullmann, Katie	SO-2	Lafayette	16.32
27.	Christian, Whitney	FR-1	King	16.65
28.	Koepfinger, Hannah	FR-1	Roanoke	16.66 +
29.	MacLean, Emily	SO-2	Wright State	22.34
	Marshall, Natalie	FR-1	Wake Forest	DQ
	Stevenson, Deja	JR-3	N.C. Central	DNF
	Gayle, Gabrielle	FR-1	Shaw	DNF

### 100 Hurdles Finals Section 1

W: 0.5

PL	NAME	YEAR	TEAM	TIME
1.	Robinson, TeJyrica	JR-3	N. Carolina A&T	13.50
2.	Marsh, Erin	SO-2	Duke	13.82
4.	Maslowski, Teddi		Unattached	14.02
10.	Wakefield, Issy	FR-1	Duke	14.89

### 100 Hurdles Finals Section 2

W: 0.9

PL	NAME	YEAR	TEAM	TIME
3.	Hoffman, Lauren	SO-2	Duke	13.98
5.	Facey, Nyile	FR-1	High Point	14.18
8.	Strauther, Amirah	SO-2	Rio Grande	14.70 *
9.	McDonald, Aliyah	FR-1	Wayne State (Mich.)	14.88
16.	McWilliams, Kenydi	SO-2	N.C. Central	15.15
17.	Hale, Nateja	SR-4	N.C. Central	15.22
18.	Kutzer, Kate	SO-2	Duke	15.25
	Stevenson, Deja	JR-3	N.C. Central	DNF

### 100 Hurdles Finals Section 3

W: 0.7

PL	NAME	YEAR	TEAM	TIME
----	------	------	------	------

PL	NAME	YEAR	TEAM	TIME
6.	<a href="#">Covington, Mikieja</a>	FR-1	<a href="#">North Carolina St.</a>	14.31
7.	<a href="#">Chapman, Timara</a>	FR-1	<a href="#">North Carolina St.</a>	14.54
11.	<a href="#">Morrow, Alana</a>	SO-2	<a href="#">Oakland</a>	14.91
12.	<a href="#">Mikesell, Brooklyn</a>	SR-4	<a href="#">Wright State</a>	14.95
13.	<a href="#">Schaub, Emily</a>	FR-1	<a href="#">Oakland</a>	15.03
15.	<a href="#">Witherspoon, Aurielle</a>	SO-2	<a href="#">N.C. Central</a>	15.10
21.	<a href="#">Awuruonye, Amaka</a>	JR-3	<a href="#">Charlotte</a>	15.39
24.	<a href="#">Brown, Mekayla</a>	FR-1	<a href="#">East Tenn. St.</a>	15.89

### 100 Hurdles Finals Section 4

W: 2.5

PL	NAME	YEAR	TEAM	TIME
----	------	------	------	------

14.	<a href="#">Mozzochi, Kate</a>	JR-3	<a href="#">Lafayette</a>	15.07
19.	<a href="#">Conway, Khalilah</a>	FR-1	<a href="#">Gardner-Webb</a>	15.27
20.	<a href="#">Coverdill, Hannah</a>	SO-2	<a href="#">Oakland</a>	15.37
22.	<a href="#">Lippert, Lily</a>	FR-1	<a href="#">Roanoke</a>	15.55 +
25.	<a href="#">Rademacher, Olivia</a>	SO-2	<a href="#">Oakland</a>	16.28
26.	<a href="#">Ullmann, Katie</a>	SO-2	<a href="#">Lafayette</a>	16.32
	<a href="#">Marshall, Natalie</a>	FR-1	<a href="#">Wake Forest</a>	DQ

### 100 Hurdles Finals Section 5

W: 2.5

PL	NAME	YEAR	TEAM	TIME
23.	<a href="#">Vangieson, Amy</a>	SR-4	<a href="#">Wayne State (Mich.)</a>	15.77
27.	<a href="#">Christian, Whitney</a>	FR-1	<a href="#">King</a>	16.65
28.	<a href="#">Koepfinger, Hannah</a>	FR-1	<a href="#">Roanoke</a>	16.66 +
29.	<a href="#">MacLean, Emily</a>	SO-2	<a href="#">Wright State</a>	22.34
	<a href="#">Gayle, Gabrielle</a>	FR-1	<a href="#">Shaw</a>	DNF

### Women's 400 Hurdles Finals

Top↑

PL	NAME	YEAR	TEAM	TIME
----	------	------	------	------

PL	NAME	YEAR	TEAM	TIME
1.	Lowe, India	SR-4	Duke	58.60
2.	Hoffman, Lauren	SO-2	Duke	58.94
3.	Laws, Lydia	Senior	Unattached	1:01.98
4.	Florence, Nilaja	FR-1	N. Carolina A&T	1:02.15
5.	Facey, Nyile	FR-1	High Point	1:02.59
6.	Salmon , Paula	FR-1	N. Carolina A&T	1:03.21
7.	Mikesell, Brooklyn	SR-4	Wright State	1:03.50
8.	Witherspoon, Aurielle	SO-2	N.C. Central	1:03.54
9.	Scantlebury, Danielle	FR-1	St. Augustine's	1:05.00
10.	Gallagher, Emma	SR-4	Wake Forest	1:05.02
11.	Henderson, Meagan	SR-4	Elon	1:05.15
12.	Conway, Khalilah	FR-1	Gardner-Webb	1:05.28
13.	Belvin, Alion	FR-1	Wake Forest	1:05.38
14.	Blue, Nascha	SO-2	Campbell	1:05.39
15.	Purvis, Arianna	SO-2	N. Carolina A&T	1:05.41
16.	Lee, Faith	JR-3	Campbell	1:05.82
17.	Morrow, Alana	SO-2	Oakland	1:05.83
18.	Angelopoulos, Sophia	JR-3	Wright State	1:06.13
19.	Geis, Emmy	SR-4	High Point	1:06.29
20.	Wint, Kaydi Ann	JR-3	Shaw	1:06.45
21.	Coverdill, Hannah	SO-2	Oakland	1:06.72
22.	Mozzochi, Kate	JR-3	Lafayette	1:06.73
23.	Rademacher, Olivia	SO-2	Oakland	1:06.82
24.	Smith , Josea	SO-2	Concord	1:07.39
25.	Sparacio, Hannah	JR-3	Gardner-Webb	1:08.56
26.	DiPierdomenico, Tessa	FR-1	Elon	1:09.60
27.	Willingham , Lauren	FR-1	Elon	1:10.24

PL	NAME	YEAR	TEAM	TIME
28.	Griffith, Britney	FR-1	East Tenn. St.	1:10.34
29.	Sullivan, Abalena	FR-1	Rio Grande	1:10.83
30.	Rowe, Qjuanda	SO-2	Winston-Salem St.	1:10.88
31.	Christian, Whitney	FR-1	King	1:11.32
32.	Arthur, Taylor	FR-1	High Point	1:11.35
33.	Phillips, Asia		Unattached	1:11.61
34.	Ward, Madeline	JR-3	Wake Forest	1:11.72
35.	Gillespie, Jasmyn	SR-4	High Point	1:11.78
36.	Faoro, Gia	SO-2	East Tenn. St.	1:11.96
37.	Malette, Brittany	JR-3	Roanoke	1:12.01 +

#### 400 Hurdles Finals Section 1

PL	NAME	YEAR	TEAM	TIME
1.	Lowe, India	SR-4	Duke	58.60
2.	Hoffman, Lauren	SO-2	Duke	58.94
3.	Laws, Lydia	Senior	Unattached	1:01.98
4.	Florence, Nilaja	FR-1	N. Carolina A&T	1:02.15
6.	Salmon , Paula	FR-1	N. Carolina A&T	1:03.21
10.	Gallagher, Emma	SR-4	Wake Forest	1:05.02
19.	Geis, Emmy	SR-4	High Point	1:06.29

#### 400 Hurdles Finals Section 2

PL	NAME	YEAR	TEAM	TIME
5.	Facey, Nyile	FR-1	High Point	1:02.59
7.	Mikesell, Brooklyn	SR-4	Wright State	1:03.50
8.	Witherspoon, Aurielle	SO-2	N.C. Central	1:03.54
11.	Henderson, Meagan	SR-4	Elon	1:05.15
17.	Morrow, Alana	SO-2	Oakland	1:05.83
21.	Coverdill, Hannah	SO-2	Oakland	1:06.72
30.	Rowe, Qjuanda	SO-2	Winston-Salem St.	1:10.88



### 400 Hurdles Finals Section 3

PL	NAME	YEAR	TEAM	TIME
9.	Scantlebury, Danielle	FR-1	St. Augustine's	1:05.00
12.	Conway, Khalilah	FR-1	Gardner-Webb	1:05.28
13.	Belvin, Alion	FR-1	Wake Forest	1:05.38
15.	Purvis, Arianna	SO-2	N. Carolina A&T	1:05.41
18.	Angelopoulos, Sophia	JR-3	Wright State	1:06.13
25.	Sparacio, Hannah	JR-3	Gardner-Webb	1:08.56
27.	Willingham , Lauren	FR-1	Elon	1:10.24
32.	Arthur, Taylor	FR-1	High Point	1:11.35

### 400 Hurdles Finals Section 4

PL	NAME	YEAR	TEAM	TIME
16.	Lee, Faith	JR-3	Campbell	1:05.82
22.	Mozzochi, Kate	JR-3	Lafayette	1:06.73
23.	Rademacher, Olivia	SO-2	Oakland	1:06.82
24.	Smith , Josea	SO-2	Concord	1:07.39
33.	Phillips, Asia		Unattached	1:11.61
35.	Gillespie, Jasmyn	SR-4	High Point	1:11.78

### 400 Hurdles Finals Section 5

PL	NAME	YEAR	TEAM	TIME
14.	Blue, Nascha	SO-2	Campbell	1:05.39
26.	DiPierdomenico, Tessa	FR-1	Elon	1:09.60
28.	Griffith, Britney	FR-1	East Tenn. St.	1:10.34
29.	Sullivan, Abalena	FR-1	Rio Grande	1:10.83
34.	Ward, Madeline	JR-3	Wake Forest	1:11.72
36.	Faoro, Gia	SO-2	East Tenn. St.	1:11.96

### 400 Hurdles Finals Section 6

PL	NAME	YEAR	TEAM	TIME

PL	NAME	YEAR	TEAM	TIME
30.	Wint, Kaydi Ann	JR-2	Shaw	1:06.45
31.	Christian, Whitney	FR-1	King	1:11.32
37.	Mallette, Brittany	JR-3	Roanoke	1:12.01 +

## Women's 2000 Steeplechase Finals

Top↑

PL	NAME	YEAR	TEAM	TIME
1.	Swepson, Victoria		Unattached	7:41.67
2.	Rock, Angelica		Unattached	7:51.87
3.	Gillespie, Frances		Unattached	8:15.06
4.	Walker, Madison	Junior	Unattached	8:19.27
5.	McManus, Pierson		Unattached	8:28.13
6.	Efird, Rachel		Unattached	8:40.71
7.	Wicklin, Rebecca		Unattached	8:45.05
8.	Mabe, Abigail		Unattached	8:45.63
9.	Comeskey, Caroline		Unattached	9:01.70
10.	Connick, Amy		Unattached	10:06.39

## Women's 3000 Steeplechase Finals

Top↑

PL	NAME	YEAR	TEAM	TIME
1.	Brown, Taylor	JR-3	Charlotte	11:04.18
2.	Brumfield, Hailey	SR-4	Wright State	11:04.99
3.	Kearns, Molly	JR-3	Wright State	11:24.71
4.	Jakobs, Franziska	SO-2	High Point	11:31.44
5.	Halsey, Abigail	SO-2	Wright State	11:58.26
6.	Ward, Tiffany	JR-3	Wright State	12:12.18
7.	Reutinger, Bailey	Sophomore	Unattached	12:17.88
8.	Lynch, Lauren	SO-2	Elon	12:32.83
9.	Mattson, Alexis	SO-2	Roanoke	13:11.70 +
10.	Cury, Luisa	SO-2	Shaw	13:54.89

## Women's 4 x 100 Relay Finals

Top↑

PL	TEAM	ATHLETES	TIME
1.	North Carolina	Nicole Barnes, Peighton Simmons, Anna Keefer, Katlin Sherman	45.55
2.	Duke	Domonique Panton, India Lowe, Kelcie Simmons, Natalie Simmons	46.70
3.	East Tenn. St.	Mekayla Brown, Lamisha Simmons, Starr Graham, Kiana Davis	47.04
4.	Winston-Salem St.	Cierra Thompson, Victoria Porter, Taylor Henderson, Ma'Kyia Gayden	47.83
5.	Elon	Jordan Haywood, Alexandra Tudor, Moira O'Malley, Lauren Brzozowski	48.63
6.	Concord	Autumn Thomas, Emilee Henry, Josea Smith, Kiersten Shrader	49.25
7.	Roanoke	Savannah Gheen, Quiana Mosley, Alison Moreau, Quinn Harlan	51.27
	North Carolina St.	Janel Pate, Gabriele Cunningham, McKenzie Long, Kyla Wright	DQ
	Catawba	Kierra McNeill, Bryannah Smith-Cunningha, Maddie Bohannon, Akeena Maxwell	DNF

#### 4 x 100 Relay Finals Section 1

PL	TEAM	ATHLETES	TIME
1.	North Carolina	Barnes, Simmons, Keefer, Sherman	45.55
2.	Duke	Panton, Lowe, Simmons, Simmons	46.70
3.	East Tenn. St.	Brown, Simmons, Graham, Davis	47.04
4.	Winston-Salem St.	Thompson, Porter, Henderson, Gayden	47.83
	North Carolina St.	Pate, Cunningham, Long, Wright	DQ

#### 4 x 100 Relay Finals Section 2

PL	TEAM	ATHLETES	TIME
5.	Elon	Haywood, Tudor, O'Malley, Brzozowski	48.63
6.	Concord	Thomas, Henry, Smith, Shrader	49.25
7.	Roanoke	Gheen, Mosley, Moreau, Harlan	51.27
	Catawba	McNeill, Smith-Cunningha, Bohannon, Maxwell	DNF

#### Women's 4 x 400 Relay Finals

Top↑

PL	TEAM	SQUAD	ATHLETES	TIME
----	------	-------	----------	------

PL	TEAM	SQUAD	ATHLETES	TIME
1.	St. Augustine's	A	Jaria Hoyte, Tashoy Blake, Nia Erwin-Sherrod, Davia Smith	3:49.20
2.	Elon	A	Katherine Arbogast, Meagan Henderson, Tessa DiPierdomenico, Lauren Brzozowski	3:52.79
3.	East Tenn. St.	A	Vicki Franse, Kiana Davis, Lamisha Simmons, Johnaida Eliscar	3:54.52
4.	North Carolina St.	A	Gabriele Cunningham, Janel Pate, Alexis Postell, Nia Judkins	3:55.37
5.	High Point	A	Taylor Arthur, Leah Bolden, Keaton Case, Nyile Facey	3:56.72
6.	Wake Forest	A	Cydney Delley, Grace Hofferber, Alion Belvin, Sarah Johnson	3:59.94
7.	Winston-Salem St.	A	Tamia McLean, Aaliyah Burton, Taylor Henderson, Victoria Porter	4:01.67
8.	East Tenn. St.	B	Aliyah Hill, Neyasha Honorable, Britney Griffith, Gia Faoro	4:02.08
9.	Campbell	A	Jenae Dorsey, Roshae Jackson, Shanley Koekemoer, Jullia Morris	4:03.82
10.	Concord	A	Taylor Hamm, Emilee Henry, Jada Strachan, Josea Smith	4:04.49
11.	Gardner-Webb	A	Khalilah Conway, Hannah Sparacio, Hannah Jones, Diviana Forrest	4:06.90
12.	Wake Forest	B	Emma Gallagher, Sophia Lagana, Madeline Ward, Alexis Nickl	4:11.14
13.	High Point	C	Jasmyn Gillespie, Lucy Clayton, Cory Wilson, Charis Dinger	4:16.59
14.	High Point	D	Julia Hellman, Lindsey Ickes, Courtney Kerr, Zoe Geis	4:20.76
15.	Winston-Salem St.	B	Taylor Henderson, Qjuanda Rowe, Keyona Johnson, Jurnae McDowell	4:27.49
16.	King	A	Whitney Christian, Meg Davis, Audrey McCormick, Kaitlin Rivera	4:34.33
17.	Concord	B	Heather Chernutan, Autumn Thomas, Kiersten Shrader, Carlie Musick	4:37.36
	North Carolina	A	McKinley McNeill, Maiah Walker, Dorriann Coleman, Peighton Simmons	DNF
	Winston-Salem St.	C	Ojai Brooks, Keyona Johnson, Kameron Skeen, Azari'el Wilson	DNF

PL	TEAM	SQUAD	ATHLETES	TIME
	High Point	B	Emmy Geis, Franziska Jakobs, Camryn Harper, Famke Heinst	DNF

#### 4 x 400 Relay Finals Section 1

PL	TEAM	ATHLETES	TIME
1.	St. Augustine's	Hoyte, Blake, Erwin-Sherrod, Smith	3:49.20
2.	Elon	Arbogast, Henderson, DiPierdomenico, Brzozowski	3:52.79 
3.	East Tenn. St.	Franse, Davis, Simmons, Eliscar	3:54.52
4.	North Carolina St.	Cunningham, Pate, Postell, Judkins	3:55.37
6.	Wake Forest	Delley, Hofferber, Belvin, Johnson	3:59.94
7.	Winston-Salem St.	McLean, Burton, Henderson, Porter	4:01.67
9.	Campbell	Dorsey, Jackson, Koekemoer, Morris	4:03.82
	North Carolina	McNeill, Walker, Coleman, Simmons	DNF

#### 4 x 400 Relay Finals Section 2

PL	TEAM	ATHLETES	TIME
5.	High Point	Arthur, Bolden, Case, Facey	3:56.72
8.	East Tenn. St. (B)	Hill, Honorable, Griffith, Faoro	4:02.08
10.	Concord	Hamm, Henry, Strachan, Smith	4:04.49
11.	Gardner-Webb	Conway, Sparacio, Jones, Forrest	4:06.90
12.	Wake Forest (B)	Gallagher, Lagana, Ward, Nickl	4:11.14
15.	Winston-Salem St. (B)	Henderson, Rowe, Johnson, McDowell	4:27.49
	Winston-Salem St. (C)	Brooks, Johnson, Skeen, Wilson	DNF
	High Point (B)	Geis, Jakobs, Harper, Heinst	DNF

#### 4 x 400 Relay Finals Section 3

PL	TEAM	ATHLETES	TIME
13.	High Point (C)	Gillespie, Clayton, Wilson, Dinger	4:16.59
14.	High Point (D)	Hellman, Ickes, Kerr, Geis	4:20.76
16.	King	Christian, Davis, McCormick, Rivera	4:34.33

PL	TEAM	ATHLETES	TIME
17.	Concord (B)	Chernutan, Thomas, Shrader, Musick	4:37.36

Women's High Jump Finals

Top↑

PL	NAME	YEAR	TEAM	MARK	CONV
1.	Greene, Nicole	JR-3	North Carolina	1.82m	5' 11.5"
	1.51 PPP 1.56 PPP 1.61 PPP 1.66 PPP 1.71 O 1.76 O 1.79 XO 1.82 O 1.84 XXX				
2.	Martin, Cassie	JR-3	Duke	1.71m	5' 7.25"
	1.51 PPP 1.56 O 1.61 O 1.66 O 1.71 XXO 1.76 XXX				
3.	Reddick, Nazah	SO-2	N. Carolina A&T	1.66m	5' 5.25"
	1.51 PPP 1.56 PPP 1.61 PPP 1.66 XXO 1.71 XXX				
4.	Blue, Sydney	SR-4	Charlotte	1.61m	5' 3.25"
	1.51 PPP 1.56 O 1.61 O 1.66 XXX				
5.	Awuruonye, Amaka	JR-3	Charlotte	1.61m	5' 3.25"
	1.51 PPP 1.56 XO 1.61 O 1.66 XXX				
6.	O'Malley, Moira	SO-2	Elon	1.61m	5' 3.25"
	1.51 PPP 1.56 XXO 1.61 O 1.66 XXX				
7.	Brown, Jordyn	SR-4	Charlotte	1.61m	5' 3.25"
	1.51 PPP 1.56 O 1.61 XXO 1.66 XXX				
8.	Wakefield, Issy	FR-1	Duke	1.56m	5' 1.25"
	1.51 O 1.56 O 1.61 XXX				
9.	Jander, Tracy	JR-3	Duke	1.56m	5' 1.25"
	1.51 O 1.56 XO 1.61 XXX				
10.	Ullmann, Katie	SO-2	Lafayette	1.56m	5' 1.25"
	1.51 O 1.56 XXO 1.61 XXX				
10.	Murphy, Morgan	SO-2	Wayne State (Mich.)	1.56m	5' 1.25"
	1.51 O 1.56 XXO 1.61 XXX				

PL	NAME	YEAR	TEAM	MARK	CONV
12.	Burke, Melody	JR-3	Elon	1.56m	5' 1.25"
1.51 XO	1.56 XXO	1.61 XXX			
	Kutzer, Kate	SO-2	Duke	NH	
1.51 XXX					
	Nebrich, Mary	FR-1	North Carolina	NH	
1.51 XXX					
	Davis, Krysteena	SR-4	Oakland	NH	
1.51 XXX					

Women's High Jump Finals
Top↑

PL	NAME	YEAR	TEAM	MARK	CONV
1.	Hall, Hannah	FR-1	Oakland	1.61m	5' 3.25"
1.41 PPP	1.46 PPP	1.51 XO	1.55 O	1.61 XXO	1.64 XXX
2.	Bunting, Maci	SO-2	Charlotte	1.55m	5' 1"
1.41 PPP	1.46 PPP	1.51 O	1.55 O	1.61 XXX	
3.	Moreau, Alison	SO-2	Roanoke	1.51m +	4' 11.5"
1.41 O	1.46 O	1.51 O	1.55 XXX		
3.	Brown, Mekayla	FR-1	East Tenn. St.	1.51m	4' 11.5"
1.41 O	1.46 O	1.51 O	1.55 XXX		
5.	Schaub, Emily	FR-1	Oakland	1.51m	4' 11.5"
1.41 PPP	1.46 XO	1.51 O	1.55 XXX		
6.	Berndsen, Rachel	JR-3	High Point	1.51m	4' 11.5"
1.41 XO	1.46 XXO	1.51 O	1.55 XXX		
7.	Ryan , Gabrielle	FR-1	N. Carolina A&T	1.51m	4' 11.5"
1.41 O	1.46 O	1.51 XO	1.55 XXX		
8.	Padgett, Madison	SO-2	Roanoke	1.41m	4' 7.5"

PL	NAME	YEAR	TEAM	MARK	CONV
1.41 O	1.46 XXX				
	Aull, Lara	SR-4	Wright State	NH	
1.41 XXX					
	MacLean, Emily	SO-2	Wright State	NH	
1.41 XXX					
	McCuaig, Teanna	FR-1	Wayne State (Mich.)	NH	
1.41 XXX					
	Brown, Tatiana	FR-1	Wright State	NH	
1.41 XXX					

## Women's Pole Vault Finals

Top↑

PL	NAME	YEAR	TEAM	MARK	CONV
1.	Lane, Maura	Senior	Unattached	3.61m	11' 10"
2.91 PPP	3.11 O	3.31 PPP	3.46 XO	3.61 XO	3.76 XXX
2.	Roeder, Elaina	FR-1	Wake Forest	3.61m	11' 10"
2.91 PPP	3.11 O	3.31 XXO	3.46 XXO	3.61 XXO	3.76 XXX
3.	Davies, Maddie	Freshman	Unattached	3.46m	11' 4.25"
2.91 O	3.11 O	3.31 O	3.46 O	3.61 XXX	
4.	Amsberry, Skyela	Junior	Unattached	3.46m	11' 4.25"
2.91 O	3.11 O	3.31 XO	3.46 O	3.61 XXX	
5.	Schmidtgen, Louise	FR-1	Gardner-Webb	3.46m	11' 4.25"
2.91 O	3.11 O	3.31 O	3.46 XO	3.61 XXX	
6.	Roberts , Jayne	JR-3	N. Carolina A&T	3.46m	11' 4.25"
2.91 PPP	3.11 O	3.31 XO	3.46 XO	3.61 XXX	



PL	NAME	YEAR	TEAM	MARK	CONV
7.	Brunick, McKenna	Junior	Unattached	3.46m	11' 4.25"
2.91 PPP	3.11 PPP	3.31 PPP	3.46 XXO	3.61 XXX	
8.	Karabas, Nicole	SR-4	Elon	3.46m	11' 4.25"
2.91 PPP	3.11 PPP	3.31 XO	3.46 XXO	3.61 XXX	
9.	Zucker, Hadley	Junior	Unattached	3.31m	10' 10.25"
2.91 PPP	3.11 XXO	3.31 O	3.46 XXX		
10.	Arrington , Alexandra Grace	Senior	Unattached	3.11m	10' 2.5"
2.91 O	3.11 O	3.31 XXX			
10.	Ungrady, Alexandria	JR-3	Charlotte	3.11m	10' 2.5"
2.91 PPP	3.11 O	3.31 XXX			
10.	Doyle, Haley	JR-3	High Point	3.11m	10' 2.5"
2.91 O	3.11 O	3.31 XXX			
10.	Baxter, Lindsey	JR-3	Roanoke	3.11m +	10' 2.5"
2.91 PPP	3.11 O	3.31 XXX			
10.	Hill, Ana	Senior	Unattached	3.11m	10' 2.5"
2.91 PPP	3.11 O	3.31 XXX			
10.	Richardson, Ally	Junior	Unattached	3.11m	10' 2.5"
2.91 PPP	3.11 O	3.31 XXX			
10.	Zadroga , Amy	SO-2	Carson-Newman	3.11m	10' 2.5"
2.91 PPP	3.11 O	3.31 XXX			
17.	Campbell, Miranda	Senior	Rocket Man Pole Vault	3.11m	10' 2.5"
2.91 O	3.11 XO	3.31 XXX			
17.	Goecki, Gabrielle	FR-1	Campbell	3.11m	10' 2.5"

PL	NAME	YEAR	TEAM	MARK	CONV
2.91 PPP	3.11 XO	3.31 XXX			
19.	Trotto, Claire	SO-2	Roanoke	3.11m +	10' 2.5"
2.91 O	3.11 XXO	3.31 XXX			
20.	Smith, Jacquelyn	JR-3	Wright State	2.91m	9' 6.5"
2.91 O	3.11 XXX				
21.	Smith, Sophia	Senior	Unattached	2.91m	9' 6.5"
2.91 XO	3.11 XXX				
21.	Tester, Louise	SO-2	Roanoke	2.91m +	9' 6.5"
2.91 XO	3.11 XXX				
23.	Cass, Danielle	SO-2	High Point	2.91m	9' 6.5"
2.91 XXO	3.11 XXX				
	Newman, Olivia	FR-1	Roanoke	NH	
2.91 XXX					
	Hehmeyer , Blythe	FR-1	Elon	NH	
3.31 XXX					
	Smith, Alexa	JR-3	Elon	NH	
2.91 XXX					

## Women's Pole Vault Finals

Top↑

PL	NAME	YEAR	TEAM	MARK	CONV	
1.	Kempski, Tesia	SR-4	Wake Forest	4.01m	13' 1.75"	
3.21 PPP	3.41 PPP	3.56 O	3.71 O	3.86 O	4.01 XO	4.11 XXX
2.	Elliott, Nathalie	SO-2	High Point	4.01m	13' 1.75"	
3.21 PPP	3.41 PPP	3.56 PPP	3.71 O	3.86 O	4.01 XXO	4.11 XXX
2.	Porter, Emerson	SO-2	North Carolina	4.01m	13' 1.75"	

PL	NAME					YEAR	TEAM	MARK	CONV
3.21 PPP	3.41 PPP	3.56 PPP	3.71 O	3.86 O	4.01 XXO	4.11 XXX			
4.	Horn, Mackenzie					FR-1	High Point	3.86m	12' 8"
3.21 PPP	3.41 O	3.56 XO	3.71 O	3.86 O	4.01 XXX				
5.	Sheppard, Nati					SR-4	Duke	3.86m	12' 8"
3.21 PPP	3.41 PPP	3.56 PPP	3.71 O	3.86 XO	4.01 XXX				
6.	Horn, Sydney					Junior	Unattached	3.71m	12' 2"
3.21 PPP	3.41 O	3.56 O	3.71 O	3.86 XXX					
6.	Felts, Riley					FR-1	Charlotte	3.71m	12' 2"
3.21 O	3.41 O	3.56 O	3.71 O	3.86 XXX					
8.	Heckman, Maria					SR-4	Wright State	3.56m	11' 8"
3.21 PPP	3.41 O	3.56 O	3.71 XXX						
8.	Brown, Sarah					Junior	Unattached	3.56m	11' 8"
3.21 O	3.41 O	3.56 O	3.71 XXX						
8.	Deutsch, Darby					SO-2	Wake Forest	3.56m	11' 8"
3.21 O	3.41 O	3.56 O	3.71 XXX						
11.	Keys, Jessica					SO-2	High Point	3.56m	11' 8"
3.21 PPP	3.41 O	3.56 XO	3.71 XXX						
12.	Kane, Olivia					JR-3	Oakland	3.56m	11' 8"
3.21 PPP	3.41 O	3.56 XXO	3.71 XXX						
13.	Sastre, Karin					Senior	Unattached	3.41m	11' 2.25"
3.21 O	3.41 O	3.56 XXX							
13.	Hall, Elise					Senior	Unattached	3.41m	11' 2.25"
3.21 O	3.41 O	3.56 XXX							
15.	Berndsen, Rachel					JR-3	High Point	3.41m	11' 2.25"
3.21 O	3.41 XO	3.56 XXX							

PL	NAME	YEAR	TEAM	MARK	CONV
	<a href="#">Arbiv, Becky</a>	SO-2	<a href="#">Duke</a>	NH	
3.56 XXX					
	<a href="#">Absher, Lindsay</a>	Senior	Unattached	NH	
3.56 XXX					
	<a href="#">Bennett, Ellie</a>	SR-4	<a href="#">Elon</a>	NH	
3.21 XXX					

**Women's Long Jump Finals**

Top↑

PL	NAME	YEAR	TEAM	MARK	CONV
1.	<a href="#">Tudor, Alexandra</a>	FR-1	<a href="#">Elon</a>	5.79m 	19' 0"
	5.65m (2.7)   FOUL (+0.0)   FOUL (+0.0)   FOUL (+0.0)   5.42m (-4.1)   5.79m (3.4)				
2.	<a href="#">Shoates, Nyambi</a>	SR-4	<a href="#">East Tenn. St.</a>	5.62m	18' 5.25"
	FOUL (+0.0)   FOUL (+0.0)   5.47m (2.2)   5.47m (-0.6)   5.32m (-1.3)   5.62m (1.6)				
3.	<a href="#">Jordan, Jade</a>	SO-2	<a href="#">Charlotte</a>	5.61m	18' 5"
	5.61m (-1.5)   FOUL (+0.0)   FOUL (+0.0)   5.41m (-2.7)   FOUL (+0.0)   FOUL (+0.0)				
4.	<a href="#">Spivey, Carlecia</a>	SR-4	<a href="#">Charlotte</a>	5.57m	18' 3.25"
	5.40m (1.0)   5.33m (-0.1)   5.07m (-4.5)   5.31m (-1.4)   FOUL (+0.0)   5.57m (0.5)				
5.	<a href="#">Sanders, Paige</a>	FR-1	<a href="#">Oakland</a>	5.48m	17' 11.75"
	FOUL (+0.0)   5.33m (1.1)   FOUL (+0.0)   4.65m (-1.6)   5.48m (2.2)   5.35m (0.1)				
6.	<a href="#">White, McKayla</a>	FR-1	<a href="#">Catawba</a>	5.39m	17' 8.25"
	FOUL (+0.0)   5.36m (-0.2)   5.39m (1.9)   FOUL (+0.0)   FOUL (+0.0)   5.28m (-1.2)				
7.	<a href="#">Seabrook, Kiana</a>	SR-4	<a href="#">N.C. Central</a>	5.39m	17' 8.25"
	FOUL (+0.0)   FOUL (+0.0)   5.39m (-1.0)   FOUL (+0.0)   5.24m (-1.2)   5.19m (-0.7)				
8.	<a href="#">Eliscar, Johnaida</a>	FR-1	<a href="#">East Tenn. St.</a>	5.38m	17' 8"
	5.30m (-1.4)   5.38m (-0.3)   FOUL (+0.0)   5.15m (-1.0)   5.02m (-4.5)   5.04m (-4.7)				
9.	<a href="#">Rowell, Desirae</a>	SR-4	<a href="#">Charlotte</a>	5.31m	17' 5.25"
	5.31m (2.5)   5.03m (-2.3)   5.17m (-1.7)   4.81m (-2.7)   5.17m (-0.1)   5.21m (-1.6)				
10.	<a href="#">Awuruonye, Amaka</a>	JR-3	<a href="#">Charlotte</a>	5.30m	17' 4.75"

PL	NAME	YEAR	TEAM	MARK	CONV
	4.66m (-1.1) 5.30m (1.4) 5.15m (-0.5)				
11.	Burke, Melody	JR-3	Elon	5.29m	17' 4.25"
	FOUL (+0.0) 5.29m (1.6) 5.00m (-0.4)				
12.	Johnson, Royce	SO-2	N. Carolina A&T	5.28m	17' 4"
	FOUL (+0.0) 5.24m (2.0) 5.28m (-1.5)				
13.	McCray, Bailey	FR-1	Charlotte	5.26m	17' 3.25"
	4.85m (0.2) 4.90m (-1.3) 5.26m				
14.	Weathers, Torri	JR-3	Charlotte	5.23m	17' 2"
	5.10m (-1.4) 5.23m (-0.6) 5.15m (-1.7)				
15.	Robinson, Chanavier	JR-3	Rio Grande	5.19m	17' 0.5"
	5.00m (-2.6) FOUL (+0.0) 5.19m (-1.8)				
16.	Schaub, Emily	FR-1	Oakland	5.11m	16' 9.25"
	5.11m (-3.5) FOUL (+0.0) 5.10m (-1.2)				
17.	Robertson, Shakalya	FR-1	Catawba	5.11m	16' 9.25"
	FOUL (+0.0) 5.11m (-0.1) 5.00m (1.4)				
18.	Toppin, Anisa	SR-4	N. Carolina A&T	5.10m	16' 8.75"
	4.96m (0.3) FOUL (+0.0) 5.10m (-2.0)				
19.	Ullmann, Katie	SO-2	Lafayette	5.07m	16' 7.75"
	5.07m (0.5) 4.94m (-0.7) 4.99m (-2.2)				
20.	Neal, Damoni	SO-2	Shaw	4.99m	16' 4.5"
	4.99m (-1.3) FOUL (+0.0) FOUL (+0.0)				
21.	Reid, Deja	SO-2	Campbell	4.98m	16' 4.25"
	FOUL (+0.0) 4.98m (-1.8) 4.78m (1.8)				
22.	Vangieson, Amy	SR-4	Wayne State (Mich.)	4.93m	16' 2.25"
	4.93m (-2.1) 4.87m (-0.5) 4.92m (0.5)				
23.	Walker, Briana	FR-1	Oakland	4.89m	16' 0.5"
	FOUL (+0.0) 4.89m (-4.0) FOUL (+0.0)				

PL	NAME	YEAR	TEAM	MARK	CONV
24.	<a href="#">Brown, Tatiana</a>	FR-1	<a href="#">Wright State</a>	4.80m	15' 9"
4.79m (-1.3) 4.45m (-0.6) 4.80m (0.6)					
25.	<a href="#">Fisher, Destinee</a>	SO-2	<a href="#">N.C. Central</a>	4.77m	15' 7.75"
4.67m (+0.0) 4.55m (2.4) 4.77m (2.7)					
26.	<a href="#">Weatherspoon, Jada</a>	SO-2	<a href="#">Wayne State (Mich.)</a>	4.72m	15' 6"
4.72m (0.3) 4.44m (-1.0) 4.19m (-1.5)					
27.	<a href="#">McCuaig, Teanna</a>	FR-1	<a href="#">Wayne State (Mich.)</a>	4.71m	15' 5.5"
4.57m (-1.1) 4.71m (-1.3) 4.64m (-1.5)					
28.	<a href="#">Ryman, Brooke</a>	FR-1	<a href="#">Roanoke</a>	4.65m	15' 3.25"
FOUL (+0.0) 4.65m (-1.5) FOUL (+0.0)					
29.	<a href="#">Christian, Whitney</a>	FR-1	<a href="#">King</a>	4.63m	15' 2.25"
4.62m (-2.7) FOUL (+0.0) 4.63m (-1.6)					
30.	<a href="#">Davis, Krysteena</a>	SR-4	<a href="#">Oakland</a>	4.62m	15' 2"
4.62m (-1.2) FOUL (+0.0) FOUL (+0.0)					
31.	<a href="#">Musick , Carlie</a>	SO-2	<a href="#">Concord</a>	4.46m	14' 7.75"
FOUL (+0.0) FOUL (+0.0) 4.46m (-0.1)					
32.	<a href="#">Rademacher, Olivia</a>	SO-2	<a href="#">Oakland</a>	4.40m	14' 5.25"
FOUL (+0.0) FOUL (+0.0) 4.40m (1.9)					
33.	<a href="#">Gheen, Savannah</a>	FR-1	<a href="#">Roanoke</a>	4.31m	14' 1.75"
4.31m (-0.1) 4.15m (-1.4) FOUL (+0.0)					
34.	<a href="#">Rios, Grace</a>	FR-1	<a href="#">Roanoke</a>	4.04m	13' 3.25"
FOUL (+0.0) 4.04m (-1.6) FOUL (+0.0)					
35.	<a href="#">Clopton, Larynn</a>	FR-1	<a href="#">King</a>	3.82m	12' 6.5"
3.82m (-0.7) FOUL (+0.0) PASS (+0.0)					
	<a href="#">McFadden, Amani</a>	SR-4	<a href="#">King</a>	FOUL	
FOUL (+0.0) FOUL (+0.0) FOUL (+0.0)					
	<a href="#">Stevenson, Deja</a>	JR-3	<a href="#">N.C. Central</a>	FOUL	

PL	NAME	YEAR	TEAM	MARK	CONV
	FOUL (+0.0)   FOUL (+0.0)   FOUL (+0.0)				
	Dorsey, Jenae	FR-1	Campbell	FOUL	
	FOUL (+0.0)   FOUL (+0.0)   FOUL (+0.0)				
	Robertson, Keila	SO-2	N.C. Central	FOUL	
	FOUL (+0.0)   FOUL (+0.0)   FOUL (+0.0)				
	King, Elyse	SO-2	Elon	FOUL	
	FOUL (+0.0)   FOUL (+0.0)   FOUL (+0.0)				
	Parcells, Taylor	SR-4	Charlotte	FOUL	
	FOUL (+0.0)   FOUL (+0.0)   FOUL (+0.0)				

### Long Jump Finals Flight 1

PL	NAME	YEAR	TEAM	MARK
13.	McCray, Bailey	FR-1	Charlotte	5.26m
24.	Brown, Tatiana	FR-1	Wright State	4.80m
25.	Fisher, Destinee	SO-2	N.C. Central	4.77m
27.	McCuaig, Teanna	FR-1	Wayne State (Mich.)	4.71m
28.	Ryman, Brooke	FR-1	Roanoke	4.65m
29.	Christian, Whitney	FR-1	King	4.63m
30.	Davis, Krysteena	SR-4	Oakland	4.62m
32.	Rademacher, Olivia	SO-2	Oakland	4.40m
33.	Gheen, Savannah	FR-1	Roanoke	4.31m
34.	Rios, Grace	FR-1	Roanoke	4.04m
	McFadden, Amani	SR-4	King	FOUL

### Long Jump Finals Flight 2

PL	NAME	YEAR	TEAM	MARK
6.	White, MeKayla	FR-1	Catawba	5.39m
8.	Eliscar, Johnaida	FR-1	East Tenn. St.	5.38m
10.	Awuruonye, Amaka	JR-3	Charlotte	5.30m
15.	Robinson, Chanavier	JR-3	Rio Grande	5.19m

PL	NAME	YEAR	TEAM	MARK
16.	Schaub, Emily	FR-1	Oakland	5.11m
17.	Robertson, Shakalya	FR-1	Catawba	5.11m
19.	Ullmann, Katie	SO-2	Lafayette	5.07m
20.	Neal, Damoni	SO-2	Shaw	4.99m
21.	Reid, Deja	SO-2	Campbell	4.98m
22.	Vangieson, Amy	SR-4	Wayne State (Mich.)	4.93m
23.	Walker, Briana	FR-1	Oakland	4.89m
26.	Weatherspoon, Jada	SO-2	Wayne State (Mich.)	4.72m
31.	Musick, Carlie	SO-2	Concord	4.46m
35.	Clopton, Larynn	FR-1	King	3.82m
	Robertson, Keila	SO-2	N.C. Central	FOUL
	King, Elyse	SO-2	Elon	FOUL

	Parcells, Taylor	SR-4	Charlotte	FOUL
--	------------------	------	-----------	------

### Long Jump Finals Flight 3

PL	NAME	YEAR	TEAM	MARK
1.	Tudor, Alexandra	FR-1	Elon	5.79m 
2.	Shoates, Nyambi	SR-4	East Tenn. St.	5.62m
3.	Jordan, Jade	SO-2	Charlotte	5.61m
4.	Spivey, Carlecia	SR-4	Charlotte	5.57m
5.	Sanders, Paige	FR-1	Oakland	5.48m
7.	Seabrook, Kiana	SR-4	N.C. Central	5.39m
9.	Rowell, Desirae	SR-4	Charlotte	5.31m
11.	Burke, Melody	JR-3	Elon	5.29m
12.	Johnson, Royce	SO-2	N. Carolina A&T	5.28m
14.	Weathers, Torri	JR-3	Charlotte	5.23m
18.	Toppin, Anisa	SR-4	N. Carolina A&T	5.10m



PL	NAME	YEAR	TEAM	MARK
	<a href="#">Stevenson, Deja</a>	JR-3	<a href="#">N.C. Central</a>	FOUL
	<a href="#">Dorsey, Jenae</a>	FR-1	<a href="#">Campbell</a>	FOUL

Women's Triple Jump Finals

Top↑

PL	NAME	YEAR	TEAM	MARK	CONV
1.	<a href="#">Isles, Brianna</a>	JR-3	<a href="#">North Carolina</a>	11.97m	39' 3.25"
FOUL (+0.0) 11.75m (1.3) 11.66m (0.7) 11.13m (-0.4) 11.97m (1.0) 11.71m (1.9)					
2.	<a href="#">Robertson, Keila</a>	SO-2	<a href="#">N.C. Central</a>	11.84m	38' 10.25"
11.04m 11.60m (1.5) FOUL (+0.0) FOUL (+0.0) FOUL (+0.0) 11.84m (2.1)					
3.	<a href="#">Anderson, Madison</a>	FR-1	<a href="#">Charlotte</a>	11.77m	38' 7.5"
FOUL (+0.0) 11.75m (+0.0) 11.77m (0.8) 11.08m (-1.5) 11.66m (0.5) 11.75m (5.3)					
4.	<a href="#">Jordan, Jade</a>	SO-2	<a href="#">Charlotte</a>	11.65m	38' 2.75"
11.48m FOUL (+0.0) FOUL (+0.0) FOUL (+0.0) FOUL (+0.0) 11.65m (2.0)					
5.	<a href="#">Hill, Aliyah</a>	SO-2	<a href="#">East Tenn. St.</a>	11.63m	38' 2"
11.28m 11.00m 11.54m (1.8) 11.43m (1.9) 11.63m (1.6) FOUL (+0.0)					
6.	<a href="#">Shoates, Nyambi</a>	SR-4	<a href="#">East Tenn. St.</a>	11.52m	37' 9.5"
11.51m (+0.0) 11.23m (2.5) 11.28m (2.7) 11.20m (0.7) FOUL (+0.0) 11.52m (1.1)					
7.	<a href="#">Tudor, Alexandra</a>	FR-1	<a href="#">Elon</a>	11.49m	37' 8.5"
11.49m FOUL (+0.0) 11.43m (1.1) 11.00m (0.2) PASS (+0.0) PASS (+0.0)					
8.	<a href="#">Peterson, Paige</a>	SO-2	<a href="#">East Tenn. St.</a>	11.48m	37' 8"
FOUL (+0.0) 11.48m 10.64m (-0.7) FOUL (+0.0) 11.21m (1.2) FOUL (+0.0)					
9.	<a href="#">McNair, Kalynn</a>	FR-1	<a href="#">Charlotte</a>	11.37m	37' 3.75"
FOUL (+0.0) 11.37m (0.9) 11.33m (0.3) 11.36m (1.2) 10.09m (0.8) 11.08m (0.8)					
10.	<a href="#">Stevenson, Deja</a>	JR-3	<a href="#">N.C. Central</a>	11.31m	37' 1.25"
FOUL (+0.0) 11.31m (1.8) FOUL (+0.0)					
11.	<a href="#">King, Elyse</a>	SO-2	<a href="#">Elon</a>	11.23m	36' 10.25"
11.23m (1.3) FOUL (+0.0) FOUL (+0.0)					
12.	<a href="#">Dorsey, Jenae</a>	FR-1	<a href="#">Campbell</a>	11.00m	36' 1.25"

PL	NAME	YEAR	TEAM	MARK	CONV
	FOUL (+0.0) 11.00m FOUL (+0.0)				
13.	White, MeKayla	FR-1	Catawba	10.84m	35' 6.75"
	PASS (+0.0) FOUL (+0.0) 10.84m (1.9)				
14.	Burke, Melody	JR-3	Elon	10.63m	34' 10.5"
	FOUL (+0.0) 10.63m 10.61m (0.7)				
15.	Robertson, Shakalya	FR-1	Catawba	10.50m	34' 5.5"
	10.50m (-0.7) 10.50m (-0.3) FOUL (+0.0)				
16.	Wells, A'Lexus	SR-4	St. Augustine's	10.29m	33' 9.25"
	10.29m (+0.0) FOUL (+0.0) 10.16m (1.6)				
17.	Clopton, Larynn	FR-1	King	9.98m	32' 9"
	FOUL (+0.0) 9.98m (1.0) PASS (+0.0)				
18.	Ryman, Brooke	FR-1	Roanoke	9.96m	32' 8.25"
	FOUL (+0.0) 9.96m (0.3) PASS (+0.0)				
	Koepfinger, Hannah	FR-1	Roanoke	FOUL	
	FOUL (+0.0) FOUL (+0.0) PASS (+0.0)				
	Gheen, Savannah	FR-1	Roanoke	FOUL	
	FOUL (+0.0) FOUL (+0.0) PASS (+0.0)				
	Musick , Carlie	SO-2	Concord	FOUL	
	FOUL (+0.0) FOUL (+0.0) FOUL (+0.0)				
	Vangieson, Amy	SR-4	Wayne State (Mich.)	FOUL	
	FOUL (+0.0) FOUL (+0.0) FOUL (+0.0)				
	Murphy, Morgan	SO-2	Wayne State (Mich.)	FOUL	
	FOUL (+0.0) FOUL (+0.0) FOUL (+0.0)				
	McFadden, Amani	SR-4	King	FOUL	
	FOUL (+0.0) FOUL (+0.0) FOUL (+0.0)				
	Megginson, Tamiyah	FR-1	Louisburg College	FOUL	
	FOUL (+0.0) FOUL (+0.0) FOUL (+0.0)				

PL	NAME	YEAR	TEAM	MARK	CONV
	Ferguson, Taelor	SO-2	N.C. Central	FOUL	
FOUL (+0.0) FOUL (+0.0) FOUL (+0.0)					
	Johnson, Royce	SO-2	N. Carolina A&T	FOUL	
FOUL (+0.0) FOUL (+0.0) PASS (+0.0)					

### Triple Jump Finals Flight 1

PL	NAME	YEAR	TEAM	MARK
6.	Shoates, Nyambi	SR-4	East Tenn. St.	11.52m
11.	King, Elyse	SO-2	Elon	11.23m
15.	Robertson, Shakalya	FR-1	Catawba	10.50m
16.	Wells, A'Lexus	SR-4	St. Augustine's	10.29m
17.	Clopton, Larynn	FR-1	King	9.98m
18.	Ryman, Brooke	FR-1	Roanoke	9.96m
	Koepfinger, Hannah	FR-1	Roanoke	FOUL
	Gheen, Savannah	FR-1	Roanoke	FOUL
	Musick, Carlie	SO-2	Concord	FOUL
	Vangieson, Amy	SR-4	Wayne State (Mich.)	FOUL
	Murphy, Morgan	SO-2	Wayne State (Mich.)	FOUL
	McFadden, Amani	SR-4	King	FOUL
	Megginson, Tamiyah	FR-1	Louisburg College	FOUL

### Triple Jump Finals Flight 2

PL	NAME	YEAR	TEAM	MARK
1.	Isles, Brianna	JR-3	North Carolina	11.97m
2.	Robertson, Keila	SO-2	N.C. Central	11.84m
3.	Anderson, Madison	FR-1	Charlotte	11.77m
4.	Jordan, Jade	SO-2	Charlotte	11.65m
5.	Hill, Aliyah	SO-2	East Tenn. St.	11.63m
7.	Tudor, Alexandra	FR-1	Elon	11.49m
8.	Peterson, Paige	SO-2	East Tenn. St.	11.48m

PL	NAME	YEAR	TEAM	MARK
9.	<a href="#">McNair, Kalynn</a>	FR-1	<a href="#">Charlotte</a>	11.37m
10.	<a href="#">Stevenson, Deja</a>	JR-3	<a href="#">N.C. Central</a>	11.31m
12.	<a href="#">Dorsey, Jenae</a>	FR-1	<a href="#">Campbell</a>	11.00m
13.	<a href="#">White, McKayla</a>	FR-1	<a href="#">Catawba</a>	10.84m
14.	<a href="#">Burke, Melody</a>	JR-3	<a href="#">Elon</a>	10.63m
	<a href="#">Ferguson, Taelor</a>	SO-2	<a href="#">N.C. Central</a>	FOUL
	<a href="#">Johnson, Royce</a>	SO-2	<a href="#">N. Carolina A&amp;T</a>	FOUL

**Women's Shot Put Finals**
Top↑

PL	NAME	YEAR	TEAM	MARK	CONV
1.	<a href="#">Edokobi, Ozioma</a>	SR-4	<a href="#">Charlotte</a>	14.95m	49' 0.75"
	14.95m	FOUL	FOUL	FOUL	FOUL
2.	<a href="#">James, Loren</a>	SO-2	<a href="#">N. Carolina A&amp;T</a>	14.25m	46' 9"
	12.64m	13.33m	12.95m	FOUL	13.55m
3.	<a href="#">Lynch, Janese</a>	SO-2	<a href="#">Wake Forest</a>	13.97m	45' 10"
	13.83m	13.70m	FOUL	FOUL	13.97m
4.	<a href="#">Hicks, Alva</a>	SR-4	<a href="#">Wake Forest</a>	13.30m	43' 7.75"
	13.30m	FOUL	FOUL	FOUL	12.17m
5.	<a href="#">Whitley, Candice</a>	SO-2	<a href="#">Charlotte</a>	12.76m	41' 10.5"
	FOUL	12.23m	12.63m	12.76m	FOUL
6.	<a href="#">Jenkins, Jasmine</a>	FR-1	<a href="#">Charlotte</a>	12.59m	41' 3.75"
	FOUL	FOUL	12.41m	12.42m	FOUL
7.	<a href="#">Wade, Taliyah</a>	FR-1	<a href="#">Gardner-Webb</a>	12.23m	40' 1.5"
	12.23m	11.29m	FOUL	11.69m	FOUL
8.	<a href="#">Calascione, Jennifer</a>	SR-4	<a href="#">Roanoke</a>	12.20m +	40' 0.5"
	11.70m	11.71m	12.05m	FOUL	12.20m
9.	<a href="#">Collins, Kathleen</a>	FR-1	<a href="#">Elon</a>	11.90m	39' 0.5"
	FOUL	11.90m	FOUL	FOUL	FOUL
10.	<a href="#">Harris, Laquel</a>	JR-3	<a href="#">Shaw</a>	11.89m	39' 0.25"

PL	NAME	YEAR	TEAM	MARK	CONV
	11.89m	FOUL	FOUL		
11.	Finch, Jaden	SO-2	East Tenn. St.	11.88m	38' 11.75"
	9.90m	11.58m	11.88m		
12.	Buxton, Symphony	SO-2	East Tenn. St.	11.74m	38' 6.25"
	11.74m	FOUL	FOUL		
13.	Bradsher, Charlotte	SO-2	Elon	11.39m	37' 4.5"
	11.39m	FOUL	FOUL		
14.	Barney, Olivia	SO-2	Lafayette	11.28m	37' 0.25"
	11.28m	11.21m	10.70m		
15.	Stephens, Hannah	FR-1	N.C. Central	11.04m	36' 2.75"
	10.14m	11.04m	FOUL		
16.	Aull, Lara	SR-4	Wright State	10.82m	35' 6"
	10.82m	10.36m	10.11m		
17.	Nielsen, Brittany	FR-1	King	10.72m 🦟	35' 2"
	10.63m	10.63m	10.72m		
18.	Swepson, Candace	FR-1	Catawba	10.37m	34' 0.25"
	9.96m	10.37m	FOUL		
19.	Bobbitt, Beyonce	FR-1	Rio Grande	10.32m	33' 10.25"
	10.19m	FOUL	10.32m		
20.	Long, Tatyana	FR-1	Catawba	10.12m	33' 2.5"
	10.07m	9.86m	10.12m		
21.	Hall, Dianthony	SO-2	N.C. Central	10.05m	32' 11.75"
	10.05m	FOUL	FOUL		
22.	Ortiz, Danielle	FR-1	Catawba	9.75m	32' 0"
	9.14m	FOUL	9.75m		
23.	Lamond, Toni	FR-1	High Point	9.66m	31' 8.5"
	9.66m	9.26m	9.54m		

PL	NAME	YEAR	TEAM	MARK	CONV
24.	Fletcher, Amari	JR-3	Shaw	9.01m	29' 6.75"
	9.01m	FOUL	FOUL		
25.	Bell, Jhalisa	SO-2	Catawba	8.88m	29' 1.75"
	8.88m	8.79m	8.56m		
26.	Mueller, Heidi	SO-2	Catawba	8.66m	28' 5"
	8.66m	8.40m	8.30m		
27.	Seeberg, Natalie	JR-3	Rio Grande	8.37m	27' 5.5"
	FOUL	8.37m	FOUL		
28.	Fisher, Destinee	SO-2	N.C. Central	7.84m	25' 8.75"
	7.84m	ND	ND		
29.	Hale, Nateja	SR-4	N.C. Central	7.81m	25' 7.5"
	7.81m	ND	ND		
30.	Bacon, Tierra	SR-4	Shaw	7.62m	25' 0"
	7.62m	ND	ND		
31.	Miller, Ashley	JR-3	King	7.59m	24' 11"
	FOUL	7.59m	ND		
32.	Stevenson, Deja	JR-3	N.C. Central	7.14m	23' 5.25"
	FOUL	FOUL	7.14m		
33.	MacLean, Emily	SO-2	Wright State	6.95m	22' 9.75"
	ND	6.95m	ND		
	Dawson, Chanel	FR-1	Wake Forest	FOUL	
	FOUL	FOUL	FOUL		
	Barthelmes, Skylar	JR-3	Elon	FOUL	
	FOUL	FOUL	FOUL		
	Blaire, Cailen	JR-3	Gardner-Webb	FOUL	
	FOUL	FOUL	FOUL		

## Shot Put Finals Flight 1

PL	NAME	YEAR	TEAM	MARK
20.	Long, Tatyana	FR-1	Catawba	10.12m
22.	Ortiz, Danielle	FR-1	Catawba	9.75m
23.	Lamond, Toni	FR-1	High Point	9.66m
24.	Fletcher, Amari	JR-3	Shaw	9.01m
25.	Bell, Jhalisa	SO-2	Catawba	8.88m
26.	Mueller, Heidi	SO-2	Catawba	8.66m
27.	Seeberg, Natalie	JR-3	Rio Grande	8.37m
28.	Fisher, Destinee	SO-2	N.C. Central	7.84m
29.	Hale, Nateja	SR-4	N.C. Central	7.81m
30.	Bacon, Tierra	SR-4	Shaw	7.62m
31.	Miller, Ashley	JR-3	King	7.59m
32.	Stevenson, Deja	JR-3	N.C. Central	7.14m
33.	MacLean, Emily	SO-2	Wright State	6.95m

### Shot Put Finals Flight 2


PL	NAME	YEAR	TEAM	MARK
9.	Collins, Kathleen	FR-1	Elon	11.90m
13.	Bradsher, Charlotte	SO-2	Elon	11.39m
14.	Barney, Olivia	SO-2	Lafayette	11.28m
15.	Stephens, Hannah	FR-1	N.C. Central	11.04m
16.	Aull, Lara	SR-4	Wright State	10.82m
17.	Nielsen, Brittany	FR-1	King	10.72m 🐞
18.	Swepson, Candace	FR-1	Catawba	10.37m
19.	Bobbitt, Beyonce	FR-1	Rio Grande	10.32m
21.	Hall, Dianthony	SO-2	N.C. Central	10.05m
	Blaire, Cailen	JR-3	Gardner-Webb	FOUL

### Shot Put Finals Flight 3

PL	NAME	YEAR	TEAM	MARK
1.	Edokobi, Ozioma	SR-4	Charlotte	14.95m
2.	James, Loren	SO-2	N. Carolina A&T	14.25m
3.	Lynch, Janese	SO-2	Wake Forest	13.97m
4.	Hicks, Alva	SR-4	Wake Forest	13.30m
5.	Whitley, Candice	SO-2	Charlotte	12.76m
6.	Jenkins, Jasmine	FR-1	Charlotte	12.59m
7.	Wade, Taliyah	FR-1	Gardner-Webb	12.23m
8.	Calascione, Jennifer	SR-4	Roanoke	12.20m 
10.	Harris, Laquel	JR-3	Shaw	11.89m
11.	Finch, Jaden	SO-2	East Tenn. St.	11.88m
12.	Buxton, Symphony	SO-2	East Tenn. St.	11.74m
	Dawson, Chanel	FR-1	Wake Forest	FOUL
	Barthelmes, Skylar	JR-3	Elon	FOUL

Women's Discus Finals

Top↑

PL	NAME	YEAR	TEAM	MARK	CONV
1.	Hames, Bryanna		Unattached	49.20m	161' 5"
	FOUL 46.76m 45.91m FOUL 49.20m 47.18m				
2.	Collins, Kathleen	FR-1	Elon	47.07m 	154' 5"
	FOUL 44.58m 43.22m 42.81m 47.07m FOUL				
3.	Marshall, Patience	FR-1	Campbell	44.88m	147' 3"
	44.88m 43.04m 42.63m 42.36m FOUL 44.59m				
4.	Edokobi, Ozioma	SR-4	Charlotte	44.58m	146' 3"
	44.58m 42.26m FOUL FOUL FOUL FOUL				
5.	Kiszenia, Nicole	SR-4	North Carolina	41.71m	136' 10"
	37.83m 41.71m FOUL 37.61m FOUL 38.35m				
6.	Bobbitt, Beyonce	FR-1	Rio Grande	40.70m	133' 6"
	37.22m 40.70m FOUL PASS PASS PASS				



PL	NAME	YEAR	TEAM	MARK	CONV
7.	<a href="#">James, Loren</a>	SO-2	<a href="#">N. Carolina A&amp;T</a>	40.53m	133' 0"
	FOUL 40.53m FOUL 39.74m FOUL FOUL				
8.	<a href="#">Gaudin, Grace</a>	FR-1	<a href="#">North Carolina St.</a>	40.23m	132' 0"
	FOUL 38.97m 40.23m				
9.	<a href="#">Cyriax, Gabriell</a>	SO-2	<a href="#">Oakland</a>	39.92m	131' 0"
	39.92m 35.58m FOUL				
10.	<a href="#">Calascione, Jennifer</a>	SR-4	<a href="#">Roanoke</a>	39.68m +	130' 2"
	38.78m 38.27m 39.68m				
11.	<a href="#">McGoogan, Kaitlin</a>	Senior	Unattached	39.28m	128' 10"
	FOUL FOUL 39.28m				
12.	<a href="#">Dankert, Jenna</a>	FR-1	<a href="#">Campbell</a>	38.89m	127' 7"
	FOUL 34.97m 38.89m				
13.	<a href="#">Barthelmes, Skylar</a>	JR-3	<a href="#">Elon</a>	38.34m	125' 9"
	38.34m 37.36m FOUL				
14.	<a href="#">Dawson, Chanel</a>	FR-1	<a href="#">Wake Forest</a>	38.29m	125' 7"
	FOUL FOUL 38.29m				
15.	<a href="#">Finch, Jaden</a>	SO-2	<a href="#">East Tenn. St.</a>	37.80m	124' 0"
	FOUL 36.97m 37.80m				
16.	<a href="#">Barney, Olivia</a>	SO-2	<a href="#">Lafayette</a>	37.50m	123' 0"
	FOUL 33.27m 37.50m				
17.	<a href="#">Swepson, Candace</a>	FR-1	<a href="#">Catawba</a>	36.44m	119' 7"
	34.07m 36.44m FOUL				
18.	<a href="#">Hicks, Alva</a>	SR-4	<a href="#">Wake Forest</a>	36.29m	119' 1"
	FOUL FOUL 36.29m				
19.	<a href="#">Blaire, Cailen</a>	JR-3	<a href="#">Gardner-Webb</a>	35.81m	117' 6"
	33.14m 35.81m FOUL				
20.	<a href="#">Flowers, Kaleigh</a>	FR-1	<a href="#">Wayne State (Mich.)</a>	35.59m	116' 9"

PL	NAME	YEAR	TEAM	MARK	CONV
	FOUL 35.59m 34.66m				
21.	Warren, Atlantis	SO-2	East Tenn. St.	34.65m	113' 8"
	FOUL 33.44m 34.65m				
22.	Bradsher, Charlotte	SO-2	Elon	34.54m	113' 4"
	34.54m 33.34m FOUL				
23.	Buxton, Symphony	SO-2	East Tenn. St.	34.40m	112' 10"
	34.40m FOUL FOUL				
24.	Jean-Jules, Jayna	JR-3	Roanoke	33.47m +	109' 10"
	31.61m 32.00m 33.47m				
25.	Sale, Madelyn	FR-1	Roanoke	33.45m +	109' 9"
	33.45m FOUL 29.72m				
26.	Taylor, Ashley	SO-2	Winston-Salem St.	33.30m	109' 3"
	FOUL 33.30m 33.26m				
27.	Miller, Ashley	JR-3	King	33.07m 🦋	108' 6"
	32.38m 31.00m 33.07m				
28.	Moughrabi, Nicole	SR-4	Roanoke	31.16m +	102' 3"
	FOUL 31.16m FOUL				
29.	Kurdziel, Tracy	JR-3	Lafayette	30.95m	101' 6"
	30.95m 29.24m 28.82m				
30.	Cope, Autumn	SO-2	Elon	30.82m	101' 1"
	FOUL 28.22m 30.82m				
31.	Hall, Dianthony	SO-2	N.C. Central	30.75m	100' 11"
	30.75m 29.15m FOUL				
32.	Wade, Taliyah	FR-1	Gardner-Webb	30.65m	100' 7"
	FOUL FOUL 30.65m				
33.	Ortiz, Danielle	FR-1	Catawba	29.79m	97' 9"
	FOUL 29.79m 27.97m				

PL	NAME	YEAR	TEAM	MARK	CONV
34.	Jones, Alexis	SR-4	Winston-Salem St.	29.38m	96' 5"
	29.38m	FOUL	27.43m		
35.	Moore, Mary	SR-4	Oakland	28.45m	93' 4"
	28.26m	28.45m	FOUL		
36.	Miller, Samantha	FR-1	Rio Grande	28.31m	92' 10"
	FOUL	FOUL	28.31m		
37.	Long, Tatyana	FR-1	Catawba	28.03m	91' 11"
	FOUL	28.03m	FOUL		
38.	Seeberg, Natalie	JR-3	Rio Grande	27.14m	89' 0"
	27.14m	FOUL	FOUL		
39.	Nielsen, Brittany	FR-1	King	27.04m	88' 8"
	FOUL	FOUL	27.04m		
	Lynch, Janese	SO-2	Wake Forest	FOUL	
	FOUL	FOUL	FOUL		
	Whitley, Candice	SO-2	Charlotte	FOUL	
	FOUL	FOUL	FOUL		
	Strazdite, Kristine	FR-1	Elon	FOUL	
	FOUL	FOUL	FOUL		
	Harris, Laquel	JR-3	Shaw	FOUL	
	FOUL	FOUL	FOUL		
	Brown, Jasmine	SO-2	Campbell	FOUL	
	FOUL	FOUL	FOUL		
	Bell, Jhalisa	SO-2	Catawba	FOUL	
	FOUL	FOUL	FOUL		
	Lamond, Toni	FR-1	High Point	FOUL	
	FOUL	FOUL	FOUL		
	Stephens, Hannah	FR-1	N.C. Central	FOUL	

PL	NAME	YEAR	TEAM	MARK	CONV
FOUL	FOUL	FOUL			
	Mueller, Heidi	SO-2	Catawba	FOUL	
FOUL	FOUL	FOUL			
	Simmons, Lamisha	SR-4	East Tenn. St.	FOUL	
FOUL	FOUL	FOUL			

### Discus Finals Flight 1

PL	NAME	YEAR	TEAM	MARK
17.	Swepson, Candace	FR-1	Catawba	36.44m
22.	Bradsher, Charlotte	SO-2	Elon	34.54m
25.	Sale, Madelyn	FR-1	Roanoke	33.45m +
27.	Miller, Ashley	JR-3	King	33.07m 🐜
31.	Hall, Dianthony	SO-2	N.C. Central	30.75m
33.	Ortiz, Danielle	FR-1	Catawba	29.79m
34.	Jones, Alexis	SR-4	Winston-Salem St.	29.38m
36.	Miller, Samantha	FR-1	Rio Grande	28.31m
37.	Long, Tatyana	FR-1	Catawba	28.03m
39.	Nielsen, Brittany	FR-1	King	27.04m
	Brown, Jasmine	SO-2	Campbell	FOUL
	Bell, Jhalisa	SO-2	Catawba	FOUL
	Lamond, Toni	FR-1	High Point	FOUL
	Stephens, Hannah	FR-1	N.C. Central	FOUL
	Mueller, Heidi	SO-2	Catawba	FOUL

### Discus Finals Flight 2

PL	NAME	YEAR	TEAM	MARK
8.	Gaudin, Grace	FR-1	North Carolina St.	40.23m
12.	Dankert, Jenna	FR-1	Campbell	38.89m
19.	Blaire, Cailen	JR-3	Gardner-Webb	35.81m
20.	Flowers, Kaleigh	FR-1	Wayne State (Mich.)	35.59m

PL	NAME	YEAR	TEAM	MARK
21.	Warren, Atlantis	SO-2	East Tenn. St.	34.65m
23.	Buxton, Symphony	SO-2	East Tenn. St.	34.40m
24.	Jean-Jules, Jayna	JR-3	Roanoke	33.47m +
26.	Taylor, Ashley	SO-2	Winston-Salem St.	33.30m
28.	Moughrabi, Nicole	SR-4	Roanoke	31.16m +
29.	Kurdziel, Tracy	JR-3	Lafayette	30.95m
30.	Cope, Autumn	SO-2	Elon	30.82m
32.	Wade, Taliyah	FR-1	Gardner-Webb	30.65m
35.	Moore, Mary	SR-4	Oakland	28.45m
38.	Seeberg, Natalie	JR-3	Rio Grande	27.14m

### Discus Finals Flight 3

PL	NAME	YEAR	TEAM	MARK
2.	Collins, Kathleen	FR-1	Elon	47.07m 
5.	Kiszenia, Nicole	SR-4	North Carolina	41.71m
6.	Bobbitt, Beyonce	FR-1	Rio Grande	40.70m
7.	James, Loren	SO-2	N. Carolina A&T	40.53m
9.	Cyriax, Gabriell	SO-2	Oakland	39.92m
10.	Calascione, Jennifer	SR-4	Roanoke	39.68m +
14.	Dawson, Chanel	FR-1	Wake Forest	38.29m
15.	Finch, Jaden	SO-2	East Tenn. St.	37.80m
16.	Barney, Olivia	SO-2	Lafayette	37.50m
	Simmons, Lamisha	SR-4	East Tenn. St.	FOUL

### Discus Finals Flight 4

PL	NAME	YEAR	TEAM	MARK
1.	Hames, Bryanna		Unattached	49.20m
3.	Marshall, Patience	FR-1	Campbell	44.88m
4.	Edokobi, Ozioma	SR-4	Charlotte	44.58m
11.	McGoogan, Kaitlin	Senior	Unattached	39.28m

13. PL	<a href="#">Barthelmes, Skylar</a> NAME	JR-3 YEAR	<a href="#">Elon</a> TEAM	38.34m MARK
18.	<a href="#">Hicks, Alva</a>	SR-4	<a href="#">Wake Forest</a>	36.29m
	<a href="#">Lynch, Janese</a>	SO-2	<a href="#">Wake Forest</a>	FOUL
	<a href="#">Whitley, Candice</a>	SO-2	<a href="#">Charlotte</a>	FOUL
	<a href="#">Strazdite, Kristine</a>	FR-1	<a href="#">Elon</a>	FOUL
	<a href="#">Harris, Laquel</a>	JR-3	<a href="#">Shaw</a>	FOUL

Women's Hammer Finals

Top↑

PL	NAME	YEAR	TEAM	MARK	CONV
1.	IGAUNE, LAURA		Unattached	67.57m	221' 8"
	67.57m   FOUL   67.39m   67.44m   65.98m   65.87m				
2.	<a href="#">Shippee, Jillian</a>	SO-2	<a href="#">North Carolina</a>	63.77m	209' 3"
	FOUL   63.42m   61.50m   62.46m   63.77m   FOUL				
3.	<a href="#">Vukajlovic, Stefani</a>	SR-4	<a href="#">Duke</a>	62.73m	205' 10"
	58.17m   60.89m   FOUL   58.97m   58.67m   62.73m				
4.	<a href="#">Akbarizadeh, Natasha</a>	SR-4	<a href="#">Gardner-Webb</a>	59.88m	196' 5"
	59.88m   58.48m   FOUL   FOUL   FOUL   FOUL				
5.	<a href="#">Cooke, Alexandria</a>	SR-4	<a href="#">North Carolina</a>	58.30m	191' 3"
	58.30m   58.07m   FOUL   55.86m   FOUL   57.13m				
6.	<a href="#">Jakelijic, Petra</a>	JR-3	<a href="#">Gardner-Webb</a>	56.15m	184' 3"
	54.06m   55.13m   56.15m   55.38m   FOUL   55.70m				
7.	<a href="#">Hicks, Alva</a>	SR-4	<a href="#">Wake Forest</a>	55.85m	183' 3"
	FOUL   54.21m   55.14m   55.85m   54.83m   FOUL				
8.	<a href="#">Whitley, Candice</a>	SO-2	<a href="#">Charlotte</a>	51.52m	169' 0"
	35.10m   47.17m   50.14m   FOUL   FOUL   51.52m				
9.	<a href="#">Cook, Megan</a>	FR-1	<a href="#">Charlotte</a>	49.98m	164' 0"
	43.79m   FOUL   49.98m   45.38m   FOUL   47.81m				
10.	<a href="#">Cyriax, Gabriell</a>	SO-2	<a href="#">Oakland</a>	49.58m	162' 8"
	49.58m   38.70m   49.19m				

PL	NAME	YEAR	TEAM	MARK	CONV
11.	Hayden, Margaret	Senior	Unattached	47.86m	157' 0"
	FOUL 44.06m 47.86m				
12.	McGoogan, Kaitlin	Senior	Unattached	47.79m	156' 9"
	41.73m 47.79m FOUL				
13.	James, Loren	SO-2	N. Carolina A&T	46.87m	153' 9"
	43.17m 44.43m 46.87m				
14.	Bradsher, Charlotte	SO-2	Elon	46.12m	151' 4"
	46.12m FOUL 45.35m				
15.	Barney, Olivia	SO-2	Lafayette	45.88m	150' 6"
	44.82m 43.37m 45.88m				
16.	Vester, Caitlyn	SO-2	Campbell	45.27m	148' 6"
	43.35m 45.27m 44.80m				
17.	Gaudin, Grace	FR-1	North Carolina St.	45.04m	147' 9"
	45.04m FOUL FOUL				
18.	Blaire, Cailen	JR-3	Gardner-Webb	44.80m	147' 0"
	43.57m 44.80m FOUL				
19.	Jean-Jules, Jayna	JR-3	Roanoke	44.57m +	146' 3"
	FOUL 43.44m 44.57m				
20.	Strazdite, Kristine	FR-1	Elon	44.43m	145' 9"
	42.11m 37.27m 44.43m				
21.	Jenkins, Jasmine	FR-1	Charlotte	44.14m	144' 10"
	41.47m 44.14m 41.60m				
22.	Buxton, Symphony	SO-2	East Tenn. St.	44.07m	144' 7"
	43.45m 44.07m 43.90m				
23.	Moore, Mary	SR-4	Oakland	42.50m	139' 5"
	41.87m 42.50m FOUL				

PL	NAME	YEAR	TEAM	MARK	CONV
24.	<a href="#">Finch, Jaden</a>	SO-2	<a href="#">East Tenn. St.</a>	42.23m	138' 6"
	41.26m   42.04m   42.23m				
25.	<a href="#">Dankert, Jenna</a>	FR-1	<a href="#">Campbell</a>	41.49m	136' 1"
	FOUL   41.49m   33.19m				
26.	<a href="#">Wade, Taliyah</a>	FR-1	<a href="#">Gardner-Webb</a>	41.09m	134' 10"
	41.09m   39.77m   31.85m				
27.	<a href="#">Flowers, Kaleigh</a>	FR-1	<a href="#">Wayne State (Mich.)</a>	40.94m	134' 4"
	34.17m   38.44m   40.94m				
28.	<a href="#">Taylor, Izabella</a>	FR-1	<a href="#">Wayne State (Mich.)</a>	40.28m	132' 2"
	36.56m   37.87m   40.28m				
29.	<a href="#">Seeberg, Natalie</a>	JR-3	<a href="#">Rio Grande</a>	38.56m	126' 6"
	38.56m   37.02m   FOUL				
30.	<a href="#">Ortiz, Danielle</a>	FR-1	<a href="#">Catawba</a>	37.88m	124' 3"
	FOUL   35.77m   37.88m				
31.	<a href="#">Sweepson, Candace</a>	FR-1	<a href="#">Catawba</a>	37.81m	124' 0"
	37.81m   36.85m   34.10m				
32.	<a href="#">Brown , Kayla</a>	FR-1	<a href="#">N. Carolina A&amp;T</a>	37.77m	123' 11"
	34.61m   FOUL   37.77m				
33.	<a href="#">Marshall, Patience</a>	FR-1	<a href="#">Campbell</a>	37.24m	122' 2"
	FOUL   37.24m   FOUL				
34.	<a href="#">Kurdziel, Tracy</a>	JR-3	<a href="#">Lafayette</a>	36.95m	121' 3"
	FOUL   FOUL   36.95m				
35.	<a href="#">Sohn, Alyssa</a>	Sophomore	Unattached	36.94m	121' 2"
	36.02m   36.94m   FOUL				
36.	<a href="#">Moughrabi, Nicole</a>	SR-4	<a href="#">Roanoke</a>	36.75m +	120' 7"



PL	NAME	YEAR	TEAM	MARK	CONV
	FOUL FOUL 36.75m				
37.	Collins, Kathleen	FR-1	Elon	36.67m	120' 4"
	36.44m 36.44m 36.67m				
38.	Miller, Ashley	JR-3	King	36.39m 	119' 5"
	FOUL FOUL 36.39m				
39.	Lamond, Toni	FR-1	High Point	34.65m	113' 8"
	34.05m 33.45m 34.65m				
40.	Miller, Samantha	FR-1	Rio Grande	32.91m	108' 0"
	32.91m FOUL 32.91m				
41.	Swackhammer, Samantha	JR-3	High Point	32.69m	107' 3"
	31.29m 32.06m 32.69m				
42.	Nielsen, Brittany	FR-1	King	32.58m	106' 11"
	FOUL FOUL 32.58m				
43.	Cope, Autumn	SO-2	Elon	31.30m	102' 8"
	FOUL FOUL 31.30m				
	Barthelmes, Skylar	JR-3	Elon	FOUL	
	FOUL FOUL FOUL				
	Brown, Jasmine	SO-2	Campbell	FOUL	
	FOUL FOUL FOUL				
	Warren, Atlantis	SO-2	East Tenn. St.	FOUL	
	FOUL FOUL FOUL				
	Long, Tatyana	FR-1	Catawba	FOUL	
	FOUL FOUL FOUL				
	Mueller, Heidi	SO-2	Catawba	FOUL	
	FOUL FOUL FOUL				
	Zehr, Lorin	SO-2	Emory & Henry	FOUL	

PL	NAME	YEAR	TEAM	MARK	CONV
FOUL	FOUL	FOUL			

### Hammer Finals Flight 1

PL	NAME	YEAR	TEAM	MARK
28.	Taylor, Izabella	FR-1	Wayne State (Mich.)	40.28m
30.	Ortiz, Danielle	FR-1	Catawba	37.88m
31.	Swepson, Candace	FR-1	Catawba	37.81m
35.	Sohn, Alyssa	Sophomore	Unattached	36.94m
37.	Collins, Kathleen	FR-1	Elon	36.67m
38.	Miller, Ashley	JR-3	King	36.39m 🇺🇸
39.	Lamond, Toni	FR-1	High Point	34.65m
40.	Miller, Samantha	FR-1	Rio Grande	32.91m
41.	Swackhammer, Samantha	JR-3	High Point	32.69m
42.	Nielsen, Brittany	FR-1	King	32.58m
	Brown, Jasmine	SO-2	Campbell	FOUL
	Warren, Atlantis	SO-2	East Tenn. St.	FOUL
	Long, Tatyana	FR-1	Catawba	FOUL
	Mueller, Heidi	SO-2	Catawba	FOUL
	Zehr, Lorin	SO-2	Emory & Henry	FOUL

### Hammer Finals Flight 2

PL	NAME	YEAR	TEAM	MARK
12.	McGoogan, Kaitlin	Senior	Unattached	47.79m
20.	Strazdite, Kristine	FR-1	Elon	44.43m
21.	Jenkins, Jasmine	FR-1	Charlotte	44.14m
24.	Finch, Jaden	SO-2	East Tenn. St.	42.23m
25.	Dankert, Jenna	FR-1	Campbell	41.49m
26.	Wade, Taliyah	FR-1	Gardner-Webb	41.09m
27.	Flowers, Kaleigh	FR-1	Wayne State (Mich.)	40.94m
32.	Brown, Kavla	FR-1	N. Carolina A&T	37.77m

PL	NAME	YEAR	TEAM	MARK
33.	Marshall, Patience	FR-1	Campbell	37.24m
36.	Moughrabi, Nicole	SR-4	Roanoke	36.75m +
43.	Cope, Autumn	SO-2	Elon	31.30m

### Hammer Finals Flight 3

PL	NAME	YEAR	TEAM	MARK
10.	Cyriax, Gabriell	SO-2	Oakland	49.58m
13.	James, Loren	SO-2	N. Carolina A&T	46.87m
14.	Bradsher, Charlotte	SO-2	Elon	46.12m
15.	Barney, Olivia	SO-2	Lafayette	45.88m
16.	Vester, Caitlyn	SO-2	Campbell	45.27m
17.	Gaudin, Grace	FR-1	North Carolina St.	45.04m
19.	Jean-Jules, Jayna	JR-3	Roanoke	44.57m +
22.	Buxton, Symphony	SO-2	East Tenn. St.	44.07m
23.	Moore, Mary	SR-4	Oakland	42.50m
29.	Seeberg, Natalie	JR-3	Rio Grande	38.56m
34.	Kurdziel, Tracy	JR-3	Lafayette	36.95m

### Hammer Finals Flight 4

PL	NAME	YEAR	TEAM	MARK
1.	IGAUNE, LAURA		Unattached	67.57m
2.	Shippee, Jillian	SO-2	North Carolina	63.77m
3.	Vukajlovic, Stefani	SR-4	Duke	62.73m
4.	Akbarizadeh, Natasha	SR-4	Gardner-Webb	59.88m
5.	Cooke, Alexandria	SR-4	North Carolina	58.30m
6.	Jakeljic, Petra	JR-3	Gardner-Webb	56.15m
7.	Hicks, Alva	SR-4	Wake Forest	55.85m
8.	Whitley, Candice	SO-2	Charlotte	51.52m
9.	Cook, Megan	FR-1	Charlotte	49.98m
11.	Hayden, Margaret	Senior	Unattached	47.86m

18. PL	<a href="#">Blaire, Cailen</a> NAME	JR-3 YEAR	<a href="#">Gardner-Webb</a> TEAM	44.80m MARK
	<a href="#">Barthelmes, Skylar</a>	JR-3	<a href="#">Elon</a>	FOUL

Women's Javelin Finals

Top↑

PL	NAME	YEAR	TEAM	MARK	CONV
1.	<a href="#">Wilttrout, Madison</a>	FR-1	<a href="#">North Carolina</a>	51.05m	167' 6"
	51.05m   44.63m   50.89m   49.15m   49.31m   44.89m				
2.	<a href="#">Baker, Dana</a>	FR-1	<a href="#">Duke</a>	48.77m	160' 0"
	43.95m   47.49m   48.77m   FOUL   48.76m   44.96m				
3.	<a href="#">Konopelski, Danielle</a>	SR-4	<a href="#">Wake Forest</a>	47.77m	156' 9"
	41.48m   43.80m   40.38m   39.37m   41.01m   47.77m				
4.	<a href="#">Rodriguez, Cash</a>	SO-2	<a href="#">Duke</a>	43.72m	143' 5"
	42.05m   39.39m   43.72m   35.94m   FOUL   32.30m				
5.	<a href="#">Ketcho, Kassandra</a>	FR-1	<a href="#">Monmouth</a>	43.42m 	142' 5"
	43.42m   FOUL   37.46m   FOUL   39.11m   39.59m				
6.	<a href="#">Roones, Stephanie</a>	SR-4	<a href="#">Monmouth</a>	43.04m 	141' 2"
	38.77m   41.45m   43.04m   FOUL   40.45m   FOUL				
7.	<a href="#">Malone, Emily</a>	FR-1	<a href="#">North Carolina</a>	42.79m	140' 5"
	38.82m   42.66m   39.13m   42.38m   41.50m   42.79m				
8.	<a href="#">whipkey, Alyssa</a>	Senior	Unattached	41.63m	136' 7"
	41.63m   FOUL   FOUL   36.41m   38.41m   FOUL				
9.	<a href="#">Kowalski, Kristen</a>	SR-4	<a href="#">Monmouth</a>	38.22m	125' 5"
	37.12m   35.17m   38.22m   FOUL   35.27m   FOUL				
10.	<a href="#">Barilla, Isabella</a>	JR-3	<a href="#">Monmouth</a>	36.83m	120' 10"
	36.83m   FOUL   34.22m				
11.	<a href="#">Vangieson, Amy</a>	SR-4	<a href="#">Wayne State (Mich.)</a>	36.10m	118' 5"
	36.10m   FOUL   26.32m				
12.	<a href="#">Cope, Autumn</a>	SO-2	<a href="#">Elon</a>	34.49m	113' 2"
	FOUL   30.98m   34.49m				

PL	NAME	YEAR	TEAM	MARK	CONV
13.	<a href="#">Zadroga , Amy</a>	SO-2	<a href="#">Carson-Newman</a>	34.43m	112' 11"
	34.32m   34.43m   32.57m				
14.	<a href="#">Cass, Colleen</a>	SR-4	<a href="#">Lafayette</a>	32.32m	106' 0"
	29.60m   32.32m   30.71m				
15.	<a href="#">Harris, Jersey</a>	FR-1	<a href="#">North Carolina St.</a>	31.93m	104' 9"
	31.93m   29.29m   24.28m				
16.	<a href="#">Riehman, Madelyn</a>	SO-2	<a href="#">Monmouth</a>	31.49m	103' 4"
	31.49m   31.32m   31.03m				
17.	<a href="#">Stokes, Hannah</a>	JR-3	<a href="#">North Carolina St.</a>	30.60m	100' 5"
	29.86m   30.60m   30.36m				
18.	<a href="#">Rademacher, Olivia</a>	SO-2	<a href="#">Oakland</a>	30.34m	99' 6"
	30.34m   27.52m   25.73m				
19.	<a href="#">Green, Jada</a>	Senior	Unattached	29.52m	96' 10"
	FOUL   FOUL   29.52m				
20.	<a href="#">Hawks, Sydney</a>	SO-2	<a href="#">East Tenn. St.</a>	29.15m	95' 8"
	29.15m   FOUL   PASS				
21.	<a href="#">Taylor, Izabella</a>	FR-1	<a href="#">Wayne State (Mich.)</a>	27.45m	90' 1"
	27.13m   27.45m   26.27m				
22.	<a href="#">Schaub, Emily</a>	FR-1	<a href="#">Oakland</a>	26.85m	88' 1"
	26.85m   26.07m   FOUL				
23.	<a href="#">Aull, Lara</a>	SR-4	<a href="#">Wright State</a>	26.46m	86' 10"
	FOUL   26.27m   26.46m				
24.	<a href="#">Swepson, Candace</a>	FR-1	<a href="#">Catawba</a>	25.37m	83' 3"
	25.37m   24.86m   23.94m				
25.	<a href="#">Fletcher, Amari</a>	JR-3	<a href="#">Shaw</a>	24.87m	81' 7"
	FOUL   24.87m   23.00m				
26.	<a href="#">Rulkiewicz, Sarah</a>	FR-1	<a href="#">High Point</a>	24.25m	79' 7"

PL	NAME	YEAR	TEAM	MARK	CONV
	22.60m 22.91m 24.25m				
27.	Ryan , Gabrielle	FR-1	N. Carolina A&T	24.19m	79' 4"
	FOUL FOUL 24.19m				
28.	Carll, Grace	SR-4	Roanoke	24.11m	79' 1"
	24.11m 23.46m 22.79m				
29.	MacLean, Emily	SO-2	Wright State	23.67m	77' 8"
	FOUL FOUL 23.67m				
30.	Hale, Nateja	SR-4	N.C. Central	23.45m	76' 11"
	FOUL 23.45m FOUL				
31.	Smith, Jacquelyn	JR-3	Wright State	22.97m	75' 4"
	FOUL 22.97m FOUL				
32.	Gregory, Katie	FR-1	High Point	22.47m	73' 9"
	22.47m FOUL FOUL				
	Miller, Ashley	JR-3	King	FOUL	
	FOUL FOUL FOUL				
	Bell, Jhalisa	SO-2	Catawba	FOUL	
	FOUL FOUL FOUL				
	Mueller, Heidi	SO-2	Catawba	FOUL	
	FOUL FOUL FOUL				
	McDowell, Jurnae	FR-1	Winston-Salem St.	FOUL	
	FOUL FOUL FOUL				
	Terry, Jenele	SR-4	Winston-Salem St.	FOUL	
	FOUL FOUL FOUL				
	Stevenson, Deja	JR-3	N.C. Central	FOUL	
	FOUL FOUL FOUL				
	Bacon, Tierra	SR-4	Shaw	FOUL	
	FOUL FOUL PASS				

PL	NAME	YEAR	TEAM	MARK	CONV
	Harris, Laquel	JR-3	Shaw	FOUL	
FOUL	FOUL	FOUL			
	Pealstrom, Hannah	SR-4	Shaw	FOUL	
FOUL	FOUL	FOUL			
	Parcells, Taylor	SR-4	Charlotte	FOUL	
FOUL	PASS	PASS			

### Javelin Finals Flight 1


PL	NAME	YEAR	TEAM	MARK
22.	Schaub, Emily	FR-1	Oakland	26.85m
24.	Swepson, Candace	FR-1	Catawba	25.37m
25.	Fletcher, Amari	JR-3	Shaw	24.87m
27.	Ryan , Gabrielle	FR-1	N. Carolina A&T	24.19m
29.	MacLean, Emily	SO-2	Wright State	23.67m
30.	Hale, Nateja	SR-4	N.C. Central	23.45m
	Miller, Ashley	JR-3	King	FOUL
	Bell, Jhalisa	SO-2	Catawba	FOUL
	Mueller, Heidi	SO-2	Catawba	FOUL
	McDowell, Jurnae	FR-1	Winston-Salem St.	FOUL
	Terry, Jenele	SR-4	Winston-Salem St.	FOUL
	Stevenson, Deja	JR-3	N.C. Central	FOUL
	Bacon, Tierra	SR-4	Shaw	FOUL
	Harris, Laquel	JR-3	Shaw	FOUL
	Pealstrom, Hannah	SR-4	Shaw	FOUL

### Javelin Finals Flight 2

PL	NAME	YEAR	TEAM	MARK
4.	Rodriguez, Cash	SO-2	Duke	43.72m
10.	Barilla, Isabella	JR-3	Monmouth	36.83m
11.	Vangieson, Amy	SR-4	Wayne State (Mich.)	36.10m

PL	NAME	YEAR	TEAM	MARK
14.	Cass, Colleen	SR-4	Lafayette	32.32m
16.	Riehman, Madelyn	SO-2	Monmouth	31.49m
17.	Stokes, Hannah	JR-3	North Carolina St.	30.60m
18.	Rademacher, Olivia	SO-2	Oakland	30.34m
20.	Hawks, Sydney	SO-2	East Tenn. St.	29.15m
21.	Taylor, Izabella	FR-1	Wayne State (Mich.)	27.45m
23.	Aull, Lara	SR-4	Wright State	26.46m
26.	Rulkiewicz, Sarah	FR-1	High Point	24.25m
28.	Carll, Grace	SR-4	Roanoke	24.11m
31.	Smith, Jacquelyn	JR-3	Wright State	22.97m
32.	Gregory, Katie	FR-1	High Point	22.47m

### Javelin Finals Flight 3

PL	NAME	YEAR	TEAM	MARK
1.	Wiltrout, Madison	FR-1	North Carolina	51.05m
2.	Baker, Dana	FR-1	Duke	48.77m
3.	Konopelski, Danielle	SR-4	Wake Forest	47.77m
5.	Ketcho, Kassandra	FR-1	Monmouth	43.42m 
6.	Roones, Stephanie	SR-4	Monmouth	43.04m 
7.	Malone, Emily	FR-1	North Carolina	42.79m
8.	whipkey, Alyssa	Senior	Unattached	41.63m
9.	Kowalski, Kristen	SR-4	Monmouth	38.22m
12.	Cope, Autumn	SO-2	Elon	34.49m
13.	Zadroga , Amy	SO-2	Carson-Newman	34.43m
15.	Harris, Jersey	FR-1	North Carolina St.	31.93m
19.	Green, Jada	Senior	Unattached	29.52m
	Parcells, Taylor	SR-4	Charlotte	FOUL

### Women's Heptathlon Finals

Top↑

PL	NAME	YEAR	TEAM	POINTS
----	------	------	------	--------



PL	NAME	YEAR	TEAM	POINTS
1.	Ulseth, Elise	FR-1	Queens (N.C.)	4766 +
2.	Weisbrod, Anika	JR-3	High Point	4554
3.	Reynolds, Madison	SO-2	High Point	4377
4.	Welsing, Melanie	FR-1	Queens (N.C.)	3878
5.	Whitehurst, Kendra	SO-2	East Tenn. St.	3738
6.	Johnson, Kennedy	FR-1	East Tenn. St.	3619
7.	Morrow, Charlotte	SR-4	High Point	3395
8.	Castarlenas, Aintzane	SR-4	Queens (N.C.)	3268
9.	Sanders, Kyla	SR-4	Shaw	3203
10.	Mcfarlane, Laquisha	JR-3	Queens (N.C.)	3132
11.	Rasheed, Samiyah	SO-2	Catawba	3131
12.	Price, Shacoya	FR-1	Queens (N.C.)	3118
13.	Anderson, Jessica	FR-1	Elon	2766

PRIVACY / TERMS OF USE / SUBMITTING RESULTS / CONTACT TFRRS



Copyright © 2019 DirectAthletics, Inc.

Generated 2019-3-28 12:36:39