

Overview

Follow these steps to verify your domain

1. Go to your DNS provider

Collapse ^

Go to the DNS provider that you use to manage mail.wagedollars.com and add the following DNS records.

Need a step-by-step walk through?

[Click here](https://help.mailgun.com/hc/en-us/articles/360026833053)

Prefer to watch a video?

[We got you covered.](https://www.mailgun.com/videos/getting-started-with-mailgun)

Common providers include:

[GoDaddy](https://www.godaddy.com/help/add-a-txt-record-19232)

[NameCheap](https://www.namecheap.com/support/knowledgebase/article.aspx/579/2237/which-record-type-option-should-i-choose-for-the-information-im-about-to-enter)

[Network Solutions](http://www.networksolutions.com/support/how-to-manage-advanced-dns-records/)

[Rackspace Email & Apps](https://support.rackspace.com/how-to/set-up-dns-records-for-cloud-office-email-and-skype-for-business/)





[Rackspace Cloud DNS](https://docs.rackspace.com/support/how-to/cloud-dns/)

[Amazon Route 53](http://docs.aws.amazon.com/Route53/latest/DeveloperGuide/R53Console.html)

[Digital Ocean](http://code.krister.ee/mailgun-digitalocean/)





2. Add DNS records for sending

Collapse ^

Type	Hostname	Enter This Value	Current Value
 TXT	mail.wagedollars.com	v=spf1 include:mailgun.org ~all	 None found
 TXT	mx._domainkey.mail.wagedollars.com	k=rsa; p=MIGfMA0GCSqGSIb3DQEBAQUAA4GNADCBiQKBgQCzU4z7Nk9EQz4SKxAs8Qs83VCB0X18EoFTgds/+6fh3YlomFJ/ZzwLlQq+V9p4AfJFLHG25e+LEH9aPJNbEDa/KZYi8KZbbRqlbtDCBrNMhq//+V4Ziljb0ljHBBwyC80Cw0wwa3T4rpVci19U0Nl3ryBvCVSAzMtTW6NDwIDAQAB	 None found

MX records are recommended for all domains, even if you are only sending messages. Unless you already have MX records for this domain pointing to another email provider (e.g. Gmail), you should update the following records.


[More info on MX records](https://help.mailgun.com/hc/en-us/articles/203357040-Can-I-use-the-same-domain-name-for-Mailgun-and-for-Google-Apps-or-another-email-server-) <https://help.mailgun.com/hc/en-us/articles/203357040-Can-I-use-the-same-domain-name-for-Mailgun-and-for-Google-Apps-or-another-email-server->

Type	Hostname	Priority	Enter This Value	Current Value
 MX	mail.wagedollars.com	10	mx1.mailgun.org 	None found
 MX	mail.wagedollars.com	10	mx2.mailgun.org 	None found

3. Add DNS records for tracking

Collapse ^

The CNAME record is necessary for tracking opens, clicks, and unsubscribes (recommended).

Type	Hostname	Enter This Value	Current Value
 CNAME	email.mail.wagedollars.com	mailgun.org	 None found

4. Wait for your domain to verify

Collapse ^

Once you make the above DNS changes it can take **24-48hrs** for those changes to propagate. We will email you to let you know once your domain is verified.