

ANALYSIS OF PRICE FLUCTUATIONS IN SUPERMARKETS: TRENDS, COMPARISON, AND PREDICTION

START →

IRON
HACK



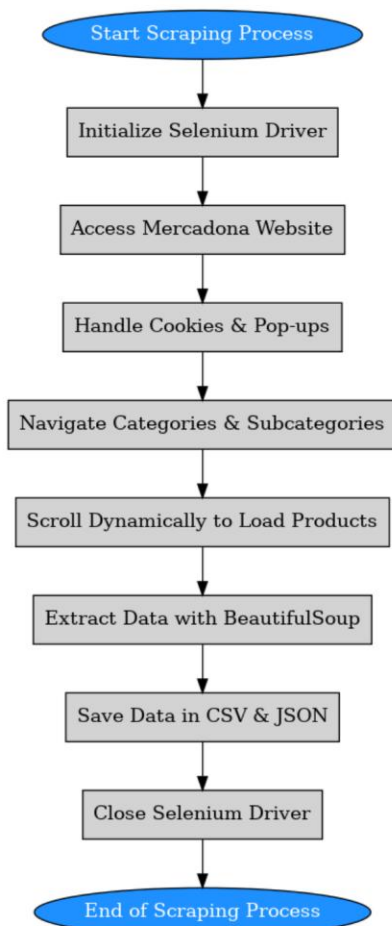
CRISTINA DENIA CARRETERO
DATA ANALYST



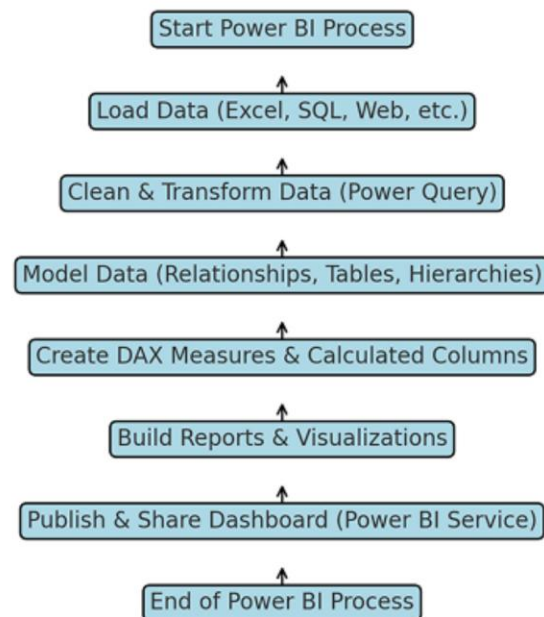
[WWW.LINKEDIN/CRISTINADENIACARRETERO](https://www.linkedin.com/in/cristinadeniacarretero)
[HTTPS://GITHUB.COM/CDENIACA](https://github.com/cdeniaca)



PROCESS



VISUALIZATION

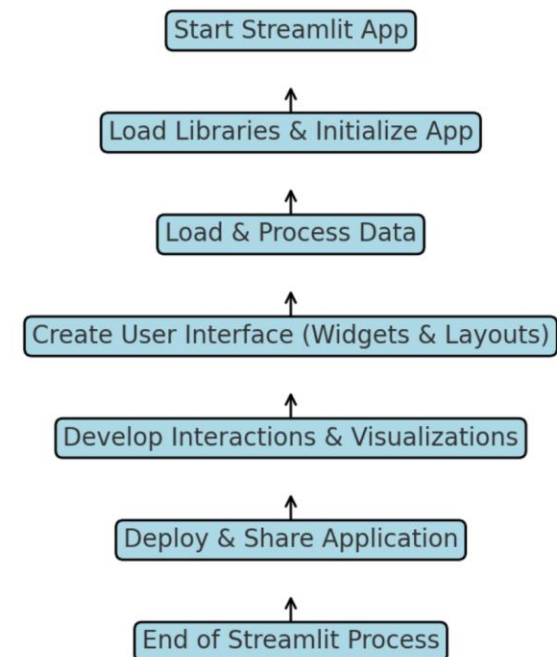


OPEN POWER BI



Streamlit

COMPARISON





KPI

2

TOTAL OF CATEGORIES

1

TOTAL OF PRODUCTS

-0,50 €

MAX. VARIATION

MIN. VARIATION

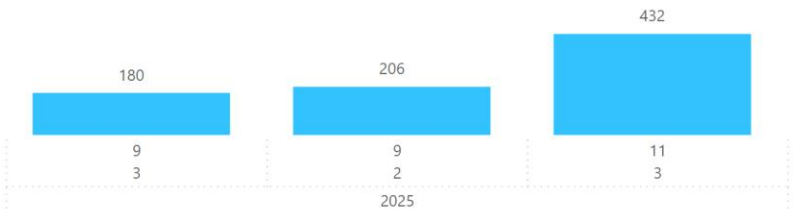
-0,50 €

TOTAL OF PRODUCTS WITH CHANGES PRICE

1

PRODUCTS WITH PRICE CHANGES

By Date



CHANGE TREND

By Product



PRODUCT



Primera fecha: categoria

Conservas caldos y cremas

Primera fecha: titulo

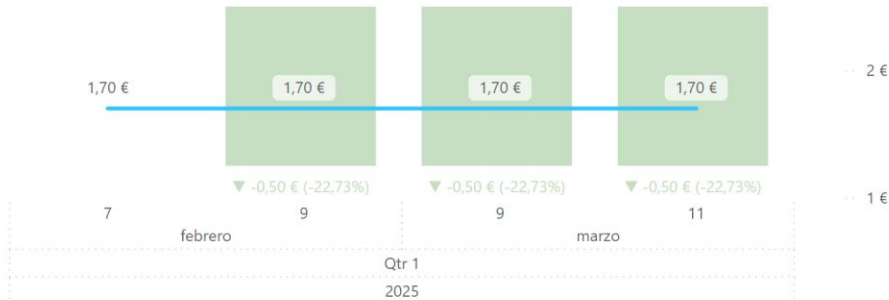
Gazpacho tradicional Hacendado

Mín. de precios

1,70 €

PRICE TRENDS

By Date



TYPE OF CATEGORY

Todas

TYPE OF PRODUCT

Gazpacho tradicional Hace...

DATE

01/02/2025

15/03/2025

Borrar todas las segmentaciones

HOME

PRICE TRENDS BY SUPERMARKET

PRODUCT PRICE COMPARISON

PRICE FORECASTING & PREDICTIONS

FILTERS

Welcome to the Price Comparator!
Are you ready? Click **Play** and start now!

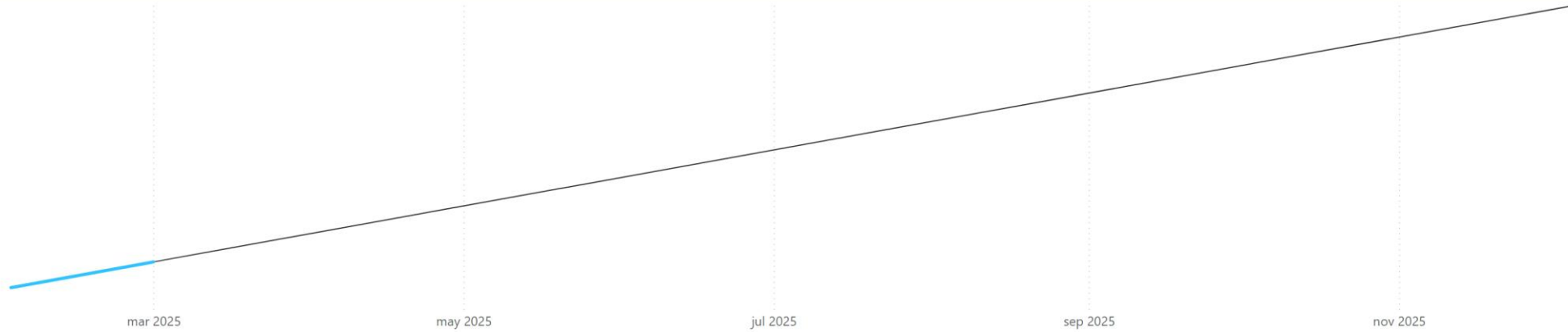
START



PRODUCTS FORECASTING

By Date


CATEGORIES



PRICE FORECASTING

By Date

PRODUCT



TYPE OF CATEGORY

Todas

TYPE OF PRODUCT

Todas

DATE

01/02/2025

15/03/2025

Borrar todas las segmentaciones

ANALYSIS OF PRICE FLUCTUATIONS IN SUPERMARKETS: TRENDS, COMPARISON, AND PREDICTION

THANK YOU!

IRON
HACK



CRISTINA DENIA CARRETERO
DATA ANALYST



[WWW.LINKEDIN/CRISTINADENIACARRETERO](https://www.linkedin.com/company/cristinadeniacarretero)
[HTTPS://GITHUB.COM/CDENIACA](https://github.com/cdeniaca)