

Eve Blom

Welcome to
Music 4@11!

Sign In:

Username:

Password:

New? Sign Up

Comments
This is the welcome
screen.
Title should be
centered.

Choose your instruments

Search for more:

<u>Strings</u>	<u>Wind</u>	<u>Brass</u>
Violin	Oboe	Trumpet
Viola	Flute	Tuba
Cello	Clarinet	French Horn
Brass	Sax	
Other/Percussion:		
Piano		
Drums		
Guitar		

Choose Clefs:

Treble Bass Alto Others —

Can select multiple
instruments.
Show prices of instrument
on page.
Next is a button.

Ever Bloom

E Your friends,
show friend
group on here
and left!
You add
or remove
friends
Orchestras
are groups.
Can be both
private or
public.
Scan pieces?

Library

Search bar/pieces Practice Tabs Concert Pieces

Here are your pieces:

Title
author of the instrument

Folder Title
of pieces in folder

Sort by:

Favorite

Your Friends

Your Orchestras

Comments: Headers

Title
List of screens

: Shows options
for pieces
Symbols for
type of music, is it
orchestral or solo? Is it
classical, Romantic,
or modern. Favorite?
It can be sorted by
Piece name, Composer's
Last name, date added,
Favorites, and recently opened,
Difficulty.

Search by:

Instrument Cleft Composer
Type of Music Cost Piece
Most Viewed Difficulty
Signed other

Possible to search
by:

- Type of music
- Cost
- Composer's last name
- Piece
- Most viewed
- Your Friends Viewed
- Your Orchestra Played
- Instrument
- Cleft
- Difficulty

Can search by multiple
things.

Eve Blom

Searching By — and —

Top Results

sort by
number per page

Title	Symbol
Author name	Price
File	Symbol
Author's Name	Price
Title	Symbol
Author	Price
Title	Symbol
Author	Price

First < Back < 0, 23, ... 7 Next >> Last

Comments:
What a search
page would
look like,

Title
By: author

Back < / Hit Pg > Next

What a piece
looks like
This is not a real
piece. Please pretend
like there is more
music and the
lines are straight.

Eve Blam

Piece: Title by Author
 Instrument: —
 Cleft: —
 Features:
 Listen: orchestra gala section
 Print out
 Convert into Cleft for instrument
 Save to Library
 Share with Friends
 Share with Others
 Practice Tips for Piece
 Metronome Marking
 Change Size —
 Zoom in/out

Comments:

This is what the pop-up screen looks like!

Boxes are typing/scrolling

Create your Piece
 By: user name
 Choose instruments
 Listen to part or whole
 Parts:
 1
 2
 3
 4
 5
 6
 7
 8
 9
 10
 Choose Pages / Parents

This is the create

Your Blam pieces

There is up to 10 parts.


Can listen to section/part or to everything.

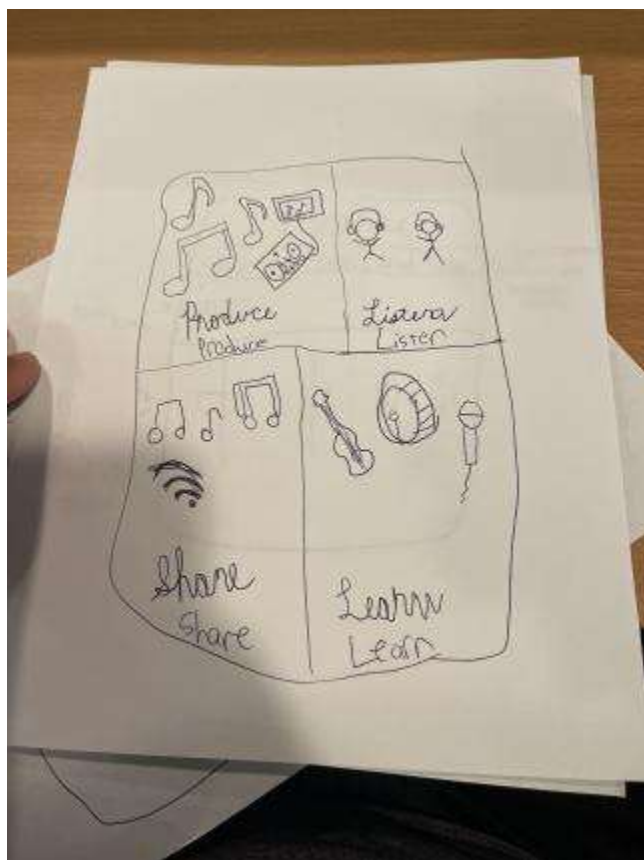
Maybe can figure how to listen just certain sections.

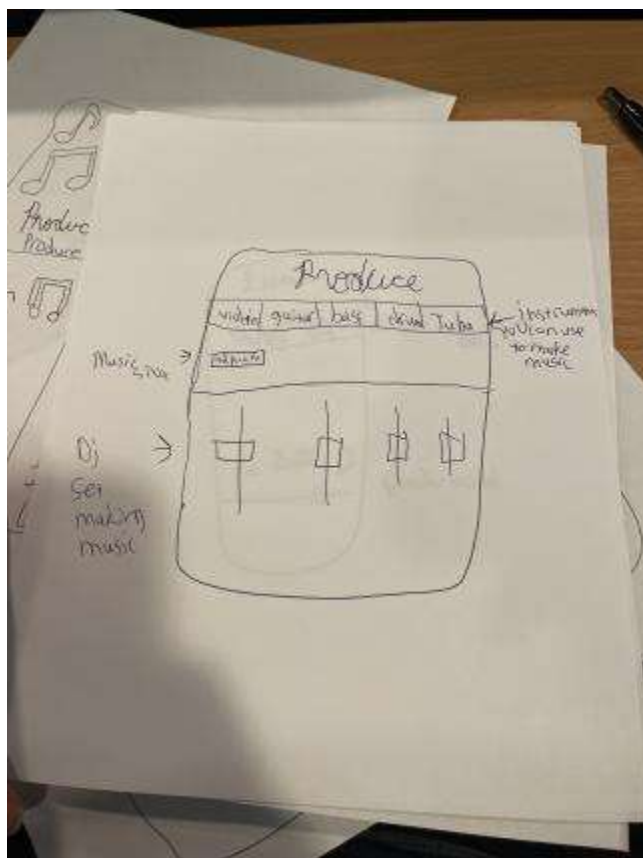
Can choose meter, time signature, key, and tempo.

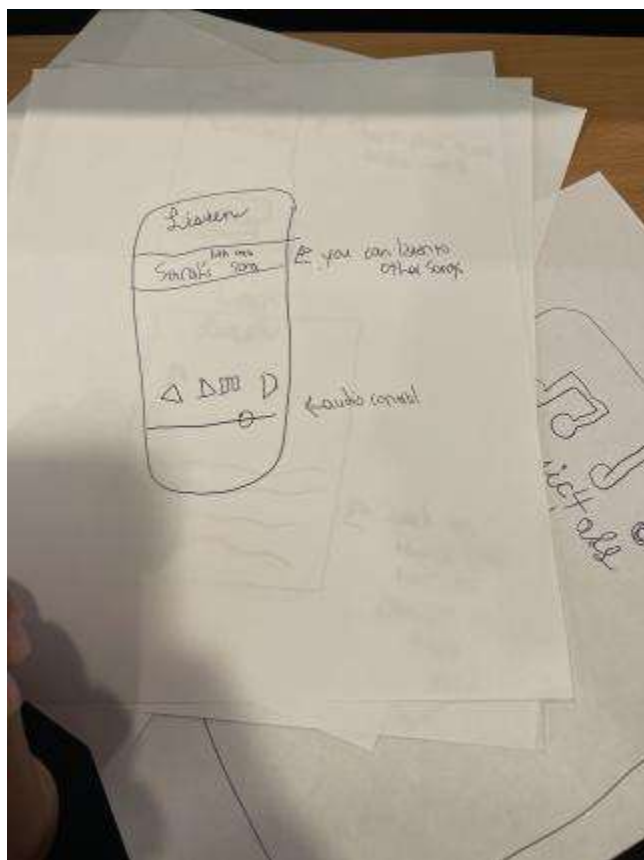
Can be saved or printed.

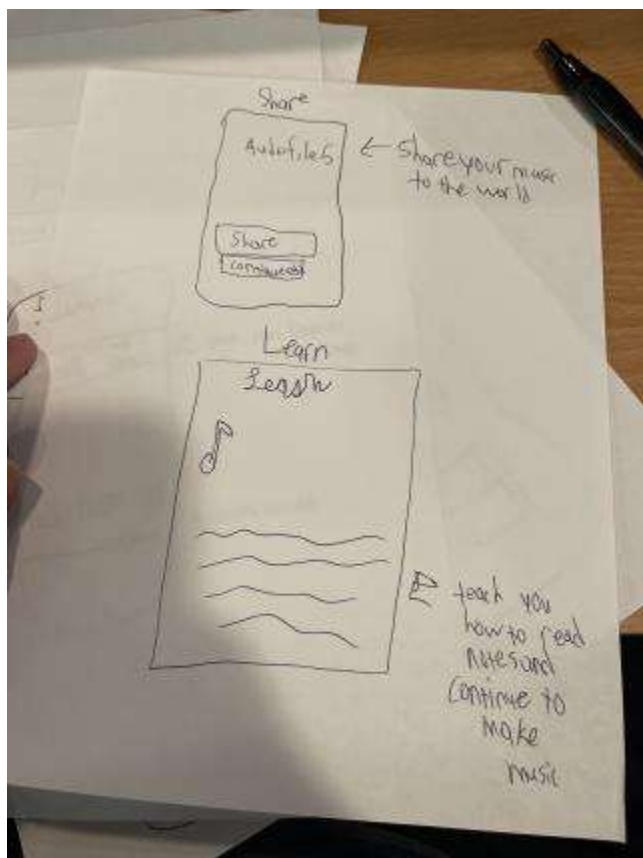
Vershon Lee











MUS  C


for
ALL

Login:

[Create an account?](#)

Search 


filters



Title

Written By: _____


Clef: _____



Title

Written By: _____

Clef: _____



Title

Written By: _____

Clef: _____

≡ MUSIC for ALL

Share your Music

Learn from Professionals

Collaborate

My Compositions




Share your Music



Search

filters


Top compositions



Title

Written By: _____


Clef: _____



Title

Written By: _____

Clef: _____



Title

Written By: _____

Clef: _____



Learn from Professionals

filters

Top Results

Name: ~~~~~

Instrument: ~~~~~

Name: ~~~~~


Instrument: ~~~~~

Name: ~~~~~

Instrument: ~~~~~



Collaborate



Add friends

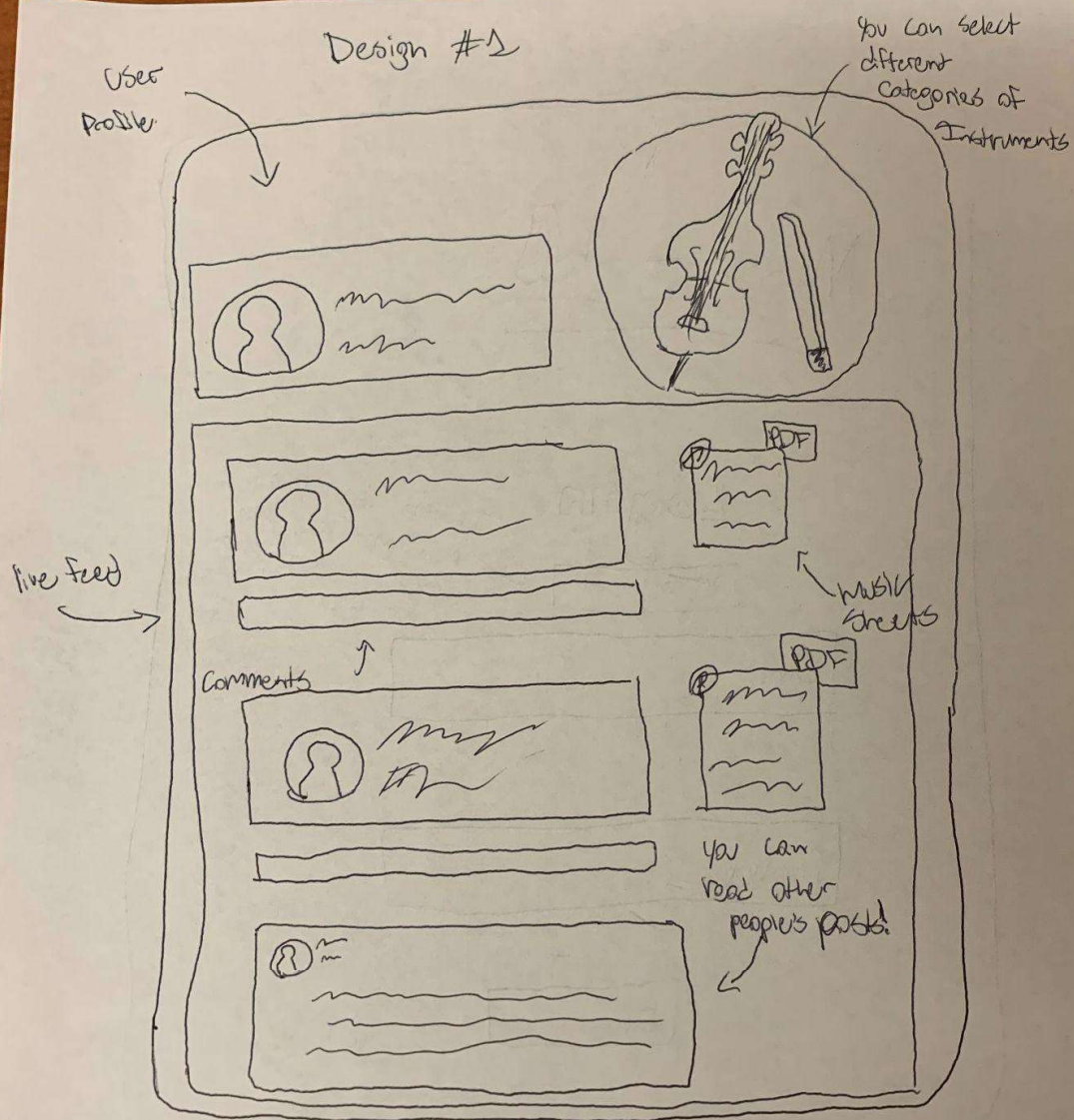
Search Q

Filters

Groups

Group 1

Group 2



Interactive/collaborative aspect

of the app where you can share your music with other people.

Design #2

Music 4 All

Login

or sign up

If they don't have
an account they can
choose to ~~sign~~ register
for one

Email


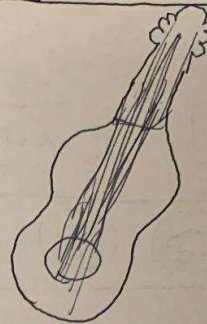
Password

Enter

The login screen / sign up screen


Design #3

Select choice of instrument

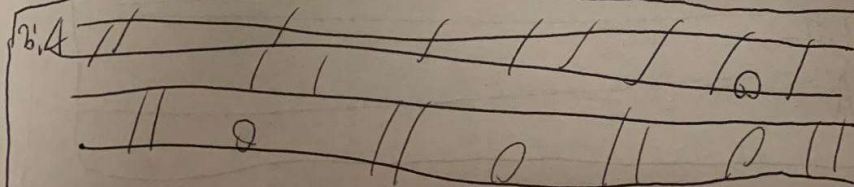


music piece
↙

Select instrument to be translated in




translated
music piece
↓



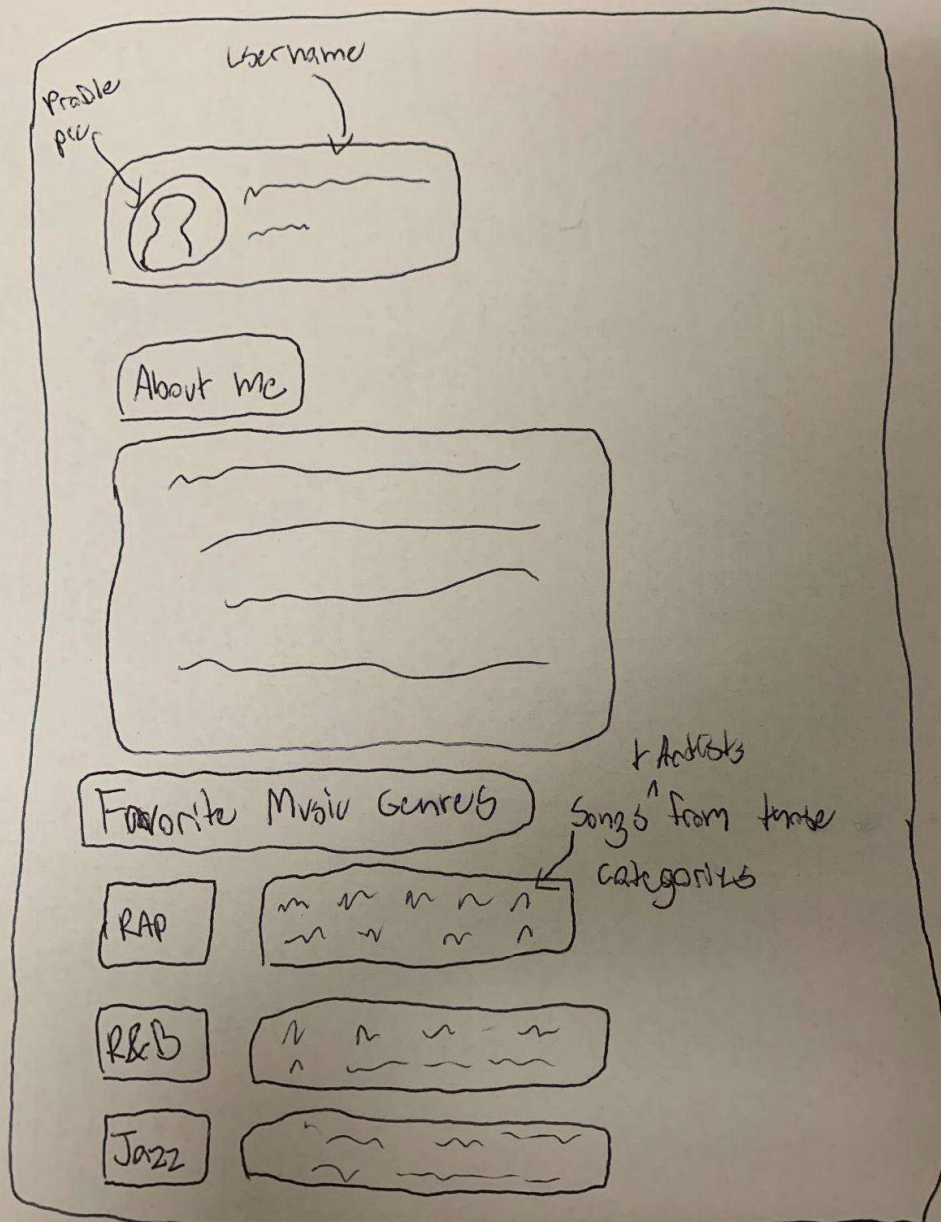
Music translation aspect

Design #4



Music Creation aspect

Design #5



User bio section