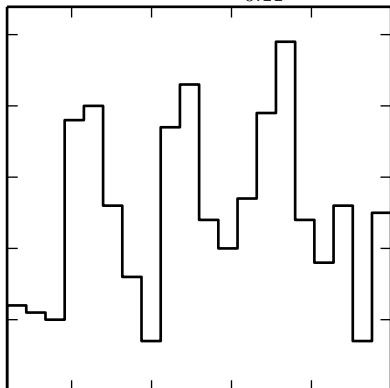
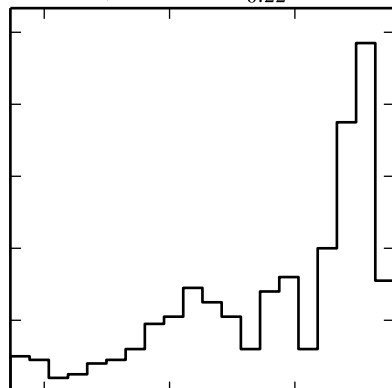


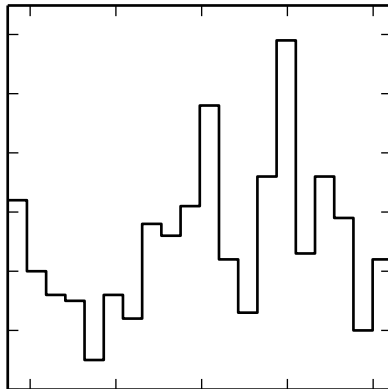
$$\alpha = 0.85^{+0.11}_{-0.11}$$



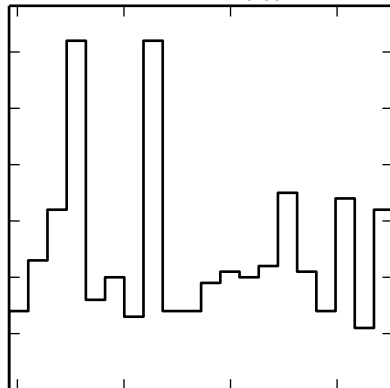
$$\beta = 1.22^{+0.09}_{-0.22}$$



$$\gamma = 1.22^{+0.12}_{-0.17}$$



$$\delta = 0.18^{+0.60}_{-0.39}$$

 $\beta$  $\gamma$  $\delta$  $\alpha$  $\beta$  $\gamma$  $\delta$