

# Bridge The Gap Between You and a Job

Lorem ipsum dolor sit amet, consectetur adipiscing elit, sed do eiusmod tempor incididunt ut labore et dolore magna aliqua.

Sign up now

Home Page

## Build Your Journey in Metaspace



Create experiences



Share your knowledge



Track your progress



Collaborate with others

How it works

## What Users Are Saying



*Lorem ipsum dolor sit amet, consectetur adipiscing elit.*  
—Kenny Bostick



*Lorem ipsum dolor sit amet, consectetur adipiscing elit.*  
—Brad Harris

See more

## Get a Job Faster

Lorem ipsum dolor sit amet, consectetur adipiscing elit, sed do eiusmod tempor incididunt ut labore et dolore magna aliqua. Ut enim ad minim veniam, quis nostrud exercitation ullamco laboris nisi ut aliquip ex ea commodo consequat. Duis aute irure dolor in reprehenderit in voluptate velit esse cillum dolore eu fugiat nulla pariatur. Excepteur sint occaecat cupidatat non proident, sunt in culpa qui officia deserunt mollit anim id est laborum

Sign up now

Enter email

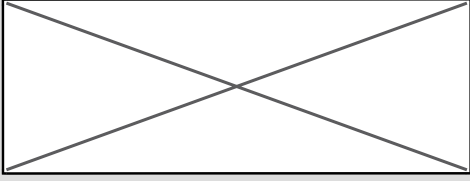
Sign up

## Social Proof Heading



How it works

## Sign up

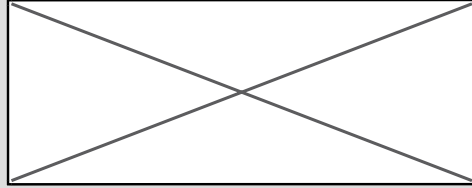


Lorem ipsum dolor sit amet, consectetur adipiscing elit, sed do eiusmod tempor incididunt ut labore et dolore magna aliqua. Ut enim ad minim veniam, quis nostrud exercitation ullamco laboris nisi ut aliquip ex ea commodo consequat.

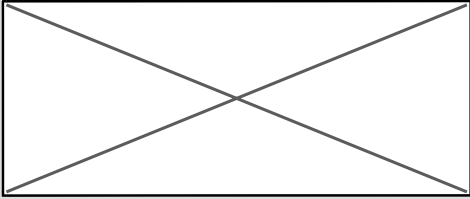
Sign up now

## Begin Your Journey

Showcase your personality by taking boring resumes and turning them into a stunning and detailed representation of the knowledge you have obtained and how you've come to implement it over time.



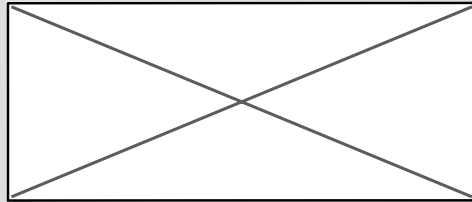
## Customize experiences and paths



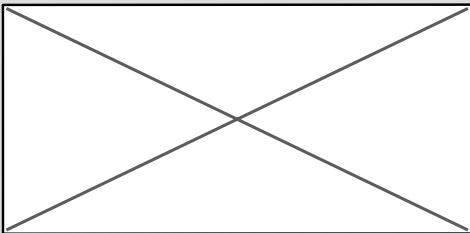
Lorem ipsum dolor sit amet, consectetur adipiscing elit, sed do eiusmod tempor incididunt ut labore et dolore magna aliqua. Ut enim ad minim veniam, quis nostrud exercitation ullamco laboris nisi ut aliquip ex ea commodo consequat.

## Meet and Collaborate with Others

Lorem ipsum dolor sit amet, consectetur adipiscing elit, sed do eiusmod tempor incididunt ut labore et dolore magna aliqua. Ut enim ad minim veniam, quis nostrud exercitation ullamco laboris nisi ut aliquip ex ea commodo consequat.



## See Where Your Journey Takes You



Lorem ipsum dolor sit amet, consectetur adipiscing elit, sed do eiusmod tempor incididunt ut labore et dolore magna aliqua. Ut enim ad minim veniam, quis nostrud exercitation ullamco laboris nisi ut aliquip ex ea commodo consequat.

## Start Your Journey Today!

Sign up



Get In Touch

JohnDoe177@iout.edu

Additional Medias

- John Doe's Github
- John Doe's Youtube
- John Doe's Personal Website

About

Here you can include the programming languages you have knowledge about, certifications earned (example: microsoft office, jira, etc.). Below, in the paths section, it will go more in depth how these were learned, earned, and applied in several applications.

Key Characteristics/Skills

Here you can include the programming languages you have knowledge about, certifications earned (example: microsoft office, jira, etc.). Below, in the paths section, it will go more in depth how these were learned, earned, and applied in several applications.

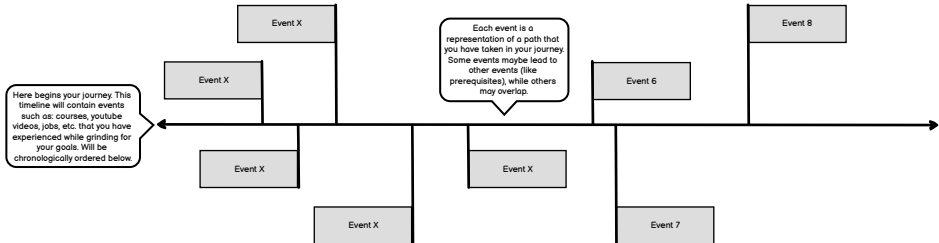
Here you can include the programming languages you have knowledge about, certifications earned (example: microsoft office, jira, etc.). Below, in the paths section, it will go more in depth how these were learned, earned, and applied in several applications.

Goals

Our life is a journey and in life we have goals. Therefore here you have the freedom to create a sort of checklist of goals you are aspiring to achieve and which have been completed since. This can also go more in depth below in the paths.

Our life is a journey and in life we have goals. Therefore here you have the freedom to create a sort of checklist of goals you are aspiring to achieve and which have been completed since. This can also go more in depth below in the paths.

Today



Course- Principles of Software Engineering

"Event 8 Example"

Fall 2021 Semester

Here you must input the new skill(s) you have obtained. It can be from a course in school, online, a youtube video, or an internship. Then below you must explain what you learned and how you applied that knowledge to an application you've created (if applicable). This can be done via a youtube video demonstrating your product, file for code, pictures, etc.

Here you must input the new skill(s) you have obtained. It can be from a course in school, online, a youtube video, or an internship. Then below you must explain what you learned and how you applied that knowledge to an application you've created (if applicable). This can be done via a youtube video demonstrating your product, file for code, pictures, etc.

Share |

Work I have produced in this course  
www.github/johndoe177\_repo

Comments

Peldi commented 2 days ago

>Lorem ipsum dolor sit amet, consectetur adipiscing elit. Phasellus semper dictum sem dictum scelerisque. Class aptent taciti sociosqu ad litora torquent per conubia nostra, per inceptos himenaeos. Aenean imperdiet dignissim velit eu congue. Mauris aliquet felis at lorem imperdiet et viverra est tincidunt.

Duis commodo ligula elit, sit amet auctor ipsum. Nam eu lorem quis justo provoida suscipit sed vilose eros. Integer volutpat euismod mi. Sed sit amet libero risus. Morbi ac dui risus. Fusce fermentum, orci eu occumsen dapibus, lacus neque pulvinar magna, in molestuada leo nisl sed ipsum.

Reply

Other users that you have connected with, or have connected with you, are able to leave comments under your experiences if they have more questions about what you've learned, and how you applied it.

Leave a Comment



Mike

Text input field for leaving a comment.

Submit Comment

TikTok Software Developer Internship

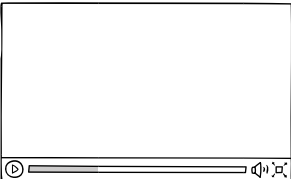
"Event 7 Example"

May 2021-August 2021

Here you must input the new skill(s) you have obtained. It can be from a course in school, online, a youtube video, or an internship. Then below you must explain what you learned and how you applied that knowledge to an application you've created (if applicable). This can be done via a youtube video demonstrating your product, file for code, pictures, etc.

Here you must input the new skill(s) you have obtained. It can be from a course in school, online, a youtube video, or an internship. Then below you must explain what you learned and how you applied that knowledge to an application you've created (if applicable). This can be done via a youtube video demonstrating your product, file for code, pictures, etc.

Share |



Comments

Peldi commented 2 days ago

>Lorem ipsum dolor sit amet, consectetur adipiscing elit. Phasellus semper dictum sem dictum scelerisque. Class aptent taciti sociosqu ad litora torquent per conubia nostra, per inceptos himenaeos. Aenean imperdiet dignissim velit eu congue. Mauris aliquet felis at lorem imperdiet et viverra est tincidunt.

Duis commodo ligula elit, sit amet auctor ipsum. Nam eu lorem quis justo provoida suscipit sed vilose eros. Integer volutpat euismod mi. Sed sit amet libero risus. Morbi ac dui risus. Fusce fermentum, orci eu occumsen dapibus, lacus neque pulvinar magna, in molestuada leo nisl sed ipsum.

Reply

Leave a Comment



Mike

Text input field for leaving a comment.

Submit Comment



✉ JoDough96@outlook.com

 Johnathan Dougherty  
Github

 Johnathon Dough's  
YouTube

 [Johnathan Doughy's Personal Website](#)

### Key Characteristics/Skills

[illegible]

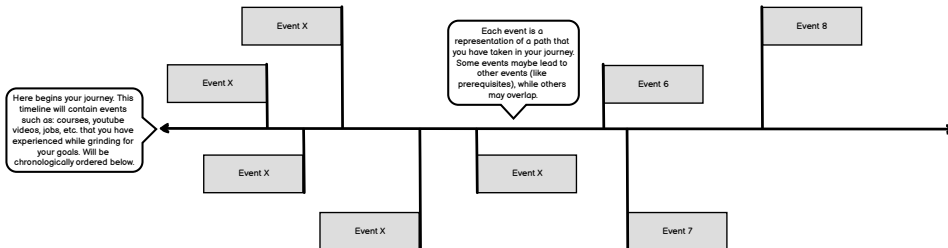
Here you can included the programming languages you have knowledge about, certifications earned (example: microsoft office, jira, etc.). Below, in the paths section, it will go more in depth how these were learned, earned, and applied in several applications.

## Goals

[illegible]

Our life is a journey and in life we have goals. Therefore here you have the freedom to create a sort of checklist of goals you are aspiring to achieve and which have been completed since. This can also go more in depth below in the paths.

## Today



\*Event 8 Example\*

Fall 2021 Semester

[illegible]

Here you must input the new skill(s) you have obtained. It can be from a course in school, online, a youtube video, or an internship/job. Then below, you must explain what you learned and how you applied that knowledge to an application you've created (if applicable). This can be done via a youtube video demonstrating your product or a file for code, pictures, etc.

Share |

 Work I have produced in this course  
[www.github.com/johnathandough/s\\_repo](https://www.github.com/johnathandough/s_repo)

### Comments



Peldi commented 2 days ago

Lorem ipsum dolor sit amet, consectetur adipiscing elit. Phasellus semper dictum sem dictum scelerisque. Class aptent taciti sociosqu ad litora torquent per conubia nostra, per inceptos himenaeos. Aenean imperdiet dignissim velit eu congue. Mauris aliquet felis at lorem imperdiet et viverra est tincidunt.

Duis commodo ligula elit, sit amet auctor ipsum. Nam eu lorem quis justo gravida suscipit sed vitae eros. Integer volutpat euismod mi. Sed sit amet libero risus. Morbi ac dui risus. Fusce fermentum, orci eu accumsan dapiibus, locus neque pulvinar magna, in malesuada leo nisl sed ipsum.

ther users that you have connected with, or have connected with you, are able to leave comments under your experiences if they have more questions about what you've learned, and how you applied it.

Leave a Comment



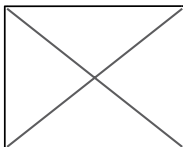
Submit Comment

\*Event 7 Example\*

May 2020-Present

[illegible][illegible]

Share |



## Comments



Peldi commented 2 days ago

Lorem ipsum dolor sit amet, consectetur adipiscing elit. Phasellus semper dictum sem dictum scelerisque. Class  
 aptent taciti sociosqu ad litora torquent per conubia nostra, per inceptos himenaeos. Aenean imperdiet  
 diamnissim velit eu conque. Mauris aliquet felis et lorem imperdiet et viverra est tincidunt.

Duis commodo ligula elit, sit amet ductor ipsum. Nam eu lorem quis justo gravida suscipit sed vitae eros. Integer volutpat euismod mi. Sed sit amet libero risus. Morbi ac dui risus. Fusce fermentum, orci eu accumsan dapibus, lacus neque pulvinar magna, in malesuada leo nisi sed ipsum.

Reply

Leave a Comment




Submit Comment



# Frequently Asked Questions


Hi, we're here to help!

 [Change or add an email address](#)



 [Reset password](#)



 [Add or remove paths](#)



 [Customize Public profile URL](#)



 [Manage Notifications](#)



 [Report Profiles](#)



Have more questions?

We're here to help!  
Email to chat with us today!

Contact us

metaspace.com/help

How can we help?

Name

Email Address

Subject



Metaspace

Login

# Sign In

Update your journey

show

[forgot your password?](#)

Sign in

New to Metaspace? [Sign up today!](#)

Sign Up

# Sign Up

Name:

Email:

Password:



Re-type password:

Security Question:



Security Question Answer:

☐ I agree to the [Terms of Use](#) and [Privacy Policy](#).

Sign up

[Learn more](#)

After the system confirms the user's input, the system will take the user to their account.



## Forgot Password

Email:

<Question here>

Security Answer

Get new password

Forgot  
Password