



Sales Report



Sales

Profit

Report



118,73M

Total de Vendas

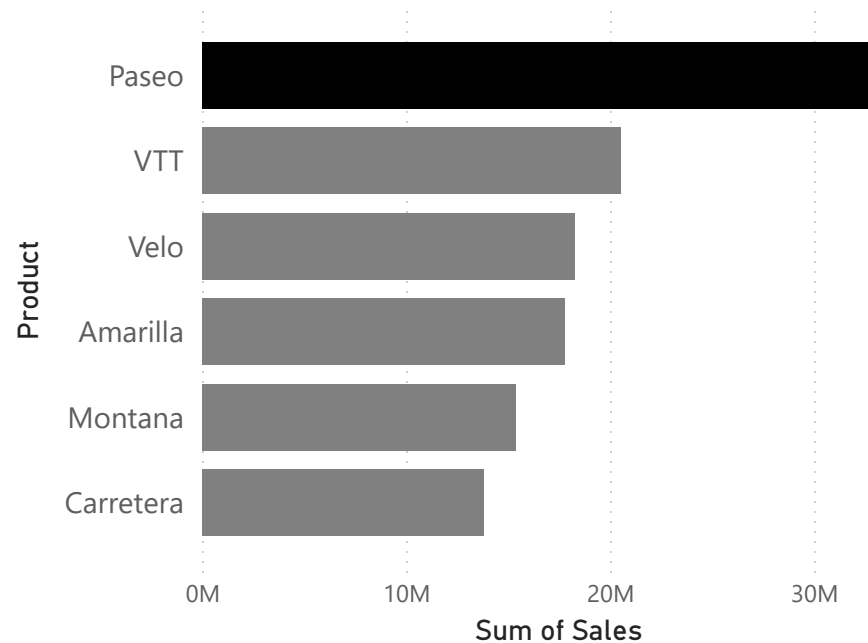
1,13M

Unidades Vendidas

Visão Segmento

Visão Produto

Sales x Produto



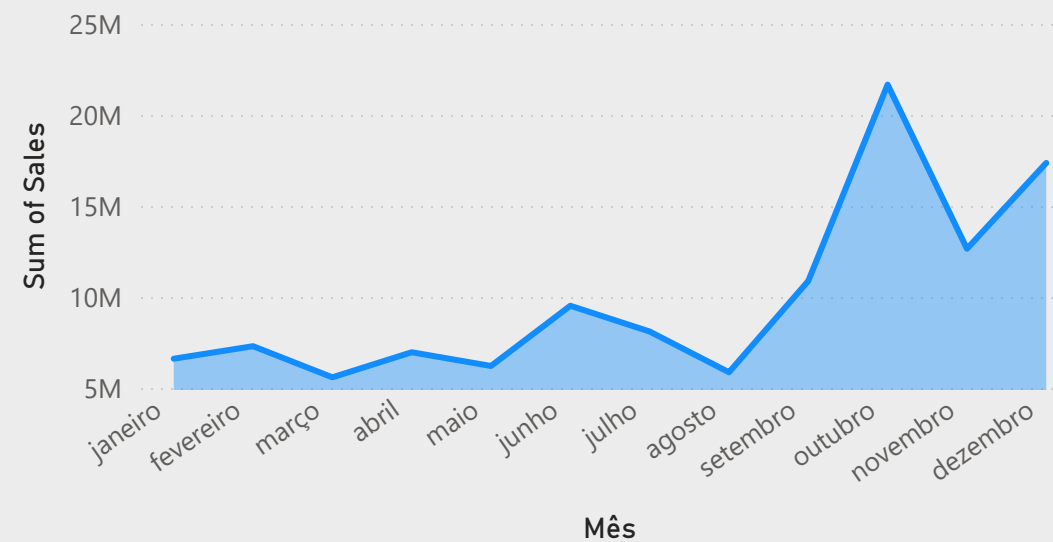
Data

01/09/2013

01/12/2014



Vendas por Período



Trimestre	2013	2014	Total
+ Trim 1		19.492.152,94	19.492.152,94
+ Trim 2		22.693.879,95	22.693.879,95
+ Trim 3	4.484.000,03	20.366.239,84	24.850.239,87
+ Trim 4	21.931.255,48	29.758.822,02	51.690.077,50
Total	26.415.255,51	92.311.094,75	118.726.350,26



Profit Report

2013

2014

Sales

Profit

Report



Ano

2014

Country

Sum of Profit
16.893.702,26

2013
3.878.464,51

2014
13.015.237,75

Canada
2.725.557,11

France
2.969.688,61

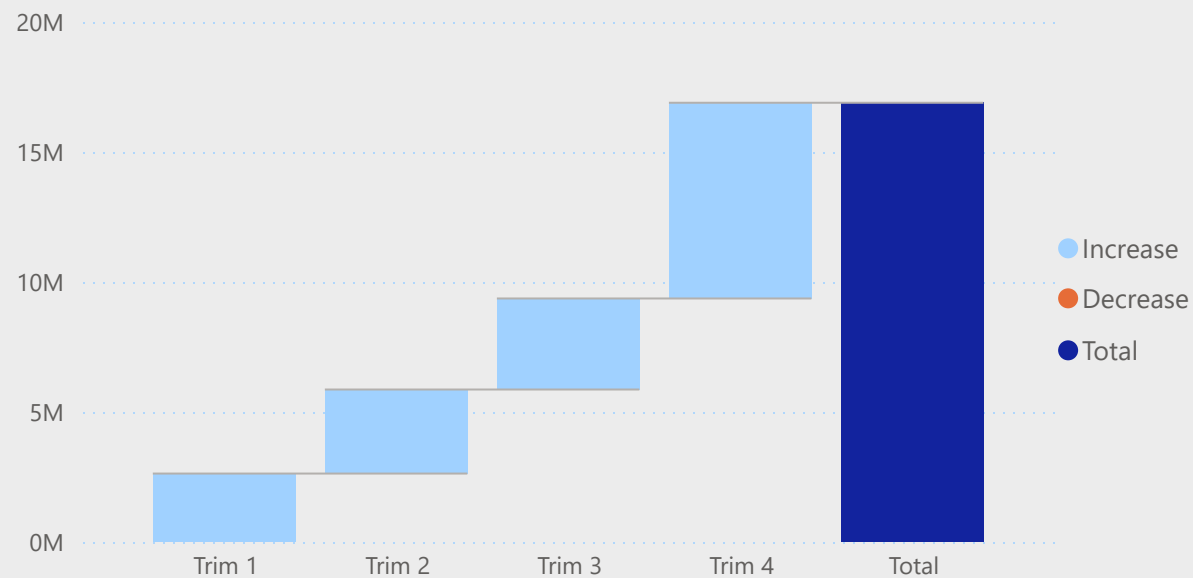
Germany
2.562.169,35

Mexico
2.314.852,85

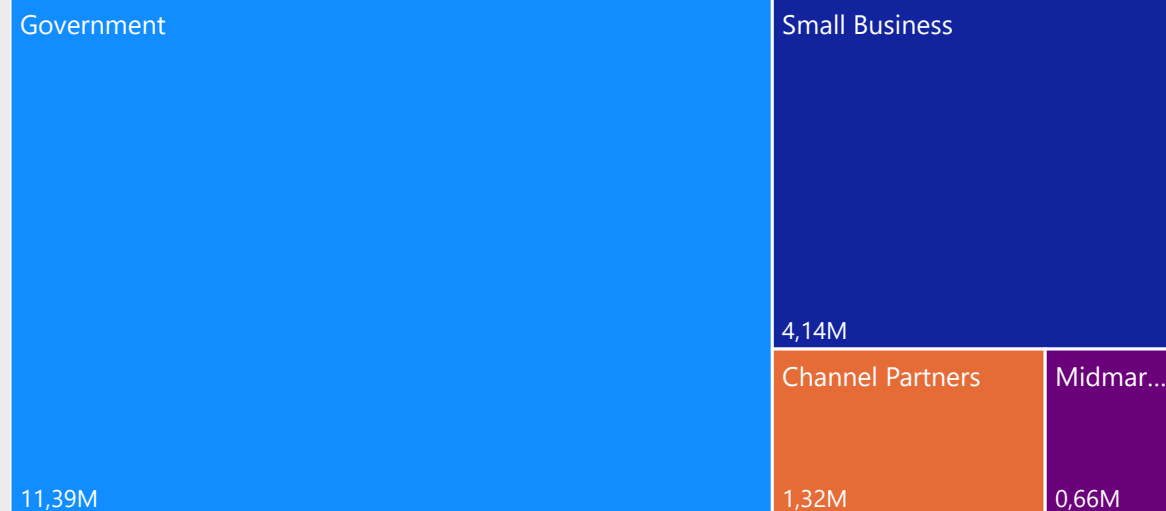
United States of ...
2.442.969,84

Product	2013	2014	Total
Amarilla	781.949,53	2.032.154,53	2.814.104,06
Carretera	38.768,86	1.788.036,03	1.826.804,89
Montana	457.758,04	1.656.996,84	2.114.754,88
Paseo	1.099.853,09	3.697.584,86	4.797.437,95
Velo	621.949,76	1.684.042,71	2.305.992,47
VTT	878.185,23	2.156.422,79	3.034.608,02
Total	3.878.464,51	13.015.237,75	16.893.702,26

Profit por Trimestre



Profit por Segment





Detailed Sales Report

Sales

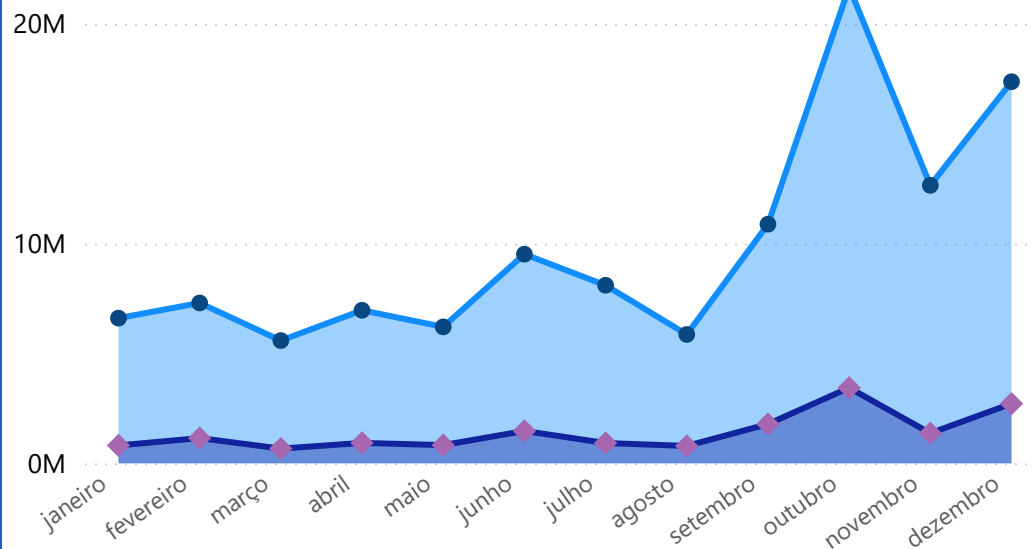
Profit

Report



Vendas por Período

● Sum of Sales ◆ Sum of Profit



Trimestre	2013	2014	Total
Trim 1		2.632.442,94	2.632.442,94
Trim 2		3.232.378,45	3.232.378,45
Trim 3	763.603,03	2.738.064,34	3.501.667,37
Trim 4	3.114.861,48	4.412.352,02	7.527.213,50
Total	3.878.464,51	13.015.237,75	16.893.702,26

Vendas e Gross x Período

● Sum of Sales ● Sum of Gross Sales

