

Relatório de vendas considerando produtos e segmento

Year, Month

^

2013

January

February

March

April

May

June

July

August

September

October

November

December

^

2014

January

February

March

April

..

Sum of Sales by Product

Product	Sum of Sales (M)	Percentage (%)
Paseo	27,1M	29,35%
VTT	15,11M	16,37%
Amarilla	14,23M	15,41%
Carretera	12,41M	13,44%
Velo	12,05M	13,06%
Montana	11,42M	12,37%

Average of Sale Price by Product

Product	Average of Sale Price
Amarilla	135
Carretera	127
VTT	126
Paseo	118
Montana	108
Velo	102

Sum of Sales by Year, Month and Segment

Segment CHANNEL PARTNERS ENTERPRISE GOVERNMENT MIDMARKET SMALL BUSINESS

Month	CHANNEL PARTNERS	ENTERPRISE	GOVERNMENT	MIDMARKET	SMALL BUSINESS
January	0,1	0,8	2,5	0,1	2,5
February	0,1	0,8	2,8	0,1	3,0
March	0,1	0,8	2,0	0,1	2,0
April	0,1	1,5	1,8	0,1	2,8
May	0,1	0,8	2,5	0,1	2,0
June	0,1	1,0	4,5	0,1	3,0
July	0,1	1,5	2,8	0,1	2,8
August	0,1	0,8	1,8	0,1	2,2
September	0,1	0,8	3,0	0,1	2,0
October	0,1	1,5	5,0	0,1	3,8
November	0,1	0,8	1,5	0,1	2,2
December	0,1	2,0	5,0	0,1	3,2

Relatório de vendas considerando países e lucro

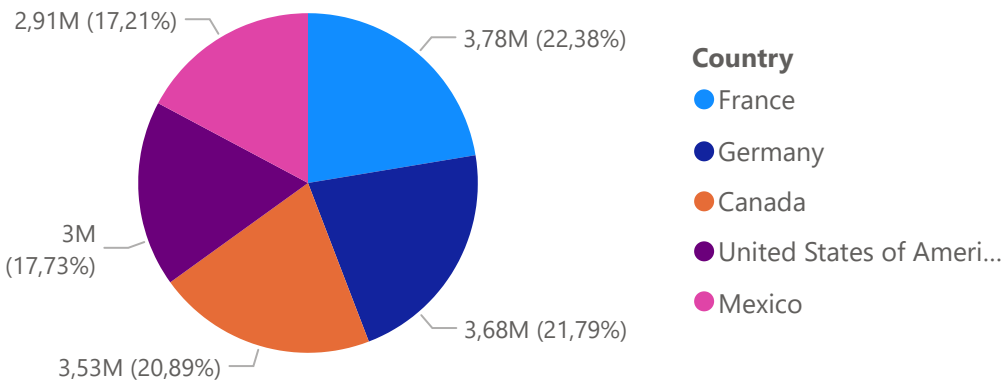
118,73M

Sum of Sales

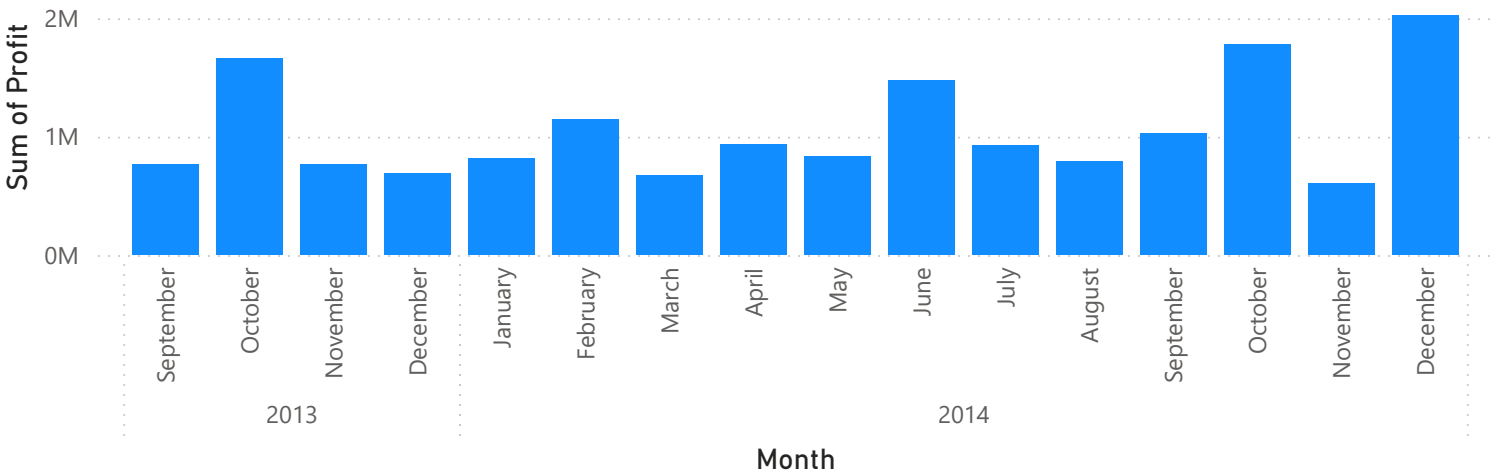
1,13M

Sum of Units Sold

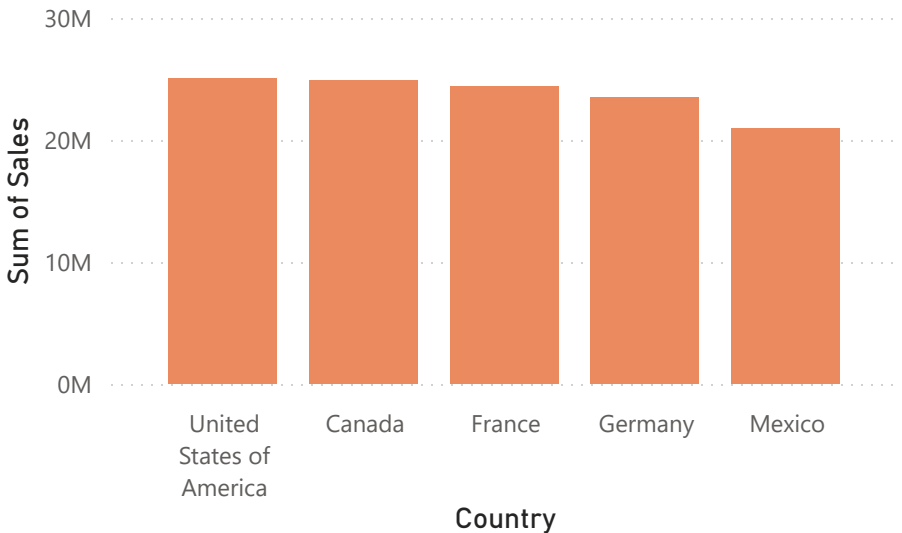
Sum of Profit by Country



Sum of Profit by Year and Month

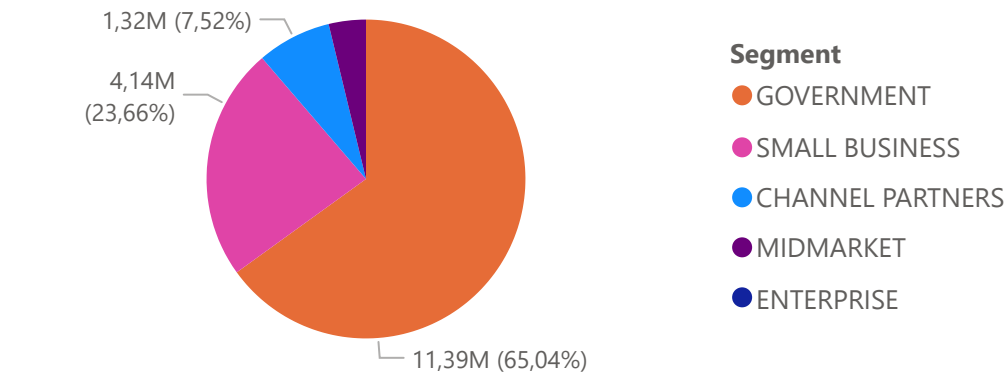


Sum of Sales by Country

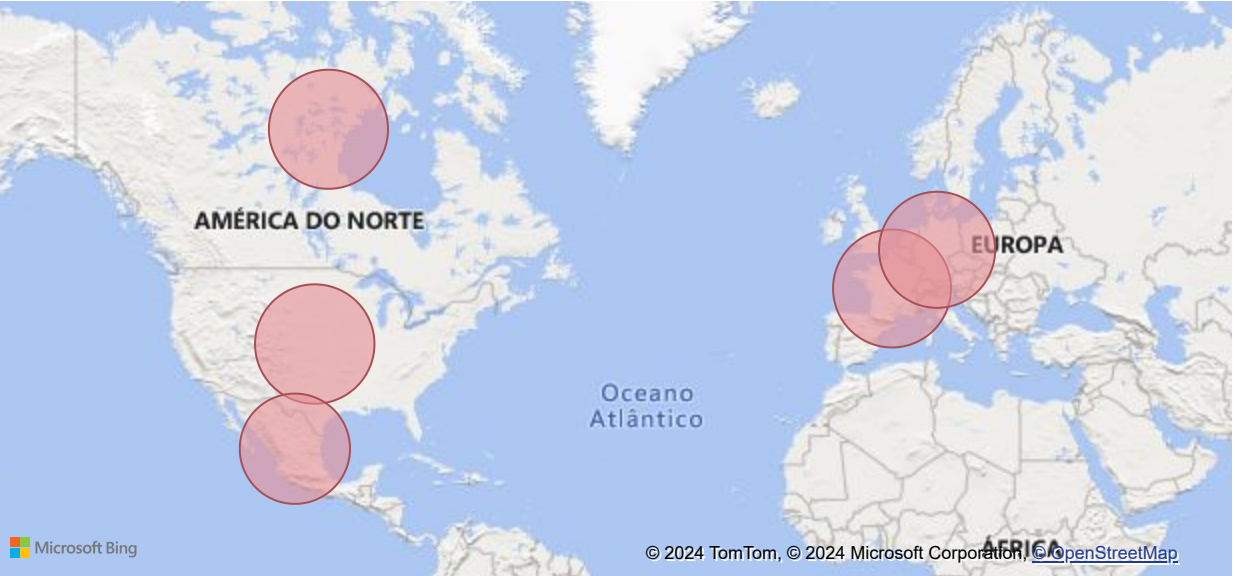


Distribuição de Lucro, Vendas e Unidades vendidas por país e segmento

Sum of Profit by Segment



Sum of Sales and Sum of Units Sold by Country



Sum of Profit by Country

