

Total Sales Revenue (IDR)

90.637.700

Number of Invoices

25

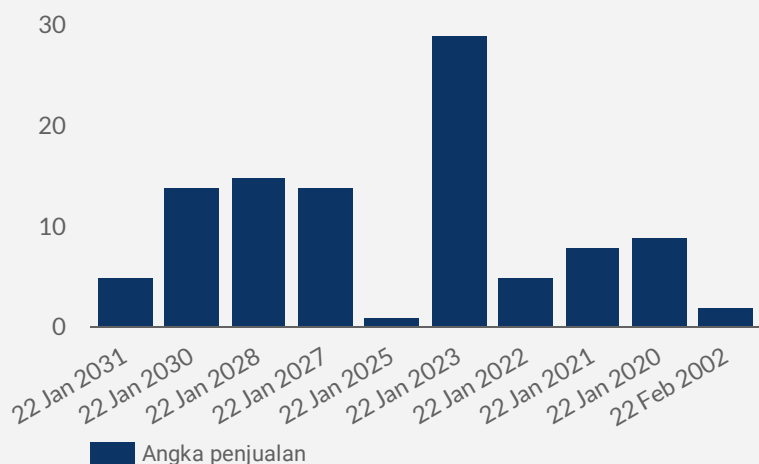
Number of Purchases

132

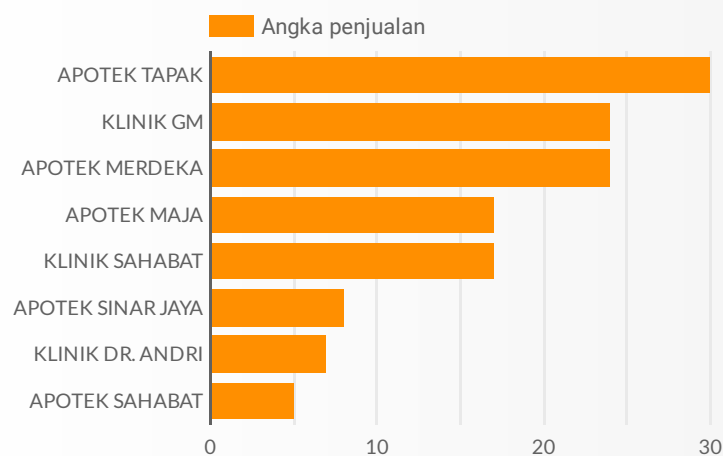
Number of Products Sold

2.154

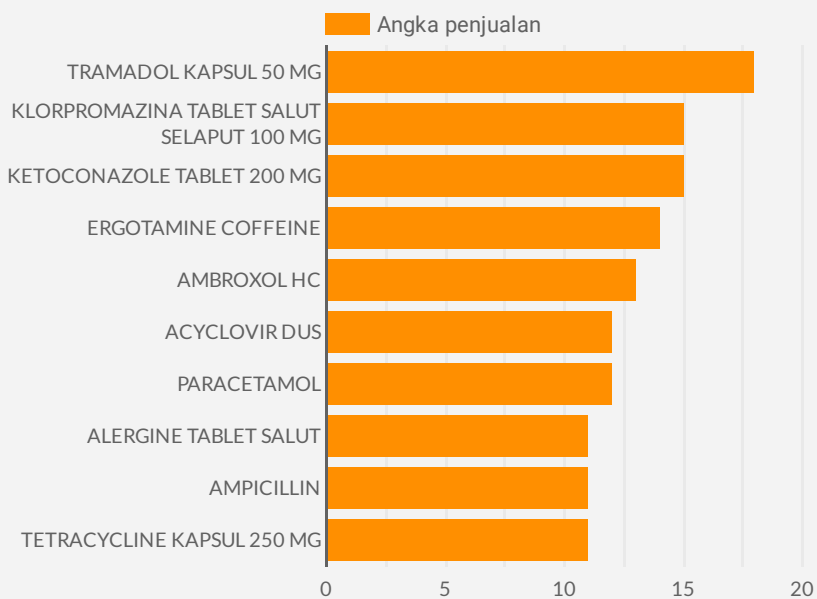
How are the sales trending?



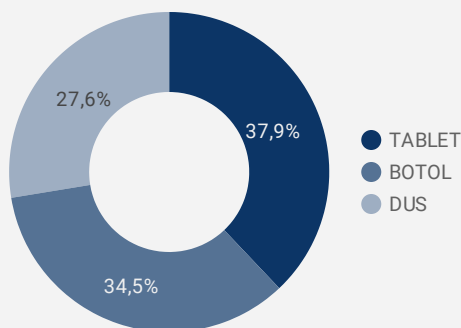
Which customer has the most purchases?



What is our top product?



Products Sold by Unit



Which transaction has the highest number of products purchased?

	ID Invoice	Customer	Number of Products
1.	IN6307	APOTEK MAJA	18
2.	IN6280	KLINIK SAHABAT	15
3.	IN6251	APOTEK TAPAK	12
4.	IN6308	KLINIK GM	8
5.	IN6052	APOTEK SINAR JAYA	5

1 - 5 / 5

Total revenue of each customer

	Customer	Cabang	Grand Total
1.	APOTEK MERDE...	Bandung	30.030.900
2.	APOTEK TAPAK	Aceh	18.330.100
3.	KLINIK SAHABAT	Tangerang	10.167.000
4.	KLINIK GM	Jakarta	9.469.900
5.	APOTEK SINAR J...	Bekasi	9.215.300
6.	APOTEK MAJA	Kuningan	8.853.800
7.	KLINIK DR. ANDRI	Lampung	2.681.200
8.	APOTEK SAHABAT	Padang	1.889.500

1 - 8 / 8