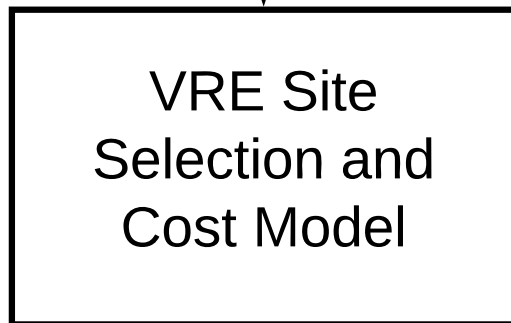
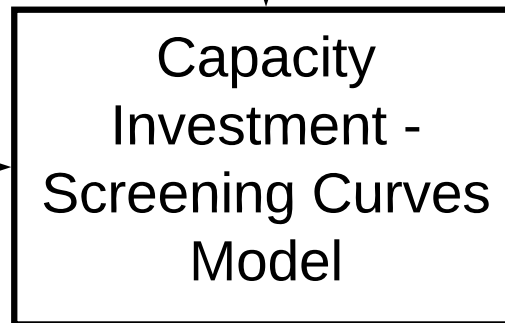


- VRE resource data
- Land use land cover
- Protected areas
- Elevation and slope
- VRE capital and O&M costs



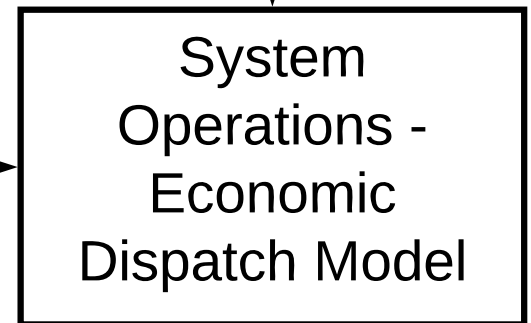
- VRE sites
- VRE generation profiles
- VRE direct levelized costs

- 2014 hourly load profile
- 2030 peak demand and energy forecast
- 2030 hourly load forecast
- New conventional capital and O&M costs



- New conventional capacity
- Capacity buildout costs

- Existing generation capacity and costs
- Constraints on conventional generation
- Emissions factors



- Energy generation
- System operations cost
- Carbon emissions

