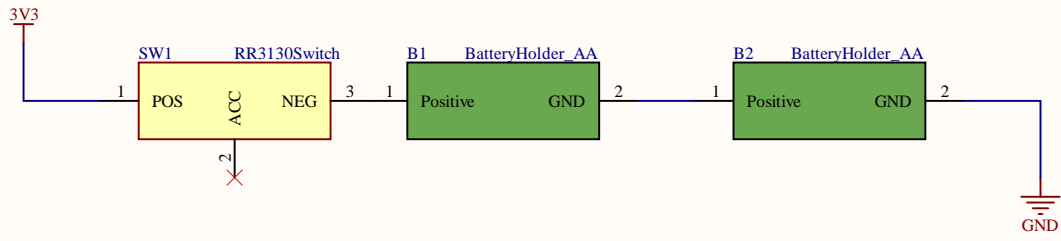
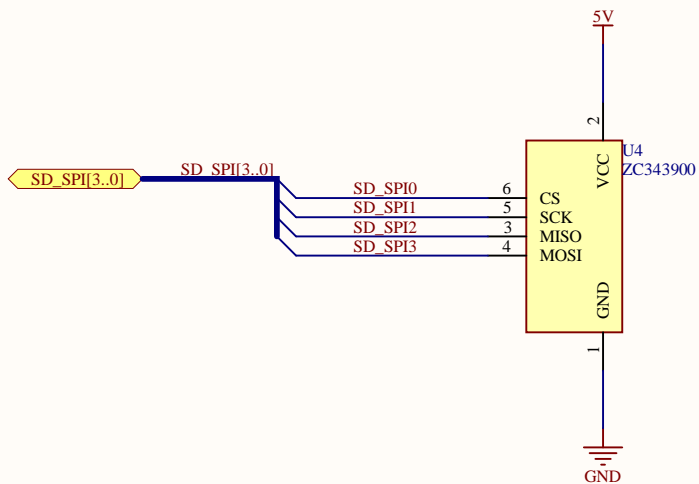


# POWER + INHIBIT SWITCH

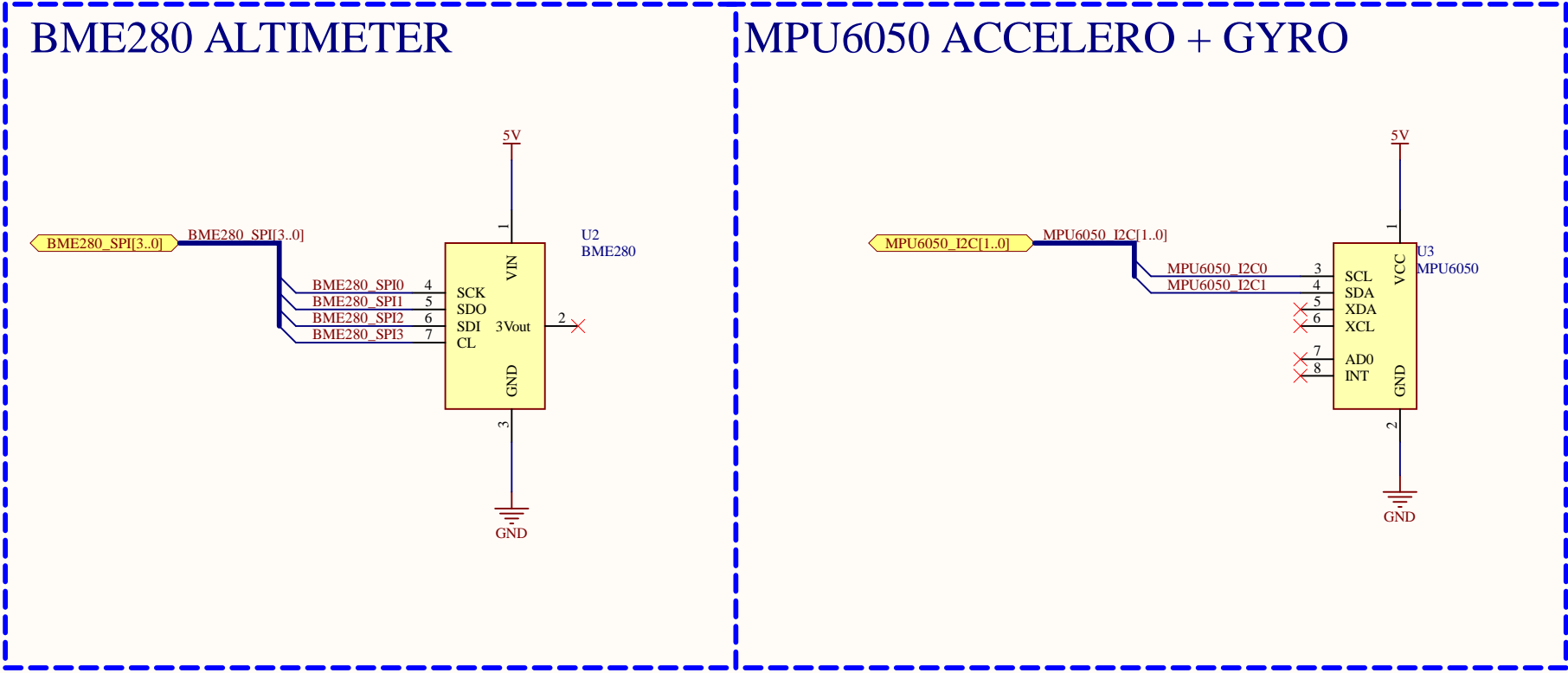


|            |                           |           |
|------------|---------------------------|-----------|
| Title      |                           |           |
| Size<br>A4 | Number                    | Revision  |
| Date:      | 5-26-2021                 | Sheet of  |
| File:      | C:\Repos\...\Power.SchDoc | Drawn By: |

# MICROSD ADAPTER



|            |                        |           |
|------------|------------------------|-----------|
| Title      |                        |           |
| Size<br>A4 | Number                 | Revision  |
| Date:      | 5-26-2021              | Sheet of  |
| File:      | C:\Repos\...\SD.SchDoc | Drawn By: |



|       |                             |           |
|-------|-----------------------------|-----------|
| Title |                             |           |
| Size  | Number                      | Revision  |
| A4    |                             |           |
| Date: | 5-26-2021                   | Sheet of  |
| File: | C:\Repos\...\Sensors.SchDoc | Drawn By: |

A

B

C

D

A

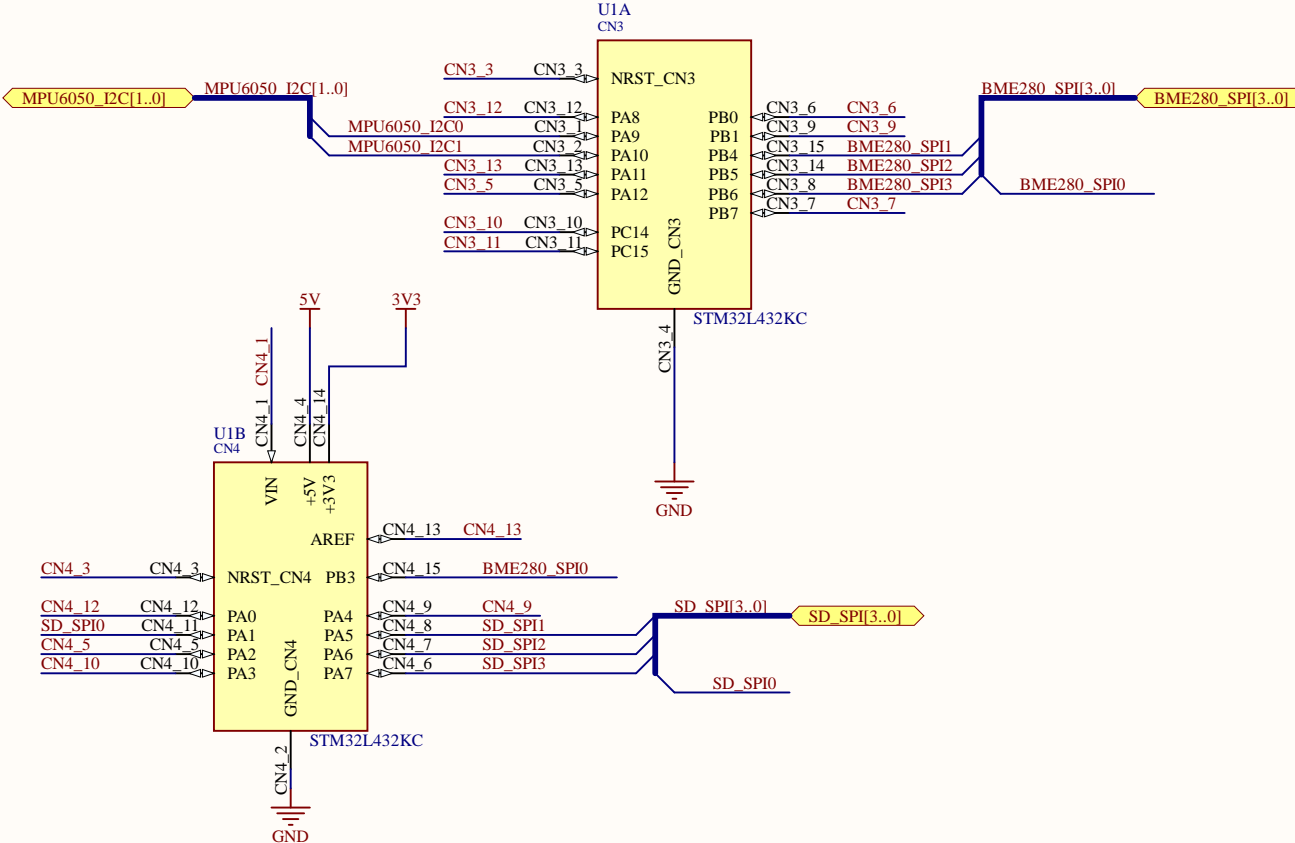
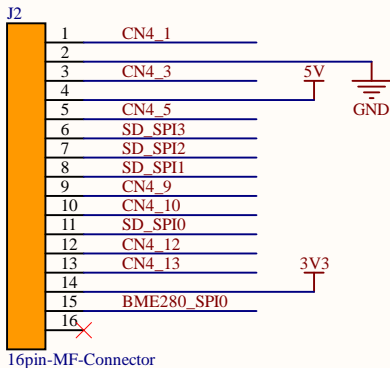

B

C

D

# DEBUG CONNECTOR

# STM32L432KC PINOUT



|       |                       |           |
|-------|-----------------------|-----------|
| Title |                       |           |
| Size  | Number                | Revision  |
| A4    |                       |           |
| Date: | 5-26-2021             | Sheet of  |
| File: | C:\Repos\STM32\SchDoc | Drawn By: |