


# HR Dashboard

Hy-Vee Insight

Total Emoplyess

1,470



Total Males

882  
60%

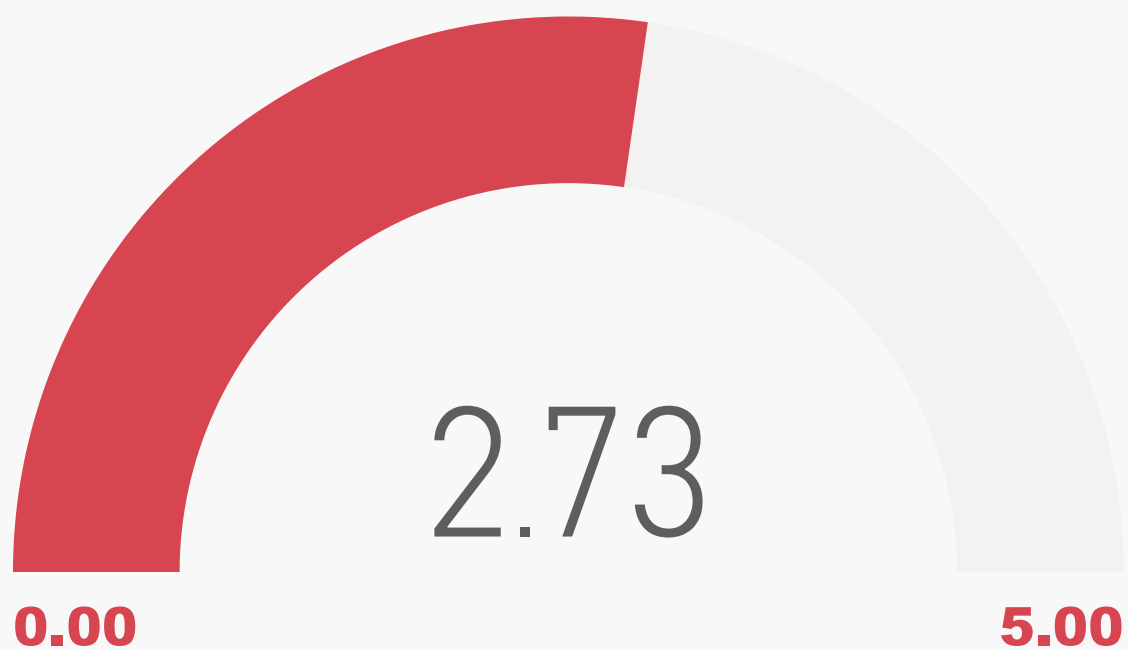


Total Females

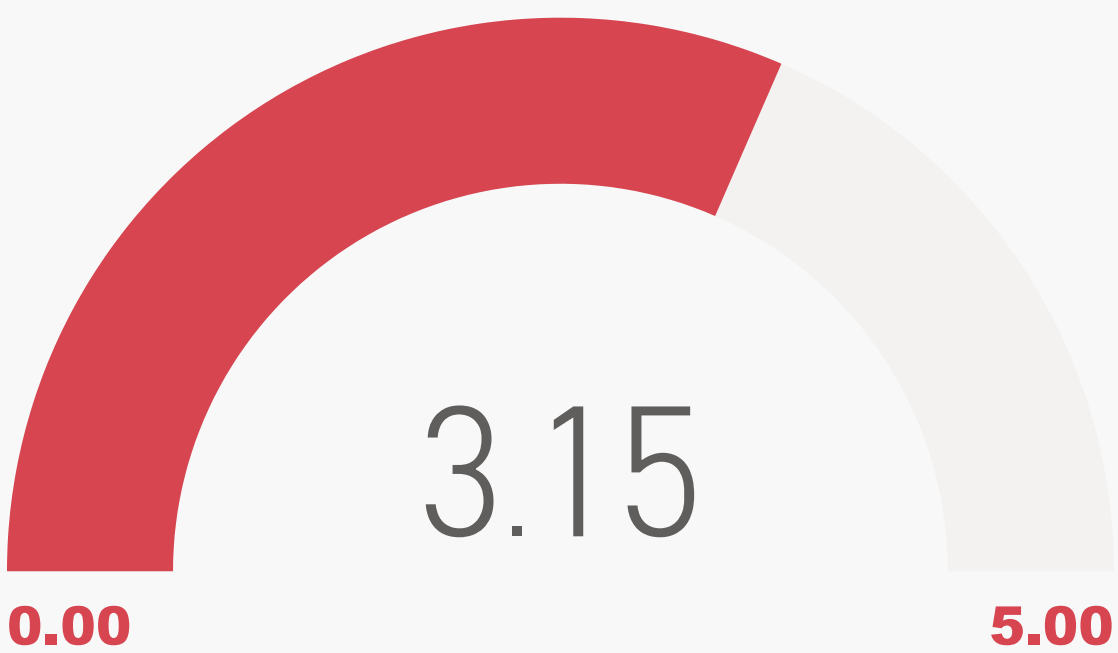
588  
40%

HyVee

Avg. Job Satisfaction



Avg. Perfomance Rating



## Avg. Salary by Job Role

JobRole	Total Employees	Avg. Yearly Salary
Assiant Managers	80	\$132,626.00
Cook Manager	52	\$133,480.00
Inventory Manager	326	\$136,112.39
IT	259	\$138,701.47
Manager	185	\$136,684.11
Marketing	131	\$139,026.56
Nutritionist	145	\$135,214.34
Regional Managers	292	\$138,754.52

Average Age

37

Avg. Hourly Pay

\$65.89

Service Year



## Total Emoplyess by Job Roles

