




PUNJAB STATE B. Ed. COMMON ENTRANCE TEST (C.E.T.) - 2023



Conducted by Guru Nanak Dev University, Amritsar

(PROVISIONAL)	Admit Card-cum-Roll No. Slip		(Candidate Copy)
  (Signature of Applicant)	Entrance Test Roll No.	21314	
	Application Form Serial No.	6792	
	Candidate Name	THALESH KASHYAP	
	Father Name	VIPAN KUMAR	
	Domicile / Category	Punjab State (85%) / Backward Classes/OBC	
	Date of Birth	7/3/2000	
	be admitted provisionally to the Punjab State B. Ed. Common Entrance Test - 2023 on 30th July, 2023 (SUNDAY) (10:30 AM - 1:00 PM) (Reporting Time: 9:30 AM)		
Centre Code and Name		(535) - Govt. Senior Secondary School (Multipurpose), Cinema Road, Ludhiana	
..... Candidate's Sign.	 Coordinator, Punjab State B. Ed. Common Entrance Test - 2023		

IMPORTANT NOTE

1. The Candidate **MUST REACH** at 9:30 AM at the allotted test center.
2. No Candidate shall be allowed to sit in the examination hall, who reports after 10:15 AM.
3. The Candidate must carry his/her admit card along with a self-attested additional photograph pasted on lower portion (University Copy) of the admit card. The candidate will hand over this lower portion (University Copy) to the invigilator.
4. The Candidate must bring an original photo ID proof(Driving License / Aadhar Card / PAN Card / Voter ID Card / Passport etc.) at the time of entrance test.
5. Candidates can carry Question Booklets with them only after the completion of Examination. The candidates will also be provided carbon copy (Candidate's Copy) of their OMR Answer Sheet.
6. Candidates must follow the Punjab State Government COVID-19 Guidelines, if any. (Printed On:21/07/2023)



(PROVISIONAL)	Admit Card-cum-Roll No. Slip (CET - 2023)		(University Copy)
30th July, 2023 (SUNDAY) (10:30 AM - 1:00 PM) (Reporting Time: 9:30 AM)			
  (Signature of Applicant)	Entrance Test Roll No.	21314	Please paste here a colour photograph, same as uploaded at the time of On-line application.
	Application Form Serial No.	6792	
	Candidate Name	THALESH KASHYAP	
	Father Name	VIPAN KUMAR	
	Domicile / Category	Punjab State (85%) / Backward Classes/OBC	
	Date of Birth	7/3/2000	
	Centre Code and Name	(535) - Govt. Senior Secondary School (Multipurpose),	

		Cinema Road, Ludhiana	
	<p>.....</p> <p>Candidate's Sign. (in the presence of Invigilator)</p>	<p>.....</p> <p>Invigilator's Sign.</p>	

कर्मचारी चयन आयोग
उत्तर पश्चिमी क्षेत्र, चंडीगढ़
वेबसाइट: www.sscnwr.org
हेल्पलाइन नम्बर: 0172-2744366
ई-मेल आई डी: sscnwrngoi@gmail.com



Staff Selection Commission
North Western Region, Chandigarh
Website: www.sscnwr.org
Helpline No. 0172-2744366
Email Id: sscnwrngoi@gmail.com

ई-प्रवेश प्रमाणपत्र / e-ADMISSION CERTIFICATE

मल्टी टास्किंग (गैर-तकनीकी) कर्मचारी, और हवलदार (सीबीआईसी और सीबीएन) परीक्षा, 2022
MULTI TASKING (NON-TECHNICAL) STAFF, AND HAVALDAR (CBIC & CBN) EXAMINATION, 2022



अनुक्रमांक सं. :

1402046814

Roll No. :

(यूजर आई डी के रूप में प्रयोग करें) (to be used as User ID)

परीक्षा के लिए पासवर्ड :

07032000

Password for Examination :

रजि. सं. :

40002124459

Registration No:

भाषा वरीयता:

English


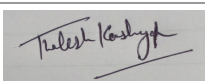
Language Preference:

प्रतिपिक के लिए विकल्प:

NO

Opted for Scribe:

परीक्षा तिथि / Exam Date	उपस्थित होने का समय / Reporting Time	प्रवेश बंद होने का समय / Entry Closing Time
16/06/2023	2:15 PM	3:00 PM

उम्मीदवार का नाम / Candidate's Name	उम्मीदवार का नया या बदला हुआ नाम / Candidate's New or Changed Name	लिंग/ Gender	
THALES KASHYAP		Male	
जन्म तिथि/ Date of Birth		श्रेणी/ Category	
07/03/2000		OBC	
उम्मीदवार का पता / Candidate's Address			
HOUSE NO 8365 NEW SUBHASH NAGAR GALI NO 02 LUDHIANA LUDHIANA PUNJAB - 141007			

परीक्षा की तिथि और समय / Date & Time of Examination	परीक्षा केन्द्र / Examination Venue
16/06/2023 3:30 PM TO 5:00 PM	iON Digital Zone iDZ 2 Paragpur Saffron Consulting Services, Saffron Tower, GT Road, Paragpur, Jalandhar, Punjab, India, 144005 Jalandhar JALANDHAR Punjab - 144005

- उम्मीदवार को एक मूल फोटो पहचान पत्र ले जाना चाहिए जिसमें जन्म तिथि (तिथि, माह और वर्ष सहित) एक ही जन्म तिथि हो, जैसा कि प्रवेश प्रमाण पत्र पर मुद्रित किया गया है।
- यदि फोटो पहचान पत्र में एक ही जन्म तिथि (तिथि, माह और वर्ष सहित) नहीं है, तो उम्मीदवार को अपनी जन्म तिथि के प्रमाण के रूप में एक अतिरिक्त प्रमाण पत्र (मूल में) ले जाना चाहिए।
- प्रवेश प्रमाण पत्र और फोटो आईडी / जन्म तिथि के समर्थन में लाए गए प्रमाण पत्र में उल्लिखित जन्म तिथि में बेमेल होने की स्थिति में, उम्मीदवार को परीक्षा में शामिल होने की अनुमति नहीं दी जाएगी।
- प्रवेश पत्र को अंतिम परिणाम तक सुरक्षित रूप से रखा जाना चाहिए। गायब होने की स्थिति में दोबारा रोल नंबर नहीं दिया जायेगा।

- Candidate must carry an original photo identity card having the same Date of Birth (including Date, Month & Year) as printed on the Admission Certificate.
- If photo identity card does not have the same Date of Birth (including Date, Month & Year) then the candidate must carry an additional certificate (in original) as proof of his/her Date of Birth.
- In case of mismatch in the Date of Birth mentioned in the Admission Certificate and photo ID/the certificate brought in support of Date of Birth, the candidate will not be allowed to appear in the examination.
- Admit card must be kept safely till final result. Roll Numbers cannot be given again if lost.

चरण-I / Tier-I	विषय / Subject		प्रश्नों की संख्या / अधिकतम अंक / Number of Questions/ Maximum Marks
(वस्तुनिष्ठ प्रकार) (Objective Type)	सत्र-I / Session-I		
	I	संख्यात्मक और गणितीय क्षमता Numerical and Mathematical Ability	20 / 60
	II	तर्क शक्ति एवं समस्या समाधान Reasoning Ability and Problem Solving	20 / 60
	सत्र-II / Session-II		
	I	सामान्य जानकारी General Awareness	25 / 75
	II	अंग्रेजी भाषा एवं ज्ञान English Language and Comprehension	25 / 75

STAFF SELECTION COMMISSION STAFF SELECTION COMMISSION STAFF SELECTION COMMISSION STAFF SELECTION COMMISSION STAFF SELECTION COMMISSION

- Please See Next Page -----

STAFF SELECTION COMMISSION STAFF SELECTION COMMISSION STAFF SELECTION COMMISSION STAFF SELECTION COMMISSION STAFF SELECTION COMMISSION

Staff Selection Commission will implement social distancing norms during the conduct of its Computer Based Examinations in adherence to the Govt. of India guidelines in the present scenario of Covid-19 to ensure health and safety of the candidates. Appropriate precautionary measures have been taken by the Commission for fair and transparent conduct of the examination without compromising on the safety of examiners and examinees. Candidates are required to adhere to the guidelines for social distancing and hygiene in their own interest. Non-adherence of social distancing norms and the following guidelines may lead to strict action against the erring candidate. The candidates are required to note and follow the following instructions:

1. In light of Covid-19 pandemic, the candidates are advised to reach the venue of examination well before gate closure time so as to avoid last minute crowding at the entry gate.
2. On reaching the examination venue, candidates are advised to follow social distancing norms and maintain distance of 6 feet between two candidates.
3. Mapping of candidate Roll Number and Lab Number will not be displayed outside the examination venue but will be provided to the candidates individually at the time of entry after verification of their Admission Certificate and ID Proof.
4. Facility for hand sanitization will be available at entry gate and also inside the examination venue. All candidates are required to sanitize their hands.
5. Contactless candidate verification will be conducted by flashing of admit card and valid Photo ID proof at Document Verification desk.
6. Ball pen and rough sheets will be provided to the candidates. Rough sheets and a Ball pen will be placed at the candidate seats. Additional Rough sheets, when demanded, will also be provided to the candidates. Candidates will be required to drop the rough sheets in the drop box provided in the Lab.
7. Candidates with fever, cough etc, will be allowed to appear in the examination in a separate/isolated seating arrangement.
8. Candidate may also use hand gloves at their discretion.
9. Candidates are required to undergo contact less frisking and temperature checking using thermo gun and they will be directed towards the document verification desk. The exam functionaries will examine the Admission Certificate, ID Proofs etc. and candidates will then move towards Registration desk.
10. At Registration desk, the photograph of the candidate will be captured. Biometric / thumb impression will also be taken.
11. Candidates will then be guided to his allocated seats.
12. Candidates are advised to sanitize their hands before and after filling the Commission Copy and Attendance Sheet.
13. On completion of a shift, the candidates will be permitted to move out in an orderly manner – one candidate at a time.
14. Rough sheets will be dropped by the candidates in the designated box at the exit of the examination lab.

-----Please See Next Page -----

COVID-19 Self Declaration Form

I hereby declare that I haven't been tested positive for Corona Virus.

Candidate Name: _____

Candidate Roll No.: _____

Exam Name: _____



Exam Date: _____

Exam Shift: _____

Exam Venue Name: _____

Signature of Candidate: _____

INSTRUCTIONS TO BE FOLLOWED DURING THE EXAMINATION (ONLY FOR COMPUTER BASED EXAMINATION)**Please read the instructions carefully****General Instructions:**

1. The clock will be set at the server. The countdown timer in the top right corner of screen will display the remaining time available for you to complete the examination. When the timer reaches zero, the examination will end by itself. You will not be required to end or submit your examination.
2. The Question Palette displayed on the right side of screen will show the status of each question using one of the following symbols:
 - 1 You have not visited the question yet.
 - 2 You have not answered the question.
 - 3 You have answered the question.
 - 4 You have NOT answered the question, but have marked the question for review.
 - 5 The question(s) "Answered and Marked for review" will be considered for evaluation.
3. The Marked for Review status for a question simply indicates that you would like to look at that question again.
4. You can click on the ">" arrow which appears to the left of question palette to collapse the question palette thereby maximizing the question window. To view the question palette again, you can click on "<" which appears on the right side of question window.
5. You can click on your **"Profile"** image on top right corner of your screen to change the language during the exam for entire question paper. On clicking of Profile image you will get a drop-down to change the question content to the desired language.
6. You can click on  to navigate to the bottom and  to navigate to the top of the question area, without scrolling.

Navigating to a Question:

7. To answer a question, do the following:
 - a. Click on the question number in the Question Palette at the right of your screen to go to that numbered question directly. By selecting answer to this question and thereafter going to the next question directly from question palette does NOT save your answer to the current question.
 - b. Click on **Save & Next** to save your answer for the current question and then go to the next question.
 - c. Click on **Mark for Review & Next** to save your answer for the current question, mark it for review, and then go to the next question.

Answering a Question:

8. Procedure for answering a multiple choice type question:
 - a. To select your answer, click on the button of one of the options
 - b. To deselect your chosen answer, click on the button of the chosen option again or click on the **Clear Response** button
 - c. To change your chosen answer, click on the button of another option
 - d. To save your answer, you MUST click on the **Save & Next** button
 - e. To mark the question for review, click on the **Mark for Review & Next** button.
9. To change your answer to a question that has already been answered, first select that question for answering and then follow the procedure for answering the question.

Navigating through sections:

10. Sections in this question paper are displayed on the top bar of the screen. Questions in a section can be viewed by clicking on the section name. The section you are currently viewing is highlighted.
11. After clicking the **Save & Next** button on the last question for a section, you will automatically be taken to the first question of the next section.
12. You can shuffle between sections and questions anytime during the examination as per your convenience.
13. Candidate can view the corresponding section summary as part of the legend that appears in every section above the question palette.

Instruction for images:

14. To zoom the image provided in the question roll the cursor over it.

