

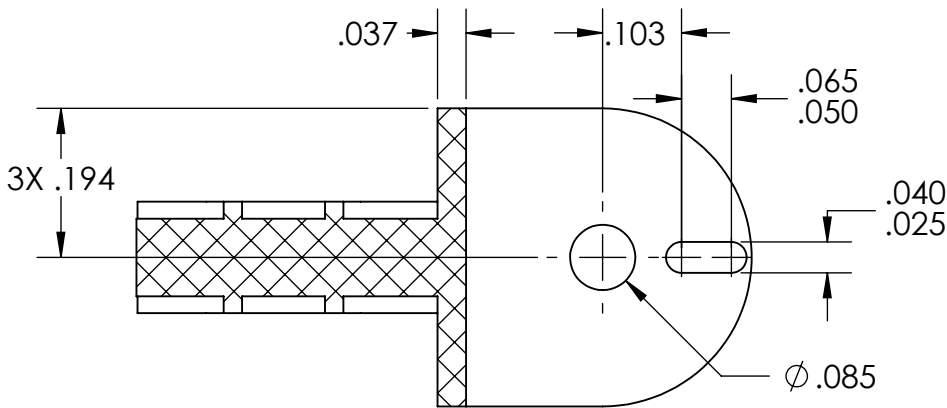
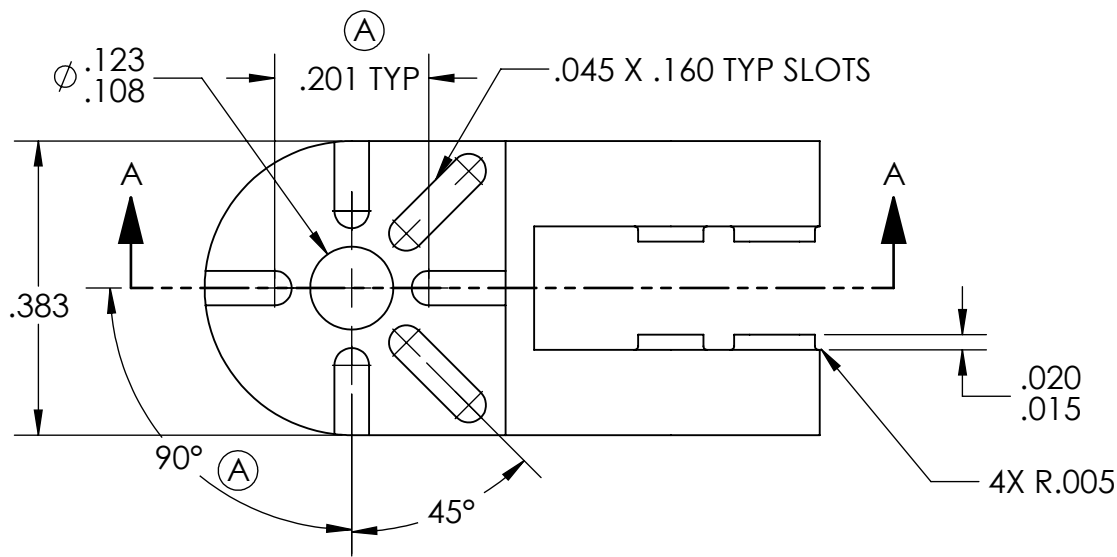
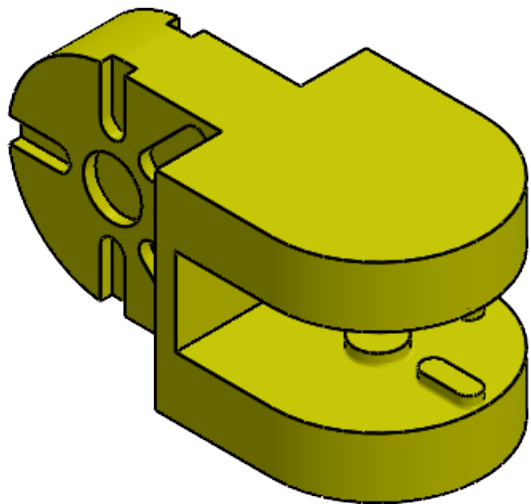
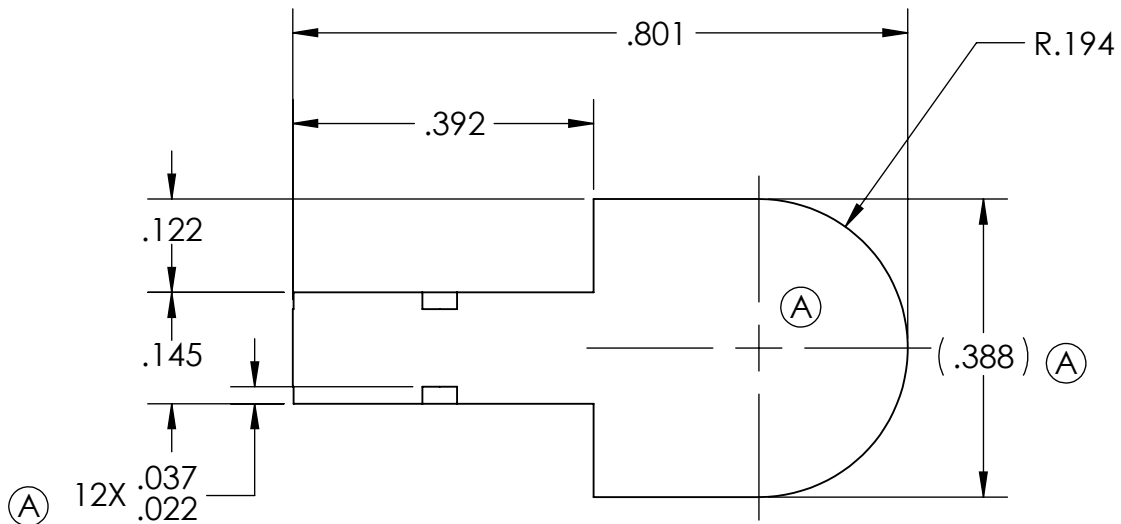
4

3

2

1

REVISIONS				
ZONE	REV.	DESCRIPTION	DATE	APPROVED
	-	INITIAL RELEASE	12/3/2023	CBM
A1, A2, A4, B3, B4	A	UPDATED .022-.037 DIM TO 12X, WAS 14X, ADDED CENTER MARK, CHANGED .39 TO REFERENCE, WAS .388. UPDATED .201 TYP, WAS .201, ADDED 90° CALLOUT. UPDATED PART NUMBER TO DR41B5, WAS BODY 5. ADDED ANSI Y14.5	12/9/2023	CBM



SECTION A-A

**PROPRIETARY AND CONFIDENTIAL**  
THE INFORMATION CONTAINED IN THIS DRAWING IS THE SOLE PROPERTY OF MANNING FABRICATION. ANY REPRODUCTION IN PART OR AS A WHOLE WITHOUT THE WRITTEN PERMISSION OF MANNING FABRICATION IS PROHIBITED.

		UNLESS OTHERWISE SPECIFIED:
		DIMENSIONS ARE IN INCHES
		TOLERANCES:
		FRACTIONAL $\pm 1/16$
		ANGULAR: MACH $\pm 1^\circ$ BEND $\pm 1^\circ$
		TWO PLACE DECIMAL $\pm .03$
		THREE PLACE DECIMAL $\pm .01$
		INTERPRET GEOMETRIC TOLERANCING PER: ANSI Y14.5
		MATERIAL
		ABS
		FINISH
		VARIOUS COLORS
NEXT ASSY	USED ON	
APPLICATION		DO NOT SCALE DRAWING

NAME		DATE	MANNING FABRICATION	
DRAWN		CBM		
CHECKED				
ENG APPR.				
MFG APPR.			TITLE:	
Q.A.				
COMMENTS:			CONNECTION PIECE	
SIZE	DWG. NO.	REV		
B	DR41B5	A		
SCALE: 4:1		WEIGHT: 0.002	SHEET 1 OF 1	

3

2

1