










# RAINBOW FLYING SAUCER UFO UAP BRICK STITCH PATTERN



## Bead Legend

Bead	Symbol	Count	Description
	R	19	Red (Primary Earthtones Mix #CM9)
	O	19	Orange (Primary Earthtones Mix #CM9)
	Y	19	Yellow (Primary Earthtones Mix #CM9)
	G	19	Green (Primary Earthtones Mix #CM9)
	B	19	Blue (Primary Earthtones Mix #CM9)
	P	20	Purple (Primary Earthtones Mix #CM9)
	S	96	Opaque-Frosted Gray (TR-11-53F)
	D	67	Opaque-Frosted Jet (TR-11-49F)

## Material List

- 1.) Berkley FireLine .006 in/.015mm Black Beading Thread
- 2.) Opaque-Frosted Gray 11/0 Toho Beads (TR-11-53F)
- 3.) Opaque-Frosted Jet 11/0 Toho Beads (TR-11-49F)
- 4.) Primary Earthtones Mix 11/0 Toho Beads (TR-11-CM9)

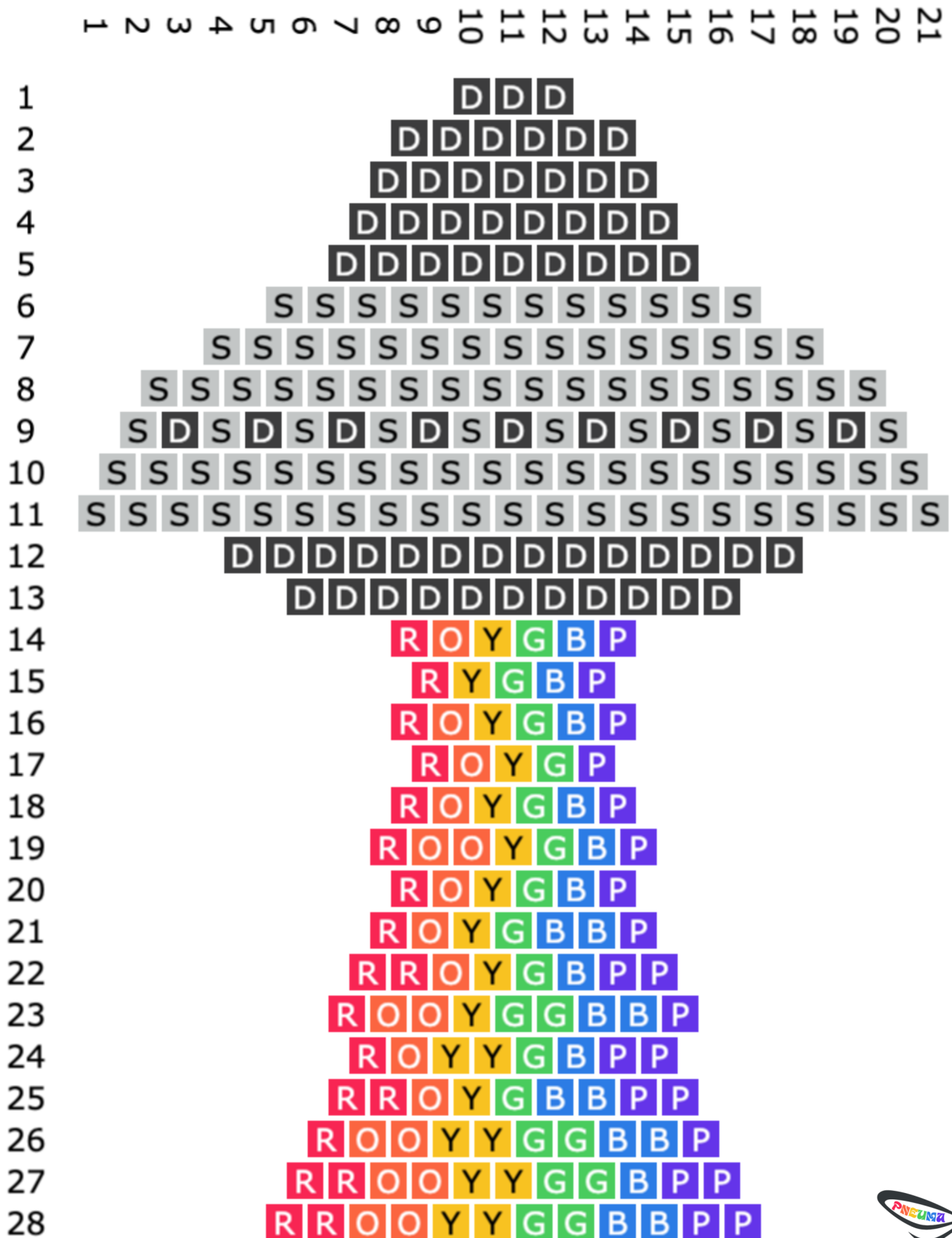
## Tool List

- 1.) Size 11 Beadling needle
- 2.) Thread Snips
- 3.) Measuring Tape

The lists above show the recommended materials and tools used to create this pattern. Use these as guidelines and feel free to experiment with different colors and materials to make it your own. Happy crafting!



# Pattern Diagram



# Word Chart

Row 1: → 9\*, 3D, 9\*

Row 2: ← 7\*, 6D, 8\*

Row 3: → 7\*, 7D, 7\*

Row 4: ← 6\*, 8D, 7\*

Row 5: → 6\*, 9D, 6\*

Row 6: ← 4\*, 12S, 5\*

Row 7: → 3\*, 15S, 3\*

Row 8: ← 1\*, 18S, 2\*

Row 9: → 1\*, 1S, 1D, 1S, 1D, 1S, 1D, 1S, 1D, 1S, 1D, 1S, 1D, 1S, 1D, 1S, 1D, 1S, 1\*

Row 10: ← 20S, 1\*

Row 11: → 21S

Row 12: ← 3\*, 14D, 4\*

Row 13: → 5\*, 11D, 5\*

Row 14: ← 7\*, 1P, 1B, 1G, 1Y, 1O, 1R, 8\*

Row 15: → 8\*, 1R, 1Y, 1G, 1B, 1P, 8\*

Row 16: ← 7\*, 1P, 1B, 1G, 1Y, 1O, 1R, 8\*

Row 17: → 8\*, 1R, 1O, 1Y, 1G, 1P, 8\*

Row 18: ← 7\*, 1P, 1B, 1G, 1Y, 1O, 1R, 8\*

Row 19: → 7\*, 1R, 2O, 1Y, 1G, 1B, 1P, 7\*

Row 20: ← 7\*, 1P, 1B, 1G, 1Y, 1O, 1R, 8\*

Row 21: → 7\*, 1R, 1O, 1Y, 1G, 2B, 1P, 7\*

Row 22: ← 6\*, 2P, 1B, 1G, 1Y, 1O, 2R, 7\*

Row 23: → 6\*, 1R, 2O, 1Y, 2G, 2B, 1P, 6\*

Row 24: ← 6\*, 2P, 1B, 1G, 2Y, 1O, 1R, 7\*

Row 25: → 6\*, 2R, 1O, 1Y, 1G, 2B, 2P, 6\*

Row 26: ← 5\*, 1P, 2B, 2G, 2Y, 2O, 1R, 6\*

Row 27: → 5\*, 2R, 2O, 2Y, 2G, 1B, 2P, 5\*

Row 28: ← 4\*, 2P, 2B, 2G, 2Y, 2O, 2R, 5\*

\* = space between beads

