



\$24.9M

REVENUE

\$10.5M

PROFIT

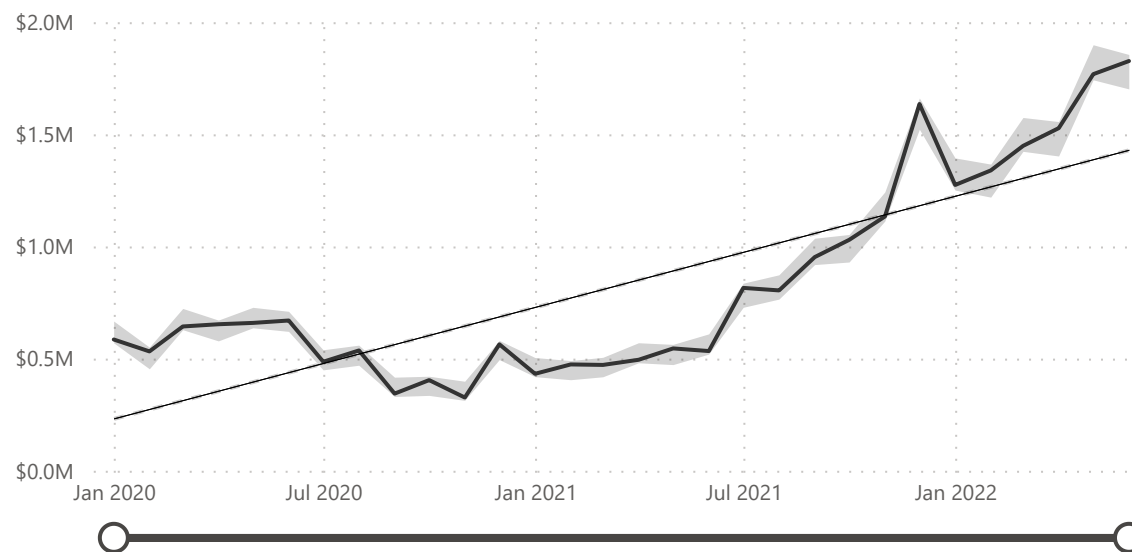
25.2K

ORDERS

2.2%

Return Rate

Revenue Trending



Monthly Revenue

\$1.83M✓

Prev Month: \$1.77M (+3.31%)

Monthly Orders

2146!

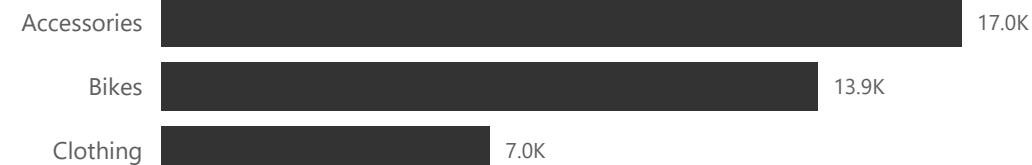
Prev Month: 2165 (-0.88%)

Monthly Returns

166✓

Previous Month: 169 (+1.78%)

Orders by Category



Top 10 Products

	Orders	Revenue	Return %
Water Bottle - 30 oz.	3983	\$39,755	1.95%
Patch Kit/8 Patches	2952	\$13,506	1.61%
Mountain Tire Tube	2846	\$28,333	1.64%
Road Tire Tube	2173	\$17,265	1.55%
Sport-100 Helmet, Red	2099	\$73,444	3.33%
AWC Logo Cap	2062	\$35,882	1.11%
Sport-100 Helmet, Blue	1995	\$67,120	3.31%
Fender Set - Mountain	1975	\$87,041	1.36%
Sport-100 Helmet, Black	1940	\$65,270	2.68%
Mountain Bottle Cage	1896	\$38,062	2.02%

Most Ordered Product Type:

Tires and Tubes

Most Returned Product Type:

Shorts

Select all

Europe

North America

Pacific





Selected Product:

Patch Kit/8
Patches

Monthly Orders vs Target



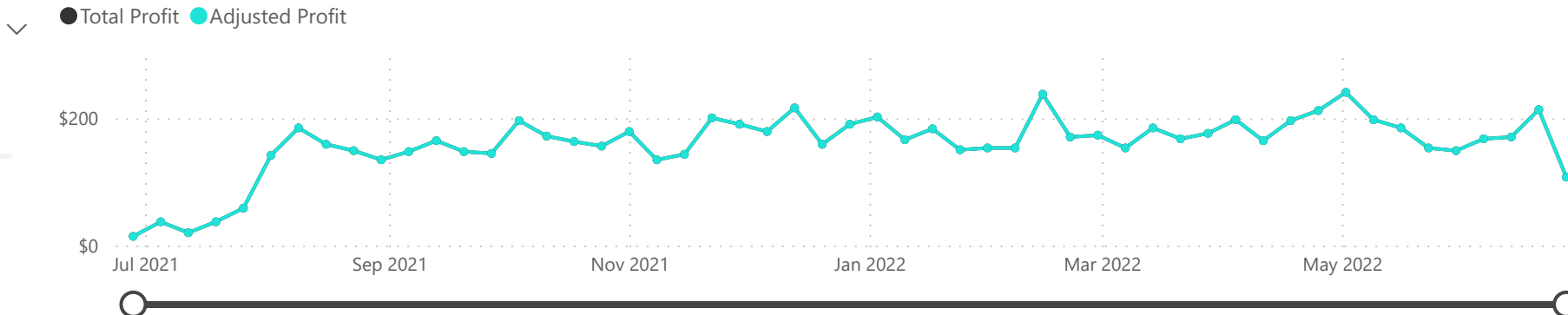
Monthly Revenue vs Target



Monthly Profit vs Target

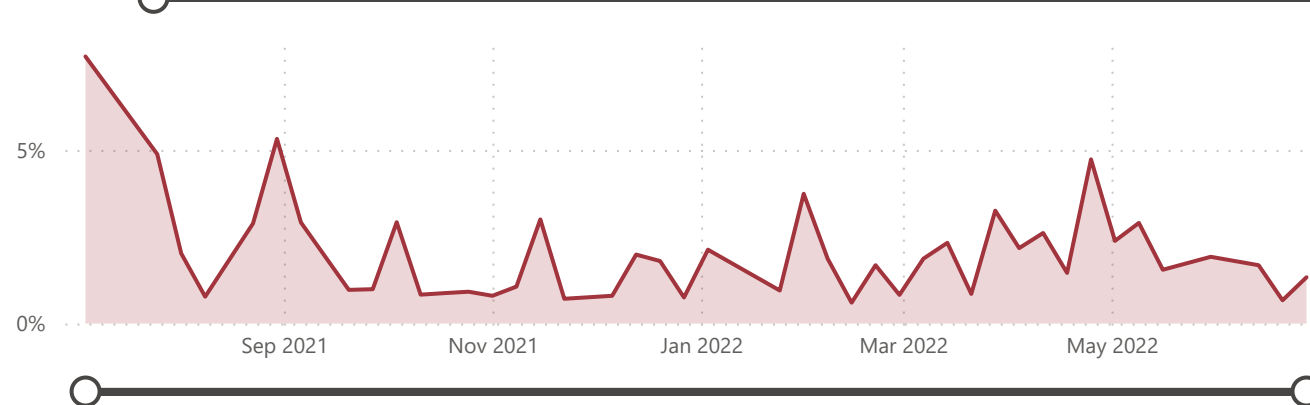


Price Adjustment



Product Metric Selection

- ☐ Orders
- ☐ Revenue
- ☐ Profit
- ☐ Returns
- ☒ Return %



Report Summary

Total orders for
[Patch Kit/8 Patches](#) was [265](#)

All metrics trended up between
[Monday, June 28, 2021](#) and
[Monday, June 27, 2022](#), each
increasing by [650.00%](#).

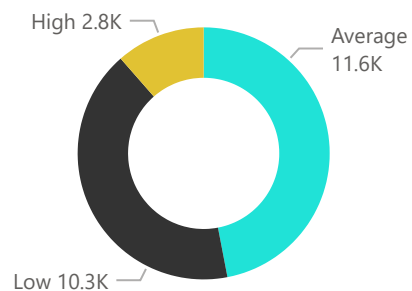
17.4K

UNIQUE CUSTOMERS

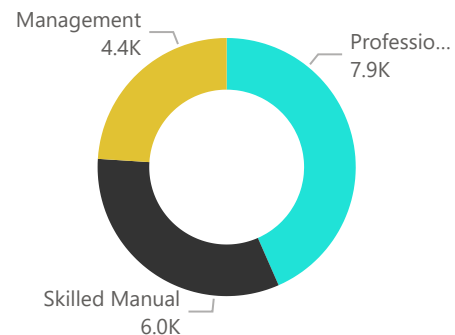
\$1,431

REVENUE PER CUSTOMER

Orders by Income Level

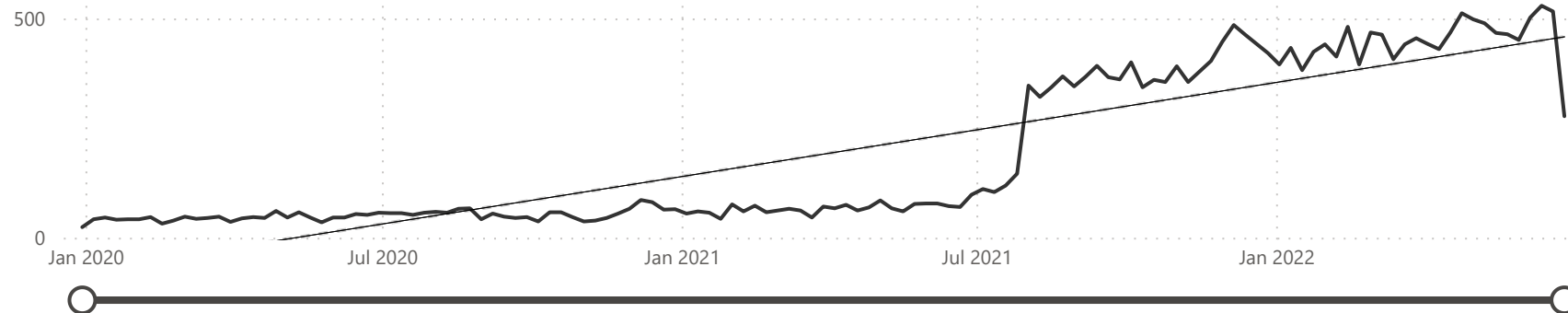


Orders by Occupation



Total Customers

Revenue per Customer



Top 100 Customers

Customer Key	Full Name	Orders	Revenue
11433	Mr. Maurice Shan	6	\$12,408
11439	Mrs. Janet Munoz	6	\$12,015
11241	Mrs. Lisa Cai	7	\$11,330
11417	Mrs. Lacey Zheng	7	\$11,086
11420	Mr. Jordan Turner	7	\$11,022
11242	Mr. Larry Munoz	7	\$10,852
13263	Mrs. Kate Anand	4	\$10,437
12655	Mr. Larry Vazquez	4	\$10,395
11425	Mrs. Ariana Gray	6	\$10,391
12631	Mr. Clarence Gao	4	\$10,332
12650	Mr. Aaron Wright	4	\$10,329
13405	Mr. Ethan Bryant	4	\$10,309
11429	Mr. Marco Lopez	6	\$10,290
12632	Mrs. Bonnie Nath	4	\$10,283
Total		1272	\$615,329

2020

2022

Top Customer (by revenue):

Mr. Maurice Shan

Orders:

6

Revenue:

12.4K



among average income level customers in 2022 lacey zheng has highest revenue