

AICTE Student Learning Assessment Project

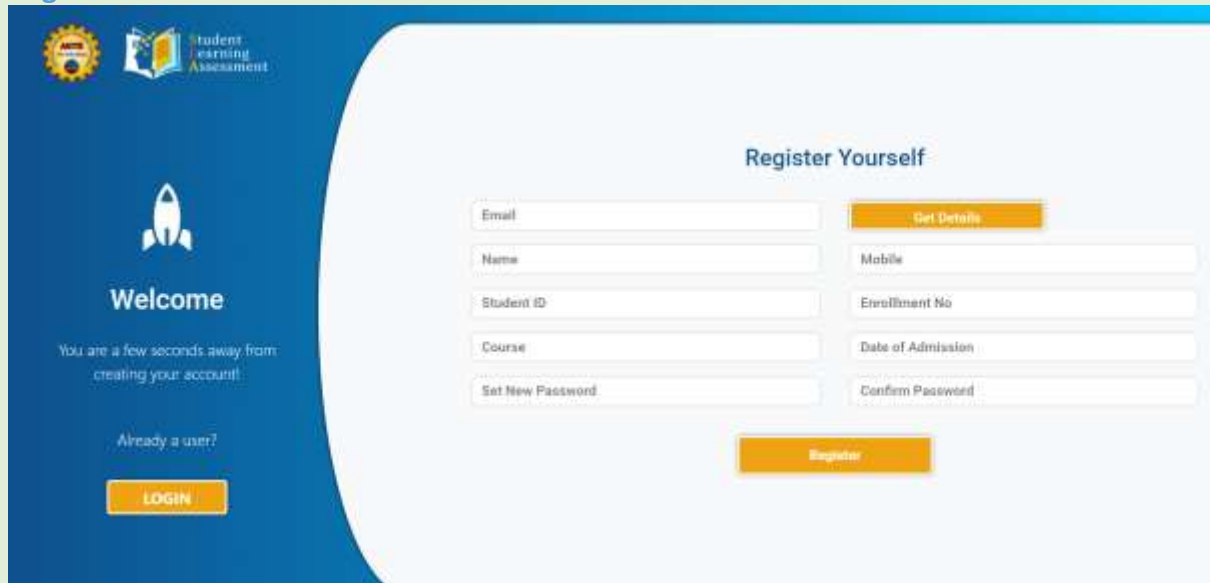


User Manual for Students

Registration- Student can be register by itself but they need to be verified by the Institute or the faculty member for the self- Assessment.

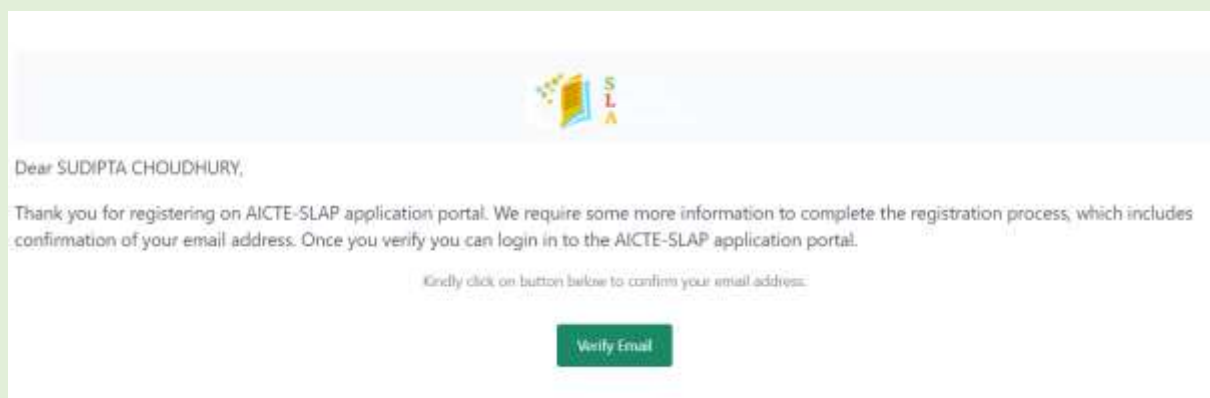
- AICTE and Non AICTE Approved Institute Students Can Register
- Can give Assessment taken by Institute/Faculty/ Head of the Department
- Can take Self- Assessment
- See the Assessment Dashboard for Self
- Report Generation

Registration for Student



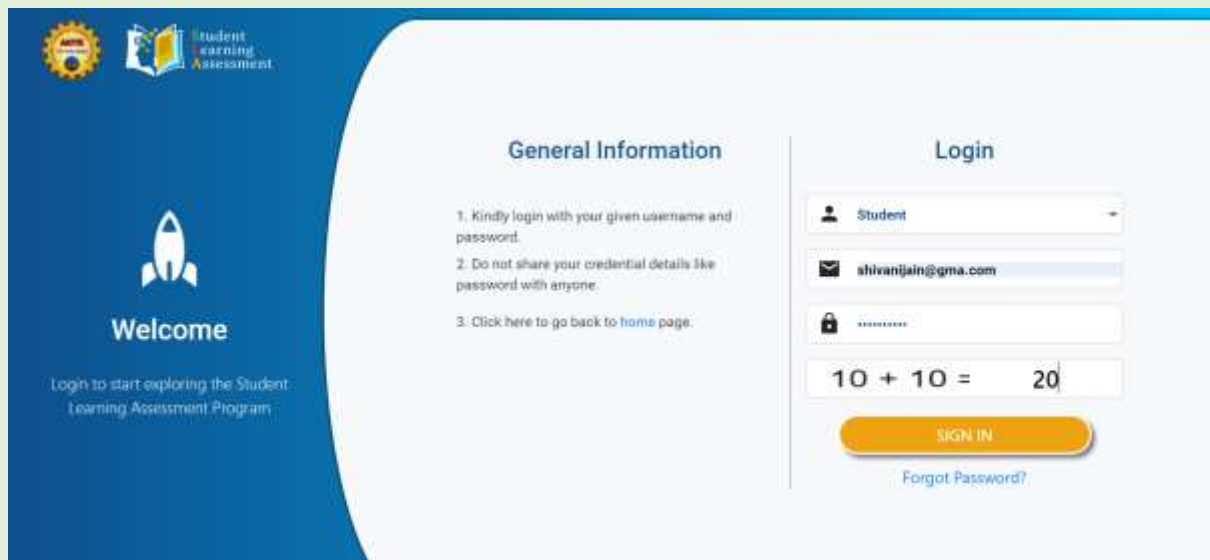
The screenshot shows the 'Register Yourself' page of the AICTE Student Learning Assessment portal. On the left, a blue sidebar contains the AICTE logo, the text 'Student Learning Assessment', a rocket icon, and a 'Welcome' message: 'You are a few seconds away from creating your account!'. Below this is a 'LOGIN' button and a link 'Already a user?'. The main white area is titled 'Register Yourself' and contains a form with the following fields: Email, Name, Student ID, Course, Set New Password, Mobile, Enrollment No, Date of Admission, and Confirm Password. There is a 'Get Details' button next to the Email field and a 'Register' button at the bottom right of the form.

Verifying the email for the registration



The screenshot shows an email verification message from AICTE-SLAP. At the top is the AICTE-SLAP logo. The email is addressed to 'Dear SUDIPTA CHOUDHURY,'. The body text reads: 'Thank you for registering on AICTE-SLAP application portal. We require some more information to complete the registration process, which includes confirmation of your email address. Once you verify you can login in to the AICTE-SLAP application portal.' Below this text is a link 'Kindly click on button below to confirm your email address:' and a green 'Verify Email' button.

Login as student



Welcome

Login to start exploring the Student Learning Assessment Program

General Information

1. Kindly login with your given username and password.
2. Do not share your credential details like password with anyone.
3. Click here to go back to [home](#) page.

Login

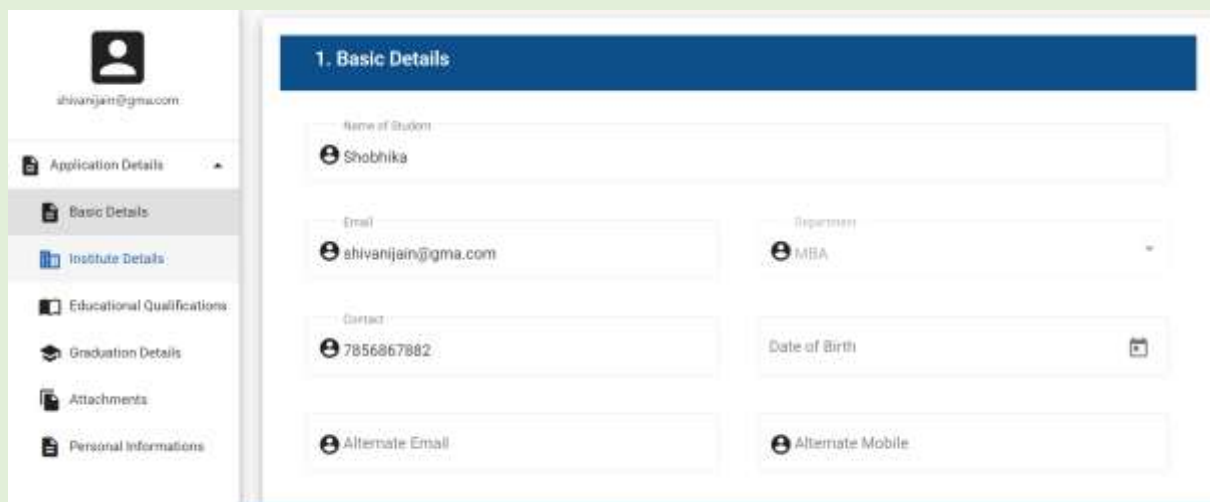
Student

shivanjain@gmail.com

10 + 10 = 20

SIGN IN

[Forgot Password?](#)



1. Basic Details

Name of Student
Shobhika

Email
shivanjain@gmail.com

Department
MBA

Contact
7856867882

Date of Birth

Alternate Email

Alternate Mobile

Fill up the basic details of the students and submit the information.

Document Required –Basic Details

Photograph

Signature specimen

College-ID

7. Preview & Submit
 Print

Basic Details

Name of Student

Email

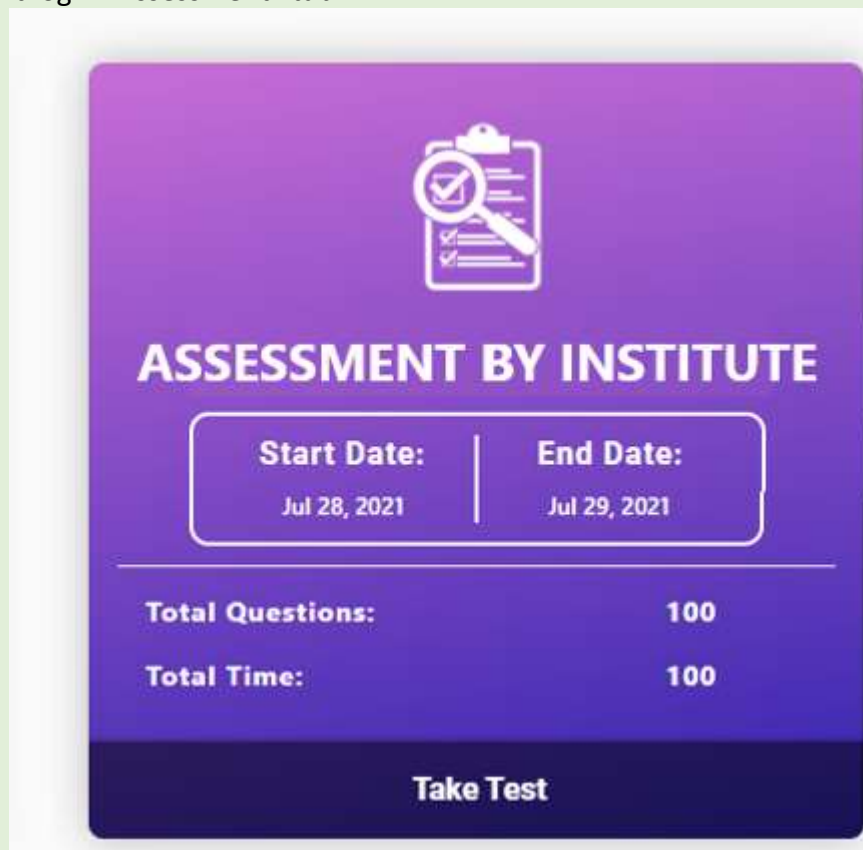
Department

Assessment assigned by the Institute


Students pending for approval								
Search		Department		Level				
Date(From) 7/28/2021		Date(To) 7/29/2021						
	Student Id	Name	Enrollment No.	Department	Admission Year	Current Year	Email	Mobile
<input type="checkbox"/>	SLAS100016	RaviKumar	10614994	Electronics and Communication Engineering	2020	2	ravijay93@gmail.com	9717409489
<input checked="" type="checkbox"/>	SLAS100020	Pankaj Verma	0901CS1611113	Mechanical Engineering	2020	2	pankaj.verma@test.com	7887878874
<input checked="" type="checkbox"/>	SLAS100022	Nishant Jain	cs/2019/2014	MCA	2019	2	a@a.com	9666666666




In the student login “Assessment” tab




Assessment Guidelines




100 Questions in 100 Minutes
There are 100 question in Assessment and timed with max. 100 minutes. Please make note of your assessment time limits. No breaks allowed during assessment.




Switch off Mobiles
Mobile phones should be switched off during the assessment test.




Sample Question Screen
Click on left image to see in full screen.



Physical/ Digital Resources
During the assessment session any physical/ digital type of resources are not allowed.



Close Irrelevant Tabs & windows
The only tabs and windows open during the session should be those required for the assessment test.



No Copy, Paste, Print content
During the assessment session student is not allowed to copy, paste, print screen or take print of assessment.

Note :

- In the Engineering assessment you will be remembering, understanding and applying the concepts which you had learned till now.
- In the Aptitude assessment you will be assessed on your ability to handle Physical, Spiritual, Mental, Social and Financial situations.
- Be creative in the aptitude assessment and make your best choice.
- This assessment is not a test and it will help AICTE in improving the Quality of Engineering Education in India.

☒ I have read, Understand and will adhere to the assessment guidelines.

Activate Windows
Go to Settings to activate Windows.

START

AICTE Student Learning Assessment Project

Time Left: 1h 27m 13s

Question 1 :

A compound proposition that is always true is called a **Tautology**.

Contradiction

Welcome to AICTE Student Learning Assessment Portal!
Before starting the assessment, let's have a little introduction to the Portal.

1 of 10

Prev **Next**

Aptitude Questions (48)

Questions for Review (0)

Activate Windows
Go to Settings to activate Windows.

AICTE Student Learning Assessment Project

SUBMIT

Time Left: 98m 59s

Question 1 :

The total hardness value obtained from water analysis is found to be 116 mg/l. The analysis of a water sample further shows that the concentration of all the three principle cations causing hardness is numerically the same. If the Carbonate Hardness is 58 mg/l, the value of non carbonate hardness is --- mg/l

☐ 58 (Correct Option) ☐ 116

☐ 200 ☐ 250

Engineering Questions (48)

Aptitude Questions (55)

Questions for Review (0)

Activate Windows
Go to Settings to activate Windows.

Prev **Next** **Skip & Next (0)** **Mark for Review (0)** **Save & Next (0)**

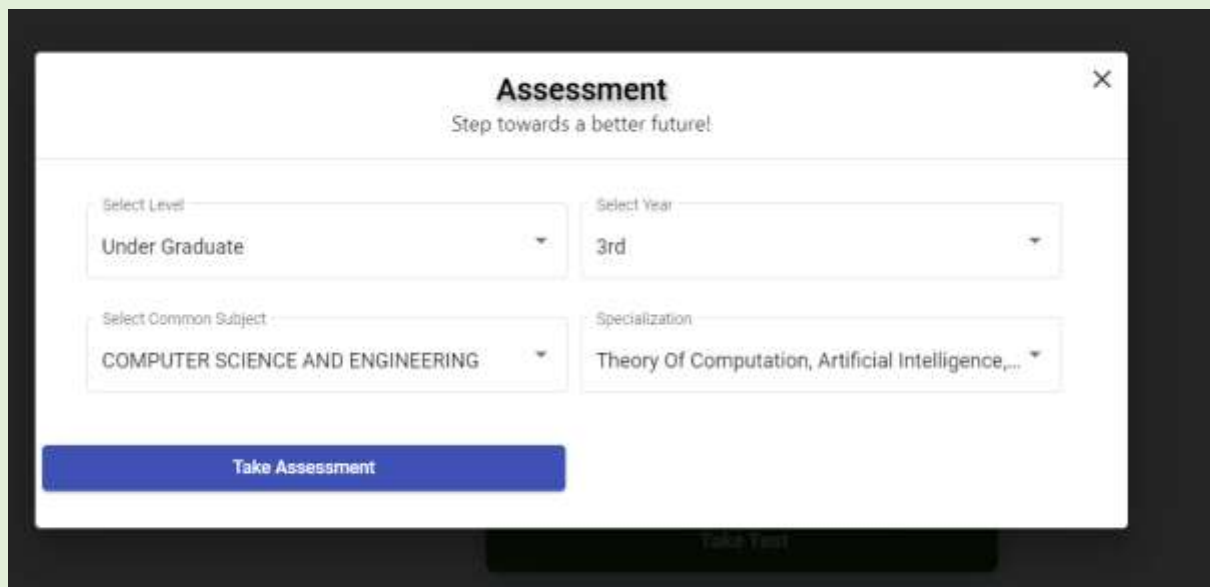
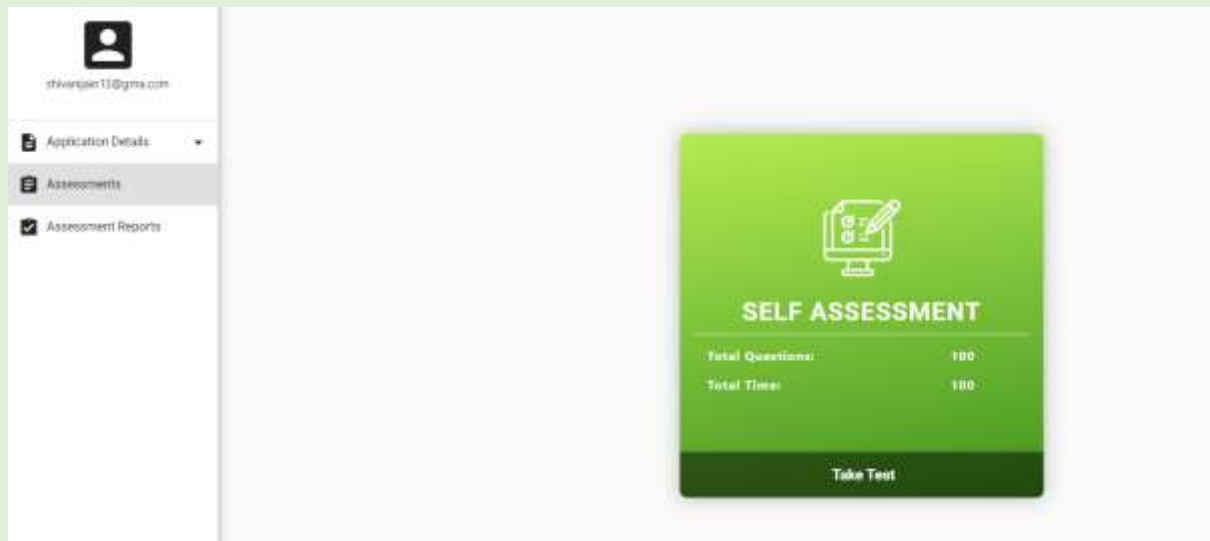
After Submitting The assessment




After Submitting the Assessment, a Report will be generated.



Self-assessment _ student can take the self-assessment for any specific subjects




After taking the assessment 100 questions will be appeared to student screen depending upon the subject selected.






shivani11@gmail.com

- Application Details
- Assessments
- Assessment Reports

Student Details

Search 


S.No.	Specialization	Type	Year	Status	View Report
1	Cloud Computing, Programming And Data Structures ...	Real Assessment	3	Submitted	
2	Digital Logic Principles, Object-Oriented Programming ...	Self-Assessment	2	Submitted	



Student Learning Assessment

ALL INDIA COUNCIL FOR TECHNICAL EDUCATION, NEW DELHI






shivani jain
Student Id : 06111075
Year : 3rd Year
Student Discipline : Computer Science and Engineering
Institute : SUYASH INSTITUTE OF INFORMATION TECHNOLOGY

Assessment Date : 16/07/2021


Final Assessment Rating

★★★★★


★★★★★ Excellent | ★★★★★ Very Good | ★★★★★ Good



Aptitude Assessment



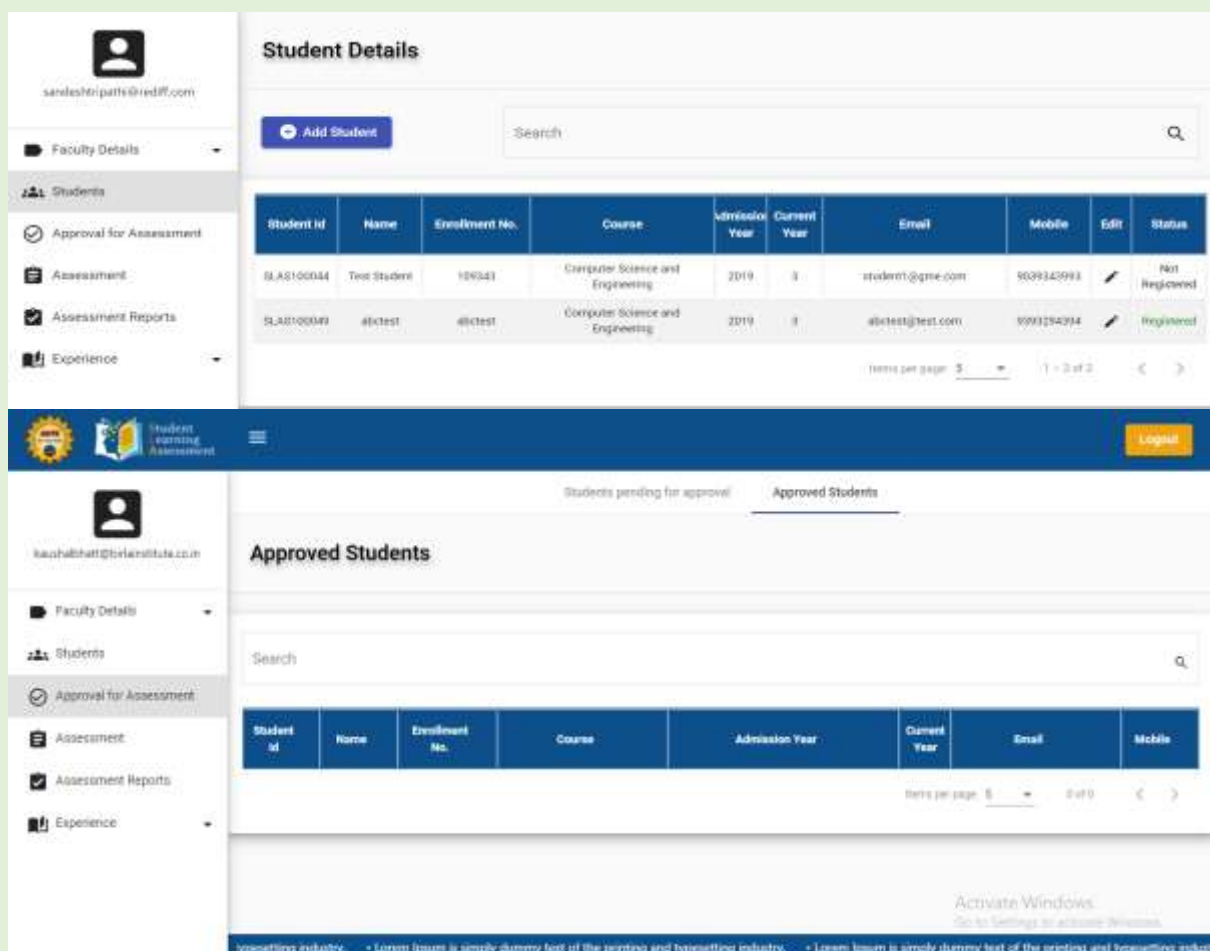
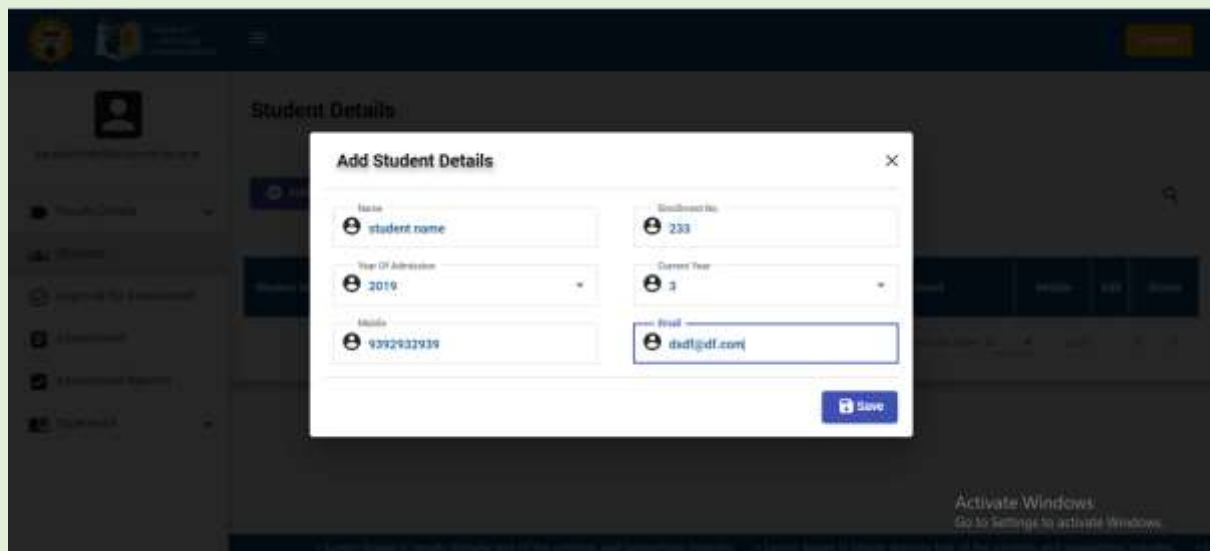
Engineering Assessment





Emerging Area Assessment


Faculty Module

Registration, login is same as above. However faculty can also add the students for the assessment.






Student Learning Assessment



Logout



kaushikn@delatit.edu.in

Faculty Details

Students

Approval for Assessment

Assessment


Assessment Reports

Experience

Student Details

Add Student

Search

Student Id	Name	Enrollment No.	Course	Admission Year	Current Year	Email	Mobile	Edit	Status
SLAS100030	student name	233	CIVIL ENGINEERING	2018	3	stn@delat.com	8382332423		Not Registered

Items per page: 101 of 1

Activate Windows
Go to Settings to activate Windows.

11