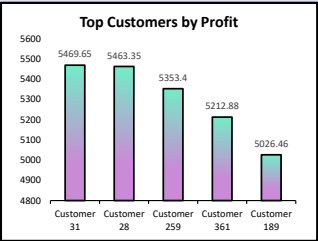
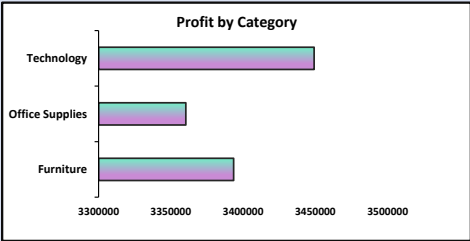
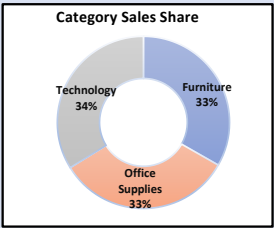
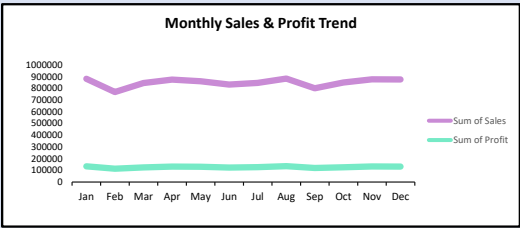


Retail Sales & Profitability Dashboard

Total Profit (\$M)
\$1.5M

Total Sales (\$M)
\$10.2 M

Profit Margin
15.02 %



Profit Margin Heatmap (%)			
Region	Furniture	Office Supplies	Technology
Central	15.1%	15.0%	15.1%
East	15.1%	14.7%	14.5%
West	15.3%	15.3%	15.0%
South	15.2%	15.0%	14.9%

Category
Furniture
Office Supplies
Technology

Region
Central
East
South
West