



Overall



Vehicle Type



Revenue



Cancellation



Ratings

Date

01-07-2024



31-07-2024



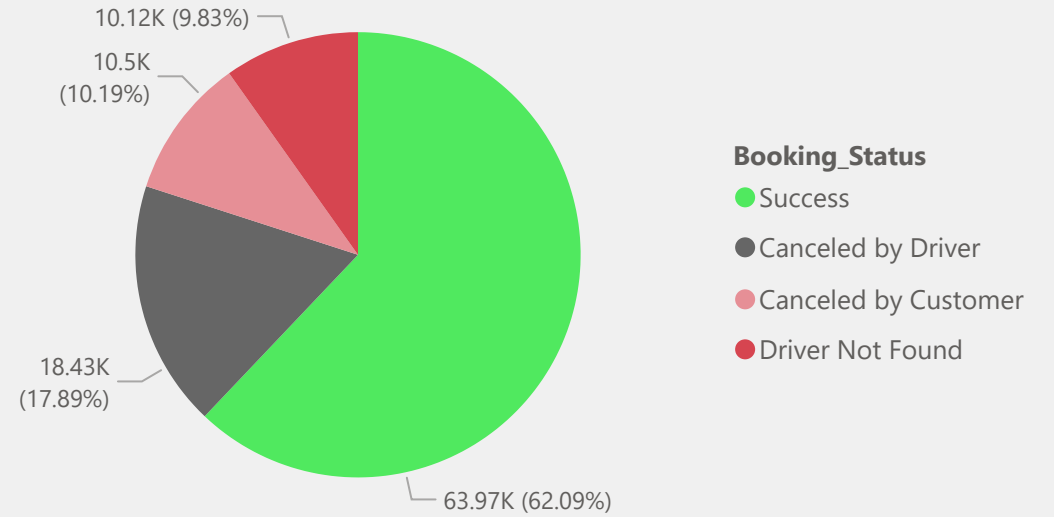
Toatal Bookings

103024

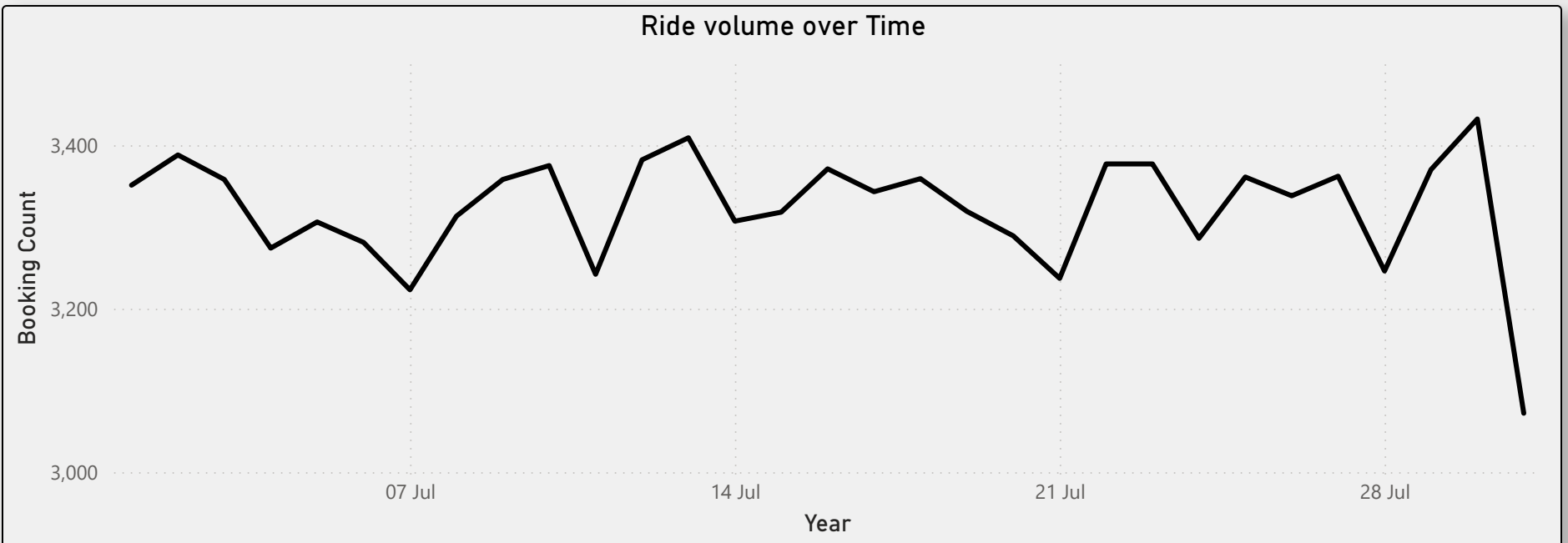
Toatal Bookings Value

35M

Booking Status Breakdown



Ride volume over Time





OLA



Overall



Vehicle Type



Revenue



Cancellation




Ratings

01-07-2024



31-07-2024



Vehicle Type	Total Booking Value	Success Booking Value	Avg. Distance Travelled	Total Distance Travelled
 Prime Sedan	8.3M	5.2M	25.0	235K
 Prime SUV	7.9M	4.9M	24.9	224K
 Prime Plus	8.1M	5.0M	25.0	227K
 Mini	8.0M	4.9M	25.0	226K
 Auto	8.1M	5.1M	10.0	92K
 Bike	8.0M	5.0M	24.9	228K
 E-Bike	8.2M	5.1M	25.1	231K



Overall



Vehicle Type



Revenue



Cancellation



Ratings

01-07-2024

31-07-2024

Toatal Bookings

103024

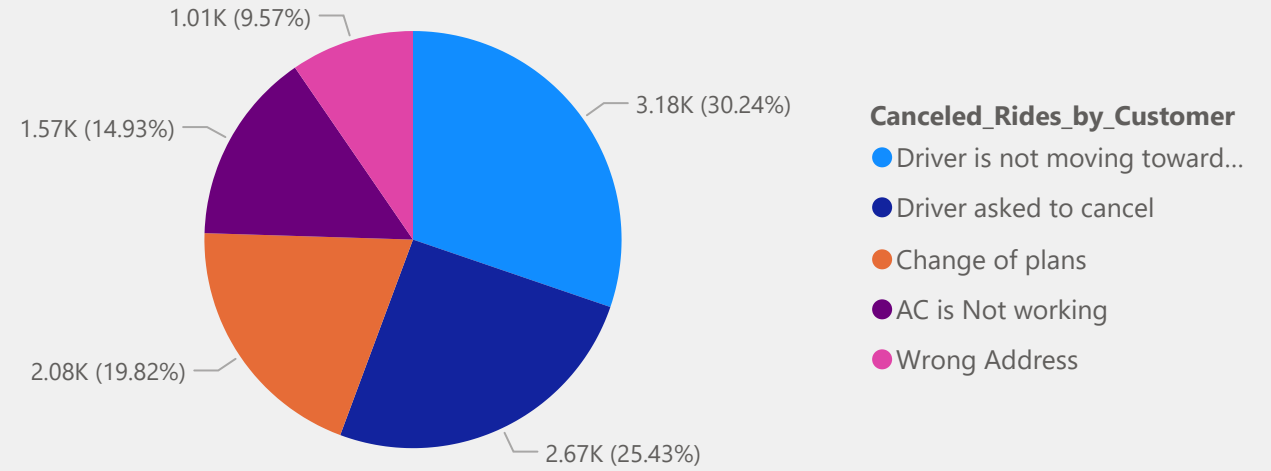
Success Bookings

63967

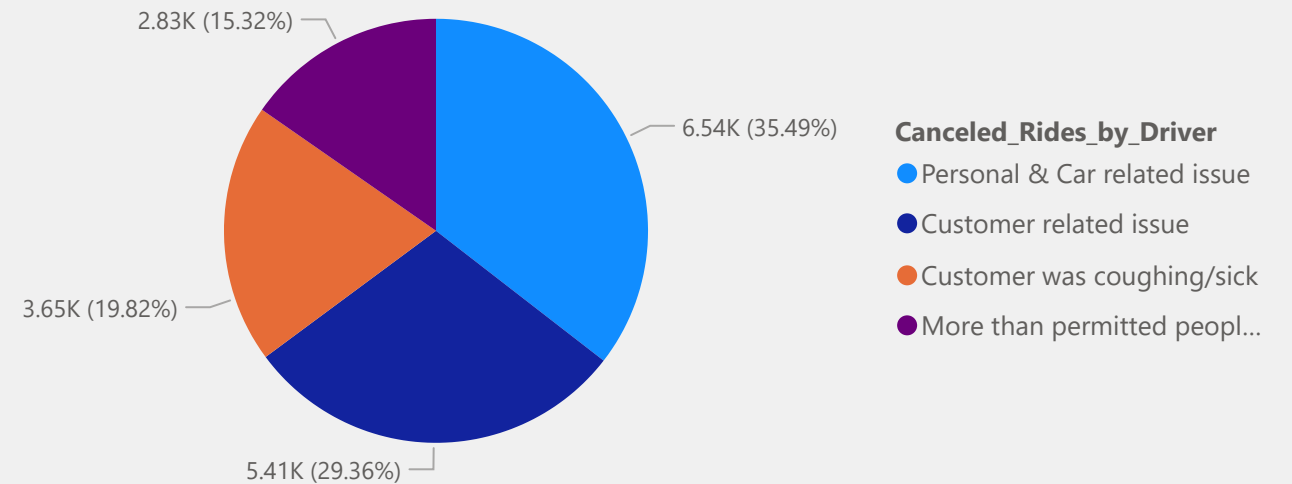
canceled booking

28933

Cancel Rides by Customers



Cancelled Riders by Drivers





Overall



Vehicle Type



Revenue



Cancellation



Ratings

Driver Ratings

Prime Sedan	Prime SUV	Prime Plus	Mini	Auto	Bike	E-Bike
14.9K	14.7K	14.7K	14.6K	14.8K	14.7K	14.8K

Customer Ratings

Prime Sedan	Prime SUV	Prime Plus	Mini	Auto	Bike	E-Bike
0.02K	0.02K	0.0K	14.0K	14.1K	14.1K	14.2K